

2022-23



OCTOBER 2022

S	M		w	T	F	S
				P: PRE	SEASON	1
2	3	NOP 4 8:30 P	5	6	DEN 7 7:00 P	8
TOR 9 5:00 P		MIL 11 7:00 P	12		14	15
16	17	18	MIA 19 6:30	20	WAS 21 6:00	CLE 22 7:00
23	BOS 200 24	25	IND 26	27	SAS 28	PHI 29
30	31		7:00		7:30	7:00

NOVEMBER 2022

s	м	т	w	т	-/	s
		BKN ¹ 6:30	CHA ² 6:30	3	BOS 4 6:30 ESPN	5
TOR 6 5:00	TOR 7	8	NOP 9 7:00	10	11	12
DEN ¹³ 7:00	14	15	NOP ¹⁶ 7:00	17	ORL 18 7:00	19
20	BOS 21	22	7:00 23	24	OKC ²⁵	26
27	UTA ²⁸	29	PHX 30 9:00			

DECEMBER 2022



JANUARY 2023

s	м	T	w	Т	F	S
1	CLE ²	3	BKN 4 7:00	5	PHI 6 6:30	UTA 7 7:00
8	BOS 9	10	WAS 11 6:00	12	OKC ¹³	14
GSW ¹⁵ 2:30	16	17	18	DET 19 2:00	20	21
22	ATL 23 7:00	IND 24 6:00	25	CHA ²⁶ 6:30 TNT	27	ORL 28 6:00
29	30	LAC 31				

FEBRUARY 2023



MARCH 2023

s	м	T	w	т	F	s
		1	DET 1	2	PHX ³ 7:00	4
IND 5	6	7	DEN 8	9	10	HOU 11
12	13	14	SAC 15 7:00	16	MIN 17 7:00	MIA 18 7:00
19	PHI 20 6:00	21	PHI 22 7:00	23	POR 24 9:00	25
LAL 26 2:30	LAC 27 9:30	28	LAL 29 7:00	30	CHA 31 6:00	

APRIL 2023

						1
MEM ² 2:30	3	ATL 4	MIL 5 6:30	6	DAL 7 7:30	8
DET 9 12:00	10	11	12	13	14	15
16	17	18	19	20	21	22
23	24	25	26	27	28	29
30						

HOME

AWAY

PARIS

Unless otherwise noted, all games can be seen on





The 2022-23 Chicago Bulls Media Guide was written and edited by the Chicago Bulls Basketball Communications Department: Tim Hallam, Beth Esler, Josh Schur and Andre Toran.

Statistical assistance from Robert Rosenberg and the Elias Sports Bureau.

Design by Jeff Pitcock. Photography by Bill Smith, Kena Krutsinger and NBA Photos.


© 2022 CHICAGO BULLS

All NBA and team insignia depicted in this publication are the property of NBA Properties, Inc. and the respective teams of the NBA and may not be reproduced for commercial purposes without the prior written consent of NBA Properties, Inc..

The information contained in this publication was compiled by the Chicago Bulls and is provided as a courtesy to our fans and the press and may be used only for personal or editorial purposes. Any commercial use of this information is prohibited without the prior written consent of the Chicago Bulls.

TABLE OF CONTENTS

FRONT OFFICE		<i>OPPONENTS</i>	
Team Directory		Team-By-Team Information	109
Chairman Jerry Reinsdorf		•	
Board of Directors/Partners List		RECORDS	
President & CEO Michael Reinsdorf		Regular Season Records	170
Front Office Staff		Opponent Records	175
Gameday Staff		All-Time Single Season Leaderboard	170
TV/Radio/Public Address Announcers		All-Time Career Leaders	178
Broadcast History		Bulls Statistical Leaders	
NBA Key Dates		50-Point Club	
NBA Directory		All-Time Rebounding Bests	
2020-21 G League Season & Standings		All-Time Triple Doubles	
2020-21 G League Showcase Cup		All-Time Rookie Records	18
2020-21 G Statistical Leaders		All-Time Head Coach Records	
2021-22 All-NBA G League Teams		All-Time NBA Record	
2022-23 G League Directory		Bulls in Preseason	
2022 20 0 200500 51 00101 7		Starting Lineups in Openers	
BASKETBALL OPERATIONS		Individual Honors	
Executive Vice President-BB Ops. Arturas Karnisovas	20	Attendance Records	
		Miscellaneous Records	20
General Manager Marc Eversley Assistant General Managers			
Assistant General Managers		<i>PLAYOFFS</i>	
Performance Health Staff		All Time Playoff Results	200
Basketball Operations		Bulls Playoff Records	210
Medical Staff		Opponent Playoff Records	21
MEGICAL STATI	44	Bulls All Time Career Playoff Leaders	21
THE PLAYERS		Home Playoff Attendance	218
Coby White	48	HISTORICAL	
Lonzo Ball	51		
Andre Drummond	55	All-Time Game-by-Game Results	227
Derrick Jones Jr	63	Year-by-Year Statistics Draft History	
Alex Caruso	66	All-Time Uniform Numbers	
Goran Dragić	70	Retired Numbers/Honorees/Hall of Famers	
Zach Lavine	75	Chicago Bulls NBA Titles	
Nikola Vučević	80	International Amphitheater History	
DeMar DeRozan	85	Chicago Stadium History	
Ayo Dosunmu	92	United Center History	
Tony Bradley	95	Bulls Ownership History	
Marko Simonović	98	All-Time Transactions	
Javonte Green	100	All-Time Roster with Statistics	
Dalen Terry	102	All Tillic Hoolei Willi oldilolico	401
Justin Lewis	103	COMMINITY DEL ATIONO	
Patrick Williams	104	COMMUNITY RELATIONS	***
2022-23 Chicago Bulls Preseason Roster	106	Chicago Bulls Charities	
Television Preseason Roster	107	Community Partners	
		Corporate Partners	
		Chicago Bulls In The Community	
		NBA Cares	44



FRONT OFFICE DIRECTORY

Management

Chairman - Jerry Reinsdorf

President & Chief Executive Officer - Michael Reinsdorf

Executive Vice President. Basketball Operations - Artūras Karnišovas

General Manager - Marc Eversley

Chief Operating Officer & General Counsel - Ram Padmanabhan

Executive Vice President, Brand & Public Affairs - Susan Goodenow

Executive Vice President, Revenue & Strategy - Matt Kobe

Vice President, Partnership Marketing - Megan Donovan

Vice President, Ticketing & Premium Seating - Jason Howard

Vice President, Finance - Kieran Kelliher

Vice President, Business Development - Mark Levitt

Vice President, Marketing - Dan Moriarty

Vice President, Community Engagement / Executive Director, Chicago Bulls

Charities - Adrienne Scherenzel-Curry

Special Advisor to the President & CEO - Toni Kukoc

Executive Assistant to the President & CEO - Carla DeLio

Executive Assistant to the Chief Operating Officer & General Counsel-Denise Aleman

BASKETBALL OPERATIONS

Head Coach - Billy Donovan

Assistant Coaches – Maurice Cheeks, Chris Fleming, Josh Longstaff, John Bryant, Damian Cotter, Billy Schmidt

Senior Advisor, Basketball Operations - John Paxson

Assistant General Managers- Pat Connelly, JJ Polk

Vice President, Basketball Strategy & Analytics- Steve Weinman

Director, Player Personnel - Brian Hagen

Director, Basketball Operations & General Manager, Windy City Bulls -

Chigozie Umeadi

Director, International Scouting - Ivica Dukan

Director, Pro Personnel - Jim Paxson

Director, Performance Health - Chip Schaefer

Director, Mental Performance and Health - Wendy Borlabi

Senior Manager, Team Services and Player Development - Shaquin Albrow

Senior Managers, Basketball Administration - Wendy Knoll, Kristine Watson

Manager, Minor League Scouting & Analytics - Miles Abbett

Manager, Basketball Strategy & Analytics - Faizan Hasnany

Head Equipment Manager & Team Travel Coordinator - Steve Pankow

Equipment Manager – John Ligmanowski

Assistant Equipment Manager – Daniel Langston

Player Development Specialist - Martin Rancik

Advance Scout - Jason Brown

Scout - Dave Rollwinkel

Head Athletic Trainer - Todd Campbell

Assistant Athletic Trainer - Arnold Lee

Head Strength and Conditioning Coach - Geoffrey Puls

Assistant Strength & Conditioning Coach - Matthew Comer

Physical Therapist - Michael Orr

Sport Scientist and Assistant Strength Coach - Brian Serrano

Coordinators, Player Development - Tv Abbott, Brad Burgess, Amadou

Mbodji, Jordan Ásh, Logan Power

Video Coordinators - Billy Donovan III, Isiah Price, Alex Reilly

Associate, Player Development - Nico Hobbs

Director, Team Security- Romelle Collins

Assistant Director, Team Security – Tony Watson

Manager, Team Security - Ricky Henry

REVENUE & STRATEGY

BUSINESS STRATEGY & ANALYTICS

Director, Business Strategy & Analytics - Adam Klene

Senior Manager, Data Strategy & Analytics - Nadine Merheb

Manager, Business Strategy & Analytics - Eliot Goldfarb

Business Analyst - David Hu

Junior Data Analyst - Caroline Owen

CORPORATE PARTNERSHIPS

Director, Business Development - Allie Gerry

Director, Partnership Marketing - Jamie Litoff

Managers, Partnership Marketing – Danielle Gombac, Laniesa Shafer

Manager, Partnership Strategy & Insights - Anthony Piccioni

Manager, Business Development - Greg Morrissey

Senior Sales Strategist - Natalie Lebamoff

Senior Account Executive, Partnership Marketing - Abbe Gahart

Account Executives, Business Development - Cassandra Diaz, Jason

Account Executives, Partnership Marketing - Carter Rayburn, Cody Potter, Spencer Neville

TICKETING

Executive Director, Ticket Sales - David Dowd

Executive Director, Corporate & Premium Ticket Sales - Wade Graf

Executive Director, Premium Tickets - Joe O'Neil

Executive Director, Ticket Operations and Technology - Pam Sher

Director, Ticket Operations and Technology - Nancy DeFauw

Director, Season Ticket Service - Jacqui Iorio

Senior Manager, Season Ticket Sales – Zavna Ibrahim

Senior Manager, Group Ticket Sales - Robby Joseph

Senior Manager, Ticket Operations & Technology - Erin Johnsen

Manager, Season Ticket Service - Jennifer Hall

Manager, Inside Sales - Kim Hoefert

Account Executives, Season Sales - Darius Vincent, Gary DeCesare,

Kristi May

FRONT OFFICE DIRECTORY

Account Executives, Group Sales - Austin Winslow, Evan Knight Senior Account Executive, Season Ticket Service — Emma Gordon Account Executives, Season Ticket Service - Daria Manior-Grosh. Yesenia Garcia

Coordinator, Ticket Sales Events & Experiences - Whitley Newberry Coordinator, Ticket Operations - Anthony Chapa, Nick Mazzei

Ticket Representatives - Abi Rendall, Brian Weber, Darcy Jennings. Darrian Dorrough, Emma Whitehead, McKenzie Moorhead, Sam Kritikos, Xavier Rodriquez

PREMIUM SEATING

Senior Director, Premium Services - Greg Hanrahan Senior Director, Rental Suites - Curtis Baddelev Senior Director, Premium Seating Operations - Valerie Tanaka Director, Premium Sales - Nick Batista Manager, Premium Services – Brianna Boseman Manager, Premium Seating Analytics - Tim Marron Premium, Guest Service & Operations Manager - Jameson Wheeler Senior Account Executive, Premium Sales - Lance Chapple Account Executive, Premium Sales - Nicole Nolan

BRAND & PUBLIC AFFAIRS

Account Service Executives - Ana M. Noyola, Tyler Burke Rental Suite Coordinators - Rachel Dyorak, Colleen Clunn

COMMUNICATIONS

Executive Director, Basketball Communications - Tim Hallam Director, Basketball Communications—Beth Esler Senior Manager, Basketball Communications-Josh Schur Senior Manager, Brand Communications - Tony Hyde Manager, Brand Communications - Denae Wilkins Senior Coordinator, Basketball Communications – Andre Toran Team Photographer - Bill Smith

CONTENT

Executive Director, Content Strategy - Luka Dukich Executive Director, Creative Services - Jon Shoemaker Executive Director and Executive Producer, BullsTV - Brad Siegel Director, BullsTV - Chris Ramirez Senior Manager, Creative Services - Jeff Pitcock Senior Manager, Digital Content - Joe Pinchin Lead Editor / Senior Manager, Post Production - Dan Morley Manager, Content Design - Jimmy Mitchell Manager, Digital Content - Nikko Tan

Manager, Digital Partnerships - Serena Yeh Manager, Animation & Design - Dave Zarzynski Designer, Digital Content - Jamie Bever

Producer, BullsTV - Tucker Jacob

Assistant Producers, BullsTV - Daniel Charous, Miles Royal. Chervl Wavte

Assistant Editors, BullsTV - Jade Davis, Cait Hicks Digital Partnership Coordinator - Ivan Hudson

ENTERTAINMENT & EVENTS

Executive Director, Entertainment & Events - Michelle McComas Senior Manager, Event Production & Activation Strategy - Zaida DeGuzman

Senior Manager, Game Production & Entertainment Relations— May Rerman

Bulls Entertainment Host / Senior Producer - Todd Abbott Managers, Entertainment – Lindsay Lococo, John Nuñez Managers, Game Production - Genevie Mendoza, Michael Vigan

Mascot Coordinator - Madison Reed Coordinator, Event Operations - Sam Reck

MARKETING

Director, Digital Marketing - JP Mallari Director, Integrated Marketing - Sarah Smith

Director, Brand & Fan Development - Cesar Vizcarrondo Senior Manager, Digital Technology & Development - Matt Moreno

Manager, Integrated Marketing – Alex Compton Manager, Basketball Programming – Kyle Cummings Digital Developer - Lino Jimenez

Digital Marketing Strategist - Nathan Franz Strategist, Creators & Communities- Kamil Strycharz

Mobile Strategist - Kim Bonnema Coordinator, Integrated Marketing - Haley Zahn Basketball Programming Associate - Avery Bass

COMMUNITY ENGAGEMENT

Director, Community Relations - Erica Bauer Director, Alumni Relations - Matt Yob Community Relations Manager, Social Responsibility – Andrea Pesola Senior Coordinator, Community Relations - Josh Clark Coordinators, Community Relations - Kola Adebola, Myra Leon

CHICAGO BULLS CHARITIES

President of Chicago Bulls Charities - Nancy Reinsdorf

CORPORATE OPERATIONS

FINANCE

Controller – Jovin Nadakapadam

Director, Payroll & Benefits Administration - Michele Chambers

Purchasing Manager - Ben Adair

Accounting Manager - Morgan Payerli

Warehouse Manager – Jacqlyn Stoltenberg

Accountant - Claudia Stevenson

Senior Coordinator, Business Operations - Drew Paxson

Accounting Assistant - Michelle Moore

HUMAN RESOURCES

Executive Director, Human Resources - Natalie Huddleston

HR Manager - Jasmyn Mahone

HR Coordinator - Mary Clare Crue

Receptionist - Alicia Santana

RETAIL

Senior Manager, Retail Merchandising & Buying – Olivia Blatchford

Coordinator, Retail Operations - Brittany Blackim

WINDY CITY BULLS STAFF

President - Brad Seymour

Head Coach - Henry Domercant

Assistant General Manager, Windy City Bulls - Joshua Malone

Director, Ticket Sales - Joe Landa

Senior Coordinator, Communications, Broadcast, & Marketing - Kyle Brown Account Executives, Ticket Sales - Ethan Ketchmark, Karah Landries.

Nathan Rodriguez

JERRY REINSDORF

CHAIRMAN

Jerry Reinsdorf, whose two professional sports teams -- the Chicago Bulls and Chicago White Sox -- have combined to win seven World Championships for the city of Chicago and its sports fans, became Chairman of the Bulls on March 13, 1985, when a group he led purchased controlling interest in the franchise. Reinsdorf also is Chairman of the White Sox, who claimed the 2005 World Series. During his tenure as Chairman of the Bulls, the team has captured six World Championships (1991-93, 1996-98).

Reinsdorf celebrated 35 years with the Bulls in March 2020 the third-longest active ownership tenure in the NBA behind only the Buss family of the Los Angeles Lakers and Herbert Simon of the Indiana Pacers.

During his three decades of leadership, the Bulls have made 25 postseason appearances, posted a .553 overall winning percentage (1,433-1,160), reached the Eastern Conference Finals on seven occasions and claimed eight Central Division titles. The Reinsdorf-era Bulls have featured six NBA MVPs (five by Michael Jordan and one for Derrick Rose), three Rookie of the Year winners, three Executive of the Year honors and two Coach of the Year winners. The Bulls also own two of the top three best single-season victory totals in NBA history, going 72-10 in the 1995-96 season and 69-13 in the 1996-97 season (tied with the Lakers' 1971-72 season).

Reinsdorf has spearheaded the construction of three major facilities for the Bulls - the United Center, home of the Bulls and the NHL's Chicago Blackhawks, which opened for the 1994-95 season; the Sheri L. Berto Center, the Bulls practice facility in Deerfield, III., from 1992-2014; and the Advocate Center, the Bulls new state-of-the-art downtown practice facility, which opened in the summer of 2014 and is located across from the United Center. Reinsdorf was also responsible for the construction of Guaranteed Rate Field, home of the Chicago White Sox since 1991, as well as the United Center's east addition in 2017.

Both of Reinsdorf's sports franchises support the Chicago area community through a variety of efforts, including the team charities - Chicago Bulls Charities and Chicago White Sox Charities, Chicago Bulls Charities places particular giving emphasis on youth education, youth health and wellness,



violence prevention and military support, and has supported worthy organizations throughout Chicagoland including: After School Matters, Ann and Robert H. Lurie Children's Hospital of Chicago; Gilda's Club Chicago; Chicago Public Schools: the James Jordan Bovs & Girls: Salvation Army Ray and Joan Kroc Coros Community Center: Youth Guidance: Mercy Home for Boys & Girls: and Ronald McDonald House Charities. The Bulls, under Reinsdorf's leadership, provided funding to help establish Chicago Bulls College Prep School on the west side in 2009. A Noble Street Charter School, CBCP's first graduating class walked in June 2013, and 100% of the 165 seniors graduated and were accepted to a four-year college.

Reinsdorf has been widely recognized for his professional, civic and charitable contributions. In addition to his sports interests, Reinsdorf is an attorney, a certified public accountant, a specialist in real estate securities, a registered mortgage underwriter and a certified review appraiser. He has also been director of numerous corporations.

Born in Brooklyn, N.Y. on Feb. 25, 1936, Reinsdorf graduated from George Washington University in Washington, D.C., and earned a law degree from Northwestern University after moving to Chicago in 1957. Reinsdorf has three surviving children and nine grandchildren.

BOARD OF DIRECTORS/PARTNERS

BOARD OF DIRECTORS







ROBERT A. JUDELSON



JUDD MALKIN



ALLAN B. MUCHIN



MICKEY NORTON



DAVID ORTH, M.D.



JERRY REINSDORF



MICHAEL REINSDORF





BURTON URY

CHICAGO BULLS PARTNERS LIST

Carmont Blitz Family Neil Bluhm The Fred Brzozowski Trust The Alvin Cohn Trust **Lester Crown Family Louis Duman Family** The Fanning Trust The Marvin Fink Trust The Lamar Hunt Family

Norman Jacobs Robert A. Judelson **Lubin Family Limited Partnership** Ann Lurie ludd Malkin Allan B. Muchin Carol P. Norton David H. Orth. M.D. Bruce V. Rauner

Jerry Reinsdorf William Roberts Irving Stenn **Richard Stern** The Sanford E. Takiff Family **Burton Ury** The Charles Walsh Family **Chicago Stadium Corporation** Sam Zell

PRESIDENT AND CHIEF EXECUTIVE OFFICER



MICHAEL REINSDORF PRESIDENT AND CHIEF EXECUTIVE OFFICER

Michael Reinsdorf was named President and CEO of the Chicago Bulls in September 2010. Michael has been involved in NBA league matters on behalf of the Bulls since 2001. He is an NBA Governor and serves on the NBA Media Committee and the NBA Planning Committee. Michael is a member of the Commercial Club of Chicago and serves on the boards of the Ann & Robert H. Lurie Children's Hospital of Chicago Foundation, the Executives' Club of Chicago, After-School All-Stars, After School Matters and World Business Chicago, The Economic Club of Chicago and on the Board of Trustees for Northwestern University and the Museum of Science and Industry, Michael is on the University of Chicago Crime Lab Investor's Council which strives to understand and reduce crime and violence in the City of Chicago through government agencies

and non-profit organizations. Michael is the former Chairman of the Harrisburg Senators, a Double A affiliate of the Washington Nationals. He is also the former Chairman of the Stockton Thunder, an ECHL hockey team in Stockton, Calif. He is a graduate of the University of Arizona. Michael, and his wife, Nancy, who serves as President of Chicago Bulls Charities, have three children and reside in Chicago.



FRONT OFFICE STAFF



TODD ABBOTT Bulls Entertainment Host / Senior Producer



BEN ADAIR Manager, Purchasing



DENISE ALEMAN Executive Assistant to COO & General Counsel



KOLA ADEBOLA Coordinator, Community Relations



CURTIS BADDELEY Senior Director, Rental Suites



NICK BATISTA Director, Premium Sales



ERICA BAUER Director, Community Relations



MAX BERMAN Sr. Manager, Game Production & **Entertainment Relations**



JAMIE BEYER Designer, Digital Content



BRITTANY BLACKIM Coordinator, Retail Operations



OLIVIA BLATCHFORD Senior Manager, Retail Merchandising & Buying



KIM BONNEMA Mobile Strategist



BRIANNA BOSEMAN Manager, Premium Services



TYLER BURKE **Premium Account Seating** Service Executive



MICHELE CHAMBERS Director, Payroll & Benefits Administration



LANGE CHAPPLE **Rental Suite Senior Account Executive**



DANIEL CHAROUS Assistant Producer, BullsTV



JOSH CLARK Senior Coordinator, Community Relations



COLLEEN CLUNN Coordinator, Rental Suites



MARY CLARE CRUE **HR** Coordinator



ALEX COMPTON Manager, Integrated Marketing



KYLE CUMMINGS Manager, Basketball Programming



JADE DAVIS Assistant Editor, BullsTV



GARY DECESARE Account Executive, Season Ticket Sales



NANCY DEFAUW Director, Ticket Operations & Technology



ZAIDA DEGUZMAN Sr. Manager, Event Production & Activation Strategy



CARLA DELIO Executive Assistant to the President & C.E.O.



CASSANDRA DIAZ Account Executive, **Business Development**



MEGAN DONOVAN Vice President. Partnership Marketing



DAVE DOWD Executive Director, Ticket Sales



LUKA DUKICH **Executive Director,** Digital Content Strategy



RACHEL DVORAK Rental Suite Coordinator



BETH ESLER Director, Basketball Communications



NATHAN FRANZ **Digital Marketing Strategist**



ABBE GAHART Senior Account Executive, Partnership Marketing



YESENIA GARCIA Account Executive, Season Ticket Service



ALLIE GERRY Director, Business Development



ELIOT GOLDFARB Manager, Business Strategy & **Analytics**



DANIELLE GOMBAC Manager, Partnership Marketing



SUSAN GOODENOW **Executive Vice President,** Brand & Public Affairs



EMMA GORDON Senior Account Executive, Season Ticket Service



WADE GRAF Executive Director, Premium & Corporate Ticket Sales



JENNIFER HALL Manager, Season Ticket Services



TIM HALLAM Executive Director, Basketball Communications



GREG HANRAHAN Senior Director. **Premium Seating**



CAIT HICKS Assistant Editor, BullsTV



KIM HOEFERT Manager,Inside Sales



JASON HOWARD Vice President, Ticketing & Premium Seating



DAVID HU **Business Analyst**



IVAN HUDSON Coordinator, Digital Partnerships



NATALIE HUDDLESTON Executive Director, Human Resources



ANTHONY HYDE Senior Manager, Brand Communications



ZAYNA IBRAHIM Senior Manager. Season Ticket Sales



JACQUI IORIO Director, Season Ticket Service



TUCKER JACOB Producer, BullsTV



LINO JIMENEZ Digital Developer



ERIN JOHNSEN Senior Manager, Ticket Operations & Technology



ROBBY JOSEPH Senior Manager, Group Ticket Sales



KIERAN KELLIHER Vice President, Finance



ADAM KLENE Director, Business Strategy & Analytics



EVAN KNIGHT Account Executive. **Group Ticket Sales**



MATT KOBE Executive Vice President, Revenue & Strategy



JASON LANSING Account Executive, Business Development



NATALIE LEBAMOFF Senior Sales Strategist



MYRA LEON Coordinator, Community Relations



MARK LEVITT Vice President, **Business Development**



JAMIE LITOFF Director, Partnership Marketing



LINDSEY LOCOCO Manager, Entertainment



JASMYN MAHONE HR Manager



JP MALARI Director, Digital Marketing



DARIA MANIOR-GROSH Account Executive, Season Ticket Service



TIM MARRON Manager, Premium Seating Analytics



KRISTI MAY Account Executive, Season Ticket Sales



NICK MAZZEI Coordinator, Ticket Operations



MICHELLE MCCOMAS Executive Director, **Entertainment & Events**



GENEVIE MENDOZA Manager, Game Production



NADINE MERHEB Senior Manager, Data Strategy & Analytics



JIMMY MITCHELL Manager, Content Design



MICHELLE MOORE Accounting Assistant



MATT MORENO Senior Manager, Digital Technology & Development



DAN MORIARTY Vice President, Marketing



Lead Editor / Senior Manager, Post Production BullsTV



GREG MORRISSEY Manager, Business Development



JOVIN NADAKAPADAM Controller



SPENCER NEVILLE Account Executive, Partnership Marketing



WHITLEY NEWBERRY Coordinator, Ticket Sales Events & Experiences



NICOLE NOLAN Account Executive, Premium Ticket Sales



ANA NOYOLA Account Service Executive, **Premium Seating**



JOHN NUNEZ Manager, Entertainment



JOE O'NEIL **Executive Director, Premium Tickets**



CC OWEN Junior Data Analyst



RAM PADMANABHAN Chief Operating Officer & General Counsel



DREW PAXSON Senior Coordinator, **Business Operations**



MORGAN PAYERLI **Accounting Manager**



ANDREA PESOLA Community Relations Manager, Social Responsibility



ANTHONY PICCIONI Manager, Partnership Strategy & Insights



JOE PINCHIN Senior Manager, Digital Content



JEFF PITCOCK Senior Manager, Creative Services



CODY POTTER Account Executive, Partnership Marketing



CHRIS RAMIREZ Director, BullsTV



CARTER RAYBURN Account Executive, Partnership Marketing



SAM RECK Coordinator, Event Operations



MADDY REED **Mascot Coordinator**



MILES ROYAL Assistant Producer, BullsTV



ALICIA SANTANA Receptionist



ADRIENNE SCHERENZEL-CURRY Vice President, Community Engagement/ Executive Director, Chicago Bulls Charities



LANIESA SHAFER Manager, Partnership Marketing



JOSH SCHUR Senior Manager, Basketball Communications



PAM SHER Executive Director, Ticket Operations & Technology



JON SHOEMAKER Executive Director. **Creative Services**



BRAD SIEGEL Executive Director & Executive Producer, BullsTV



SARAH SMITH Director, Integrated Marketing



CLAUDIA STEVENSON Accountant



JACOLYN STOLTENBERG . Warehouse Manager



KAMIL STRYCHARZ Strategist, Creators & Communities



NIKKO TAN Manager, Digital Content



VALERIE TANAKA Senior Director, Premium Seating Operations



ANDRE TORAN Senior Coordinator, Basketball Communications



MIKE VIGAN Manager, Game Production



DARIUS VINCENT Account Executive, Season Ticket Sales



CESAR VIZCARRONDO Director, Brand & Fan Development



CHERYL WAYTE Assistant Producer, BullsTV



JAMESON WHEELER Premium, Guest Service & Operations Manager



DENAE WILKINS Manager, Brand Communications



AUSTIN WINSLOW Account Executive, **Group Ticket Sales**



SERENA YEH Manager, Digital Partnerships



MATT YOB Director, Alumni Relations



HALEY ZAHN Coordinator, Integrated Marketing



DAVE ZARZYNSKI Manager, Animation & Design

GAMEDAY STAFF

VIDEO COACHING PERSONNEL

Mark Blankenship Luke Connor Woiciech Dron Rich Kulefsky Tim McNeilly Dave Reinhardt Alan Whitney

PHOTOGRAPHERS

Rill Smith (Team Photographer) Kena Krutsinger (Photography Assistant)

PROMOTIONAL STAFF

Carlos Avala Derryl Bolden Morris Brent Gabriel D. Cunanan Juan Fuentes Michael Goza Terrence Grady Kevin Henderson Shaunkeese lackson Tom Niemiera Dagoberto Soto Marlon Vigan

STATS CREW

7ac Rasile Joseph Cortino Chuck Cunningham Chris Dunn Marc Grossman Pam Knch Micah Parshall Richard Robatsch Robert Rosenbera Chuck Sikaras Allan Spear Don Weiland Chris Wilson

UNITED CENTER EVENT OPERATIONS

Maggie Acevedo Jerry Aleknus Chris Aquitania Derrick Avery **James Rare** Rachel Raudhuin Scott Boyke Susan Brooks Frank Butler Brian Canny Derrick Christian Joev Eberwein Juan Fuentes

John Gagnon James Georgalas Ted Gill Jerry Goldman Roh Gorman **Bob Grmusich** Alex Hernandez Kathy Indovina Chris Irving Mark Jacobson Kevin Kehne Sergio Lozano Lina Martino Rosaleen McFlrov Thathina Monelle Kimbra Moody Margaret Mazur

Rav Musni Joe Myhra Inhn Naif Kevin ∩' Brien Colleen Ouinn Hector Romero Redrico Rivera John Sarmiento Jon Savarise Terry Savarise Erica Schisler Robert Sheppard Karen Sutherland-Ringstad Nawn Swienton Dan Tepper Rrian Thomoson Brady Tieman Maria Unzueta Dino Vera Brandon Westbrook Jerry Wilhelm

TV/RADIO/PUBLIC ADDRESS ANNOUNCERS



ADAM AMIN Television Play-By-Play Announcer



STACEY KING **Television Analyst**



ELIO BENITEZ Spanish Radio Analyst



OMAR RAMOS Spanish Radio Play-By-Play Announcer



TIM SINCLAIR **Public Address Announcer**



CHUCK SWIRSKY Radio Play-By-Play Announcer



BILL WENNINGTON Radio Analyst

CHICAGO BULLS TV BROADCAST HISTORY

YEARS	AFFILIATES	ANNOUNCERS
1966-73	WGN 9	Jack Brickhouse
1973-75	WSNS 44	Andy Musser & Dick Gonski
1975-76	WSNS 44	Andy Musser & Lorn Brown
1976-77	WGN 9	Lorn Brown
1977-78	WGN 9	Lorn Brown & Johnny "Red" Kerr
1978-79	WGN 9	Jack Fleming & Johnny "Red" Kerr
1979-80	WGN 9	Bob Costas & Johnny "Red" Kerr
1980-82	WGN 9	Milo Hamilton & Johnny "Red" Kerr
1982-83	WGN 9/SportsVision	Milo Hamilton & John Mengelt/Joe Tait & Johnny "Red" Kerr
1983-85	WGN 9/SportsVision	Milo Hamilton & John Mengelt/Bill Hazen & Johnny "Red" Kerr
1985-89	WFLD 32/SportsVision	Jim Durham & Johnny "Red" Kerr
1989-91	WGN 9/SportsChannel	Jim Durham & Johnny "Red" Kerr
1991-97	WGN 9/SportsChannel	Wayne Larrivee & Johnny "Red" Kerr/Tom Dore & Johnny "Red" Kerr
1997-98	WGN 9/FOX Sports Net Chicago	Wayne Larrivee, Johnny "Red" Kerr & John Paxson/Tom Dore, Johnny "Red" Kerr & John Paxson
1998-99	WGN 9/FOX Sports Net Chicago	Wayne Larrivee & John Paxson/Tom Dore & John Paxson
1999-2004	WGN 9 & WCIU 26/FOX Sports Net Chicago	Wayne Larrivee & Johnny "Red" Kerr/Tom Dore & Johnny "Red" Kerr
2004-06	WGN 9 & WCIU 26/Comcast SportsNet Chicago	Wayne Larrivee & Johnny "Red" Kerr/Tom Dore & Johnny "Red" Kerr
2006-07	WGN 9 & WCIU 26/Comcast SportsNet Chicago	Wayne Larrivee & Johnny "Red" Kerr/Tom Dore, Johnny "Red" Kerr & Stacey King
2007-08	WGN 9 & WCIU 26/Comcast SportsNet Chicago	Wayne Larrivee & Johnny "Red" Kerr/Tom Dore, Johnny "Red" Kerr & Stacey King
2008-09	WGN 9 & WCIU 26/Comcast SportsNet Chicago	Neil Funk, Stacey King & Johnny "Red" Kerr
2009-14	WGN 9 & WCIU 26/Comcast SportsNet Chicago	Neil Funk & Stacey King
2014-16	WGN 9 & WPWR/Comcast SportsNet Chicago	Neil Funk & Stacey King
2016-17	WGN 9/Comcast SportsNet Chicago	Neil Funk & Stacey King
2017-19	WGN 9/NBC Sports Chicago	Neil Funk & Stacey King
2019-20	NBC Sports Chicago	Neil Funk & Stacey King
2020-22	NBC Sports Chicago	Adam Amin & Stacey King

CHICAGO BULLS RADIO BROADCAST HISTORY

Ξ		·	
	YEARS	AFFILIATES	ANNOUNCERS
	1966-68	WGN	Lou Boudreau & Vince Lloyd
	1968-70	WGN	Vince Lloyd & Roy Leonard
	1970-71	WIND	Jack Fleming & Bill Berg
	1971-73	WIND	Jack Fleming
	1973-80	WIND	Jim Durham
	1980-81	WVON	Jim Durham & Norm Van Lier
	1981-82	WVON/WGCI	Jim Durham
	1982-83	WIND	Jim Durham & Dave Baum
	1983-85	WIND	Jim Durham
	1985-86	WMAQ	Jim Durham
	1986-88	WMAQ	Jim Durham & Johnny "Red" Kerr
	1988-89	WLUP	Jim Durham & Johnny "Red" Kerr
	1989-90	WLUP	Jim Durham, Johnny "Red" Kerr & John Rooney
	1990-91	WLUP	Jim Durham, Johnny "Red" Kerr, John Rooney & Tom Boerwinkle
	1991-92	WMAQ/WTAQ (Spanish)	Neil Funk & Tom Boerwinkle/John Morales & Christian Ramos
	1992-94	WMAQ/WIND (Spanish)	Neil Funk & Tom Boerwinkle/Hector Molina & Hector Lozano
	1994-95	WMAQ/WIND (Spanish)	Neil Funk & John Paxson/Hector Molina & Hector Lozano
	1995-96	WMAQ/WIND (Spanish)	Neil Funk/Hector Molina
	1996-98	WMVP/WIND (Spanish)	Neil Funk & Derrek Dickey/Hector Molina
	1998-99	WMVP/WIND (Spanish)	Neil Funk, Derrek Dickey & Johnny "Red" Kerr/Hector Molina
	1999-2003	WMVP	Neil Funk & John Paxson
	2003-06	WMVP	Neil Funk & Bill Wennington
	2006-07	WCKG	Neil Funk & Bill Wennington
	2007-08	WMVP	Neil Funk & Bill Wennington
	2008-09	WMVP	Chuck Swirsky & Bill Wennington
	2009-12	WMVP/WRTO (Spanish)	Chuck Swirsky & Bill Wennington/Omar Ramos & Ozzie Guillen, Jr.
	2012-16	WMVP/WRTO (Spanish)	Chuck Swirsky & Bill Wennington/Omar Ramos & Matthew Moreno
	2016-18	WLS/Univision Deportes (Spanish)	Chuck Swirsky & Bill Wennington/Omar Ramos & Matthew Moreno
	2018-21	WSCR/WRTO (Spanish)	Bill Wennington & Chuck Swirsky/Omar Ramos & Miguel Esparza
	2021-22	WSCR/WRTO (Spanish)	Bill Wennington & Chuck Swirsky/Omar Ramos & Elio Benitez

2022

June 30 Teams can begin negotiating with free agents (beginning at 6 p.m. ET)

July 2-3 California Summer League (San Francisco, CA) Utah Jazz Summer League (Salt Lake City, UT) July 5-7

July 6 NBA Teams may begin signing free agents to contracts (12:01 p.m. ET)

July 7-17 MGM Resorts NBA Summer League (Las Vegas, NV)

Naismith Memorial Basketball Hall of Fame Enshrinement Weekend September 9-10

(Sprinafield, MA)

September 23 First allowable date for players participating in preseason games outside North America to report to their teams (no earlier than 11 a.m. local time)

September 24 Training Camps open for all teams participating in preseason games outside

North America

September 26 First allowable date for all other veteran players to report to their teams

(no earlier than 11 a.m. local time)

September 27 NBA Training Camps open September 30 NBA Preseason games begin

September 30 & Oct. 2 NBA Japan Games, Golden State Warriors vs. Washington Wizards (Tokyo, Japan) October 6 & 8 NBA Abu Dhabi Games. Atlanta Hawks vs. Milwaukee Bucks. (Abu Dhabi. UAE)

October 14 NBA Preseason ends

October 17 Rosters set for NBA Opening Day (5 p.m. ET) October 18 Start of the 2022-23 NBA Regular Season

October 22 2022-23 NBA G League Draft October 24 NBA G League Training Camps Open

November 3 Rosters set for NBA G League Opening Day (5 p.m. ET)

November 4 NBA G League Showcase Cup begins

December 19-22 NBA G League Winter Showcase and Showcase Cup Championship Game

December 27 NBA G League 32-game regular season begins

10-day contracts may now be signed January 5

All Standard NBA contracts are guaranteed for the remainder of the season January 10 January 20 All Two-Way Contracts are guaranteed for the remainder of the season

February 9 NBA Trade Deadline (3 p.m. ET) February 17-19 NBA All-Star 2022 (Salt Lake City, UT)

February 17-22 NBA All-Star break

March 1 Playoff Eligibility Waiver Deadline March 25 NBA G League Regular Season ends March 28 NBA G League Playoffs begin April 9 Regular Season ends April 11-14 NBA Plav-In Tournament

Rosters set for NBA Playoffs 2022 (3 p.m. ET) April 10

April 15 NBA Playoffs 2022 begin

April 23 NBA Early Entry Eligibility Deadline (11:59 p.m. ET)

Conference Semifinals begin (possible move up to April 29/30) Mav 1-2 Mav 16-17 Conference Finals begin (possible move up to May 14-15) May 16 NBA Draft Lottery 2023 presented by State Farm

lune 2 NRA Finals 2023 Game 1 lune 5 NRA Finals 2023 Game 2

lune 8 NBA Finals 2023 Game 3 lune 10 NRA Finals 2023 Game 4

lune 12 NBA Draft Early Entry Entrant Withdrawal Deadline (5 p.m. ET)

lune 13 NBA Finals 2023 Game 5 (if necessary) June 16 NBA Finals 2023 Game 6 (if necessary) lune 19 NBA Finals 2023 Game 7 (if necessary) lune 22 NBA Draft 2023 presented by State Farm

NEW YORK

Olympic Tower 645 Fifth Avenue New York, NY 10022 Telephone: (212) 407-8000 Fax: (212) 832-3861

NEW JERSEY

100 Plaza Drive Secaucus, NJ 07094 Telephone: (201) 865-1500 Fax: (201) 974-5973

International offices

AFRICA

9th Floor GreenPark Corner 3 Lower Road Morningside 2196 Johannesburg, South Africa Telephone: +27-100-072-668

ASIA/PACIFIC

CHINA-BEIJING

19th Floor, Office Tower 2, China Central Place No. 79 Jianguo Road, Chaoyang District Beijing, China 100025

Telephone: +86-10-5200-8200 Fax: +86-10-5200-8202

CHINA-SHANGHAI

66 1266 Naniing West Road. Jing An District Shanghai, China 200040 Telephone: +86-21-6137-2200 Fax: +86-21-6288-9920

Unit 2703-2708, 27F, Tower 2 Plaza

HONG KONG

Room 3101. Lee Gardens One 33 Hysan Avenue Causeway Bay, Hong Kong Telephone: +852-2843-9600 Fax: +852-2536-4808

PHILIPPINES

Unit 1701, World Plaza Building 5th Avenue corner 30th Street Bonifacio Global City Taguig, 1634 Philippines Jandric Lim. Communications Telephone: +632-866-8205

TAIWAN

Suite 1303, No. 88, Section 2 Chung Hsiao East Road Taipei. Taiwan ROC 100 Telephone: +886-2-2397-8000 Fax: +886-2-2358-1098

CANADA

50 Bay Street, Suite 1402 Toronto, Ontario Canada M5J 3A5 Telephone: (416) 682-2000 Fax: (416) 364-0205

EUROPE & THE MIDDLE EAST

LONDON

Endeavour House. 189 Shaftesbury Avenue London, United Kingdom WC2H 8JR Telephone: +44-20-7420-8900

SPAIN

Leganitos Street 6th Floor 28013 Madrid, Spain Ignasi Castello, Communications Telephone +34-912-153-573

INDIA

C-1804, ONE BKC G Block, Bandra Kurla Complex, Bandra East, Mumbai - 400051 Telephone: +91-22-6124-6100

LATIN AMERICA

BRAZIL

Av Borges de Medeiros, 633 Sala 301 – Leblon Rio de Janeiro, RJ, Brazil 22430-041 Telephone: +55-21-3206-6400 Fax: +55-21-2586-6001

MEXICO

Av. Prolongacion Paseo de la Reforma No. 1236. Piso 6. Planta Baja Desarrollo Santa Fe Cuajimalpa De Morelos, Ciudad De Mexico 05348 Telephone: +52-55-9171-7700

2021/22 NBA G LEAGUE SEASON AND STANDINGS

2021-22 NBA G LEAGUE FINAL REGULAR SEASON STANDINGS

G LEAGUE EASTERN CONFERENCE

TEAM	W	L	PCT	GB	HOME	ROAD	L 10	STREAK
Raptors 905	24	8	.750		13-3	11-5	8-2	Won1
Delaware	22	10	.688	2	12-4	10-6	6-4	Won 2
Motor City	22	10	.688	2	11-3	11-7	6-4	Won 2
Capital City	21	10	.677	2.5	11-5	10-5	6-3	Lost 1
College Park	20	13	.606	4.5	10-6	10-7	10-0	Won 11
Long Island	18	15	.545	6.5	11-5	7-10	3-7	Lost 1
Grand Rapids	17	15	.531	7	9-9	8-6	4-5	Lost 3
Westchester	17	15	.531	7	12-5	5-10	5-5	Lost 1
Fort Wayne	17	17	.500	8	9-7	8-10	6-4	Won 1
Maine	16	16	.500	8	11-5	5-11	6-4	Lost 1
Windy City	15	19	.441	10	11-6	4-13	4-6	Won 1
Lakeland	11	21	.344	13	7-8	4-13	4-6	Won 2
Greensboro	9	24	.273	15.5	6-10	3-14	3-7	Lost 3
Wisconsin	8	24	.250	16	5-12	3-12	0-10	Lost 11
Cleveland	6	26	.188	18	5-12	1-14	2-8	Lost 1

G LEAGUE WESTERN CONFERENCE

TEAM	W	L	PCT	GB	HOME	ROAD	L 10	STREAK
Rio Grande Valley	24	10	.706		12-6	12-4	6-4	Lost 2
Agua Caliente	22	11	.667	1.5	10-8	12-3	7-3	Won 3
South Bay	21	11	.656	2	9-7	12-4	6-4	Won 2
Birmingham	18	14	.562	5	12-6	6-8	6-4	Won 5
Texas	19	15	.559	5	9-9	10-6	8-2	Won 2
lowa	15	17	.469	8	7-7	8-10	5-5	Won 2
Santa Cruz	15	17	.469	8	8-8	7-9	5-5	Won 5
Stockton	15	18	.455	8.5	10-8	5-10	4-6	Lost 5
Memphis	15	19	.441	9	5-11	10-8	6-4	Lost 1
Oklahoma City	15	20	.429	9.5	8-9	7-11	3-7	Lost 2
Austin	13	19	.406	10	7-7	6-12	1-9	Lost 7
Sioux Falls	14	21	.400	10.5	7-10	7-11	3-7	Lost 3
Salt Lake City	9	23	.281	14	6-9	3-14	3-7	Won 1

2021-22 NBA G LEAGUE POSTSEASON RESULTS

FIRST ROUND

(Single Elimination)

Tuesday, April 5

Capital City Go-Go defeats College Park

Skvhawks, 131-122

Delaware Blue Coats defeat Long Island

Nets, 133-16

Texas Legends defeat Birmingham Squadron,

South Bay Lakers defeat Santa Cruz Warriors,

134-123

CONFERENCE SEMIFINALS

(Single Elimination)

Thursday, April 7

Raptors 905 defeat Capital City Go-Go, 131-126 (OT)

Rio Grande Valley Vipers defeat, Texas

Legends, 120-103

Agua Caliente Clippers defeat South Bay Lakers, 112-110

Friday, April 8

Delaware Blue Coats defeat Motor City Cruise, 124-116

FINALS (Single Elimination)

Tuesday, April 12

Rio Grande Valley Vipers defeat Delaware Blue Coats, 145-128

Thursday, April 14

Rio Grande Valley Vipers defeat Delaware Blue Coats, 131-114

CONFERENCE FINALS

(Single Elimination)

Saturday, April 9

Rio Grande Valley Vipers defeat Agua Caliente Clippers, 125-114

Sunday, April 10

Delaware Blue Coats defeat Raptors 905, 143-139

G LEAGUE SHOWCASE CUP STANDINGS & RESULTS

2021-22 NBA G LEAGUE SHOWCASE CUP STANDINGS

CENTRAL DIVISION								
TEAM	W	L	PCT	GB	HOME	ROAD	L 10	STREAK
Fort Wayne	9	5	.643		4-2	5-3	6-4	W1
Motor City	9	5	.643		3-3	6-2	7-3	L1
Wisconsin	9	5	.643		5-2	4-3	5-5	L2
lowa	7	7	.500	2.0	5-2	2-5	4-6	W1
Cleveland	6	8	.429	3.0	4-3	2-5	4-6	L4
Grand Rapids	5	8	.385	3.5	2-5	3-3	4-6	L4
Windy City	2	7	.222	4.5	0-3	2-4	2-7	W1
Sioux Falls	2	10	.167	6.0	2-5	0-5	2-8	L1
EAST DIVISION								
TEAM	W	L	PCT	GB	HOME	ROAD	L 10	STREAK
Delaware	14	1	.933		9-0	5-1	10-0	W12
Maine	10	4	.714	3.5	4-4	6-0	7-3	L2
Capital City	7	7	.500	6.5	5-2	2-5	4-6	W1
College Park	5	9	.357	8.5	3-4	2-5	5-5	W4
Westchester	5	9	.357	8.5	4-2	1-7	5-5	W1
Raptors 905	4	8	.333	8.5	3-3	1-5	2-8	L4
Long Island	4	10	.286	9.5	3-4	1-6	3-7	L3
SOUTH DIVISION								
TEAM	W	L	PCT	GB	HOME	ROAD	L 10	STREAK
Rio Grande Valley	10	4	.714		5-2	5-2	6-4	W1
Austin	9	5	.643	1.0	4-3	5-2	7-3	W6
Birmingham	9	5	.643	1.0	7-1	2-4	7-3	W7
Texas	8	6	.571	2.0	4-3	4-3	4-6	L1
Memphis	6	8	.429	4.0	3-4	3-4	4-6	L4
Lakeland	5	9	.357	5.0	1-6	4-3	4-6	L6
Mexico City	4	10	.286	6.0	2-6	2-4	2-8	L2
Greensboro	4	10	.286	6.0	1-6	3-4	4-6	L1
WEST DIVISION								
TEAM	W	L	PCT	GB	HOME	ROAD	L 10	STREAK
South Bay	10	4	.714		5-2	5-2	7-3	L1
Oklahoma City	10	5	.667	0.5	6-1	4-4	6-4	L1
Agua Caliente	9	5	.643	1.0	3-3	6-2	6-4	W3
G League Ignite	7	7	.500	3.0	2-5	5-2	6-4	L1
Stockton	7	7	.500	3.0	3-4	4-3	4-6	W1
Santa Cruz	6	8	.429	4.0	2-5	4-3	5-5	W2
Salt Lake City	4	10	.286	6.0	2-5	2-5	3-7	W2

2021-22 NBA G LEAGUE SHOWCASE CUP RESULTS

QUARTERFINALS

(Single Elimination)

Sunday, December 19

South Bay Lakers defeat Wisconsin Herd, 119-112

Delaware Blue Coats defeat Fort Wavne Mad Ants, 126-101

Oklahoma City Blue defeat Rio Grande Valley Vipers, 119-113 (OT)

Motor City Cruise defeat Maine Celtics.

116-103

SEMIFINALS

(Single Elimination)

Tuesday, December 21

Oklahoma City Blue defeat Motor City Cruise, 99-97

Delaware Blue Coats defeat South Bay Lakers, 122-108

FINALS

(Single Elimination)

Wednesday, December 22

Delaware Blue Coats defeat Oklahoma City Blue. 104-96

2021-22 NBA G LEAGUE REGULAR SEASON STATISTICAL LEADERS

SCORING AV	ERI	4GE				REBOUNDS PER GAME					ASSISTS PER GAME					
PLAYER Edwards, SLC	G 31	FG 308	FT 72	PTS 830	AVG 26.8	<i>PLAYER</i> Cornelie		G 25	OFF 62	DEF 259	TOT 321	AVG 12.8	PLAYER Walton, MCC	G 25	AST 236	AVG 9.4
Randall, LIN	27	262	39	720	26.7	Tillman,	CPS	28	143	181	324	11.6	Caver, MHU	29	241	8.3
Jones, SBL	28	250	93	713	25.5	Cacok, A	Cacok, AUS 2		69	194	263	11.4	Jones, TEX	33	270	8.2
Clemons, MNE	26	210	59	620	23.8	Thomps	on, ACC	26	127	165	292	11.2	Barber, CPS	28	227	8.1
Tillman, CPS	28	281	57	657	23.5	Jones, G	BO .	24	68	195	263	11.0	McClung, WCB-SB	L 27	206	7.6
Barber, CPS	28	238	70	644	23.0	Diallo, N	1CC	32	93	255	348	10.9	Harper, BIR	23	173	7.5
Jackson, TEX	28	204	68	621	22.2	Cheatha	m, SLC-B	IR 23	45	202	247	10.7	Smith, SCW	25	188	7.5
York, FWN	34	263	65	740	21.8	Fall, CLC	1	26	106	170	276	10.6	Dotson, WCB	25	177	7.1
McClung, WCB-SBL	27	210	69	584	21.6	Echeniq	ue, CAP	28	112	175	287	10.3	Simpson, OKL	35	237	6.8
Harper, BIR	23	160	66	488	21.2	Childs, S	SLC	23	84	151	235	10.2	Hagans, RAP	27	181	6.7
Smart, WIS-SXF	25	187	52	528	21.1	Potter, S	SXF	33	105	223	328	9.9	Ayayi, CAP	29	192	6.6
Jones, TEX	33	255	109	696	21.1	Simono	vic, WCE	3 28	92	182	274	9.8	Gravett, LAK	32	208	6.5
Tucker, WIS	27	194	79	569	21.1	Bonga, I	RAP	24	62	166	228	9.5	Harrison, DEL	27	173	6.4
Dotson, WCB	25	202	71	526	21.0	Wright,	ACC-TEX	29	81	190	271	9.3	Lemon Jr., FWN	32	205	6.4
Young, MHU-CLC	31	226	64	645	20.8	Kabeng	ele, RGV	25	89	143	232	9.3	Coleman, STO	32	202	6.3
Johnson, LAK	24	169	57	499	20.8	Hernand	dez, WES	32	74	220	294	9.2	Randall, LIN	27	170	6.3
Buchanan, MHU	34	247	75	689	20.3	Hinton, I	FWN	33	72	221	293	8.9	Clemons, MNE	26	163	6.3
Hernandez, WES	32	258	65	641	20.0	Figuero	a, SCW	32	84	198	282	8.8	Chealey, GBO	28	171	6.1
Wright, ACC-TEX	29	231	46	570	19.7	Mawugl	be, SCW	23	58	141	199	8.7	Jones, SBL	28	171	6.1
Ryan, GRG-MNE	30	203	37	582	19.4	Terry, S	ТО	29	76	174	250	8.6	Ferrari, SCW	28	171	6.1
FG PERCENT	AGI	E			<i>3P</i>	3PT FG PERCENTAGE					FT PERCENTAGE					
PLAYER FG FGA PCT Fall, CLC 165 216 .764 Thompson, ACC 141 205 .688 Cook, WCB 128 190 .674 Terry, STO 181 270 .670 Hankins, BIR 183 274 .668 Diallo, MCC 195 293 .666 Bassey, DEL 133 205 .649 Tilmon, LAK 130 202 .644 Huff, SBL 184 287 .641 Childs, SLC 156 249 .627				Mee Wat Can Pott Coo Crut Dow Wal	PLAYER. 3F6 3FGA PCT Meeks, RAP 32 66 .485 Waters, OKL 42 87 .483 Cannady, LAK 59 126 .488 Potter, SXF 49 111 .441 Cook, STO 33 75 .440 Crutcher, GBO 99 .227 .436 Dowlin, WIS-LAK 38 88 .432 Wallace, LIN 47 109 .431 Stauskas, GRG-MNE 56 130 .431 Georges-Hunt, CPS 55 129 .426			PLAYER								
STEALS PER	STEALS PER GAME							BLOCKS PER GAME				MINUTES PER GAME				

PLAYER	G	STL	AVG	
Queen, RGV	19	60	3.2	
York, FWN	34	83	2.4	
Adams, BIR-FWN	27	61	2.3	
Hinton, FWN	33	70	2.1	
Harrison, DEL	27	56	2.1	
Dotson, WCB	25	50	2.0	
Key, DEL	24	48	2.0	
Hagans, RAP	27	50	1.9	
Goodwin, CAP	31	57	1.8	
Caver MHII	29	53	18	

PLAYER	G	BLK	AVG
Fall, CLC	26	71	2.7
Huff, SBL	28	68	2.4
Onu, TEX-MHU	26	56	2.2
Mawugbe, SCW	23	47	2.0
Jones, GBO	24	49	2.0
Wright, ACC-TEX	29	53	1.8
Holman, AUS	31	52	1.7
Key, DEL	24	39	1.6
Teske, LAK	29	46	1.6
Lewis, GBO	32	47	1.5

MINUIES PEK GAME

PLAYER	G	MIN	AVG
Randall, LIN	27	1102	40.8
York, FWN	34	1292	38.0
Hinton, FWN	33	1241	37.6
Jones, SBL	28	1043	37.2
Smart, WIS-SXF	25	920	36.8
Caver, MHU	29	1063	36.7
Jackson, TEX	28	1016	36.3
Wilson-Frame, SLC	32	1158	36.2
McClung, WCB-SBL	27	976	36.2
Rarhor CDQ	28	1012	361

2021-22 NBA G LEAGUE AWARD WINNERS

Most Valuable Player: Trevelin Queen (Rio Grande Valley Vipers)

Dennis Johnson Coach of the Year: Mahmoud Abdelfattah (Rio Grande Valley Vipers)

Defensive Player of the Year: Shaquille Harrison (Delaware Blue Coats)

Rookie of the Year: Mac McClung (South Bay Lakers)

Jason Collier Sportsmanship Award: Andre Ingram (South Bay Lakers)

Most Improved Player: Craig Randall II (Long Island Nets)

Basketball Executive of the Year: Travis Stockbridge (Rio Grande Valley Vipers)

Finals MVP: Trevelin Queen (Rio Grande Valley Viners) Showcase MVP: Jarron Cumberland (Delaware Blue Coats)

2021-22 ALL-NBA G LEAGUE ALL-SHOWCASE TEAM

Cat Barber- College Park Skyhawks Paris Bass - South Bay Lakers

Jarron Cumberland - Delaware Blue Coats

Cheick Diallo - Motor City Cruise D.J. Wilson - Oklahoma City Blue

2020/21 ALL-NBA G LEAGUE TEAMS

FIRST TEAM

MJustin Anderson - Fort Wayne Mason Jones - South Bay Trevelin Queen - Rio Grande Justin Tillman - College Park Moses Wright - Texas

SECOND TEAM

Cat Barber - College Park Charles Bassey - Delaware Braxton Key - Delaware Saben Lee - Motor City Reggie Perry - Raptors 905

THIRD TEAM

Luka Garza - Motor City Jared Harper - Birmingham Justin Jackson - Texas Carlk Jones - Texas Anthony Lamb - Rio Grande Robert Woodard II - Austin

2021-22 All-NBA G LEAGUE ALL-ROOKIE TEAM

Charles Bassey - Delaware Luka Garza - Motor City Carlike Jones - Texas Mac McClung - South Bay Micah Potter - Sinux Falls

2021-22 ALL-NBA G LEAGUE ALL-DEFENSIVE TEAM

Charles Bassey - Delaware Braxton Key - Delaware Tacko Fall - Cleveland Shaquille Harrison - Delaware Trevelin Queen - Rio Grande

2022/23 NBA G LEAGUE DIRECTORY

AUSTIN SPURS

1717 Scottsdale Drive, Suite 155, Cedar Park, TX 78641

Arena: H-E-B Center at Cedar Park

Tel: (512) 236-8333

Media Relations Contact: Amanda Janczak (aianczak@spurs.com)

NRA Affiliation: San Antonio

BIRMINGHAM SOUADRON

950 22nd Street N. Suite 925, Birmingham, AL 35203

Arena: Legacy Arena Tel: (256) 708-0281

Media Relations Contact: Dawson Boyd

(Dawson.Boyd@nelicans.com)

NBA Affiliation: New Orleans

CAPITAL CITY GO-GO

1100 Oak Drive SE, Washington, DC 20032

Arena: Ent. & Sports Arena in Congress Hts.

Tel: (202) 318-5278

Media Relations Contact: Matt Quinn

(mquinn@monumentalsports.com)

NBA Affiliation: Washington

CLEVELAND CHARGE

1 Center Court, Cleveland, OH, 44115

Arena: Cleveland State University Wolstein Center

Tel: (216) 420-2730

Media Relations Contact: Sean Wyatt (SWyatt@cays.com)

NRA Affiliation: Cleveland

COLLEGE PARK SKYHAWKS

101 Marietta Street NW, Suite 1100, Atlanta, GA 30303

Arena: Gateway Center Arena at College Park

Tel: (404) 878-3800

Media Relations Contact: Jerome Schwich

(Jerome.schwich@cpskyhawks.com)

NBA Affiliation: Atlanta

DELAWARE BLUE COATS

401 Garasches Lane, Wilmington, DE 19801

Arena: Chase Fieldhouse

Tel: (302) 504-7587

Media Relations Contact: Alex Yoh (alexyoh@76ers.com and

BlueCoatsPR@76ers.com)

NBA Affiliation: Philadelphia

FORT WAYNE MAD ANTS

347 West Berry Street, Suite, 200A, Fort Wayne, IN 46802

Arena: Allen County War Memorial Coliseum

Tel: (260) 702-9561

Media Relations Contact: Dan Vance

(dvance@ftwavnemadants.com)

NRA Affiliation: Indiana

NBA G LEAGUE IGNITE

200 S Green Valley Parkway, Henderson, NV 89012

Arena: The Dollar Loan Center

Media Relations Contact: Mara Rudolph (mrudolph@nba.com)

NRA Affiliation: None

GRAND RAPIDS GOLD

130 Fulton Street W, Grand Rapids, MI 49503

Arena: Van Andel Arena

Tel: (616) 350-4881

Media Relations Contact: Shanee Marvin

(smarvin@nbagrandranids.com) and Brittney Whitefield (bwhite-

field@nbagrandrapids.com)

NRA Affiliation: Denver

GREENSBORO SWARM

2411 B West Gate City Boulevard, Greensboro, NC 27403

Arena: Fieldhouse at the Greenshoro Coliseum Complex

Tel: (336) 907-3608

Media Relations Contact: Kaila Lewis (Klewis@goswarm.com)

NRA Affiliation: Charlotte

IOWA WOLVES

730 3rd Street, Des Moines, IA 50309

Arena: Wells Farqo Arena

Tel: (515) 564-8550

Media Relations Contact: John Meyer (john.meyer@iawolves.com)

NBA Affiliation: Minnesota

LAKELAND MAGIC

701 W Lime Street, Lakeland, FL 33815

Arena: RP Funding Center

Tel: (863) 825-3258

Media Relations Contact: Owen Fasolas

(ofasolas@lakelandmagic.com)

NRA Affiliation: Orlando

2022/23 NBA G LEAGUE DIRECTORY

LONG ISLAND NETS

1255 Hempstead Turnpike, Uniondale, New York 11553

Arena: Nassau Coliseum

Tel: (516) 654-8199

Media Relations Contact: Patricia Douglas

(pdouglas@bseglobal.net)

NBA Affiliation: Brooklyn

MAINE CELTICS

550 Forest Avenue, Portland, ME 04012

Arena: Portland Exposition Building

Tel: (207) 210-6655

Media Relations Contact: Evans Boston

(EBoston@maineceltics.com)

NBA Affiliation: Boston

MEMPHIS HUSTLE

191 Beale Street, Memphis, TN 38103

Arena: Landers Center

Tel: (901) 205-1234

Media Relations Contact: Corey Moore (Cmoore@grizzlies.com)

NBA Affiliation: Memphis

MEXICO CITY CAPITANES

Av. de las Granias 800. Santa Barbara, Azcapotzalco, 02230.

Mexico City, Mexico

Arena: Arena Ciudad de México

Tel: +52 55 6414 6100

Media Relations Contact: Adriana Barrón (abarron@capitanes.mx)

NBA Affiliation: None

MOTOR CITY CRUISE

1290 West Warren Avenue, Detroit, MI 48201

Arena: Wayne State Fieldhouse

Tel: (417) 331-0002

Media Relations Contact: Kevin Grigg (KGrigg@pistons.com)

NBA Affiliation: Detroit

OKLAHOMA CITY BLUE

208 Thunder Drive, Oklahoma City, OK 73102

Arena: Pavcom Center

Tel: (405) 208-4800

Media Relations Contact: Heather Ward (Hward@okcthunder.com)

NBA Affiliation: Oklahoma City

ONTARIO CLIPPERS

9680 Haven Avenue #120, Rancho Cucamonga, CA 91730

Arena: Tovota Arena

Tel: (909) 406-9090

Media Relations Contact: Conner Dzierzanowski

(cdzierzanowski@clippers.com)

NBA Affiliation: LA Clippers

RAPTORS 905

5600 Rose Cherry Place, Mississauga, ON L4Z4B6

Arena: Paramount Fine Foods Centre

Tel: (416) 815-5600

Media Relations Contact: Safia Hersi (SHersi@raptors905.com)

NBA Affiliation: Toronto

RIO GRANDE VALLEY VIPERS

4421 N. McColl Road, McAllen, TX 78504

Arena: Bert Ogden Arena

Tel: (956) 510-7162

Media Relations Contact: Juanita Maldonado

(juanita@rgvipers.com)

NBA Affiliation: Houston

SALT LAKE CITY STARS

3200 S Decker Lake Drive, West Valley City, UT 84119

Arena: Mayerik Center

Tel: (801) 325-7827

Media Relations Contact: Derek Ahrnshrak

(derek ahrnshrak@slcstars.com)

NBA Affiliation: Utah

SANTA CRUZ WARRIORS

903 Pacific Avenue, Suite 101, Santa Cruz, CA 95060

Arena: Kaiser Permanente Arena

Tel: (503) 704-6328

Media Relations Contact: Anna Burleson (aburleson@warriors.com)

NBA Affiliation: Golden State

SIOUX FALLS SKYFORCE

2131 South Minnesota Avenue, Sioux Falls, SD 57105

Arena: Sanford Pentagon

Tel: (605) 332-0605

Media Relations Contact: Nick Robinson

(nick@skvforceonline.com)

NRA Affiliation: Miami

2022/23 NBA G LEAGUE DIRECTORY

SOUTH BAY LAKERS

2275 East Mariposa Avenue, El Segundo, CA 90245

Arena: UCLA Health Training Center

Tel: (310) 426-6000

Media Relations Contact: Cole Knox (cknox@sb-lakers.com)

NBA Affiliation: Los Angeles Lakers

STOCKTON KINGS

400 Fast Main Street, Suite 760 Stockton, CA 95202

Arena: Stockton Arena Tel: (888) 564-7209

Media Relations Contact: Avery Jacobs (Ajacobs@kings.com)

NBA Affiliation: Sacramento

TEXAS LEGENDS

2601 Avenue of the Stars, Suite 300, Frisco, TX 75034

Arena: Comerica Center Tel: (214) 469-0822

Media Relations Contact: Britney Wynn (bwynn@texlegends.com)

NBA Affiliation: Dallas

WESTCHESTER KNICKS

711 Old Saw Mill River Road, Tarrytown, NY 10591

Arena: Total Mortgage Arena Tel: (212) 485-7116

Media Relations Contact: Ajah Hawley-Alexander

(Ajah.Hawley-Alexander@msgsports.com)

NBA Affiliation: New York

WINDY CITY BULLS

5333 Prairie Stone Parkway, Hoffman Estates, IL 60192

Arena: NOW Arena **Tel:** (847) 396-7070

Media Relations Contact: Kyle Brown (kylebrown@bulls.com)

NBA Affiliation: Chicago

WISCONSIN HERD

549 High Avenue, Oshkosh, WI 54901

Arena: Oshkosh Arena **Tel:** (920) 233-4374

Media Relations Contact: Jamie Winsted (jamie.winsted@wiscon-

sinherd.com)

NBA Affiliation: Milwaukee

CONTENTS









OF FRANKFORT

9423 W.Lincoln Hwy.• Frankfort, IL CurrieFord.com 708-479-1100





8401 Roosevelt Road • Forest Park, IL CurrieChevy.com 708-771-2600



FORD OF VALPO



2052 W. Morthland Drive • Valparaiso, IN Fordof Valpo.com
219-464-3523



CurrieMotors.com



FAIROAKS FORD




2055 W. Ogden Ave • Naperville, IL FairOaksFord.com 630-355-8140



FAIROAKS LINCOLN



1564 W Ogden Ave • Naperville, IL FairOaksLincoln.com 630-793-4322





ARTURAS KARNISOVAS

EXECUTIVE VICE PRESIDENT - BASKETBALL OPERATIONS

Karnisovas (Car-NISH-O-Vas) begins his third season as Executive Vice President – Basketball Operations for the Chicago Bulls ... he is the seventh individual to head the basketball operations department in Bulls history, joining Dick Klein (1966-69), Pat Williams (1969-73), Dick Motta (1973-76), Rod Thorn (1978-85), Jerry Krause (1985-2003) and John Paxson (2004-2020) ... Karnisovas previously worked for the Denver Nuquets, starting as the team's Assistant General Manager in 2013, then was promoted to Assistant General Manager and Vice President of Basketball Operations in 2016-17, before being elevated to General Manager in 2018 ... while with Denver, he oversaw the notable Draft selections of Nikola Jokic (41st overall. 2014), Jamal Murray (seventh overall, 2017) and Michael Porter Jr. (14th overall, 2018) ... Karnisovas also played a role in the free-agent signing of Paul Millsap ... the Nuggets improved their winning percentage in

each of Karnisovas' seasons with the team ... he was also involved with USA Basketball, serving as an International Personnel Scout for the 2014 FIBA World Cup squad that claimed gold in Spain ... prior to Denver, he spent five years with the Houston Rockets (2008-13), starting as their Director of Global Scouting before being elevated to Director of Scouting ... while with the Rockets, the team drafted Marcus Morris (14th overall, 2011) and Chandler Parsons (38th overall, 2011), as well as traded for Kyle Lowry. Goran Dragić and James Harden ... prior to ioining a team, he worked more than four years at the NBA (2003-08) in its basketball operations division ... as a player, Karnisovas enjoyed a storied international career, where he played for Barcelona, Bologna, Olympiakos and Athens ... he helped his team advance to the Euroleague Final Four on three occasions, and he claimed FIBA's European Plaver of the Year in 1996 while with Barcelona ... Karnisovas was a three-time Spanish League champion with Barcelona (1996, 1997, 2001) ... as a member of Olympiakos Piraeus in the 1997 McDonald's Championship in Paris, he scored 19 points against the Chicago Bulls ... in 1992, and again in 1996, he led his native Lithuania to bronze medals in the Summer Olympics ... native of Klaipėda. Lithuania, and came to the United States in 1990 at the age of 18 ... played for P.J. Carlesimo at Seton Hall, where he became the first player from the Soviet Union to play college basketball in the United States ... enjoyed a decorated collegiate career for the Pirates, where he was a four-year starter and helped the Hall claim two Big East Tournament titles and make four trips to the NCAA Tournament ... finished his collegiate playing days with 1,509 points and was a two-time Big East Basketball Scholar-Athlete of the Year ... in 2016, he received Seton Hall's Most Distinguished Alumnus Award, the university's most prestigious alumni award which is presented to an individual who has been recognized as an outstanding leader in his or her professional field ... 50 years old ... he and his wife, Gina, have two sons, Eric and Michael.



MARC EVERSLEY GENERAL MANAGER

Marc Eversley begins his third season with the Bulls as the team's General Manager ... he reports to Executive Vice President - Basketball Operations Artūras Karnišovas and is primarily responsible for overseeing the implementation of all elements of the basketball operations process ... in 2021, Eversley was elected as a Class A Director to the Canada Basketball Board of Directors ... he has 15 years of NBA experience working for the Toronto Raptors, Washington Wizards and Philadelphia 76ers ... most recently served as Senior Vice President of Player Personnel with the 76ers, where he not only oversaw personnel and talent evaluation, but was also involved in Philadelphia's recruiting and decision-making process ... Eversley was promoted to Senior Vice President after serving the first two seasons as Vice President of Player Personnel ... he also oversaw Philadelphia's scouting department on the collegiate, NBA and international levels ... Eversley was a part of the 76ers selecting Ben Simmons first-overall in the 2016 NBA Draft, and he helped Philadelphia transition from a team that won 28 games his first

season in 2016-17 to one that won 50-plus games the next two seasons ... had a hand in acquiring such players as J.J. Redick, Jimmy Butler and Tobias Harris to fortify a roster that included Simmons and Joel Embild ... prior to joining the 76ers, Eversley spent three seasons with the Washington Wizards as Vice President of Player Personnel ... began his NBA career with the Toronto Raptors where he spent seven seasons as an Assistant General Manager responsible for player development, then personnel scouting and evaluation, and he played a lead role in drafting DeMar DeRozan ninth-overall in the 2009 NBA Draft ... Eversley concluded the final two seasons of his Toronto tenure as the Vice President of College Scouting ... before working in the NBA, Eversley spent five years at Nike's world headquarters in Oregon as its NBA Player Relationship Manager, which advanced his development in managing relationships with athletes, along with team and athlete brand management ... got his start in retail, managing Nike-owned stores in Ontario, before moving to Nike Canada's corporate office where he oversaw the basketball assets ... worked for six years with Nike Canada before moving to Oregon ... Eversley has participated in the NBA's Basketball Without Borders program in both September 2011 in Johannesburg, and in August 2017 in Europe ... attended high school in Brampton, Ontario, and went to college at Urbana University in Urbana, Ohio, on a basketball scholarship ... Eversley and his wife, Jen, have one daughter, Nora, and stepdaughter, Alison.



PAT CONNELLY ASSISTANT GENERAL MANAGER


Pat Connelly enters his third season with the Bulls ... he previously served as the Director of Pro Personnel with the Denver Nuggets, a position he held for one season in 2019-20 ... prior to his time in Denver. Connelly spent five seasons with the Phoenix Suns as Assistant General Manager from 2013-18 and seven seasons with the Washington Wizards from 2006-13 ... he joined the Wizards as a part-time advance scout and worked his way to Director of Player Personnel, becoming one of the team's top scouts for college and international play ... prior to his time in the NBA. Connelly was a graduate assistant for the men's basketball team at Baylor University from 2004-06, where he also earned a master's degree in speech communication ... he earned his undergraduate degree in business from Mount St. Mary's University in 2002 ... Connelly spent one season as an assistant coach on Nick Nurse's staff for the Brighton Bears of the British Basketball League in

the 2003-04 season, helping guide the team to the league title.



J.J POLK ASSISTANT GENERAL MANAGER

JJ Polk begins his third season with the Bulls as the Assistant General Manager ... he previously spent 10 seasons with the New Orleans Pelicans, most recently as Executive Director of Basketball Administration ... Polk was initially hired to the Pelicans as the Director of Player Contracts and Basketball Administration, working two seasons in that role from 2010-12 ... before joining the NBA, Polk practiced law at Bryan Cave LLP for six years as an associate in the Real Estate and Banking Practice Group ... he received his Juris Doctor from the University of Illinois College of Law ... as an undergraduate at Rice University, Polk earned a political science and managerial studies degree ... he played professional basketball in Sweden, Latvia and China from 1997-2000.



BILLY DONOVAN HEAD COACH

Entering his third season as head coach of the Chicago Bulls ... was named October/November NBA Coach of the Month in 2021-2022 ... in the same season he led the Bulls to a 46-36 record and its first playoff appearance in five seasons ... previously, Donovan spent five seasons as head coach for the Oklahoma City Thunder ... was named the 2020 recipient of the Michael H. Goldberg NBCA Coach of the Year Award, along with Mike Budenholzer ... while in OKC, his teams amassed a record of 243-157 (.608) and made five consecutive trips to the playoffs ... his winning percentage at the conclusion of the 2019-20 season ranked 16th (min. 100 games) in NBA history, and trailed only Nick Nurse (.721), Steve Kerr (.709) and Gregg Popovich (.675) among active coaches ... he is also one of only four active first-time head coaches in the league (along with Rick Carlisle, Kerr and Erik Spoelstra) to lead their teams to the playoffs in each of their first five seasons as a head coach

... in 2015-16, his first season with the Thunder, he guided the team to a record of 55-27 (.671), as it claimed the Northwest Division title and advanced to the Western Conference Finals ... Donovan's 55 wins that season put him in select company, as he became just the third first-year head coach over the previous 15 seasons to win 55 or more games in his first season ... on April 5, 2017, at Memphis, the Thunder defeated the Grizzlies 103-100 for Donovan's 100th career victory in the NBA, and with the win, he became the first NBA head coach to win 100 or more games in his first two seasons after coming straight from the collegiate level ... he claimed his 200th career coaching win on Oct. 27, 2019, versus Golden State ... prior to his arrival in Oklahoma City, Donovan held a 19-year stint as the head coach at the University of Florida ... he coached his teams to an overall record of 467-186 (.715), and his time was highlighted by back-to-back National Championships in 2006 and 2007 ... the consecutive titles marked the first time a men's program won two straight basketball championships since Duke in 1991 and 1992 ... he also led the Gators to the Final Four in 2000 (losing in the NCAA Championship Game) and 2014, while making 14 trips to the NCAA Tournament and two appearances in the NIT ... his Gator teams posted 16 straight seasons with 20 or more wins, three campaigns with 30 or more wins, 17 consecutive trips to the postseason and six SEC Championships ... in 2014-15, at the age of 49 years old, he became the second-voungest coach in NCAA history (Bobby Knight, 48-vears old) to post 500 wins ... he has been the recipient of numerous collegiate coaching awards including ESPN.com's National Coach of the Year (2001), the Wooden Award's "Legends of Coaching" Honor (2010) and SEC Coach of the Year (2011, 2013, 2014) ... Donovan's first experience as a head coach came in 1994 at Marshall University after serving as a graduate assistant at Kentucky from 1989-1994 ... in two seasons with the Thundering Herd, he posted a record of 35-20 (.636) ... he served as the head coach of USAB's U18 and U19 National Teams from 2012-14 ... over that time, his squads compiled a record of 19-0 and claimed three gold medals during national team competition ... played four seasons at Providence (1983-87) and averaged 20.6 ppg his senior year, helping lead the Friars to the 1987 Final Four ... that season he earned Southeast Regional Most Outstanding Player honors, and also was named to the 1987 All-Big East first team, the 1987 Big East All-Tournament team and was an honorable mention All-American ... drafted by the Utah Jazz in the third round (68th overall) of the 1987 NBA Draft and played a total of 44 games with the New York Knicks in 1987-88 ... in 1999, he was inducted into the Providence College Hall of Fame ... 56 years old ... he and his wife, Christine, have four children: Billy, Hasbrouck, Bryan and Connor.



MAURICE CHEEKS ASSISTANT COACH

Chicago-native and Hall of Famer Cheeks enters his third season with the Bulls and 19th as an assistant coach in the NBA ... rejoins head coach Billy Donovan, with whom he spent five seasons as an assistant coach with the Oklahoma City Thunder from 2015-20 ... that was his second stint as an assistant with Oklahoma City, where he also worked for four years from 2009-13 ... brings more than 40 years of NBA experience to Chicago ... over his time as a head coach, he has a record of 305-315 (.492) with the Detroit Pistons. Philadelphia 76ers and Portland Trail Blazers ... served as the head coach of the Detroit Pistons during 2013-14 (21-29 record) ... was head coach of the Sixers from 2005-09, posting a record of 122-147 and securing a playoff appearance in Philadelphia's 2007-08 campaign ... he spent three-plus seasons as head coach of the Portland Trail Blazers from 2001-05 and amassed a 162-139 (.538) record, accounting for the seventh-highest win total in Blazers coaching history ... he helped the Blazers

reach the NBA Playoffs twice, and his 2002-03 squad tied for second in the Pacific Division with a 50-32 record ... prior to Portland, Cheeks spent seven seasons as an assistant coach for the 76ers, working under head coaches John Lucas (1994-96), Johnny Davis (1996-97), and Larry Brown (1997-2001) ... in 2000-01 under Brown, Cheeks helped guide Philadelphia to a record of 56-26 (.683) and a spot in the NBA Finals ... a 15-year NBA veteran, he retired from the NBA as its all-time leader in steals after playing with Philadelphia, San Antonio, New York, Atlanta and New Jersev ... Cheeks was selected to the NBA's All-Defensive Team five times (First Team: 1983, 1984, 1985, 1986; Second Team: 1987) and played in four All-Star games (1983, 1986, 1987, 1988) ... a member of the 76ers' 1983 World Championship team, Cheeks was honored by the club through having his number (10) retired ... as an NBA player, Cheeks compiled career averages of 11.1 ppg, 6.7 apg and 2.10 spg in 1,101 games while shooting .523 from the field and .793 from the free throw line ... began his coaching career with the Quad City Thunder of the CBA, where helped guide the club to the CBA Championship ... the 1978 West Texas State (currently West Texas A&M) graduate was a four-year starter and three-time MVP in college ... he finished his collegiate career third on the Buffs' all-time scoring list, averaging 16.8 ppg while shooting .568 from the field as a senior ... Cheeks was selected in the second round of the 1978 NBA Draft (36th overall by the Sixers) ... inducted in the Naismith Memorial Basketball Hall of Fame in 2018.



CHRIS FLEMING ASSISTANT COACH

Fleming enters his eighth season as an assistant coach in the NBA and his fourth season as an assistant coach with the Chicago Bulls ... he spent three seasons (2016-19) as an assistant coach with the Brooklyn Nets, which won 42 games and made the Playoffs in 2018-19; while with the Nets, he helped the team improve their win total each season ... prior to his stint in Brooklyn, Fleming began his NBA coaching career in 2015-16 as an assistant with the Denver Nuggets ... the Forked River, NJ, native served as a head coach in Germany for 14 years ... he spent eight seasons (2000-08) with QSTV/Artland Dragons in Quakenbrück and six seasons (2008-14) with Brose Baskets Bamberg, where he led Brose Baskets to four German League championships and was named the German League Coach of the Year in 2011 ... Fleming captured four Germany Cup championships and three German Supercup championships ... he also spent three seasons (2014-18) coaching the German national team ... before his coaching career. Fleming spent six seasons (1994-2000) with OSTV as a player ... he began his

collegiate career at the University of Connecticut before transferring to the University of Richmond, where he led the Spiders to consecutive NCAA Tournament appearances in 1990 and 1991.



JOSH LONGSTAFF ASSISTANT COACH

Longstaff enters his third season with the Bulls and eighth as an NBA assistant coach ... was previously with the Milwaukee Bucks for two seasons from 2018-20 ... he has 13 seasons of experience in the NBA ... prior to becoming an assistant coach with the Bucks, Longstaff was an assistant coach under Jeff Van Gundy with USA Men's Basketball for its 2018 World Cup Qualifying Games and served as the head coach of the Erie BayHawks of the NBA G League for 2017-18 ... as head coach of the BayHawks. he led Erie to a Southeast Division title and a 28-22 (.560) record before reaching the Eastern Conference Final; the BayHawks' first playoff appearance since the 2011-12 season and first-ever Eastern Conference Final appearance ... Longstaff was awarded NBA G League Coach of the Month in January 2018 after leading the BavHawks to an 8-3 record ... before leading at Erie, Longstaff was an assistant coach with the New York Knicks for three seasons from 2014-17 ... he began his career in the NBA with the

Oklahoma City Thunder in 2010 as a player personnel and video coordinator before being promoted to video analyst and player development coach ... while he was with Oklahoma City, the Thunder made the playoffs all four seasons, including two appearances in the Western Conference Finals and one appearance in the NBA Finals ... a native of Portland, Maine, Longstaff played collegiately at Bryant University in Rhode Island and graduated in 2005 with a bachelor's degree in marketing ... following graduation, Longstaff coached high school basketball in Maine for five years, including two years as a varsity head coach ... Longstaff is married to Kerri, and they have one child, Leo.



JOHN BRYANT ASSISTANT COACH

Bryant starts his third season with the Bulls and fifth as an NBA assistant coach ... he spent four seasons with the Philadelphia 76ers, two as an assistant coach (2018-20) and two as a player development coach (2016-18) ... Bryant was an assistant coach with the Delaware Blue Coats of the NBA G League from 2014-16 ... during those two seasons, he was also an assistant coach with the Nigeria men's national team, which won the 2015 African championship and competed in the 2016 Rio Olympics ... Bryant served as an assistant coach with the Angola men's national team from 2018-19, which recently competed in the 2019 FIBA World Cup in China ... he was associate head coach and head strength and conditioning coach with the Bakersfield Jam of the NBA G League for three seasons before joining Delaware (2011-14) ... prior to his coaching career, he played professionally in the NBA G League for Bakersfield, as well as in Australia, England, Germany and the ABA ... Bryant played his collegiate ball at St. Joseph's University from 2001-05, where he started on the 2003-04 team that went 27-0 in the regular season and

reached the Elite Eight ... Bryant and his wife, Allison, have three children: Miles, Vera and Moses.



NAMIAN COTTER ASSISTANT COACH

Cotter begins his third season with the Bulls as an assistant coach ... he was previously head coach of the Windy City Bulls in 2019-20 ... he has other G League experience as the lead assistant coach at the G League's Capital City Go-Go in 2018-19 and with the Long Island Nets in 2017-18 ... the Australian native has 10 years of FIBA coaching experience with Australia, including five World Championships and the 2016 Olympics in Rio de Janeiro ... he began his coaching career in 2000 as head coach of the Knox Raiders Senior Men's Team in the South East Australian Basketball League ... from 2007-14, he moved up to the New South Wales Institute of Sport in Sydney and was a head coach there ... from 2006-13, he was involved with the Australian Junior Men's Team as an assistant coach and then head coach, before joining the Australian Senior Women's Team as an assistant coach from 2013-16.



BILLY SCHMIDT ASSISTANT COACH

Schmidt enters his third season with the Bulls after serving five seasons with the Oklahoma City Thunder as a director of quality control ... prior to the Thunder, he spent the previous two decades coaching at the collegiate level, including the 2014-15 season at the University of Florida where he served under Billy Donovan as assistant to the head coach ... before his time with the Gators. Schmidt spent the previous three seasons at Georgia Tech and eight seasons at the University of Dayton ... during his tenure at Dayton, Schmidt was named associate head coach prior to the start of the 2009-10 season shortly after he was voted the Atlantic 10's top assistant coach in a poll of league coaches ... during his eight seasons with Dayton. Schmidt helped lead the Flyers to 172 victories, two NCAA Tournament appearances and three NIT berths ... he moved to Dayton after nine seasons coaching in the SEC, Big East and Big Ten ... Schmidt enjoyed a pair of coaching stops under Tommy Amaker at Seton Hall and Michigan ... a native of Stamford, Conn., he began his coaching career in the high school ranks, serving as an assistant coach to Steve Smith at Oak Hill Academy in Mouth of Wilson, Virginia, for

two years (1992-94) ... during his time there. Oak Hill won back-to-back national championships ... Schmidt graduated with honors from Wake Forest in 1992 with a Bachelor of Science degree in secondary education ... while at Wake Forest, he was a manager and coaches' aide for the Demon Deacons program for four years (1988-92) ... he holds a master's degree in Sport Management from the University of Tennessee ... he moved to Chicago with his wife, Caroline.

PERFORMANCE HEALTH STAFF



DR. ROBERT "CHIP" SCHAEFER DIRECTOR OF PERFORMANCE HEALTH

Entering his seventh season. Chip Schaefer returned to Chicago for a second stint with the team during the 2016-17 season and enters his 31st season in the NBA, during which time he has contributed to 11 NBA Championship teams (six with Chicago, five with the Los Angeles Lakers) ... previously, he spent the 2013-16 seasons with the Sacramento Kings as the team's Director of Sports Science ... following his first term in Chicago as the head athletic trainer, he worked for 13 seasons with the Lakers (1986- 87, 1999-2011) ... in his last seven seasons in Los Angeles, he was the team's Director of Athletic Performance/Player Development; while with the Lakers, he

also oversaw the transition of the team's young players into the NBA, as well as their professional development ... in addition to his time in the NBA. Schaefer spent two years as Head Trainer for the U.S. Men's Ski Team (1984-86) ... he was the Head Athletic Trainer and Strength Coach at Lovola Marymount for three years (1987-90) ... he also worked on staff at the Kerlan-Jobe Orthopedic Clinic ... from 2011-13, he was the Assistant Athletics Director for Sports Performance at UC Santa Barbara ... Schaefer also served as the Head Athletic Trainer at Pete Newell's Big Man Camp and the California Summer Pro Basketball League ... he holds a Bachelor of Science degree in Physical Education and Sports Medicine from the University of Utah, a Master of Arts in Counseling from Loyola Marymount University, and a Doctorate in Health Science from A.T. Still University ... Schaefer is a certified athletic trainer and a certified strength and conditioning specialist ... he is also recognized by the National Academy of Sports Medicine (NASM) as a specialist in performance enhancement, corrective exercise and fitness nutrition ... a native of Deerfield, III., Schaefer and his wife, Andra, have a son, Alec, and a daughter, Emily.



TODD CAMPBELL HEAD ATHLETIC TRAINER

Todd Campbell enters his third season with the Bulls as Head Athletic Trainer ... he has more than 16 years of NBA experience in both athletic training and physical therapy to Chicago ... spent three seasons with the New Orleans Pelicans as the team's athletic trainer and physical therapist ... while in New Orleans, Campbell helped stabilize the team's medical staff and decrease the number of games lost due to injury ... in his first season with the Pelicans in 2017-18, the team tied its longest postseason run to make it to the second round against Golden State ... the Massachusetts native began his NBA career with the Boston Celtics as a Northeastern University student intern in 2002 ... in 2004, he was hired by the Celtics as a staff physical therapist ... Campbell was on staff during

the Boston's 2008 NBA Championship season as well as the 2010 NBA Finals season ... he has over 10 years of orthopedic clinical experience as a full, and part-time staff physical therapist at Pro Sports Therapy Inc., in Waltham, MA, and his academic clinical experience as an athletic trainer in other sports includes football at Brown University in 2003 and Harvard University in 2012, as well as ice hockey with the Northern Cyclones junior hockey team of Hudson, NH, in 2011 ... he has also worked with a number of famous musicians including the band Aerosmith, with which he toured as the staff physical therapist in the summer of 2009 ... Campbell is a member of the National Athletic Trainers Association (NATA) and National Basketball Athletic Trainers Association (NBATA) ... in 2003, Campbell earned his baccalaureate in Rehabilitation Science, and his Master of Science in Physical Therapy in 2004 ... he also earned a Bachelor of Science in Athletic Training from Salem State University in 2014, and a Doctorate in Physical Therapy from Northeastern in 2016 ... currently resides in Chicago with his wife, Jennifer.



GEOFF PULS HEAD STRENGTH & CONDITIONING COACH

Geoff Puls enters his fifth season with the Bulls and second season as Head Strength and Conditioning Coach ... spent the previous three years as the Assistant Strength and Conditioning Coach ... comes to Chicago after spending the previous four years as a Strength Coach at the University of Notre Dame ... earned an M.Ed. in Kinesiology from University of Minnesota in 2013 and B.S. in Exercise and Sport Science from University of Wisconsin – La Crosse in 2011 ... he is a veteran of the United States Marine Corps who served tours of duty in Irag in 2004 and 2006 ... also is a certified Strength and Conditioning Specialist (CSCS) and a Registered Strength and Conditioning Coach (RSCC) through the NSCA, as well as a Level 1 Sports Performance Coach (USAW -1) through USA Weightlifting... a native of Manitowoc, Wl... Puls resides with his wife, Amy, in Oak Park, IL.

BASKETBALL OPERATIONS



MILES ABBETT Manager, Minor League Scouting & Analytics



TY ABBOTT Player Development Coordinator



SHAQUIN ALBROW Senior Manager, Team Services and Player Development



JORDAN ASH Player Development Coordinator



CHRISTINE BLANK Team Chef & Registered Dietician



DAVE BOLLWINKEL Scout



DR. WENDY BORLABI Director of Mental Health and Performance



JASON BROWN Advance Scout



BRADFORD BURGESS Player Development Coordinator



ROMELLE COLLINS **Team Security Director**



MATT COMER Assistant Strength & Conditioning Coach



IVICA DUKAN Director of International Scouting

BASKETBALL OPERATIONS



BILLY DONOVAN III Video Coordinator



BRIAN HAGEN Director of Player Personnel



FAIZAN HASNANY Manager, Basketball Strategy & Analytics



RICKY HENRY Manager, Team Security



NICO HOBBS Player Development Associate



WENDY KNOLL Senior Manager, Basketball Administration



DANIEL LANGSTON Assistant Equipment Manager



ARNOLD LEE Assistant Athletic Trainer



JOHN LIGMANOWSKI **Equipment Manager**



AMADOU MBODJI Player Development Coordinator



MICHAEL ORR **Physical Therapist**



STEVE PANKOW Head Equipment Manager & **Team Travel Coordinator**



JIM PAXSON Director of Pro Personnel



JOHN PAXSON Senior Advisor of **Basketball Operations**



LOGAN POWER Player Development Coordinator



ISIAH PRICE Video Coordinator



MARTIN RANCIK Player Development Specialist



ALEX REILLY Video Coordinator



BRIAN SERRANO Sport Scientist and Assistant Strength Coach



CHIGOZIE UMEADI Director, Basketball Operations & General Manager, Windy City Bulls




KRISTINE WATSON Senior Manager, Basketball Administration



TONY WATSON Assistant Director, **Team Security**



STEVE WEINMAN Vice President, Basketball Strategy & Analytics



BRIAN J. COLE, M.D., M.B.A. HEAD TEAM PHYSICIAN



JEREMY A. ALLAND, MD HEAD PRIMARY CARE SPORTS MEDICINE PHYSICIAN



DR. JULIE BRUENE Team Physician



DR. JORGE CHAHLA Orthopaedic Surgeon



DR. MARK COHEN Team Physician



DR. JOHN FERNANDEZ Team Physician



DR. BRIAN FORSYTHE Team Physician



DR. GRANT GARRIGUES Orthopaedic Surgeon

MEDICAL STAFF



DR. SIMON LEE Team Physician



DR. GREG NICHOLSON Team Physician



DR. SCOTT PALMER Team Physician



DR. NIK VERMA Team Physician



DR. ADAM YANKE Team Physician



DR. PETE CHEMELLO **Dental Consultant**



DR. CHRISTOPHER COLBY **Dental Consultant**



DR. STEPHEN DOUGLAS **Dental Consultant**



DR. MATTHEW GAUTHIER **Dental Consultant**



DR. JACK COHEN Team Ophthalmologist



DR. DAVID ORTH Team Ophthalmologist

Not Pictured: Dr. John Segreti/Team Infectious Disease Specialist

BEST MISHES FORA SUCCESSFUL STASOM









West Chicago, IL

Glen Ellyn, IL

Villa Park, IL


HAGGERTYGROUP.COM

SUTTONLY DIRECT





Order your brand new Ford today at **WWW.SUTTONFORD.COM** or call **708-720-8000**







POSITION: GUARD

HT., WT.: 6-4, 195 YEARS PRO: 3

COLLEGE: NORTH CAROLINA

BIRTH DATE: 02/16/2000

BIRTHPLACE: GOLDSBORO, N.C.

HIGHLIGHTS:

Selected to the 2020 All-Rookie Second Team

Named Kia NBA Eastern Conference Rookie of the Month for games played in February 2020


Second among all rookies with 133 3-point field goals made in 2019-20

•Named North Carolina Mr. Raskethall 2018

2021-22 (CHICAGO): Appeared in 61 games (17 starts) and averaged 12.7 ppg, 3.0 rpg and 2.9 apg in 27.5 mpg ... shot .433 from the field, .385 from three and .857 from the free throw line ... Connected on six 3s for the 4th time this season vs. Charlotte, finishing the season in a tie with Nikola Mirotić for 7th on the Bulls' All-Time 3-pointers list with 432 career treys (4/8) ... set a number of season-highs vs. SAC (2/16) including minutes (39:38), field goals (11), shot attempts (19) as well as matching a season-best 6 3FGs and 11 FGAs in posting a season-best 31 points ... recorded 24 points by shooting 6-11 from the floor and 5-6 from the arc vs. SAS (2/14) ... led the Bulls with four treys on his way to 16 points vs. OKC (2/12) and corralled a season-high 8 defensive rebounds and 9 total vs. OKC ... fired his 1.000th career 3-point attempt vs. POR (1/30) ... recorded 13th straight double-digit scoring game with 16 points to go along with matching a career-best 4 steals vs. CLE (1/19) ... collected his 500th career defensive rebound vs. WAS (1/7) ... recorded his first double-double of the season with 17 points/12 assists vs. ATL (12/29) ... scored his 2.000th career point at ATL (12/27) ... returned to the floor after missing five games due to Health and Safety Protocols vs. LAL (12/19). posting 5 points, 2 assists and 1 steal off the bench ... made his season debut at LAL (11/15), playing 10:57 ... missed the first 13 games of the season while recovering from offseason (left) shoulder surgery...2022 PLAYOFFS: Appeared in 5 games and averaged 8.4 ppg, 3.4 rpg and 1.8 apg in 19.6 mpg.

CAREER: Averaged 13.7 ppg, 3.2 rpg and 3.5 apg in 28.2 mpg in 195 games (72 starts) over 3 NRA seasons ... has shot .413 from the field. .365 from three and .851 from the free throw line...in the postseason has played in 5 games and averaged 8.4 ppg, 3.4 rpg and 1.8 apg in 19.6 mpg.

2020-21 (CHICAGO): Appeared in 69 games (54 starts) and averaged 15.1 ppg, 4.1 rpg and 4.8 apg in 31.2 mpg ... shot .416 from the field, 359 from three and 901 from the free throw line ... ended the season with



an 18-game streak with at least 1 3FGM ... handed out his 500th career assist vs. MIL (5/16) ... posted his fifth double-double with 17 points and a team-high 10 assists vs. TOR (5/13) ... returned to the starting lineup after 15 games on the bench to lead the Bulls in scoring with 27 points vs. MEM (4/16); also made a career-best seven free throws in seven attempts ... notched a season-high 3 steals vs. MIN (4/11) ... set a career-best in hitting 8-17 (.471) from three, recording 30 points vs. NOP (2/10); joined with backcourt mate Zach LaVine to be the only pair of teammates in NBA history to ever knock down at least eight 3-pointers in the same game ... played a career-high 44:24 vs. OKC (1/15) ... dished a career-best

13 assists vs. LAC (1/10) ... scored a career-high 36 points on 15-23 (.652) shooting, including 4-9 (.444) from three vs. SAC (1/06) ... grabbed a career-high 10 rebounds three times ... led the Bulls in scoring nine times and assists 22 times ... notched 17 games with 20+ points ... missed 2 games for injury (left cervical pain) and 1 for health and safety protocols.

2019-20 (CHICAGO): Appeared in 65 games (1 start) and averaged 13.2 ppg (6th among rookies), 3.5 rpg and 2.7 apg (4th rookies) in 25.8 mpg ... shot .394 from the field, .354 from three and .791 from the freethrow line second among rookies with 133 3FGM (Kendrick Nunn 137) ... only rookie to make 7 threes in a game multiple times ... had the highest number of games with 5+ 3FGM (7) ... made his first career start vs. CLE (3/10) ... named Kia NBA Eastern Conference Rookie of the Month for games played in February; first Bull since Nikola Mirotić (March 2015) to receive the honor ... became the first reserve in team history, the first rookie reserve in league history, since the NBA began tracking starters in 1970-71, and the fourth reserve in league history to put up 30+ points in three consecutive contests vs. PHX (2/22), vs. WAS (2/23) and vs. OKC (2/25) ... scored a season-high 35 points vs. OKC (2/25) ... became the first rookie in league history to make 5+ 3-point field goals in three consecutive contests vs. PHX (2/22), vs. WAS (2/23) and vs. OKC (2/25) ... became the fourth Bulls rookie in team history to total 100 3FGM vs. PHX (2/22) ... totaled 98 3FGM before his 20th birthday; 5th-most in NBA history by a teenager ... handed out a season-high 9 assists vs. NOP (2/6): most by a Bulls rookie since Derrick Rose (11 ast) vs. TOR (4/15/09) ... swiped a career-high 4 steals at WAS (2/11) and vs. MIL (12/30) ... scored 28 points on 12-19 shooting at CHA (11/23); the 12 field goals were the most by a Bulls rookie since 2009 ... made 6 3FG vs. NYK (11/12) and 7 3FG at MIL (11/14); becoming the first rookie in NBA history to make at least 13 3-pointers over a 2-game stretch ... became the voungest player in NBA history (age 19-271) at MIL (11/14) to make at least five 3-pointers in consecutive games ... dropped 23 points in the fourth quarter, most by a Bulls rookie since 1996-97, vs. NYK (11/12) ... made seven threes in the fourth quarter, an NBA rookie quarter record, and at age 19-269 he became the youngest player in NBA history to make at least seven threes in a game

vs. NYK (11/12) ... at age 19-251, became the 4th-youngest player in Bulls history to score 25+ pts. at MEM (10/25) ... in his NBA debut in the Bulls' season opener at CHA (10/23), scored 17 points and dished out 7 assists.

CAREER TRANSACTIONS: Selected in the first round (7th overall) by the Chicago Bulls in the 2019 NBA Draft (6/20/19).

COLLEGE CAREER: Played in 35 games (35 starts) for North Carolina and averaged 16.1 ppg. 3.5 rpg. 4.1 apg and 1.09 spg in 28.5 mpg ... shot .422 from the field, .353 from three and .800 from the free-throw line ... his scoring average was the 5th highest in UNC freshman history, and his assists average ranked 7th in the ACC ... scored a season-high 34 points vs. Syracuse (2/26), and was the 10th Tar Heel (only freshman) to have three games in a season with at least 33 points ... made a UNC freshman-record 82 3-pointers ... voted to the 2018-19 All-ACC Second Team and All-Freshman Team ... one of four finalists for the USBWA's Wayman Tisdale National Freshman of the Year award ... tied Duke's Zion Williamson with a conference-leading five ACC Freshman of the Week awards.

PERSONAL: Was the state's all-time high school leading scorer, breaking the record with 3,573 points at Greenfield School ... son of Donald and Bonita White ... has a sister. Tia. and brother. Will, who played basketball at Mars Hill University.

CAREER REGULAR SEASON STATISTICS:


YEAR TEAM	G	MIN	FG	FGA	PCT	3FG	3FGA	PCT	FT	FTA	PCT	OFF	DEF	TOT	A	PF	DQ	STL	TO	BLK	PTS	RPG	APG	PPG
19-20 CHI	65	1674	312	792	.394	133	376	.354	102	129	.791	28	202	230	175	117	1	49	109	6	859	3.5	2.7	13.2
20-21 CHI	69	2156	375	902	.416	163	454	.359	128	142	.901	28	256	284	328	179	0	38	156	15	1041	4.1	4.8	15.1
21-22 CHI	61	1675	279	644	.433	136	353	.385	78	91	.857	17	165	182	176	137	1	29	70	11	772	3.0	2.9	12.7
TOTALS	195	5505	966	2338	.413	432	1183	.365	308	362	.851	73	623	696	679	433	2	116	335	32	2672	3.6	3.5	13.7

CAREER POSTSEASON STATISTICS:

YEAR TEAM FGA PCT 3FG 3FGA PCT FT FTA PCT ULE DEE TOT PF NN STI TO RIK PTS RPG 21-22 CHI .276 5 0 5 98 15 45 333 29 4 5 .800 Π 17 17 ĥ 42 34 18 8.4 TOTALS 98 15 45 .333 8 29 .276 5 .800 17 17 0 42 3.4 1.8

SEASON/CAREER/PLAYOFFS HIGHS:

	2021-22	CAREER	PLAYOFFS
PTS	31 vs. Sacramento (2/16/22)	36 at Sacramento (1/6/21)	17 at Milwaukee (4/27/22)
MIN	40 vs. Sacramento (2/16/22)	44 at Oklahoma City (1/15/21)	32 at Milwaukee (4/27/22)
FG	11 vs. Sacramento (2/16/22)	15 at Sacramento (1/6/21)	6 at Milwaukee (4/27/22)
FGA	19 vs. Sacramento (2/16/22)	23 two times	16 at Milwaukee (4/27/22)
3FG	6 four times	8 vs. New Orleans (2/10/21)	4 at Milwaukee (4/27/22)
3FGA	11 vs. Sacramento (2/16/22)	17 vs. New Orleans (2/10/21)	13 at Milwaukee (4/27/22)
FT	7 vs. San Antonio (2/14/22)	7 two times	2 at Milwaukee (4/20/22)
FTA	8 vs. San Antonio (2/14/22)	8 vs. San Antonio (2/14/22)	2 two times
Off. Reb	2 four times	3 two times	N/A
Def. Reb.	8 vs. Oklahoma City (2/12/22)	9 at Houston (2/22/21)	8 vs. Milwaukee (4/22/22)
REB	9 vs. Oklahoma City (2/12/22)	10 three times	8 vs. Milwaukee (4/22/22)
AST	12 vs. Atlanta (12/29/21)	13 at L.A. Clippers (1/10/21)	4 at Milwaukee (4/27/22)
STL	4 vs. Cleveland (1/19/22)	4 three times	1 at Milwaukee (4/27/22)
BLK	1 eleven times	2 at Cleveland (4/21/21)	N/A



2 Lonzo Ball

POSITION: GUARD

HT., WT.: 6-6, 190 YEARS PRO: 5

OLLEGE: UCLA

BIRTH DATE: 10/27/1997

BIRTHPLACE: ANAHEIM, CALIF.

HIGHLIGHTS:

•No. 2 overall Draft Pick in 2017

Named to the NBA's All-Rookie Second Team in 2018

•Two-time participant of the NBA's Rising Stars Game during All-Star Weekend (2017-18, 2018-19)

2021-22 (CHICAGO): Appeared in 35 games (all starts) and averaged 13.0 ppg, 5.4 rpg, 5.1 apg and 1.8 spg in 34.6 minutes ... shot .423 from the field, .423 from three and .750 from the free throw line ... Recorded his 13th game of the season making than half of his threes. finishing with 18 points on 6-of-9 from the floor, 4-of-7 from three and 2-of-3 from the line, while also adding 6 rebounds, 5 assists, 3 steals and a blocked shot vs. DET (1/11) ... shot 6-of-11 from the deep while surpassing 1,600 career 3-point attempts vs. WAS (1/7) ... hitting six 3-pointers vs. WAS (1/7), was the third time this season and 14th in his career knocking down that many in a single game ... equaled a season-best 5 steals vs. HOU (12/20) ... matched a season-high on the floor with 40 mins, and attempted a season-high 15 shots, 3 FTAs while matching a career-best 5 orb and 4 blocks vs. DEN (12/6) ... connected on his 550th career 3-pointer vs. CHA (11/29) ... recorded a double-double with 11 points/11 rebounds (10 def.) vs. MIA (11/27) ... snagged his 1.100th career defensive rebound vs. NYK (11/21) ... shot 76.9% (10-13) from the field and 70.0% (7-10) from behind the 3-point arc at LAL (11/15) in posting a season-best 27 points ... the 10 FGs at LAL (11/15) was also a season-high, while the 7 3s matched a season-best from earlier in the year ... pocketed his 350th career steal at LAC (11/14) ... posted back-to-back games of 30+ minutes and 0 turnovers vs. BKN (11/08) and vs. DAL (11/10) for a total of three ... made season-high

7-of-10 (.700) threes vs. DAL (11/10) ... recorded his first triple-double in a Bulls uniform vs. NOP (10/22) with 17 pts/10 reb/11 ast.

CAREER: Has appeared in 252 games (239 starts) for the Los Angeles Lakers, New Orleans Pelicans and Chicago Bulls ... holds career averages of 11.9 ppg, 6.2 apg, 5.7 rpg and 1.6 spg in 32.5 mpg ... shot .400 from the field, .364 from three and .578 from the free throw line ... made All-Rookie Second Team in 2018 ... has scored in double-figures 152 times, assisted in double-figures 41 times, and rebounded in double-digits 25 times, totaling 37 double-doubles and 8 triple-doubles.

2020-21 (NEW ORLEANS): Appeared in 55 games (all starts) and averaged 14.6 ppg. 4.8 rpg. 5.7 apg (27th in NBA) and 1.5 spg (11th) in 31.8 minutes ... shot .414 from the field. .378 from three and .781 from the free throw line ... recorded 3 double-digit rebound performances and 5 double-digit assist games ... scored in double-figures 43 times, including 12 20-point performances ... on 5/4 vs. GSW, matched a career-high 33 points, shooting 11-of-23 (.478) from the floor and 7-of-13 (.538) from behind the arc ... on 5/1 at MIN, notched a career-high 33 points, matching a career-best with 8 3-pointers made; added 11 rebounds, 8 assists and 3 steals ... on 4/28 at DEN, recorded a



triple-double (16 pts/12 reb/12 ast) while shooting 4-of-9 (.444) from behind the arc: added 4 steals and matched a season-high with 2 blocks ... on 4/26 vs. LAC, recorded 9 rebounds to go along with 18 points, 7 assists and 2 steals in 38 minutes played ... on 4/4 at HOU, he connected on a career-high 8 3-pointers, scoring 27 points; became just the fifth player in Pelicans franchise history to connect on at least 8 3-pointers in a game, joining Peja Stojakovic, Ryan Anderson (x3), David Wesley and JJ Redick: additionally, Ball added 9 assists. becoming the first player in Pelicans history to record at least 8 triples and hand out 8 assists in the same game ... notched a career-high 17 assists to go along with 11 points and 2 steals against the Trail Blazers on 3/16 ... tallied a season-high 5 steals, 8 rebounds, 5 assists and 16 points vs. SAS (12/27) ... on 2/10 at CHL posted a career-high 5 FTM while adding 21 points and 7 rebounds ... on 3/14 vs. LAC, shot .700 (7-of-10) from the floor and .625 (5-of-8) from deep, notching 20 points, 8 rebounds and 5 assists ... posted 5 double-doubles and 1 triple-double on the season.

2019-20 (NEW ORLEANS): Appeared in 63 games (54 starts) and averaged 11.8 ppg, 6.1 rpg, 7.0 apg (14th in NBA) and 1.4 spg (23rd in NBA) in 32.2 mpg ... shot .403 from the field. .375 from three and .566 from the free throw line ... recorded 7 double-digit rebound performances and 15 double-digit assist games, including 12 double-doubles (8 pts/ ast. 4 pts/reb) and 3 triple-doubles ... scored in double-figures 36 times, including 7 20-point performances ... prior to the NBA restart, averaged 12.4 ppg, 6.2 rpg, and 7.0 apg on .383 from deep in 56 games (47 starts) ... scored 25 points, drilling 7 3-pointers for the second night in a row at DAL (3/4) ... notched 26 points and 8 assists vs. MIN (3/3). converting on a season-high-tying 7 3-pointers ... tallied 11 points and a season-high 14 rebounds vs. MIL (2/4) ... notched 15 assists vs. BOS (1/26) ... tallied 17 points, 12 rebounds, and 9 assists in a career-high 46 minutes at DET (1/13) ... notched season-highs with 27 points and 10 rebounds to go along with 10 assists vs. HOU (12/29), marking his 4th career triple-double and first as a Pelican; converted on 7-of-12 from deen, a season-best for three-pointers made.

2018-19 SEASON (L.A. LAKERS): Appeared in 47 games (45 starts) and averaged 9.9 ppg, 5.3 rpg, 5.5 apg and 1.5 spg in 30.3 mpg ... shot .406 from the field. .329 from three and .417 from the free throw line ... selected to the Mtn Dew Ice Rising Stars game for second consecutive season ... recorded 3 double-digit rebound performances and 7 double-digit assist games, including 4 double-doubles and 1 triple-double this season ... scored in double-figures 24 times, including 3 20-point performances ... was one of 13 players in the NBA this season to have three games with 5+ steals (P. George, K. Leonard, R. Westbrook, Th. Young) ... had a game-high 11 assists in only 22 minutes 1/19 at HOU ... contributed 4th double-double of season (18 pts/10 asts/6 rebs) in overtime win 1/17 at OKC ... had 19 points, eight rebounds and six assists, leading the team in scoring for the first time this season. 1/15 vs. CHI; 13 points scored in the 3rd quarter tied his single-quarter career-high (set 3/7/18 vs. ORL) ... narrowly missed triple-double 12/27 at SAC, totaling 20 points (4-6 3FG), a season-high 12 assists and 9 rebounds ... scored a season-high 23 points (5-9 3FG) with 6 rebounds and 3 assists 12/18 at BKN ... had 16 points (7-11 FG), a season-high-tying 10 boards, along with 10 assists and a season-high-tying 5 steals 12/15 at CHA, good for his first triple-double of the season and third of his career: also recorded a team season-high plus/minus of 34 ... tallied season-high 10 rebounds with 9 points, 2 assists and 1 block 11/25 vs. ORL, his second consecutive game with that stat line ... finished with season-high in steals (5), going along with 12 points, 8 assists and 6 rebounds 10/25 vs. DEN ... he became the first Lakers player to finish with a 10-5-5-5 game since 2015 (J. Clarkson, 4/13/15 at SAC) ... missed 35 games due to left ankle sprain.

2017-18 (L.A. LAKERS): Appeared in 52 games (50 starts) and averaged 10.2 ppg, 6.9 rpg, 7.2 apg and 1.7 spg in 34.2 mpg ... shot .360 from the field. .305 from three and .451 from the free throw line ... named to NBA All-Rookie Second Team ... selected to participate in the Rising Stars Challenge at NBA All-Star Weekend in Los Angeles, but did not participate due to injury ... one of 22 players in NBA history to record at least 375 assists (376) in 55 games or less (52) and is the only rookie to do so ... scored in double-figures 24 times, including two 20+ point performances ... led the team in scoring once, rebounds 11 times, assists 41 times, steals 21 times and blocks 15 times ... had 13 double-doubles ... had 18 points (6-10 3FG), 11 assists, 7 rebounds and 2 blocks on 3/3 at SAS, becoming the first Laker in franchise history to hit at least 6 threes with that assist total ... finished with 10 points. 8 rebounds, 8 assists, 4 blocks and 3 steals on 12/7 at PHI, becoming the first Lakers player since Shaquille O'Neal to put up those figures ... tallied second triple-double with 11 pts/16 reb/11 ast on 11/19 vs. DEN. becoming the first Lakers rookie with multiple triple-doubles since Magic Johnson (1979-80); tied LeBron James as the youngest NBA player to record multiple triple-doubles (20 years, 23 days); 16 boards were the most by a rookie guard since 2000 ... notched first career triple-double on 11/11 at MIL with 19 pts/12 reb/13 ast, 3 blocks and 3 steals ... became first Lakers rookie since at least 1983-84 to have 4 blocks in a game on 11/8 at BOS ... tallied season-high 29 points, 11 rebounds, 9 assists and 1 steal on 10/20 at PHX, becoming one of only three players to go for 29-11-9 before the age of 21 (L. James, M. Jordan) ... was also first player since Oscar Robinson (1960) to register at least 25 points, 10 rebounds and 5 assists in his first career road contest ... in NBA debut, recorded 3 points, 9 rebounds, 4 assists, 1 steal and 1 block on 10/19 vs. LAC, good for the highest rebounding total by any Laker in a debut since at least 1983-84 ... missed 6 games due to left shoulder sprain (12/25-1/3), 16 games due to sore left knee (1/15-2/15, 2/24) and 8 games due to left knee contusion (3/30-4/11).

CAREER TRANSACTIONS: Selected by the Los Angeles Lakers with the second overall pick in the 2017 NBA Draft (6/22/17) ... traded by the Lakers, along with Josh Hard, De'Andre Hunter, Brandon Ingram, cash and multiple first-round draft picks to New Orleans in a three-team deal (7/6/19) ... traded by the Pelicans to the Chicago Bulls as part of a sign and trade agreement (8/8/21).

COLLEGE CAREER: Spent one season at UCLA and averaged 14.6 ppg. 6.0 rpg and an NCAA-leading 7.6 apg in 36 contests ... 2016-17: Consensus First-Team All-American ... NABC D-1 All-America First Team and Freshman of the Year selection ... USBWA District IX Player of the Year and All-District IX honors ... named a finalist for the John R. Wooden Award, Naismith Trophy and Bob Cousy Point Guard of the Year Award ... Pac-12 Co-Player of the Year, Freshman of the Year and Newcomer of the Year, in addition to an All-Pac-12 First Team selection ... ranked 1st in the Pac-12 in assists (7.6), 3rd in steals (1.8), 5th in field goal percentage (.551) and 6th in minutes (35.1) ... scored

in double-figures in 31 of 36 games ... recorded 9 double-doubles ...registered at least 10 assists in 7 games and grabbed at least 10 rebounds in 4 contests ... scored a season-high 24 points 1/21 against Arizona ... set the UCLA single-game freshman assists record, dishing 14 assists 3/4 against Washington State ... set UCLA's single-season assists record (274), the second-highest single-season total in Pac-12 history and a freshman record ... became the first player in the Pac-12 to average at least 14 points, 6 rebounds and 7 assists per game since Jason Kidd in 1992-93.

PERSONAL: Son of LaVar and Tina Ball ... has two younger brothers, LiAngelo and LaMelo ... has one daughter, Zoey Ball ... lists rapping as his off-the-court talent ... passionate about giving back to his roots, and he is an avid volunteer in the Chino Hills community.

CAREER REGULAR SEASON STATISTICS:

YEAR	TEAM	G	MIN	FG	FGA	PCT	3FG	3FGA	PCT	FT	FTA	PCT	OFF	DEF	TOT	Α	PF	DQ	STL	TO	BLK	PTS	RPG	APG	PPG	Ī
17-18	LAL	52	1780	203	564	.360	90	295	.305	32	71	.451	69	291	360	376	117	0	88	136	43	528	6.9	7.2	10.2	
18-19	LAL	47	1423	185	456	.406	75	228	.329	20	48	.417	54	197	251	255	114	2	69	103	19	465	5.3	5.4	9.9	
19-20	NOP	63	2025	277	687	.403	148	395	.375	43	76	.566	71	312	383	438	128	0	88	193	38	745	6.1	7.0	11.8	
20-21	NOP	55	1747	290	700	.414	172	455	.378	50	64	.781	33	230	263	316	103	0	82	123	31	802	4.8	5.7	14.6	
21-22	CHI	35	1212	162	383	.423	110	260	.423	21	28	.750	35	155	190	178	85	0	64	82	31	455	5.4	5.1	13.0	
TOTAL	S	252	8187	1117	2790	.400	595	1633	.364	166	287	.578	262	1185	1447	1563	547	2	391	637	162	2995	5.7	6.2	11.9	

SEASON/CAREER/PLAYOFFS HIGHS:

	2021-22	CAREER	PLAYOFFS
PTS	27 at L.A. Lakers (11/15/21)	33 two times	N/A
MIN	40 three times	46 at Detroit (1/3/20)	N/A
FG	10 at L.A. Lakers (11/15/21)	12 at Phoenix (10/20/17)	N/A
FGA	15 three times	27 at Phoenix (10/20/17)	N/A
3FG	7 two times	8 two times	N/A
3FGA	12 at Miami (12/11/21)	17 at Minnesota (5/1/21)	N/A
FT	3 two times	5 two times	N/A
FTA	3 five times	7 two times	N/A
Off. Reb	5 vs. Denver (12/06/21)	5 two times	N/A
Def. Reb	10 vs. Miami (11/27/21)	13 two times	N/A
REB	11 vs. Miami (11/27/21)	16 vs. Denver (11/19/17)	N/A
AST	11 vs. New Orleans (10/22/21)	17 at Portland (3/16/21)	N/A
STL	5 two times	6 at Miami (3/1/18)	N/A
BLK	4 vs. Denver (12/06/21)	4 three times	N/A



3 ANDRE DRUMMOND

POSITION: CENTER

HT., WT.: 6-10, 279 YEARS PRO: 10

COLLEGE: CONNECTICUT

BIRTH DATE: 08/10/1986

BIRTHPLACE: MT. VERNON, NY

HIGHLIGHTS:

•No. 9 overall pick in the 2012 NBA Draft

 Named to two NBA All-Star Games (2016, 2018) and earned All-NBA Third Team honors in 2015-16

•Four-time NBA rebounding champion (2015-16, 2017-20)

2021-22 (PHILADELPHIA/BROOKLYN): Appeared in 73 games (36 starts), splitting the season between Philadelphia (49 games/12 starts) and Brooklyn (24 games/24 starts) ... averaged 7.9 ppg, 9.3 rpg, 1.8 apg. 1.1 spg. 0.9 bpg over 19.7 mpg overall ... with the Nets, registered averages of 11.8 ppg, 10.3 rpg (3.9 orpg), 1.4 apg and 1.0 bpg in 22.3 mpg ... shot .610 FG % (119-of-195), .000 3FG % (0-of-1) and .537 FT % (44of-82) ... recorded an offensive rating of 121.0 (team-high), defensive rating of 115.8 and net rating of 5.3 ... scored in double figures 16 times as a Net, including three games with a season-high-tying 20 points (3/8 at Charlotte, 3/27 vs. Charlotte and 4/10 vs. Indiana) ... notched 11 double-doubles as a Net (Brooklyn was 9-2 in those games) ... ranked first in the league in rebound percentage (.230), second in offensive rebound percentage (.155), trailing only Steven Adams (.159) and third in defensive rebound percentage (.305), trailing only Nikola Jokić (.313) and Rudy Gobert (.312) ... after his Nets debut on 2/14 vs. Sacramento, he ranked third in the league in orpg (3.9), trailing only Adams (4.9) and Mitchell Robinson (4.8) and 11th in rpg (10.3) ... post-All-Star break, he ranked eighth in the league in offensive rating among players to play 20.0+ mpg and appear in 10+ games ... his .610 FG% as a Net would've been the second-highest FG% of his career, trailing only his .623 FG% in 2013-14 with Detroit ... offensive rating as a Net (121.0) would've been by far the highest mark of his career and his 112.2

offensive rating with Brooklyn and Philadelphia in 2021-22 still marked a career-high (previous high: 111.7 in 2018-19 with Detroit) ... his 5.3 net rating with Brooklyn would've been the highest mark of his career and his 2.4 net rating with Brooklyn and Philadelphia ranked second in his career (high: 3.3 with Detroit in 2018-19) ... his offensive rebound percentage with Brooklyn (.172) would've been the highest mark of his career (high: .162 with Detroit in 2014-15) ... 2021-22 PLAYOFFS: Started all four games in the first-round vs. Boston, averaging 3.8 points, 3.0 rebounds, 0.8 assists, and 1.3 spg in 15.0 minutes.

CAREER: Has appeared in 718 games (630 starts) over 10 NBA seasons with Detroit, Cleveland, Los Angeles Lakers, Philadelphia and Brooklyn ... owns career averages of 13.8 points on .540 shooting from the field, 13.8 rebounds, 1.4 steals and 1.5 blocks in 29.6 minutes per contest ... enters 2022-23 season with 453 career double-doubles ... has led the NBA in rebounds per game four times (2016, 2018, 2019, 2020) ... averaged at least 15.0 points and 15.0 rebounds in four straight seasons from 2016-2020, the first player to do so since Hall of Famer Dave Cowens (from 1970-1974) ... is the all-time leader in NBA history in seasons with at least 1,000 points, 1,000 rebounds, 100 steals and 100 blocks (four times, 2013-14, 2015-16, 2017-18, 2018-19) ... has recorded 88 career 20-rebound games (most by any



player since he entered the league in 2012-13), 535 career 10-rebound games (most in NBA since 2012-13 season). 27 career 10 offensive rebound games, 44 career 20-point/20-rebound games, three career 25-point/25-rebound games and four career 30-point/20-rebound games ... two-time All-Star (2016, 2018) ... member of 2012-13 All-Rookie Team ... named Eastern Conference Player of the Week five times (11/2/2015, 11/9/2015, 2/5/2018, 3/11/2019 and 4/1/2019) ... received the NBA Cares Community Assist Award for February 2016 for his work with youths with special needs. CAREER PLAYOFFS: In 17 career appearances (17 starts), has averages of 10.8 points, 9.1 rebounds, 1.0 blocks, 0.7 assists, and 0.9 steals over 26.9 minutes ... has shot .510 (77-151) from the floor, and .429 (30-70) at the foul line.

2020-21 (CLEVELAND/LOS ANGELES LAKERS): Appeared and started in 46 total games between the Cavaliers and Lakers while posting combined averages of 14.9 points, 12.0 rebounds, 2.0 assists. 1.4 steals and 2.1 blocks in 27.0 per contest ... totaled 28 double-doubles, with ranked in the top-20 in the league ... tied for the league lead with three 20-20 point-rebound games ... posted a season high 24 rebounds against the Bucks while with the Cavaliers ... collected at least 15 rebounds 14 times which was tied for the fifth-most in the league ... had two separate streaks with at least 15 points and 15 total rebounds ... was one of four players to haul in at least 15 defensive rebounds and five offensive boards in multiple games.

2019-20 (DETROIT/CLEVELAND): Scored in double figures in 34 of 57 appearances (56 starts) for Detroit and Cleveland, averaging a career-high 17.7 points (.533 FG%), 15.2 rebounds, 2.7 assists, a careerhigh 1.91 steals and 1.63 blocks in 33.0 minutes per contest ... won his 4th NBA rebounding title (15.2 RPG) and became the first player to average at least 15.0 points and 15.0 rebounds in 4 straight seasons since Hall of Famer Dave Cowens (1970-1974) ... also led the NBA in offensive rebounds per game (4.4) while ranking 2nd in defensive rebounds per game (10.8), 3rd in steals per game, 4th in double-doubles (47) and 8th in blocks per game at the time of the NBA's stoppage on March 11; was the only player to rank in the Top 10 in both steals per game and blocks per game ... had 31 games with 2+ steals and 19 games with 3+ steals; totaled 11 steals in two games (6 stls vs. BOS, 12/20 and 5 stls vs. CHI. 12/21); had at least three steals in four straight games (1/13-1/20), tying the longest such streak of his career ... grabbed at least 10 rebounds 50 times ... had 15+ rebounds 30 times and 20+ rebounds 12 times, both tops in the NBA ... recorded 21 games of at least 20 points and 10 rebounds ... led the NBA in 20-20 games with 9 ... had the only 30- 20 game of the NBA season with a season-best 32 points (12-18 FG). 23 rebounds, three steals and four blocks in 41 minutes at Indiana on Oct. 23 ... season high in rebounds was 24 twice (Nov. 1 at CHI, Nov. 4 at WAS) ... recorded three straight 20-20 games from Oct. 30-Nov. 2, just the 4th NBA player since 1985 to accomplish that feat (DeMarcus Cousins, Kevin Love, Kevin Willis) ... had 23 games with 15+ points and 15+ boards, including a career-high tying five straight games from Oct. 28-Nov. 4 ... recorded his 8.000th career point vs. San Antonio on Dec. 1 ... reached 7,500 career rebounds at Toronto (Oct. 30), becoming the fastest to 7.500 rebounds (547 games) since Moses Malone (500 games) ... tallied his 400th career double-double vs. Denver on Feb. 2, becoming the second-youngest player (26 years, 176 days) in NBA history to reach that milestone ... had 27 points, 13 rebounds,

four assists and four steals against Indiana on Feb. 29, his highest scoring game as a Cavalier; became just the 3rd player in franchise history to record 27+ points, 13+ rebounds, 4+ assists and 4+ steals in a game, joining LeBron James (once in '04-05 & '07-08) and Shawn Kemp (once in '97-98).

2018-19 (DETROIT): Appeared in 79 games (all starts), averaging a career-high 17.5 points (.533 FG), an NBA leading 15.6 rebounds, 1.4 assists, 1.8 blocks and 1.7 steals in 33.5 minutes per game ... was among NBA league leaders, ranked first in rebounds per game (15.6), eighth in blocks per game (1.8), eighth in steals per game (1.7), first in double-doubles with and NBA high and a single-season franchise-tving record of 69, first in total rebounds (1,232), first in offensive rebounds per game (5.4), first in total offensive rebounds (423), first in total defensive rebounds (809), 22nd in field goal percentage (.533) and T29th in minutes per game (33.5) ... Led the team in scoring 16 times, in rebounding a team-high 73 times and in assists twice ... scored 10-plus points 74 times, 20-plus points 30 times and 30-plus points twice ... recorded 10-plus rebounds 71 times. 15-plus rebounds 49 times and 20-plus rebounds a league-best 17 times ... named Eastern Conference Player of the week twice (3/11 and 4/1) ... scored a season-high 32 points vs. Washington (2/11) ... grabbed a season-high 24 rebounds twice [vs. Miami (11/5) and at Chicago (3/8)] ... dished out a season high five assists twice [at Cleveland (3/8 and at Indiana (4/1)] ... recorded season-high six blocks vs. Orlando (3/28) and swiped season-high five steals twice [vs. Phoenix (11/25) and at Atlanta (2/22)] ... played a season-high 44 minutes twice [vs. Miami (11/5) and vs. Houston (11/23)] ... became the first Piston to lead the NBA in rebounding in three different seasons and the first to record 1,200-plus rebounds in a season twice ... led the NBA with 12 games with 20-plus points and 20-plus rebounds ... his 49 games with 15-plus rebounds were third-most in franchise history in a single season ... recorded his NBA all-time record fourth season with 1,000-plus points, 1.000-plus rebounds, 100-plus blocks and 100-plus steals ... became the eighth player in NBA history to record six consecutive seasons with 1,000-plus points and 1,000-plus rebounds ... recorded 100-plus steals for a fourth consecutive season and for the fifth time in his career and joined Ben Wallace (2000-06) as the only Pistons centers to record four or more consecutive seasons with 100-plus steals ... moved into fourth place on the Pistons' all-time blocks list with 845 ... recorded a career-high 19 consecutive double-doubles from 1/25-3/11 to tie the franchise's longest streak held by Bob Lanier ... became the first player since Moses Malone from (1977-79) to average at least 15.0 points and 15.0 rebounds in consecutive seasons ... moved past Bill Laimbeer to become the franchise's all-time leader in offensive rebounds with 2.608 at season's end ... moved into third place on the Pistons' all-time rebound list with 7,424 ... was one of only two players (Anthony Davis) to average 1.5-plus blocks and 1.5-plus steals this season ... became the only Piston to ever post a stat line of at least 32 points, 17 rebounds and four steals vs. Washington (2/11) ... posted

26 points, 21 rebounds and five steals at Atlanta (2/22), becoming the first player to post such numbers in a game since 1990-91 (H. Olajuwon) ... recorded 47 halves with 10-plus rebounds and grabbed 10-plus offensive rebounds six times this season ... shot better than 50% from the field for his seventh consecutive season ... recorded 20 games with three-plus blocks and 25 with three-plus steals ... played in his 500th career game at Utah (1/5) and played in 75-plus games for a sixth consecutive season ... averaged 21.2 points in February – his best offensive month of the season, and 17.2 rebounds in April.

2017-18 (DETROIT): Appeared in 78 games (all starts), averaging 15.0 points, a career-high and NBA-best 16.0 rebounds, career-high 3.0 assists, 1.5 steals, 1.6 blocks and career-high 33.7 minutes per game ... among NBA league leaders, ranked first in rebounds (16.0 rpg), T-18th in field goal percentage (.529), sixth in blocks (1.6 bpg), T-20th in steals (1.5 spg) and T-25th in minutes (33.7 mpg) ... also led the NBA in total rebounds (1.247), defensive rebounds (848) and offensive rebounds (399) ... scored 10-plus points 61 times, 20-plus points 18 times and 30-plus points once ... grabbed 10-plus rebounds 73 times, 15-plus rebounds 53 times and 20-plus rebounds 17 times ... recorded 62 double-doubles - second-most in the NBA and had seven games with 20-plus points and 20-plus rebounds - most in the NBA ... led the team in scoring 14 times, in rebounds 77 times and in assists 15 times ... scored a season-high 30 points vs. Utah (1/24) ... grabbed season-high 27 rebounds vs. Brooklyn (2/7) and dished out a career-high eight assists twice [at Atlanta (12/14) and vs. Washington (1/19)] ... blocked season-high six shots vs. Utah (1/24) and recorded season-high five steals twice [at Golden State (10/29) and at Philadelphia (12/2)] ... connected on a career-high 14 free throws vs. Milwaukee (11/3) ... named Eastern Conference Player of the Week for February 5, 2018 ... recorded his 6,000th career point vs. Milwaukee (2/28), his 6.000th career rebound at Portland (3/18), his 700th career block vs. L.A. Lakers (3/26) and his 500th career assist vs. Washington (3/29) ... his 1.247 rebounds were the second most in a season in Pistons history [Dennis Rodman (1.530 in 1991-92)] ... his 16.0 rebounds per game were the most in the NBA since Rodman averaged 16.1 rebounds for the Chicago Bulls in 1996-97 and the third-highest rebounding average in franchise history [Rodman (18.7 in 1991-92 and 18.3 in 1992-93)] ... became the first Piston to record five consecutive seasons with 1,000-plus points and 1,000-plus rebounds ... became only the fourth player in NBA history to record at least three seasons with 1,000-plus points, 1,000-plus rebounds, 100-plus blocks and 100-plus steals (Kareem Abdul-Jabbar, Hakeem Olajuwon and Kevin Garnett) ... joined Ben Wallace as the only other Piston center to record three or more consecutive seasons with 100-plus steals ... became the first player since Kevin Garnett in 2004-05 to record 1,000-plus points, 1,000-plus rebounds, 200-plus assists, 100-plus blocks and 100-plus steals and joined Bob Lanier (1973-74) as the only other Piston to record such numbers in a season ... at 24 years. 202 days, became the second youngest Piston to score 6,000 career



points [Isiah Thomas (23 years, 292 days)] ... became the first Piston to record 1,000 rebounds in five consecutive seasons and joined Dwight Howard as the only two players in NBA history to reach this milestone before the age of 25 ... recorded 40-plus double-doubles for the fifth consecutive season, joining Bill Laimbeer (five seasons) and Bob Lanier (seven seasons) as the only Pistons to record five or more seasons with 40-plus double-doubles ... moved into fifth place on the franchise's all-time rebounding list with 6.192 rebounds and became only the sixth Piston to record 700 career blocks ... recorded 18 consecutive double-doubles from 1/24/18-3/3/18, marking the second most consecutive double-doubles in Pistons history (Bob Lanier – 19 in 1974-75) ... led the NBA with 31 games recording 15-plus points and 15-plus rebounds ... according to Elias Sports Bureau, his 30 points, 24 rebounds, four assists, six blocks and three steals vs. Utah (1/24) marked the first time such a stat line was posted since the NBA started recording blocks and steals in 1973-74 ... It also marked the first time a player recorded 30 points, 24 rebounds and six blocks while playing less than 40 minutes ... also became the first Piston since Bob Lanier in 1974 to record 30 points and 24 rebounds in a game ... made his second NBA All-Star appearance in Los Angeles and recorded 14 points (7-7 FG), three rebounds and one block to help Team LeBron to a 148-145 win ... shot better than 50% from the field for the sixth consecutive season and shot a career-best 61% from the free-throw line ... averaged 16.5 points (58% FG) and 15.7 rebounds in January – his best offensive month of the season ... played in 75-plus games for his fifth consecutive season ... missed two games with a right thumb contusion and two games with a sore Achilles.

2016-17 (DETROIT): Appeared in 81 games (team-high 81 starts), averaging 13.6 points, team-high 13.8 rebounds, career high 1.1 assists. 1.1 blocks, career-high-tying 1.5 steals and 29.7 minutes per game ... among NBA league leaders, ranked second in rebounding (13.8 rpg), 16th in field goal percentage (.530), 28th in blocks (1.1 bpg), T17th in steals (1.5 spg), first in total rebounds (1,116), first in total offensive rebounds (345), first in offensive rebounds per game (4.3 orpg), third in total defensive rebounds (770) and T3rd in defensive rebounds (9.5 drpg), T-8th in double-doubles and first in defensive rating (99.0) ... led the team in scoring seven times and in rebounding a team-high 65 times ... scored 10-plus points 59 times and 20-plus points 14 times ... grabbed 10-plus rebounds 66 times, 15-plus rebounds 37 times and 20-plus rebounds seven times ... recorded a team-high 49 double-doubles ... led all centers in total steals (124) and steals per game (1.5 spg) ... scored a season high 28 points twice [at Portland (1/7) and at Boston (1/30)] ... grabbed a season-high 23 rebounds vs.

Milwaukee (10/23) and dished out career-high-tying four assists four times ... recorded a career high seven blocks at Sacramento (1/10) and swiped a career-high-tying six steals vs. Philadelphia (12/11) ... played in a season-high 52 minutes at Portland (1/8) ... recorded four games with 20-plus points and 20-plus rebounds – second most in the NBA this season ... recorded 1,000-plus points and 1,000-plus rebounds for the fourth consecutive season ... shot better than 50% from the field for the fifth consecutive season ... shot 50% or better from the field in 58 games ...finished the season ranked seventh in franchise history in total rebounds (4,946) and seventh in total blocks (580) ...collected the third-most offensive rebounds (1,786) among players in the first five years of NBA service since 1973-74 ... among active players, his 16 games with 10-plus offensive rebounds rank first ... recorded his 5.000th career point vs. Toronto (3/17) and became the second youngest player in NBA history to record 5,000 points and 4,000 rebounds at 23 years, 219 days (Dwight Howard - 22 years, 129 days) ... became the second youngest Piston to record 5,000 points (Isiah Thomas - 23 vears, 191 days) ...swiped his 400th career steal vs. Milwaukee (2/28) ...grabbed his 4,000th career rebound vs. Boston (11/19) ...recorded his 500th career block vs. Denver (11/5) ...played in 80-plus games for the fourth consecutive season.

2015-16 (DETROIT): Appeared in 81 games (all starts), averaging a then career-high 16.2 points (.521 FG), career-high and NBA-leading 14.8 rebounds, 0.8 assists, 1.5 steals and 1.4 blocks in career high 32.9 minutes per game ... among NBA leaders, ranked first in rebounding (14.8 rpg), first in total rebounds (1,198), first in offensive rebounding (4.9 orpg), first in total offensive rebounds (395), first in double-doubles (career-high 66), T-12th in field goal percentage (.521 FG), 23rd in blocks per game (1.4 bpg) and T-26th in steals per game (1.5 spg) ... led the team in scoring 16 times and in rebounding a team-high 74 times ... scored 10-plus points 71 times. 20-plus points 21 times and 30-plus points twice ... recorded 10-plus rebounds 71 times, 15-plus rebounds 43 times and 20-plus rebounds nine times ... his 43 games with 15-plus rebounds were the most by a Piston since Dennis Rodman (44) in 1998 ... scored a season-high 33 points (14-25 FG) at Chicago (12/18) ... his 33 points and 21 rebounds at Chicago (12/18) marked his first career 30/20 game and the first by a Piston since Dennis Rodman recorded 34 points and 23 rebounds vs. Denver (1/2/91) ... grabbed a career-high 29 rebounds vs. Indiana (11/3) and dished out career-high-tying four assists at Chicago (4/2) ... blocked season-high five shots twice [vs. Miami (11/25) and vs. Denver (2/10)] ... recorded season-high four steals twice [at New Orleans (1/21) and at Milwaukee (2/27)] ... shot 50% or better from the field in 48 games and better than 60% 25 times ... his 66 double-doubles marked the second most in Pistons' history (Bob Lanier, 69 in 1972-73) and joined Isiah Thomas (1984-85) as the only Pistons to lead the NBA in double-doubles ... became the first Piston to lead the NBA in rebounding and double-doubles in the same season ... had two streaks of 12-plus consecutive double-doubles [13 (1/30 - 3/2)and 12 (10/27-11/20)] ... recorded the third-most rebounds by a Piston

in a single-season (1,198) and his 395 offensive rebounds marked the fourth most in franchise history ... became the first Piston to record three consecutive seasons with 1,000-plus points, 1,000-plus rebounds and 100-plus blocks and only the second Piston (Bob Lanier) to post such numbers in a season ... moved into ninth on the franchise's alltime rebounding leaders (3.830) and seventh on the all-time blocks list (491) ... became only the third Piston to ever lead the NBA in rebounding (Dennis Rodman and Ben Wallace) ... joined Walter Dukes. Bob Lanier and Ben Wallace as the only Pistons to average 13-plus rebounds in three consecutive seasons ... recorded an NBA and career-high five games with 20-plus points and 20-plus rebounds ... led the NBA with nine 20-plus rebound games and with 30 games with 15-plus points and 15-plus rebounds ... recorded two games with 25-plus points and 25-plus rebounds [vs. Indiana (11/3) and at Portland (11/8)] ... finished the 2015 calendar year with 1,335 points, 1,238 rebounds and 144 blocks joining NBA Hall-of-Famers Kareem Abdul-Jabbar (1975) and Moses Malone (1977) as the only players to post such numbers in a calendar vear ... collected 256 rebounds in November and joined Ben Wallace and Dennis Rodman as the only Pistons to have 250-plus rebounds in a calendar month since 1993 ... recorded 376 rebounds in his first 20 games of the season becoming the youngest player (22 years, 116 days) in NBA history to record that many rebounds in the first 20 games of a season ... became the first Piston to record double-doubles in his first 12 games of the season since Dave DeBusschere's 13 in 1966-67 ... averaged 18-plus points and 18-plus rebounds in the first 10 games of the season – first player to do so since Abdul-Jabbar in 1975-76 ... became the first player in the NBA, since Abdul-Jabbar in 1975-76, to record 150-plus points and 150-plus rebounds in the first eight games of a season ... became the first player since Abdul-Jabbar and Wilt Chamberlain to record three 20/20 games in the first six games of the season ... his 93 points and 95 rebounds in the first five games of the season were the most by a player in the NBA since Moses Malone (127) points and 91 rebounds in 1983-84)...His 122 rebounds in the first six games of the season were the most by a Piston since Rodman's 120 in 1994 ... averaged 18.3 points and 17.1 rebounds while shooting 56% from the field in November – his best offensive month of the season ... named to his first NBA all-star team – first Piston since Allen Iverson in 2009 and first Piston draft pick since Grant Hill (2000) to be named an all-star ... recorded 16 points (8-11 FG), 13 rebounds and two steals in 18 minutes for the Eastern Conference ... played in 80-plus games for the third consecutive season.

2014-15 (DETROIT): Appeared in career-high 82 games (all starts), averaging a then career-high 13.8 points (.514 FG), career-high 13.5 rebounds, 0.7 assists, career-high 1.9 blocks and 0.9 steals in 30.5 minutes per game ... scored 10-plus points 63 times, 20-plus points 14 times and 30-plus points once ... led the team in scoring 13 times and in rebounding a team-high 59 times ... grabbed 10-plus rebounds 60 times, 15-plus rebounds 34 times and 20-plus rebounds 11 times ... recorded a team-high 48 double-doubles and two 20-point/20-rebound games ...



among NBA league leaders, ranked second in rebounds per game (13.5), ninth in blocks per game (1.87), 11th in field goal percentage (.514), first in offensive rebounds (5.3 orpg) and second in double-doubles (48) ... was one of only 14 players to average a double-double for the season and paired with Greg Monroe as the only teammates to average a double-double ... also paired with Monroe as the top rebounding duo in the NBA with a combined 23.7 rebounds per game ... his 60 games with 10-plus rebounds were second-most in the NBA (DeAndre Jordan) ... was one of only 11 players to start all 82 games and paired with Kentayious Caldwell-Pope as to the only teammates to start all 82 games ... led the NBA in offensive rebounds for the second consecutive season (5.3 orpg) ... was the only player in the NBA to record 1.000-plus points. 1.000-plus rebounds and 100-plus blocks and became the only Piston to record such numbers in back-to back seasons ... was one of only two players (DeAndre Jordan) to record 1.000-plus rebounds and was the only player to record 400-plus offensive rebounds ... scored a careerhigh 32 points (career-high 14 field goals) at Miami (3/29) ... grabbed season-high 25 rebounds at Golden State (3/11) including a career-high 15 offensive rebounds - an NBA season-high ... dished out career-high four assists twice [at New York (1/2) and vs. Charlotte (4/12)] ... swiped season-high four steals three times (at Boston (12/3), vs. Dallas (12/17) and vs. Orlando (1/21)]...Recorded a career-high-tying six blocks three times [vs. Cleveland (1/27), at New Orleans (3/4) and at Chicago (4/3)] ... shot 50% or better from the field in 46 games and recorded 46 games with two-plus blocks ... scored his 2.000th career point at San Antonio (1/6), recorded his 2,000th career rebound and 200th career steal vs. Atlanta (1/9) ... became the youngest player in franchise history to reach 2.000 career rebounds (21 years, 152 days) ... recorded his 300th career block vs. Orlando (1/22) and played in his 200th career game at Washington (2/28) ... became the first player since Moses Malone in 1979 to record back-to-back seasons with 1.000-plus rebounds and 400-plus offensive rebounds ... recorded 100-plus offensive and 100-plus defensive rebounds in March, marking the second time he's reached such numbers in a calendar month and became the first player in the NBA to do so in the last 17 seasons ... moved into 10th place on the Pistons' all-time blocks leaders list with 379 ... his 437 offensive rebounds were third most in franchise history ...his 18 career games with 20-plus rebounds marked the most in NBA history by a player 21 or younger ... had his best month of the season in March when he averaged 16.1 points (.515 FG), 14.9 rebounds and 2.1 blocks in 15 games.

2013-14 (DETROIT): Appeared in career-high 81 games (all starts), averaging a then career-high 13.5 points (career-high .623 FG), careerhigh 13.2 rebounds, 0.4 assists, career-high-tying 1.6 blocks and 1.3 steals in a career-high 32.3 minutes per game ... led the team in scoring 11 times and in rebounding a team-best 60 times ... scored 10-plus points 64 times, 20-plus points nine times and 30-plus points once ... grabbed 10-plus rebounds 62 times, 15-plus rebounds 29 times and 20-plus rebounds seven times ... recorded a team and career-high 57 double-doubles which ranked second in the NBA [Kevin Love (65)] ... shot 50% or better from the field in 70-of-81 games ... among NBA league leaders, ranked second in rebounds (13.2 rpg), second in field-goal percentage (.623), 10th in blocks (1.6 bpg), 38th in steals (1.3 spg) and first in offensive rebounds (5.4 orpg) ... scored a career-high 31 points vs. Philadelphia (12/1), grabbed career-high 26 rebounds twice [vs. New York (3/3) and at Chicago (4/11)] ...tied career-high two assists seven times [most recently vs. Toronto (4/13)] ... recorded a career-high six steals vs. Philadelphia (12/1) and blocked a career-high six shots at Philadelphia (1/10) ... played in a career-high 48 minutes at Memphis (11/1) ...scored his 1,000th career point at Milwaukee (1/22) and recorded his 1,000th career rebound vs. New Orleans (1/24) ... became the youngest player in NBA history to record 1.000-plus points (1.095), 1.000-plus rebounds (1,071), 100-plus blocks (131) and 100-plus steals (101) while shooting better than 60% from the field (.623) ... set a franchise record for field-goal percentage (.623), becoming the first Piston to shoot better than 60% for a season ... his 13.2 rebounds per game were the highest average in NBA history by a player 20 years or younger ...his 57 double-doubles were the second-most by a Piston since 1984-85 when Isiah Thomas recorded 65 ... his 440 offensive rebounds were second-most in franchise history [Dennis Rodman (523 in 91-92)] and the most in the NBA since 1997-98 ... recorded a career-high nine consecutive double-doubles from 3/31-4/16 which marked the most consecutive by a Piston since Grant Hill's 10 from 3/1/96-3/17/96 ... posted three consecutive games of 15-plus points and 17-plus rebounds from 4/4-4/8 becoming the first Piston to post such numbers since Rodman recorded 15-plus points and 17-plus rebounds from 12/10/91-12/13/91 ... recorded six-plus offensive rebounds in eight consecutive games from 2/1-2/18 tying the longest streak in the NBA [eight by Rodman (2/25/92-3/10/92)] since the 1986-87 season ... grabbed 18-plus rebounds in three consecutive games (12/1-12/4) and joined Shaquille O'Neal as the only players in NBA history to record 18-plus rebounds in three consecutive games at the age of 20 or younger ... Drummond (19) and Greg Monroe (17) at Milwaukee (12/4), became the first Pistons teammates to both have 15-plus rebounds in a game since Ben Wallace (15) and Rasheed Wallace (15) vs. L.A. Lakers (2/10/05) ... also became the first Pistons teammates to each record 17-plus rebounds in the same game since Bill Laimbeer (20) and Dennis Rodman (17) vs. Denver (2/13/90) ... recorded career-high 31 points, 19 rebounds, career-high six steals and two blocks vs. Philadelphia (12/1) to become the first player to post such numbers in a game since Hakeem Olajuwon in 1990 ... at 20 years, 113 days, became the youngest player in NBA history to record those numbers and joined Charles Barkley as the only players in NBA history to have 30-plus points on 80-plus percent shooting,

18-plus rebounds and five-plus steals in a game since steals were recorded in 1973-74... became the first Piston to record 30-plus points and 19-plus rebounds since Dennis Rodman scored 34 points and grabbed 23 rebounds vs. Denver (1/2/91)... averaged 18.4 points, 17.4 rebounds, 1.1 blocks and 1.4 steals in April – his best offensive month of the season... averaged 15.3 points, 14.2 rebounds and shot 68% from the field in Pistons wins compared to 12.5 points, 12.7 rebounds and 59% in losses ... had 16 games with three-plus blocks and 33 games with two-plus steals.

2012-13 (DETROIT): Appeared in 60 games (10 starts) ... averaged 7.9 points, 7.8 rebounds, 0.5 assists, team-high 1.6 blocks, 1.0 steals and 20.7 minutes ... led the team in scoring four times and in rebounds 22 times ... scored 10-plus points 17 times and 20-plus twice ... grabbed 10-plus rebounds 20 times and 15-plus once ...recorded nine double-doubles - second most on team ... among NBA rookies, ranked 12th in points per game (7.9), second in rebounds per game (7.6), third in steals (1.0), second in blocks (1.6), first in field goal percentage among rookies who played 25-plus games (61%) and third in efficiency (13.8) ... scored a career-high 29 points at Cleveland (4/10) and graphed careerhigh 18 rebounds vs. Milwaukee (1/29) ... blocked career-high five shots vs. Washington (12/21) and recorded career-high three steals twice [at Miami (1/25) and at Brooklyn (4/17)] ... finished the season with 95 blocks and 59 steals, making him one of only five centers in the NBA to record 90-plus blocks and 55-plus steals (Dwight Howard, Joakim Noah, Marc Gasol, Chris Bosh) ... his nine double-doubles were second-most by a rookie (Anthony Davis - 20) and his 95 blocks were the third most by a Pistons rookie since 1980 [John Salley (125) and Theo Ratliff (116)] ... recorded 17.7 rebounds per 48 minutes which ranked as the third most by a rookie in the NBA since 1985-86 (minimum 300 minutes) behind Roy Tarpley (18.2 in 1986-87) and Charles Oakley (18.0 in 1985-86) ... shot 10-11 (90.9%) from the field for a career-high 29 points at Cleveland (4/10) to mark the second-most points by a Pistons rookie since 1985-86 while shooting 80% or better from the field ... recorded 18 points and career-high 18 rebounds vs. Milwaukee (1/29), becoming the first Pistons rookie to record 18 points and 18 rebounds since Terry Tyler recorded 24 points and 18 rebounds vs. New Orleans (10/17/78) ... he also became the first rookie in NBA history to record 18 points and 18 rebounds off the bench and the first player to record 18 points and 18 rebounds in a reserve role since Kevin Love scored 23 points and grabbed 22 rebounds off the bench vs. Phoenix (3/28/10) ... his 11 points. 14 rebounds and career-high five blocks vs. Washington (12/21) marked the best rookie numbers since Dwight Howard's 14 points, 15 rebounds and seven blocks vs. Chicago (4/6/05).

CAREER TRANSACTIONS: June 28, 2012: Selected by the Detroit Pistons with the ninth overall pick in the 2012 NBA Draft; July 16, 2016: re-signed with Detroit; February 6, 2020: traded to Cleveland in exchange for guard Brandon Knight, forward/center John Henson

and the less favorable of Cleveland and Golden State's 2023 second-round draft picks on: March 26, 2021; waived by Cleveland; March 28, 2021: signed by the Los Angeles Lakers; August 4, 2021: signed with the Philadelphia 76ers as a free agent; February 10, 2022: traded to Brooklyn with Seth Curry. Ben Simmons, a 2022 1st round draft pick (was later selected) and a 2027 1st round draft pick (was later selected) to the Brooklyn Nets for James Harden and Paul Millsap. Philadelphia also received a trade exception, a 2022 1st-rd pick that can be deferred to 2023-2027, the 1st-rd pick is top-8 protected and could turn into cash by 2029; July 6, 2022; signed as a free agent with the Chicago Bulls.

PERSONAL: Full name is Andre Jamal Drummond ... favorite subject in school was math and enjoys working with computers ... has a passion for music and has released several rap tracks ... his childhood sports hero was Michael Jordan and he played football, soccer, baseball and lacrosse while growing up ... has been named an ambassador for the Special Olympics ... as part of the NBA's 'Season of Giving' Campaign, has often adopted families and took them shopping during Christmas Holidays ... wears size 18 sneakers ... attended St. Thomas More School in Oakdale, CT and led the Chancellors to the 2011 Prep. National Championship ... was rated the #1 High School prospect that season ... was also AAU teammates with former Bulls quard Kris Dunn.

CAREER REGULAR SEASON STATISTICS:

YE	AR TEAM	G	MIN	FG	FGA	PCT	3FG	3FGA	PCT	FT	FTA	PCT	OFF	DEF	TOT	A	PF	DQ	STL	TO	BLK	PTS	RPG	APG	PPG
12-	-13 DET	60	1243	208	342	.608	1	2	.50	59	159	.371	169	288	457	30	144	1	59	57	95	476	7.6	0.5	7.9
13-	-14 DET	81	2619	479	769	.623	0	2	0	137	328	.418	440	631	1071	35	273	3	101	110	131	1095	13.2	0.4	13.5
14-	-15 DET	82	2502	494	961	.514	0	2	0	142	365	.389	437	667	1104	55	285	7	73	120	153	1130	13.5	0.7	13.8
15	-16 DET	81	2666	552	1060	.521	2	6	.333	208	586	.355	395	803	1198	67	245	2	119	155	112	1314	14.8	0.8	16.2
16	-17 DET	81	2409	483	911	.530	2	7	.286	137	355	.386	345	770	1115	90	237	1	124	152	89	1105	13.8	1.1	13.6
17-	18 DET	78	2625	466	881	.529	0	11	0	239	395	.605	399	848	1247	237	250	3	114	200	127	1171	16.0	3.0	15.0
18-	-19 DET	79	2647	561	1052	.533	5	38	.132	243	412	.590	423	809	1232	112	272	4	136	175	138	1370	15.6	1.4	17.3
19	-20 DET-CL	E 57	1879	418	784	.533	5	35	.143	169	294	.575	250	614	864	152	201	5	109	203	93	1010	15.2	2.7	17.7
20	I-21 CLE-LA	. 46	1242	282	572	.493	0	8	0	123	205	.600	166	385	551	94	149	2	63	124	49	687	12.0	2.0	14.9
21-	-22 PHI-BK	N 73	1437	247	433	.570	0	3	0	86	164	.524	229	451	680	131	192	- 1	78	115	68	580	9.3	1.8	7.9
TO	ITALS	718	21269	4190	7765	.540	15	114	.132	1543	3263	.473	3253	6266	9519	1003	2248	10	976	1411	1055	9938	13.3	1.4	13.8

CAREER POSTSEASON STATISTICS:

YEAR	TEAM	G	MIN	FG	FGA	PCT	3FG	3FGA	PCT	FT	FTA	PCT	OFF	DEF	TOT	A	PF	DQ	STL	TO	BLK	PTS	RPG	APG	PPG
2016	DET	4	131	28	54	.519	0	1	0	11	34	.324	12	24	36	0	8	0	1	4	6	67	9	0	16.8
2019	DET	4	127	24	54	.444	0	1	0	9	21	.429	20	32	52	9	17	0	6	11	5	57	13	2.3	14.3
2021	LAL	5	105	19	32	.594	0	0		7	10	.700	19	36	55	0	12	0	4	11	3	45	11	0	9.0
2022	BKN	4	60	6	11	.545	0	0		3	5	.600	3	9	12	3	12	0	5	6	3	15	3	0.8	3.8
TOTAL	2	17	423	77	151	510	n	2	Π	30	70	429	54	101	155	12	49	n	16	32	17	184	91	Π7	10.8

SEASON/CAREER/PLAYOFFS HIGHS:

	2021-22	CAREER	PLAYOFFS
DTO			
PTS	20 three times	33 two times	20 at Cleveland (4/20/16)
MIN	39 at L.A. Clippers (11/14/21)	42:59 vs. Memphis (1/31/22)	37:35 at Milwaukee (4/17/19)
FG	9 vs. Indiana	14 three times	8 two times
FGA	13 two times	25 at Chicago (12/18/15)	16 vs. Milwaukee (4/22/19)
3FG	N/A	2 two times	N/A
3FGA	1 three times	4 vs. Miami (2/24/20)	1 two times
FT	6 two times	14 vs. Milwaukee (11/03/17)	5 vs. Cleveland (4/24/16)
FTA	11 vs. Charlotte (3/27/22)	36 at Houston (1/20/16)	16 at Cleveland (4/20/16)
Off. Reb	10 vs. Memphis (1/31/22)	15 at Golden State (3/11/15)	8 vs. Milwaukee (4/20/19)
Def. Reb	17 vs. New York (11/8/21)	21 at Chicago (3/8/19)	12 vs. Milwaukee (4/17/19)
REB	25 vs. New York (11/8/21)	29 vs. Indiana (11/3/15)	16 vs. Milwaukee (4/17/19)
AST	7 vs. Portland (11/1/21)	8 two times	3 vs. Milwaukee (4/22/19)
STL	5 vs. Portland (11/1/21)	6 three times	4 vs. Milwaukee (4/20/19)
BLK	4 vs. Toronto (11/11/21)	7 at Sacramento (1/10/17)	3 vs. Milwaukee (4/20/19)



5 DERRICK JONES JR.

POSITION: FORWARD

HT., WT.: 6-6, 210 YEARS PRO: 6

COLLEGE: UNLV

BIRTH DATE: 02/15/1997

BIRTHPLACE: CHESTER, PA.

HIGHLIGHTS:

•Won the Slam Dunk contest at NBA All Star 2020

•Scored career-high 25 points on Feb. 5, 2020 against the L.A. Lakers

•On Miami Heat squad that made it to the Finals in 2020 postseason

2021-22 (CHICAGO): Appeared in 51 games (8 starts) and averaged 5.6 ppg, 3.3 rpg and 0.6 bpg in 17.6 mpg ... shot .538 from the field, .328 from three and .800 from the free throw line ... Matched a season-high by shooting 2-of-5 from behind the arc vs. MIL (4/5) ... returned to the floor after missing 17 games with knee and hand injuries, playing 22:55 and scoring 3 points vs. OKC (2/12) ... returned to the floor after missing only one game due to Health and Safety Protocols vs. LAL (12/19) ... made his first start as a Bull and grabbed a season-high 9 rebounds vs. DEN (12/6) ... posted a season-high 32:34 and tied a career-best with 4 blocks at BKN (12/4) ... put up a perfect line-score with 3-of-3 overall shooting (1-of-1 from deep), and 2-of-2 from the free-throw line for 9 points at GSW (11/12) ... posted season-highs of 5 defensive rebounds and 2 assists vs. DAL (11/10) ... 2022 PLAYOFFS: Appeared in five games of Chicago's first round series against Milwaukee and averaged 3.8 ppg, 1.4 rpg and 0.4 apg in 11.8 mpg.

CAREER: Has appeared in 280 games (97 starts) in six seasons with Phoenix, Miami, Portland and Chicago, posting career averages of 6.5 ppg 3.4 rpg and 0.7 apg in 19.8 mpg ... has shot .509 from the field, .298 from three and .699 from the free throw line ... holds career postseason averages of 2.0 ppg and 0.9 rpg in 7.5 mpg over 22 playoff games in three postseasons with Miami, Portland and Chicago.

2020-21 (PORTLAND): Appeared in 58 games (43 starts) and averaged 6.8 ppg, 3.5 rpg and 0.93 bpg in 22.7 mpg ... shot .484 from the field. .316 from three and .648 from the free throw line ... led Portland in steals 6 times and blocks 21 times ... scored in double figures on 14 occasions ... was 4th in the NBA in total blocks among players 6'7" or shorter (54) ... led the Trail Blazers in dunks for the season (50) ... shot a career-best mark from the 3-point line ... scored a season-high 18 points (7-9 FG. 2-3 3-PT, 2-2 FT) to go with 5 rebounds and 3 blocks at DEN (2/23) ... logged 16 points (7-9 FG. 1-3 3-PT. 1-1 FT). 3 rebounds and 2 blocks at TOR (3/28) ... had a season-high 10 rebounds to go with 8 points against ORL (2/9) ... notched 8 points, 5 rebounds, 2 steals and a season-high 4 blocks against NOP on 3/18 ... scored 13 points against BKN (3/23) with 5 of his 6 field goals coming on dunks ... missed 4 games with a left foot sprain from 1/30 to 2/6, 1 game with a right quad contusion (4/3) and 1 game with a right hip contusion (4/21) ... 2021 PLAYOFFS: Appeared in 2 games of Portland's first round series against Denver, recording 4 points, and 1 steal in 10 total minutes.

2019-20 (MIAMI): Appeared in 59 games (15 starts) and averaged 8.5 ppg, 3.9 rpg and 1.1 apg in 23.3 mpg ... shot .527 from the field, 280 from three and .772 from the free throw line ... won the Slam Dunk contest at NBA All-Star 2020 ... averaged career highs in points, assists, steals



and minutes ... ranked 2nd on the team in blocks and 3rd in ORB ... Led Miami in steals and blocks 14 times each ... of his 184 field goals, 84 were dunks ... scored in double figures 21 times, including 2 games of 20+ points ... scored in double figures in three consecutive games from 12/16-20 and 2/22-26 ... scored a career-high 25 points on 2/5 at LAL ... had a career-high 10 defensive rebounds on 1/15 vs. SAS ... missed 14 games due to iniury ... sat out 4 games (10/27 to 11/3) with a left groin strain and 10 games (11/8-29) with a left hip strain ... 2020 PLAYOFFS: Played in 15 postseason games for the Heat in the team's run to the NBA Finals and averaged 1.5 ppg and 0.8 rpg in 6.4 mpg ... led Miami in blocks once ... made his NBA postseason debut in Game 1 of the first round series vs. IND, totaling 6 points, 2 rebounds and 1 steal in 13 minutes.

2018-19 (MIAMI): Appeared in 60 games (14 starts) and averaged 7.0 ppg and 4.0 rpg in 19.2 mpg ... shot .494 from the field, .308 from three and .607 from the free throw line ... ranked 3rd on the team in offensive rebounds, blocks and dunks ... led the team in scoring twice, blocks 15 times, steals 10 times and rebounds 3 times ... scored in double figures 16 times and grabbed double digit rebounds 2 times ... hauled in a careerhigh 14 rebounds on 12/10 at LAL ... scored a season-high 18 points on two occasions ... missed a total of 14 games due to injury and was a DNP - CD on 8 occasions.

2017-18 (PHOENIX/MIAMI): Appeared in 20 games (8 starts) and averaged 3.1 ppg and 1.9 rpg and 12.3 mpg ... shot .396 from the field. .167 from three and .667 from the free throw line ... led Miami in blocks twice and steals once ... G LEAGUE (SKYFORGE/SUNS): Played in 29 games with the Sioux Falls Skyforce and Northern Arizona Suns of and averaged 17.4 ppg. 7.4 rpg. 1.9 apg. 1.79 bpg and 1.31 spg in 29.0 minutes per game ... shot 497 from the field, and 692 from the free throw line.

2016-17 (PHOENIX): Played in 32 games (8 starts) and averaged 5.3 ppg and 2.5 rpg in 17.0 mpg ... shot .562 from the field. .273 from three and .707 from the free throw line ... led all NBA rookies by shooting .716 on shots inside the restricted area (58-81) ... led Phoenix in steals and blocks three times each ... scored in double figures on 6 occasions ... had a season-high 15 points against DAL on 4/9 ... made 16-of-17 FGA over a 7-game span from 47-11 ... made his NBA debut on 11/9 in his hometown of Philadelphia ... Made his first NBA start on 3/11 at DAL ... finished as the runner-up in the Slam Dunk Contest at All-Star Weekend 2017.

CAREER TRANSACTIONS: Signed with the Phoenix Suns (9/13/16) ... waived by the Suns (12/7/17) ... signed a Two-Way contract with the Miami Heat (12/31/17) ... re-signed with the Heat (7/1/18) ... signed as a free agent with the Portland Trail Blazers (11/22/20) ... traded by the Trail Blazers, along with and 2022 first round draft pick, to the Bulls as part of a three-team deal in which the Bulls sent Lauri Markkanen to Cleveland (8/28/21).

COLLEGE: Played one season at UNLV in 2015-16 and averaged 11.5 ppg. 4.5 rpg and 1.33 bpg in 30 games (15 starts) ... shot .589 from the field and .594 from the free throw line ... finished the season as the Runnin' Rebels' second-leading scorer ... scored in double figures 18 times, including 5 games with 20+ points ... recorded 4 double-doubles, including a careerhigh 26 points to go with 10 rebounds vs. Chaminade at the Maui Invitational ... grabbed 18 rebounds vs. San Jose State on 2/10 ... was declared ineligible by the NCAA on 3/2, ending his freshman season prematurely.

PERSONAL: Full name is Derrick Labrent Jones Jr. ... nickname is "Airplane Mode" ... son of Derrick. Sr. and Otiesse Jones ... has one brother and two sisters ... has three sons (Derrick Jones III, Princeton and Roman) ... favorite sport other than basketball is bowling ... would like to coach when his playing career is over ... finished his high school career as the leading scorer in Archbishop John Carroll High School history with 1.645 career points.

CAREER REGULAR SEASON STATISTICS:

YEA	R TEAM	G	MIN	FG	FGA	PCT	3FG	3FGA	PCT	FT	FTA	PCT	OFF	DEF	TOT	A	PF	DQ	STL	TO	BLK	PTS	RPG	APG	PPG
16-1	7 PHX	32	545	68	121	.562	3	11	.273	29	41	.707	39	40	79	12	63	1	14	13	13	168	2.5	0.4	5.3
17-1	B PHX/M	IA 20	245	21	53	.396	3	18	.167	16	24	.667	21	17	38	9	24	0	4	7	13	61	1.9	0.5	3.1
18-1	AIM E	60	1153	160	324	.494	28	91	.308	74	122	.607	96	144	240	37	123	1	46	43	42	422	4.0	0.6	7.0
19-2	O MIA	59	1375	184	349	.527	37	132	.280	95	123	.772	66	167	233	62	130	0	58	30	38	500	3.9	1.1	8.5
20-	21 POR	58	1318	147	304	.484	43	136	.316	59	91	.648	77	128	205	47	127	0	37	32	54	396	3.5	0.8	6.8
21-2	2 CHI	51	899	105	195	.538	20	61	.328	56	70	.800	60	109	169	30	105	2	25	30	33	286	3.3	0.6	5.6
T01	ALS	280	5535	685	1346	.509	134	449	.298	329	471	.699	359	605	964	197	572	4	184	155	193	1833	3.4	0.7	6.5

CAREER POSTSEASON STATISTICS:

YEAR	TEAM	G	MIN	FG	FGA	PCT	3FG	3FGA	PCT	FT	FTA	PCT	OFF	DEF	TOT	Α	PF	DQ	STL	TO	BLK	PTS	RPG	APG	PPG
2020	MIA	15	97	8	17	.471	4	9	.444	2	5	.400	6	6	12	7	12	0	6	2	5	22	0.8	0.5	1.5
2021	POR	2	10	2	5	.400	0	2	.000	0	0		0	0	0	0	2	0	1	0	0	4	0.7	0.4	2.0
2022	CHI	5	59	7	17	.412	3	11	.273	2	3	.667	3	4	7	2	8	0	1	3	0	19	1.4	0.4	3.8
TOTAL	S	22	166	17	39	.436	7	22	.318	4	8	.500	9	10	19	9	22	0	8	5	5	45	0.9	0.4	2.0

SEASON/CAREER/PLAYOFFS HIGHS:

	2021-22	CAREER	PLAYOFFS
PTS	16 at Denver (11/19/21)	25 at L.A. Clippers (2/5/20)	9 at Milwaukee (4/27/22)
MIN	32 at Brooklyn (12/04/21)	37 four times	16 vs. Boston (9/19/20)
FG	7 at Denver (11/19/21)	10 two times	3 at Milwaukee (4/27/22)
FGA	12 vs. Denver (12/06/21)	17 vs. Portland (1/5/20)	8 at Milwaukee (4/27/22)
3FG	2 five times	3 five times	2 vs. Milwaukee (9/4/20)
3FGA	5 two times	9 vs. Toronto (1/2/20)	5 at Milwaukee (4/27/22)
FT	6 vs. Philadelphia (11/06/21)	9 at Sacramento (2/7/20)	2 at Milwaukee (4/27/22)
FTA	6 two times	14 at Sacramento (2/7/20)	3 at Milwaukee (4/27/22)
Off. Reb	4 three times	7 vs. Minnesota (12/30/18)	2 two times
Def. Reb	5 four times	10 vs. San Antonio (1/15/20)	2 at Indiana (8/18/20)
REB	9 vs. Denver (12/06/21)	14 at L.A. Lakers (12/10/18)	2 seven times
AST	2 six times	4 six times	2 three times
STL	2 five times	5 two times	1 eight times
RLK	4 at Brooklyn (12/04/21)	4 two times	3 at Milwaukee (9/2/20)



6 ALEX CARUSO

POSITION: GUARD

HT., WT.: 6-5, 186 YEARS PRO: 5

COLLEGE: TEXAS A&M

BIRTH DATE: 02/28/1994

BIRTHPLACE: COLLEGE STATION, TEX.


HIGHLIGHTS:

- Won an NBA Championship with the Lakers in 2020
- Scored career-high 32 at the L.A. Clippers on 4/5/19
- Selected to the All-NBA G League Second Team in 2017-18

2021-22 (CHICAGO): Appeared in 41 games (18 starts) and averaged 7.4 ppg, 3.6 rpg, 4.0 apg and 1.7 spg in 28.0 mpg ... shot .398 from the field, .333 from three and .795 from the free throw line ... pocketed his 250th (and 251st) career steal at WAS (3/29) ... made 10th start of the season vs. TOR (3/21), playing 32:37, dishing six assists and finishing with a +17 ... returned to action vs. CLE (3/12) after missing 22 straight games due to a fractured right wrist; played 29:12, shot 4-8 (1-2 3FG/A), 2-2 FT/A with 4 assists and 4 steals ... matched season-highs with 11 FGAs and 6 3FGAs while also pulling down a season-best 8 DRB at MIL (1/21) ... returned to action after missing 13 consecutive games due to a left foot sprain (6), followed by Health and Safety Protocols (7), recording 9 points, 3 rebounds and 2 assists in 22:55 off the bench vs. CLE (1/19) ... matched a season-best with 6-of-11 shooting, including 3 triples vs. LAL (12/19) ... recorded a season-high 22-points while also knocking-down his 150th career 3 and grabbing his 500th career rebound vs. MIA (11/27) ... came within one assist of recording his first triple-double with 12 points, career-high 10 rebounds and season-high 9 assists at POR (11/17); also passed 500 career assists ... logged a season-high 38:40 in his first start of the season at LAC (11/14) ... matched a career-high with 6 steals vs. DAL (11/10) and led the bench scoring with 16 points, making him one of four reserves in Bulls history to record such totals...2022 PLAYOFFS: Played and started in four playoff games and averaged 6.3 ppg, 2.8 rpg, 4.3 apg and 1.3 spg in 28.3 mpg.


CAREER: Has appeared in 225 games (37 starts) and averaged 6.2 ppg, 2.5 rpg, 2.7 apg and 1.1 spg in 20.6 mpg ... has tallied three career double-doubles ... has appeared in 31 postseason games (5 starts) and averaged 6.4 ppg, 2.2 rpg and 2.5 apg in 24.0 mpg ... in the NBA G League, was named All-NBA G League Second Team (2018) ... has appeared in 106 games (97 starts) for the Lakers and Blue, and averaged 14.4 ppg, 3.8 rpg, 6.1 apg and 2.1 spg in 29.9 minutes ... scored in double figures in 77 games, including 21 games with 20+, two games with 30+ and one 40-point contest ... tallied 12 double-doubles.

2020-21 (L.A. LAKERS): Appeared in 58 games (6 starts) and averaged 6.4 ppg, 2.9 rpg, 2.8 apg and 1.1 spg in 21.0 mpg ... shot .436 from the field, .401 from three and .645 from the free throw line ... scored in double figures 12 times and tallied multiple steals in 22 games ... had 17 points, a season-high 8 assists, 3 rebounds and 3 steals on 5/9 vs. PHX ... scored a season-high 18 points with 6 rebounds and 2 assists on 5/7 at POR ... made first start of the season on 5/2 vs. TOR ... finished with 5 points, a season-high 4 steals, 3 rebounds and 1 assist on 3/26 vs. CLE ... missed 5 games (12/28-1/5) due to the health and safety protocols, 2 (2/8-2/10) due to a right hand strain, 1 (3/3) with neck spasms, 2 (3/15-3/16) due to a mild concussion, 2 (4/28-4/30) with back spasms and 1 (5/12) with right foot soreness ... DNP-CD once (5/15) ... 2021 PLAYOFFS: Appeared in six games, averaging 5.8 PPG and 1.3 RPG in 23.4 MPG ... Scored in double figures twice ... had 10 points, 3 rebounds, 1 assist and 1 block on 5/30 vs. PHX.



2019-20 (L.A. LAKERS): NBA Champion ... Appeared in 64 games (2 starts) and averaged 5.5 ppg, 1.9 rpg, 1.9 apg and 1.1 spg in 18.4 mpg ... shot .412 from the field, .333 from three and .734 from the free throw line ... scored in double figures 12 times ... in first start of season, totaled 9 points with 2 rebounds and 1 steal on 2/29 at MEM ... logged 8 points (3-5 FG), 3 rebounds, 8 assists, 2 steals and 1 block in 17 minutes 2/25 vs. NOP, becoming the first Lakers player to have 8+ assists in less than 20 minutes since Ronnie Price in 2014 (11/9/14 vs. CHA) ... had career-high 6 steals in 20 minutes 1/25 at PHI, becoming the first NBA player since Pablo Prigioni (1/13/2016) to have that steal total in 20 minutes or less ... tallied season-high 16 points with 4 rebounds and 4 assists 12/8 vs. MIN ... DNP-CD once (10/22) ... missed 1 game due to right calf strain (11/23), 1 due to right calf tightness (1/3), 2 due to right hamstring soreness (3/1-3/3), 1 due to left neck muscle spasms (8/6) and 1 due to right neck muscle spasms (8/13) ... 2020 PLAYOFFS: Appeared in 21 games (1 start) and averaged 6.5 ppg, 2.3 rpg, 2.8 apg and 1.1 spg in 24.3 mpg ...scored in double figures four times ... made first start of postseason career in title-clinching win 10/11 at MIA, tallying 4 points, 3 rebounds, 5 assists, 1 steal and 1 block while finishing a game-best +20 in 33 minutes ... had playoff career high in points (16) and blocks (2) 9/10 at HOU ... logged 2 points, 3 assists and 3 steals in career playoff debut 8/18 vs. POR ... became fourth Lakers player to have 3+ steals in postseason debut and first since Nick Van Exel in 1995.

2018-19 (L.A. LAKERS): Appeared in 25 games (4 starts) and averaged 9.2 ppg, 2.7 rpg and 3.1 apg in 21.2 mpg ... shot .445 from the field, .480 from three and .797 from the free throw line ... had 3 double-doubles ... scored in double figures in 11 games, including two 20-point games and one 30-point contest ... led the team in scoring once, rebounds once. assists 3 times, steals 7 times, blocks 3 times and minutes twice ... unned his career-high assist total for second straight game 4/9 vs. POR. totaling 13 dimes with 12 points and 7 rebounds for his third consecutive dou-



ble-double ... totaled 18 points and 11 assists 4/7 vs. UTA ... on 4/5 at LAC, finished with a career-high 32 points (5-7 3FG, 7-7 FT), 10 rebounds, 5 assists and 2 steals, good for his first career double-double; became the first Laker since Pau Gasol (2009) to record that line in a game ... made first start of season 4/4 vs. GSW, finishing with 9 points, 5 rebounds and 6 assists ... had a then-career-best 23 points with 6 assists and 4 steals 3/31 at NOP, becoming the first Lakers player to reach or surpass those totals off the bench since steals became an official stat (1973-74) ... tallied 12 points with career-highs in steals (5) and blocks (3) 3/17 at NYK, becoming the first reserve in the NBA to have 5+ steals and 3+ blocks in a single game this season ... scored first points of the season 1/21 vs. GSW, finishing with 6,1 assist and a team-high 2 blocks ... made first appearance of the season 12/27 at SAC ... DNP-CD five times (2/21, 2/25-3/2) ... G LEAGUE (South Bay Lakers): Appeared in 27 games (26 starts) and averaged 14.0 ppg, 3.7 rpg, 5.9 apg and 2.2 spg in 28.5 mpg ... scored in double figures in 21 games, including four games with 20+ points ... totaled four double-doubles ... led the team in points 4 times, rebounds once, assists 10 times, steals 14 times, blocks 5 times and minutes 9 times ... tallied career-high 15 assists along with 19 points, 3 rebounds and 4 steals 2/2 at Texas ... had 28 points (including 19 in the 4th quarter), 6 rebounds, 7 assists and 3 steals in win 12/3 at Windy City ... Scored 11 points with 4 assists, including a game-winning field goal with 2 seconds remaining 12/1 at Memphis ... finished with 26 points, seven rebounds and 11 assists, including a go-ahead 3-pointer in the game's final seconds to seal South Bay's first win of the season 11/12 vs. lowa ... missed 1 game with a left ankle sprain (11/28) and 3 games with a right knee contusion (1/3-1/12).

2017-18 (L.A. LAKERS): Appeared in 37 games (7 starts) and averaged

3.6 ppg, 1.8 rpg and 2.0 apg in 15.2 mpg ... shot .431 from the field, .302 from three and .700 from the free throw line ... led the team in assists 3 times. steals 8 times and blocks once ... tallied 15 points and 7 rebounds, both career highs, in season finale on 4/11 at LAC ... totaled 9 points, 4 rebounds, 6 assists and 2 steals on 4/10 vs. HOU ... in first career start, finished with 7 points, 4 rebounds, 2 assists, 1 steal and 1 block on 4/1 vs. SAC ... finished with 9 points, 4 rebounds and a season-high 8 assists on 1/21 vs. NYK ... in his NBA debut, totaled 2 points, 1 rebounds and 2 assists on 10/19 vs. LAC ... inactive for 44 games ... DNP-CD once ... G LEAGUE (South Bay Lakers): Appeared in 29 games (25 starts) and averaged 19.0 ppg, 3.8 rpg, 7.8 apg and 2.0 spg in 30.6 mpg ... selected to the All-NBA G League Second Team ... finished second in the NBA G League Defensive Player of the Year voting ... scored in double figures 26 times, including 11 games of 20+, two games of 30+ and one 40-point game ... tallied 6 double-doubles ... notched careerhigh 41 points along with 12 assists on 12/8 vs. Sioux Falls ... missed 1 game due to left calf strain (12/11). 1 due to right knee contusion (3/3) and 2 due to a concussion (3/23-3/24).

2016-17 (OKLAHOMA CITY BLUE); Appeared in 50 games (46 starts) and averaged 11.9 ppg, 3.9 rpg, 5.2 apg and 2.2 spg in 30.3 mpg ... shot .459 from the field. .401 from three and .749 from the free throw line ... finished the season ranked 1st in the NBA G League in total steals (107) and 4th in steals per game (2.2) ... had two double-doubles ... scored in double figures in 30 of 50 games, including six games with 20+ points ... scored a season-high 23 points 12/20 vs. Rio Grande Valley and 2/25 vs. Salt Lake City ... in six postseason contests, averaged 11.2 ppg, 6.3 apg, 3.5 rpg and 1.8 spg in 31.1 mpg.

INTERNATIONAL: Played 2 games with Team USA as part of the USA's World Cup Qualifying rounds in 2018, averaging 7.0 ppg and 2.5 rpg in 21.0 mpg.

CAREER TRANSACTIONS: Signed with the Oklahoma City Thunder (9/23/16) ... waived by the Thunder (10/17/16) ... signed a Two-Way contract with the Los Angeles Lakers (7/13/17) ... re-signed with the Lakers (7/7/19) ... signed as a free agent with Chicago (8/10/21).

COLLEGE CAREER: Concluded his career as Texas A&M's all-time leader in assists (649) and steals (276) ... posted 46 double-figure point games. including 6 games with 20+ points ... 2015-16: All-SEC Second Team and SEC All-Defensive Team selection ... started all 37 games and averaged 8.1 ppg. 3.6 rpg. 5.0 apg and 2.1 spg ... ranked 1st in the SEC in steals (2.1) and 4th in assists (5.0) ... 2014-15: Co-SEC Player of the Week once ... started all 33 games and averaged 9.1 ppg, 4.6 rpg, 5.5 apg and 2.1 spg ... ranked 1st in the SEC in assists (5.5) and 2nd in steals (2.1) ... posted his only career double-double on 1/31 vs. Vanderbilt ... 2013-14: Appeared in 34 games (33 starts) and averaged 9.0 ppg, 3.6 rpg, 5.0 apg and 2.0 spg ... finished the season ranked 1st in the SEC in assists (5.0) and 2nd in steals (2.0) ... scored a career-high 28 points 3/13 vs. Missouri ... 2012-13: Appeared in 33 games (17 starts) and averaged 5.5 ppg, 3.2 rpg, 3.4 apg and 1.9 spg ... finished the season ranked 5th in the SEC in steals (1.8) and 8th in assists (3.4) ... set A&M's record for steals by a freshman (61).

PERSONAL: Son of Mike and Jackie Caruso ... has one older sister, Megan. and one vounger sister. Emily ... father played basketball at Creighton ... member of the Lakers' championship entry at the 2017 NBA Las Vegas Summer League ... graduated with a degree from Texas A&M in Sports Management ... TABC All-State, TABC All-Regional and TABC All-Star during his time at A&M Consolidated High ... averaged 18 ppg and 9 rpg as a senior ... received invitations to the Pangos All-American Camp and NBA Players Association Camp ... lists ping pong as a favorite off-the-court activity ... references getting first NBA contract from the Lakers as his greatest personal achievement ... favorite non-NBA sports team is Manchester City F.C.

CAREER REGULAR SEASON STATISTICS:

YEAR TE	EAM (MIN	FG	FGA	PCT	3FG	3FGA	PCT	FT	FTA	PCT	OFF	DEF	TOT	A	PF	DQ	STL	TO	BLK	PTS	RPG	APG	PPG
17-18 LA	AL 3	562	50	116	.431	13	43	.302	21	30	.700	15	50	65	75	52	0	23	42	10	134	1.8	2.0	3.6
18-19 LA	AL 25	5 53	77	173	.445	24	50	.480	51	64	.797	20	47	67	77	54	0	24	42	9	229	2.7	3.1	9.2
19-20 LA	AL 64	1 1175	120	291	.412	40	120	.333	69	94	.734	17	106	123	124	98	0	70	53	18	349	1.9	1.9	5.5
20-21 LA	AL 58	1216	133	305	.436	55	137	.401	49	76	.645	31	139	170	160	108	0	64	76	15	370	2.9	2.8	6.4
21-22 CH	HI 4	1 1147	102	256	.398	42	126	.333	58	73	.795	33	115	148	165	106	2	71	57	15	304	3.6	4.0	7.4
TOTALS	22	463	482	1141	.422	174	476	.366	248	337	.736	116	457	573	601	418	2	252	270	67	1386	2.5	2.7	6.2

CAREER POSTSEASON STATISTICS:

YEAR	TEAM	G	MIN	FG	FGA	PCT	3FG	3FGA	PCT	FT	FTA	PCT	OFF	DEF	TOT	A	PF	DQ	STL	TO	BLK	PTS	RPG	APG	PPG
2020	LAL	21	510	48	113	.425	17	61	.279	24	30	.800	15	33	48	59	55	0	23	31	12	137	2.3	2.8	6.5
2021	LAL	6	121	14	38	.368	5	17	.294	2	2	1.000	2	6	8	3	12	0	1	7	4	35	1.3	0.5	5.8
2022	CHI	4	113	9	23	.391	7	18	.389	0	0		2	9	11	17	11	0	5	1	4	25	2.8	4.3	6.3
TOTA	IS	31	744	71	174	.408	29	96	.302	26	32	.813	19	48	67	79	78	0	29	39	20	197	2.1	2.3	6.4

SEASON/CAREER/PLAYOFFS HIGHS:

	2021-22	CAREER	PLAYOFFS
PTS	22 vs. Miami (11/27/21)	32 at L.A. Clippers (4/5/19)	16 at Houston (9/10/20)
MIN	39 at L.A. Clippers (11/14/21)	43 vs. Utah (4/7/19)	38 at Milwaukee (4/20/22)
FG	6 four times	10 at L.A. Clippers (4/5/19)	5 two times
FGA	11 three times	20 vs. Utah (4/7/19)	9 two times
3FG	3 four times	5 at L.A. Clippers (4/5/19)	3 two times
3FGA	6 two times	7 two times	7 at Milwaukee (4/20/22)
FT	7 vs. Miami (11/27/21)	8 vs. Denver (12/22/19)	5 at Miami (10/4/20)
FTA	7 vs. Miami (11/27/21)	8 three times	6 at Miami (10/4/20)
Off. Reb	4 at Portland (11/17/21)	4 at Portland (11/17/21)	3 vs. Portland (8/20/20)
Def. Reb	8 at Milwaukee (1/21/22)	8 two times	4 vs. Milwaukee (4/24/22)
REB	10 at Portland (11/17/21)	10 two times	5 vs. Portland (8/20/20)
AST	9 at Portland (11/17/21)	13 vs. Portland (4/9/19)	10 at Milwaukee (4/20/22)
STL	6 vs. Dallas (11/10/21)	6 two times	4 vs. Portland (8/29/20)
BLK	2 two times	3 at New York (3/17/19)	2 five times



7 GORAN DRAGIĆ

POSITION: GUARD

HT., WT.: 6-3, 190 YEARS PRO: 14

COUNTRY: SLOVENIA

BIRTH DATE: 05/06/1986

BIRTHPLACE: LJUBLJANA, SLOVEINIA

HIGHLIGHTS:

Drafted 45th overall in the 2008 NBA Draft

 Earned All-NBA Third Team honors and was named NBA Most Improved Player in 2013-14

·Garnered an NBA All-Star selection in 2018

2021-22 (TORONTO/BROOKLYN): Split the season between Toronto (5 games / 2 starts) and Brooklyn (16 games / 6 starts), appearing in a total of 21 games (eight starts), averaging 7.5 ppg, 3.1 rpg and 4.1 apg in 23.7 mpg overall ... with the Nets, averaged 7.3 ppg, 3.2 rpg and 4.8 apg in 25.5 mpg ... shot .376 FG % (44-of-117), .245 3FG % (12-of-49) and .739 FT % (17-of-23) ... recorded an offensive rating of 116.1, defensive rating of 113.1 and net rating of 3.0... scored in double figures twice... tallied a season-best 21 points in 36 minutes on 3/16 vs. Dallas ... narrowly missed a double-double with nine points and a season-high 10 assists in 36 minutes in the next game on 3/18 vs. Portland ... saw action in five games (two starts) with Toronto prior to joining the Nets, averaging 8.0 ppg, 2.8 rpg and 1.8 apg in 18.0 mpg ... 2021-22 PLAYOFFS: Appeared in all four games in the first-round vs. Boston, averaging 10.5 points, 4.5 rebounds, 1.5 assists, and 19.8 minutes ... led Nets reserves with 18 points off the bench in Game 2 on April 20.

CAREER: In 888 career games (530 starts) over 13 NBA seasons, has posted averages of 13.7 points, 4.8 assists, 3.1 rebounds, 1.0 steals and 27.9 minutes with Phoenix, Houston, Miami, Toronto and Brooklyn ... has shot .460 (4464-9694) from the floor, .362 (1098-3036) from three-point range and .767 (2177-2838) from the free throw line ... has scored 20+ points in 212 games and 30 or more 26 times ... recorded 10+ assists in 65 contests and 10+ rebounds in nine games ... owns 66 career double-doubles and two triple-doubles ... as a starter, averaging 16.8 points, 5.8 assists, 3.6 rebounds and 33.4 minutes ... named a reserve for the 2018 NBA All-Star Game in Los Angeles ... was a 2013-14 All-NBA Third Team selection ... also won the NBA's Most Improved Player Award in 2013-14 ... has earned NBA Eastern Conference Player of the Week honors twice and the Western Conference Player of the Week twice ... CAREER PLAYOFFS: In 60 career appearances (37 starts), has posted averages of 14.6 points. 3.4 assists, 3.4 rebounds and 26.9 minutes ... has shot .448 (329-735) from the floor, .345 (87-252) from beyond the arc and .766 (131-171) at the foul line ... has also scored in double figures in 44 postseason games. including 20 or more points 19 times ... INTERNATIONAL CAREER: played professionally overseas prior to being picked (45th overall) by San Antonio in the 2008 NBA Draft ... spent one season with Murcia (2006-07) in Spain following three years in the Slovenian League with Union Olimpija (2007-08) and Slovan (2004-06) ... helped Union Olimpija to both the Slovenian League Championship and the Slovenian Cup ... was the 2005 Slovenian League Newcomer of the Year ... made his professional debut with Ilirija (2003-04) in the Slovenian D2 league before being promoted to Slovan ... also appeared in two games with Caja Laboral in Spain during the 2011-12 NBA lockout ... on the international stage, led Slovenia to its first European Championship in 2017 ... named tournament MVP and was a member of the All-Tournament team ... averaged 22.6 points, 5.0 assists, 4.4 rebounds, 1.7 steals and 27.2 minutes while guiding Slovenia to a perfect 9-0 record ... set a Slovenian single-game record for most points in an international competition with 35 points in the gold medal game vs. Serbia ... was the only NBA player on Slovenia's roster for the tournament ... also represented Slovenia at the 2014 World Cup, 2013 European Championships, EuroBasket 2011, the 2010 FIBA World Championships, EuroBasket 2009, EuroBasket 2007 and the 2006 FIBA World Championships ... was a member of the Slovenia's U-20 National Team in 2004 and 2005.

2020-21 (MIAMI): Averaged 13.4 points, 4.4 assists, 3.4 rebounds and 26.7 minutes in 50 games ... shot .432 (240-555) from the field, .373 (91-244) from beyond the arc and a career-best .828 (101-122) at the free throw line ... missed 22 games due to injuries and health and safety protocols ... scored in double figures in 35 games, including 20+ eight times ... in 11 starts, averaged 13.8 points, 4.2 assists, 3.9 rebounds and 29.3 minutes ... scored a season-high 26 points twice: Feb. 26 vs. Utah and Dec. 30 vs. Milwaukee ... posted lone double-double with 12 points and 10 assists Jan. 16 vs. Detroit ... 2020-21 PLAYOFFS: Appeared in all four games in the first-round vs. Milwaukee, averaging 16.0 points, 2.8 rebounds, 1.8 rebounds and 29.2 minutes ... scored a team-high 25 points in 35 minutes off the bench in Game 1 on May 22.

2019-20 (MIAMI): In 59 games (three starts), averaged 16.2 points, 5.1 assists, 3.2 rebounds and 28.2 minutes ... shot .441 (319-724) from the floor, .367 (124-338) from three-point territory and .776 (191-246) at the free throw line ... missed 14 games due to injury/illness ... scored 10+ points in 52 games and 20 or more 14 times ... posted three double-doubles ... led the Heat in scoring off the bench in a team-high 48 games ... set season highs with 29 points and 13 assists Jan. 5 vs. Portland ... 2019-20 PLAYOFFS: Helped Miami reach The NBA Finals ... in 17 games (16 starts). averaged 19.1 points, 4.4 assists, 4.1 rebounds and 32.5 minutes ... shot .444 (119-268) from the field, .346 (37-107) from three-point distance and .803 (49-61) at the free throw line ... scored in double digits in 15 contests with 10 20-point outings ... missed four games (Oct. 2-9) in the finals after sustaining a left foot torn plantar fascia during the first half of Game 1 against the LA Lakers on Sept. 30 ... scored at least 20 points (22.8 ppg) in four games vs. Indiana in a first round sweep of the Pacers.

2018-19 (MIAMI): Averaged 13.7 points, 4.8 assists, 3.1 rebounds and 27.5 minutes in 36 contests (22 starts) ... shot .413 (179-433) from the floor, .348 (57-164) from beyond the arc and .782 (79-101) from the foul line ... sat out 46 games due to injury, including 28 games (Dec. 20 – Feb. 21) following right knee surgery ... scored 10+ points in 23 games and 20 or more 13 times ... recorded four double-doubles and one triple-double ... averaged 14.5 points, 5.8 assists, 3.5 rebounds and 30.8 minutes as a starter ... dished a season-high 13 assists Apr. 9 vs. Philadelphia ... scored a season-best 30 points Apr. 1 at Boston ... earned second career triple-double with 23 points, a career high-tying 12 rebounds and 11 assists Mar. 28 vs. Dallas ... scored 10,000th career point in the NBA on Oct. 27 vs. Portland.

2017-18 (MIAMI): In 75 games (all starts), averaged a team-high 17.3 points, 4.8 assists, a career-best 4.1 rebounds and 31.7 minutes ... shot 45 percent (484-1075) from the floor. .370 (111-300) from three-point range and .801 (217-271) from the foul line ... named a reserve for the 2018 NBA All-Star Game in Los Angeles ... earned Eastern Conference Player of the Week honors twice (Jan. 15, Nov. 27) ... missed seven games due to injury ... scored in double digits in 62-of-75 appearances ... tallied 20+ points 30 times and 30 or more in five contests ... posted three double-doubles ... scored a season-high 33 points on two occasions: Mar. 14 at Sacramento and Feb. 3 at Detroit ... had 24 points and matched a career high with 12 rebounds Jan. 9 at Toronto ... totaled 24 points and a season-best 13 assists Jan. 3 vs. Detroit ... scored in double figures in each of the first 14 games to extend streak of consecutive double-digit scoring games to a career-long 60 games (Jan. 3 - Nov. 15, 2017) ... 2017-18 PLAYOFFS: Averaged 18.6 points, 4.6 assists, 2.6 assists and 31.3 minutes in five contests (all starts) in the first round vs. Philadelphia ... shot .467 (35-75) from the floor and .381 (8-21) from three-point territory ... scored 20+ points in three games, including 23 points in Game 3 against the Sixers on Apr. 19.

2016-17 (MIAMI): Averaged a career high-tying 20.3 points, 5.8 assists, 3.8 rebounds, 1.2 steals and 33.7 minutes in 73 games (all starts) ... shot .475 (534-1124) from the floor, .405 (117-289) from beyond the arc and .790 (298-377) at the free throw stripe ... missed six games due to injury and was a DNP in three games... Scored in double digits 70 times, 20 or more points in 39 games and 30+ on seven occasions ... recorded six doubles-doubles ... scored a season-high 34 points Dec. 12 vs. Washington ... contributed 27 points and a season-best 17 assists, one shy of career high, Nov. 28 vs. Boston.

2015-16 (MIAMI): Averaged 14.1 points, 5.8 assists, 3.8 rebounds, 1.0 steals and 32.8 minutes in 72 games (all starts) ... missed seven games due to injury and was a DNP on three occasions ... shot .477 (417-975) from the floor, .312 (64-205) from three-point range and .727 (120-165) at the free throw line ... scored 10+ points in 55 games and 20 or more 12 times ... posted five double-doubles ... recorded 16 points and a career-best 12 rebounds Apr. 7 vs. Chicago ... scored a season-high 26 points Mar. 11 at Chicago ... dished out a season best 11 assists three times: Mar. 19 vs. Cleveland, Mar. 3 at Philadelphia and Mar. 1 vs. Chicago ... 2015-16 PLAYOFFS: Helped the Heat reach the Eastern Conference Semifinals ... averaged 16.5 points, 4.9 rebounds, 3.9 assists and 33.7 minutes in 14 contests (all starts) ... shot .442 (91-206) from the floor. .348 (16-46) from beyond the arc and .767 (33-43) at the free throw line ... scored in double digits in 13-of-14 games ... scored 20+ points four times with one 30-point performance ... Averaged 18.9 points in the second round vs. Toronto (seven games) ... set postseason career highs with 30 points in Game 6 vs. Toronto on May 13 and 10 assists in Game 1 vs. Charlotte on Apr. 17.

2014-15 (PHOENIX/MIAMI): Posted averages of 16.3 points, 4.5 assists, 3.5 rebounds, 1.0 steals and 33.8 minutes in 78 (all starts) with Phoenix and Miami ... shot .501 (502-1002) from the floor .347 (90-259) from three-point territory and .774 (181-234) from the foul line ... scored 10+ points in 68 games ... reached the 20-point plateau in 27 games, including one 30-point outing ... had four double-doubles ... appeared in 500th career NBA game Apr. 9 vs. Chicago ... traded by the Suns to the Heat in a three-team trade with New Orleans on Feb. 19 ... finished with 28 points and a season-high 13 assists Dec. 5 at Dallas ... scored a season-best 34 points Dec. 2 vs. Indiana ... scored 5.000th career point Nov. 14 at the LA Clippers.



2013-14 (PHOENIX): In 76 appearances (75 starts), averaged a career-high 20.3 points, 5.9 assists, 3.2 rebounds, 1.4 steals and 35.1 minutes ... named to All-NBA Third Team ... won the NBA's Most Improved Player Award ... was named the Western Conference Player of the Week for the week ending Feb. 2 ... shot career bests of .505 (552-1093) from the field and .408 (122-299) from three-point distance ... shot .760 (316-416) at the foul line ... became just the fourth player in NBA history to average 20.0 points, 5.0 assists and shoot .500 from the field and .400 from three-point range in a single-season, joining LeBron James (2012-13). Jeff Hornacek (1991-92) and Larry Bird (1984-85, 1986-87, 1987-88) ... scored in double figures 73 times. 20+ points 37 times. 30 or more in nine games and 40+ once ... recorded seven double-doubles ... poured in a career-high 40 points (14-21 FG, 3-7 3PT, 9-11 FT) Feb. 28 vs. New Orleans ... scored 20+ points in a career-long seven straight games (Jan. 27 – Feb. 8) ... set season highs with 14 assists Feb. 18 at Denver and 10 rebounds lan 15 vs. the LA Lakers.

2012-13 (PHOENIX): Averaged 14.7 points, 3.1 rehounds, and career highs of 7.4 assists (eighth in NBA) and 1.6 steals, in 33.5 minutes during 77 games (all starts) ... shot .443 (401-906) from the floor, .319 (88-276) from beyond the arc and .748 (244-326) at the foul line ... scored 10 or more points in 65 games and 20+ in 15 contests ... had two 30-point outings ... amassed 19 double-doubles ... one of four players in the NBA to lead their team in points, assists and steals, along with LeBron James, Stephen Curry and Kemba Walker ... scored a season-best 32 points Apr. 5 vs. Golden State ... contributed 18 points and a career-high 18 assists Feb. 19 at Portland ... made first career game-winner, a two-foot layup with 0.5 seconds left. Dec. 12 vs. Memphis.

2011-12 (HOUSTON): In 66 games, averaged 11.7 points, 5.3 assists, 2.5 rebounds, 1.3 steals and 26.5 minutes ... shot .462 (277-600) from the field, .337 (68-202) from three-point distance and .805 (153-190) at the free throw stripe ... reached double-digit scoring in 39 games, including 13 outings with 20+ points ... tallied eight double-doubles ... named Western Conference Player of the Week for the week ending Apr. 8 ... one of two Rocket players to appear in all 66 games along with Luis Scola ... averaged 18.0 points, 8.4 assists, 3.5 rebounds and 36.5 minutes in 28 starts ... Set season highs with 26 points Apr. 6 at the LA Laker and 14 assists Mar. 17 at the LA Clippers ... appeared in two games with Caia Laboral in Spain during the 2011-12 NBA lockout.

2010-11 (PHOENIX/HOUSTON): Averaged 7.5 points, 2.9 assists, 2.0 rebounds and 17.6 minutes in 70 games (five starts) with Phoenix and Houston ... shot .435 (192-441) from the floor, .361 (56-155) from threepoint range and .624 (83-133) at the foul line ... scored in double figures 23 times ... grabbed 10+ rebounds in three games and 10+ assists three times ... had five double-doubles and one triple-double ... averaged 13.4 points. 7.8 rebounds, 7.8 assists and 40.3 minutes as a starter ... recorded first career triple-double with 11 points and season highs of 11 rebounds and 11 assists Apr. 13 at Minnesota ... traded by the Suns to the Rockets on Feb. 24 ... scored a season-best 17 points three times: Jan. 7 vs. New York. Dec. 8 vs. Memphis and Nov. 20 at Charlotte ... scored 1,000th career point in the NBA on Nov. 20 at Charlotte.

2009-10 (PHOENIX): In 80 games, averaged 7.9 points, 3.0 assists. 2.1 rebounds and 18.0 minutes ... shot .452 (222-491) from the field, .394 (74-188) from beyond the arc and .736 (117-159) from the foul line ... scored 10+ points in 25 games, 20 or more three times and 30+ once ... recorded double-digit assists in three games with one double-double ... averaged 12.5 points, 6.0 assists, 3.5 rebounds and 21.3 minutes in two starts ... earned first career double-double with 16 points and 10 assists Feb. 23 at Oklahoma City ... scored a season-best 32 points Jan. 25 at Utah ... 2009-10 PLAYOFFS: Helped the Suns reach the Western Conference Finals ... averaged 7.6 points, 2.3 assists, 1.8 rebounds and 14.8 minutes in 16 games as a reserve ... shot 43 percent (43-100) from the field. .325 (13-40) from three-point territory and .742 (23-31) at the foul line ... scored 10+ points five times ... contributed 26 points, including 23 in the fourth quarter, in Game 3 at San Antonio on May 7.

2008-09 (PHOENIX): Averaged 4.5 points, 2.0 assists, 1.9 rebounds and 13.2 minutes in 55 games as a rookie with the Suns ... shot .393 (88-224) from the floor. .370 (20-54) from three-point range and .769 (50-65) from the free throw line ... scored in double figures six times ... finished with eight points and a season-best eight assists Apr. 11 at Minnesota ... scored in double digits in consecutive games (Apr. 3-5), totaling 23 points ... scored a season-high 14 points Feb. 26 at the LA Lakers ... contributed five points, four rebounds, four assists and three steals in 30 minutes in first career start (and only start of the season) Nov. 14 at Sacramento ... Scored first points in the NBA on Oct. 30 vs. New Orleans ... made NBA debut Oct. 29 at San Antonio: totaled one rehound and two assists in 14 minutes of action

CAREER TRANSACTIONS: June 26, 2006; Second round draft pick (45th overall) by San Antonio in 2008 NBA Draft: Draft rights traded by San Antonio to Phoenix for the draft rights to Malik Hairston, a second round draft pick and cash considerations; February 24, 2011; Traded by Phoenix to Houston along with a first round pick for Aaron Brooks; July 19, 2012: Signed as a free agent with Phoenix; February 19, 2015: Traded by Phoenix to Miami along with Zoran Dragić in a three-team trade with New Orleans: Miami traded Norris Cole, Justin Hamilton and Shawne Williams to New Orleans; Miami traded Danny Granger and two first round draft picks to Phoenix and the Pelicans traded John Salmons to Suns: July 9, 2015; Signed a multi-year contract with Miami; November 22. 2020: Signed a multi-year contract with Miami; August 6, 2021: Traded by Miami to Toronto along with Precious Achiuwa as part of a sign-and-trade for Kyle Lowry: February 10, 2022: Traded by the Toronto Raptors with a 2022 1st round draft pick (Malaki Branham was later selected) to the San Antonio Spurs for Drew Eubanks, Thaddeus Young and a 2022 2nd round draft pick (Christian Koloko was later selected). Toronto also received a trade exception 2022 2nd-rd pick is DET own 2022 1st-rd pick is top-14 protected: February 14, 2022: Waived by the San Antonio Spurs: February 22, 2022; Signed by the Brooklyn Nets for the remainder of the 2021-22 season: August 2, 2022: Signed by the Bulls as an unrestricted free agent.

PERSONAL: Full name is Goran Dragić... nicknames are "Gogi" which is short for Goran in Slovenia and "The Dragon" which was given to him as a rookie by Steve Nash...is the son of Marinko and Moica Dragić... has one brother. Zoran, who he played with on both the Suns and the HEAT... married his wife, Maja, in 2013 in Slovenia and the couple has a son (Mateo) and a daughter (Viktoria) ... speaks fluent Slovenian, Serbian, Spanish and English ... received the Apple of Inspiration award by Slovenian President



Borut Pahor in the summer of 2014 in recognition of his humanitarianism and success ... serves as an ambassador for City of Hope, the world-renowned medical research and treatment center, and donated the Kia he received for winning the 2013-14 NBA Most Improved Player Award to the foundation ... along with his brother, launched a partnership with Blessings in a Backpack in November of 2014 to provide ready-to-eat food for 125 students at Cesar Chavez Community Center in Phoenix, the program mobilizes communities, individuals and resources to provide food on the weekends for elementary school children across America who might otherwise go hungry ... lists former teammate Steve Nash as someone he admires because of his basketball skills, the fact he's a role model for kids and also because he helped him a lot when Goran came to the NBA ... would wake up at 3 am as a kid to watch NBA games in Slovenia which would be shown at 4 am... lists Michael Jordan. Allen Iverson and Steve Nash as some of his favorite players growing up, but his basketball heroes were Vlade Divac and Drazen Petrovic... hosts a yearly basketball camp in the offseason in Slovenia ... when his playing career is over he would like to stay involved in basketball as either a coach or agent ... his favorite sport other than basketball is specer and he lists Real Madrid and AC Milan as his favorite teams ... grew up playing soccer in Slovenia but an injury forced him to switch sports at age 11... enjoys watching movies and playing soccer and tennis in his free time ... his first job was as a forklift operator in his mother's book factory ... wears size 12.5 sneakers.

CARFFR REGIII AR SEASON STATISTICS:

0/11/		uu		02110	011 0		•	,,,																	
YEAR	TEAM	G	MIN	FG	FGA	PCT	3FG	3FGA	PCT	FT	FTA	PCT	OFF	DEF	TOT	A	PF	DQ	STL	TO	BLK	PTS	RPG	APG	PPG
08-09	PHX	55	728	88	224	.393	20	54	.370	50	65	.769	33	70	103	111	87	0	29	73	3	246	1.9	2.0	4.5
09-10	PHX	80	1442	222	491	.452	74	188	.394	117	159	.736	38	133	171	241	131	0	48	126	8	635	2.1	3.0	7.9
10-11	PHX-HOU	70	1234	192	441	.435	56	155	.361	83	133	.624	36	106	142	204	125	0	50	117	10	523	2.0	2.9	7.5
11-12	HOU	66	1752	290	700	.414	172	455	.378	50	64	.781	53	115	168	351	166	1	85	157	10	775	2.5	5.3	11.7
12-13	PHX	77	2581	162	383	.423	110	260	.423	21	28	.750	60	178	238	569	214	1	124	212	26	1134	3.1	7.4	14.7
13-14	PHX	76	2668	552	1093	.505	122	299	.408	316	416	.760	69	176	245	447	206	- 1	104	213	22	1542	3.2	5.9	20.3
14-15	PHX-MIA	78	2640	502	1002	.501	90	259	.347	181	234	.774	81	193	274	350	195	2	78	173	15	1275	3.5	4.5	16.3
15-16	MIA	72	2363	417	875	.477	64	205	.312	120	165	.727	54	223	277	419	188	- 1	71	185	17	1018	3.8	5.8	14.1
16-17	MIA	73	2459	534	1124	.475	117	289	.405	298	377	.790	62	217	279	423	199	- 1	89	212	13	1483	3.8	5.8	20.3
17-18	MIA	75	2378	484	1075	.450	111	300	.370	217	271	.801	54	252	306	359	180	2	63	166	12	1296	4.1	4.8	17.3
18-19	MIA	36	991	179	433	.413	57	164	.348	79	101	.782	20	91	111	174	81	- 1	30	71	5	494	3.1	4.8	13.7
19-20	MIA	59	1663	319	724	.441	124	338	.367	191	246	.776	29	158	187	301	124	0	40	144	10	953	3.2	5.1	16.2
20-21	MIA	50	1337	240	555	.432	91	244	.373	101	122	.828	25	144	169	219	113	0	33	118	8	672	3.4	4.4	13.4
21-22	TOR-BKN	21	498	57	151	.377	16	63	.254	27	33	.818	13	52	65	86	45	0	19	34	4	157	3.1	4.1	7.5
TOTAL	e :	QQQ	2/12/	7767	0607	400	EOE	1000	264	9177	2020	767	697	2100	1887	10E1	205/	10	000	2001	1091	2202	91	40	19 7

CAREER POSTSEASON STATISTICS:

Y	EAR	TEAM	G	MIN	FG	FGA	PCT	3FG	3FGA	PCT	FT	FTA	PCT	OFF	DEF	TOT	A	PF	DQ	STL	TO	BLK	PTS	RPG	APG	PPG
2	010	PHO	16	237	43	100	.430	13	40	.325	23	31	.742	10	19	29	36	18	0	4	16	1	122	1.8	2.3	7.6
2	016	MIA	14	472	91	206	.442	16	46	.348	33	43	.767	11	58	69	54	46	0	6	31	3	231	4.9	3.9	16.5
2	018	MIA	5	156	35	75	.467	8	21	.381	15	22	.682	3	10	13	23	15	0	5	15	0	93	2.6	4.6	18.6
2	020	MIA	17	553	119	268	.444	37	107	.346	49	61	.803	13	56	69	75	50	1	17	39	2	324	4.1	4.4	19.1
2	021	MIA	4	117	23	54	.426	9	26	.346	9	12	.750	- 1	6	7	11	11	0	4	6	2	64	1.8	2.8	16.0
2	022	BKN	4	79	18	32	.563	4	12	.333	2	2	1.000	6	12	18	6	11	0	3	5	0	42	4.5	1.5	10.5
T	OTAL	S	60	1614	329	735	.448	87	252	.345	131	171	.766	44	161	205	205	151	0	39	112	8	876	3.4	3.4	14.6

	2021-22	CAREER	PLAYOFFS
PTS	21 vs. Dallas (3/16/22)	40 vs. New Orleans (2/28/14)	30 vs. Toronto (5/13/16)
MIN	38:20 vs. New York (3/16/22)	53 vs. Dallas (4/11/11)	42:42 vs. Toronto (5/9/16)
FG	9 vs. Dallas (3/16/22)	14 three times	12 vs. Toronto (5/13/16)
FGA	16 vs. Dallas (3/16/22)	23 two times	21 three times
3FG	2 vs. Detroit (11/13/21)	7 three times	5 three times
3FGA	5 two times	13 at Portland (2/9/20)	10 twice
FT	6 vs. Chicago (10/25/21)	13 vs. Utah (4/11/12)	7 twice
FTA	6 vs. Chicago (10/25/21)	15 at Milwaukee (10/26/19)	8 vs. Milwaukee (5/24/21)
Off. Reb	3 at Boston (3/6/22)	5 twice	3 at Philadelphia (4/14/18)
Def. Reb	5 vs. Charlotte (3/27/22)	9 four times	7 at Boston (9/15/20)
REB	6 three times	12 three times	8 vs. Boston (4/25/22)
AST	10 vs. Portland (3/18/22)	18 at Portland (2/19/13)	10 vs. Charlotte (4/17/16)
STL	3 vs. Portland (3/18/22)	5 five times	4 vs. Philadelphia (4/21/18)
BLK	1 four times	3 twice	1 eight times



8 ZACH LAVINE

POSITION: GUARD

HT., WT.: 6-5, 200 YEARS PRO: 8

COLLEGE: UCLA

BIRTH DATE: 03/10/1995


BIRTHPLACE: RENTON, WASH.

HIGHLIGHTS:

- •Member of Team USA at Tokyo 2020 Olympics that won Gold
- •Named an All-Star in 2021
- •During 2020-21, made a single-season Bulls franchise record 200 3-point field goals
- •Has 14 games of 40+ points as a Bull, the second-most in franchise history behind Michael Jordan
- •Two-time Slam Dunk Champion (2015, 2016)

2021-22 (CHICAGO): Appeared in 67 games (67 starts) and averaged 24.4 ppg (12th in the NBA), 4.6 rpg, 4.5 apg and 34.7 mpg ... shot .476 from the field, .389 from three, .853 from the free throw line ... passed David Greenwood (1.240 / 1.239) for 17th on the Bulls All-Time free throws list after going 3-3 vs. CHA (4/8) ... moved in front of Norm Van Lier (6.505) for 13th on the Bulls' All-Time scoring list after recording 25 points at CLE (3/26) ... posted a season-high 39 points at NOP (3/24) ... connected on his 1,600th career free throw while also moving up the Bulls' All-Time free throw list, passing Horace Grant (1,176) for 18th place after hitting 10 charity tosses (1,177) at PHO (3/18) ... knocked down his 1,000th career 3-pointer (700th as a Bull) at SAC (3/14) ... tied BJ Armstrong (2,217) for 17th on the Bulls All-Time made shots list at 2,217 after going 8-for-14 from the floor at ATL (3/3) ... passed Dave Corzine (1.114) for 20th on the Bulls All-Time assists list with four helpers at Miami (2/28) ... moved in front of Jimmy Butler (6,218) for 14th on the Bulls' All-Time points list after posting 28 vs. MEM (2/26) ... dealt his 1,700th career assist while dishing a gamehigh 8 helpers vs. PHX (2/7) ... named a reserve for the All-Star Game for the second consecutive season (2/3) ... moved in front of Scottie Pippen (664) for the No. 3 spot on the Bulls All-Time made 3-pointers list with 3 treys vs. POR (1/30) ... returned to action at OKC (1/24) after missing five games with a sore left knee, appearing in his 450th career game ... streak of 140 consecutive games of double-digit scoring (second longest in franchise history) snapped after leaving early with injury vs. 6SW (1/14)... knocked down his 950th career trey and collected his 400th career steal vs. ORL (1/3) ... recorded season-highs in F6s (14) and points (36) at DEN (11/19) ... connected on 6-of-13 from behind the 3-point arc in back-to-back games at LAC (11/14) and at LAL (11/15) ... posted back-to-back games of 9 rebounds at PHI (11/3) and vs. PHI (11/6) ... 2022 PLAYOFFS: Played and started in four games of Chicago's first round series against Milwaukee, averaging 19.3 ppg. 5.3 rpg and 6.0 apg in 38.3 mpg.

CAREER: In 478 games (391 starts) over eight NBA seasons, has posted averages of 19.8 ppg, 3.9 rpg, 3.9 apg and 0.9 spg in 31.8 mpg ... has shot .461 from the field, .386 from three and .830 from the free-throw line ... in the postseason, has played in four games, averaging 19.3 ppg, 5.3 rpg and 6.0 apg in 38.3 mpg ... featured in consecutive All-Star games in 2021 and 2022 ... on Team USA's gold-medal-winning squad for the Tokyo 2020 Olympics.



2020-21 (CHICAGO): Appeared in 58 games (58 starts) and averaged career-highs in ppg (27.4 - 7th in the NBA), rpg (5.0), apg (4.9) and mpg (35.1) while also posting career highs in shooting percentages across the board: .507 from the field. .419 from three. .849 from the free throw line ... named an All-Star ... posted a career-best 103rd consecutive game of double-digit scoring with a team-high 24 points vs. TOR (5/13) ... recorded his NBA-best 6th 20+ point quarter (21 points in the 4th Q) vs. ORL (4/14) ... recorded a career-best 50 points, shooting 18-31 (.581) from the floor, including 7-12 (.583) from deep, and 7-8 (.875) from the line in 38:44 minutes vs. ATL (4/9); in scoring 39 points by halftime, he became only the third player (Klay Thompson & Kobe Bryant) in the last 20 seasons to score 39+ points in the first half of a game; with 7 3PM vs. ATL (the 2nd time this season) he became the franchise leader with 5 career games with 7+ 3FGs ... handed out a season-high 13 assists vs. TOR (4/8) ... dished his 1,500th career assist vs. IND (4/6) ... recorded his 4th straight 30+ point game with a team-best 38 vs. SAC (2/20) ... he and Coby White are the only pair of teammates in NBA history to ever knock down at least eight 3-pointers in the same game, vs. NOP (2/10) ... in scoring 35 points vs. OKC (1/15), became the first Bulls player with 4 consecutive 30+ point games while shooting at least 50% since Michael Jordan's 5-game streak in November 1996 ... knocked down a season-best 10 trevs vs. LAC (1/10) ... led the team in scoring 44 times and assists 25 times ... posted 25 games with 30+ points and 47 games with 20+ points ... notched three double-doubles ... missed 3 games due to injury (1, right ankle sprain; 2 right knee patellar tendinitis) and 11 games to health and safety protocols. 2019-20 (CHICAGO): Appeared in 60 games (60 starts) and averaged 25.5 ppg (11th in NBA), 4.8 rpg, 4.2 apg and 1.47 spg (15th) in 34.8 mpg (14th) ... shot .450 from the field, .380 from three and .802 from the free-throw line ... made 184 3-point field goals ... participated in the 2020 MTN DEW 3-Point Contest ... joined Michael Jordan (11 times). Bob Love (twice) and Reggie Theus (once) as the only players in team history to score 1,500 points-or-more within the team's first 60 games of a campaign vs. OKC (2/25) (game 59) ... averaged 28.5 ppg in January; highest average over a single calendar month by a Bull since Jordan in March 1998 (28.9 ppg) ... scored 20+ points in a career-best 17 straight games from 1/2-1/31 ... handed out a season-high 9 assists at IND (1/29) ... posted his first career 40-point, 10-rebound double-double with 44 points and 10 rebounds vs. CLE (1/25) ... recorded his 3,000th point with Chicago in his 132nd career game in a Bulls uniform at MIL (1/20); only Jordan (108 games) did this in fewer games in team history ... recorded his 300th 3-point field goal with Chicago in his 132nd career game in a Bulls uniform; fastest player in team history to achieve this ... made a career-high 19 field goals vs. CLE (1/18) and vs. OKC (2/25); most by a Bull since Scottie Pippen (19 FG) vs. DEN (2/18/97) ... recorded a career-high 5 steals vs. CLE (1/18) ... scored his 1,000th point of the season in Chicago's 41st game at BOS (1/8) becoming the fifth player in team history to reach at least 1.000 points at the halfway point of a season ... became the fastest player in team history to make 100 3-point field goals in a single season (33 games) vs. ATL (12/28) ... became the fourth player in Bulls history (13th in NBA history) to score 35+ points in 25-or-fewer minutes



vs. ATL (12/11) ... dropped a career-high 49 points while making 13 3-point field goals, including the game-winning 3-pointer, at CHA (11/24); became the third player in NBA history to make 13 3-pointers in a single game ... scored the 5.000th point of his career vs. MIL (11/19) ... became the fourth Chicago player ever to reach the 2,000-point mark in 100 games-or-less in a Bulls uniform vs. DET (11/1) ... inactive for the final 5 games of the season (3/2-3/10) due to left quadriceps soreness/strain.

2018-19 (CHICAGO): Appeared in 63 games (62 starts) and averaged 23.7 ppg, 4.7 rpg, 4.5 apg in 34.5 mpg ... shot .467 from the field, .374 from three and .832 from the free-throw line ... dropped 39 points and made the game-winning layup with 1.6 seconds remaining vs. PHI (3/6), while also recording his 1.000th career assist ... notched a season-high 47 points on 17-35 shooting in the 40T game at ATL (3/1) and also hit a season-high 6 3-pointers ... dropped 42 points on 17-29 shooting and 5-11 from deep vs. BOS (2/23) ... pulled down a career-high 12 rebounds vs. CLE (1/27) ... led all scorers with 28 points off the bench vs. MIN (12/26) after missing five games with a left ankle sprain ... scored 41 points and sank the game-winning FT in 20T at NYK (11/5); also notched his 12th-straight 20+ point effort ... scored at least 20 points in 15 consecutive games from 3/15/18-11/12/18 ... scored 32 points and hit 2 free throws at the end of regulation to seal the win vs. CHA (10/24) ... became the second Bull to score 30+ points in his first four games to start a season, joining Michael Jordan in 1986 ... dropped 34 points on 11-15 shooting from the field and 5-7 from three to go along with 3 rebounds, 2 assists, 2 steals and a block at DAL (10/22) ... had a streak of four games with 30+ points for the first time in his career ... paced Chicago with 30 points in the season opener at PHI (10/18) and tied a career-best 3 blocked shots ... had 11 games with 30+ points after only posting four such games in any season prior (2016-17) ... posted a career-high-tying 45 games with 20+ points (previously the most was 22 in 2016-17) ... inactive for one game with an illness, five games with a left ankle injury and two games with a right patellar tendon strain (one game was DND due to patellar tendon strain) ... DND in three games and inactive seven games with a right thigh contusion and right patellar tendonitis.

2017-18 (CHICAGO): Appeared in 24 games (24 starts) and averaged 16.7 ppg, 3.9 rpg, 3.0 apg and 1.00 spg in 27.3 mpg ... shot .383 from the field. .341 from three and .813 from the free-throw line ... led Bulls in scoring in eight games and had 11 20-point outings ... totaled 20 points, including a season-high-tying 10 FTM at MEM (3/15) ... scored in double digits in 10 games in a row (1/31-3/2) ... played season-high 35 minutes at CHA (2/27) ... tallied 23 points, including a season-high 5 3-pointers vs. PHI (2/22) ... recorded fourth-straight game with 20+ points after scoring a season-high 35 points vs. MIN (2/9) – also recorded season highs in minutes (33), FGM (12) and FGA (26), and career highs in FTM (10) and FTA (11) ... grabbed season-high-tying 9 rebounds at ATL (1/20) ... became seventh player in NBA history to record 18 pts/5 reb/5 ast in 20 minutes or less vs. MIA (1/15) ... made season debut vs. DET (1/13) and tallied 14 points on 5-of-9 shooting (3-of-4 from three) with 2 assists ... missed the first 42 games while rehabbing left ACL (10/19-1/10) ... missed two games to rest (2/10, 2/26) and last 14 games of season due to left patellar tendinitis (3/17-4/11) ... spent 58 games on Inactive List.

2016-17 (MINNESOTA): Appeared in 47 games (47 starts) and averaged 18.9 ppg, 3.4 rpg and 3.0 apg in 37.2 mpg ... shot .459 from the field, .387 from three and .836 from the free-throw line ... season was cut short by a torn anterior cruciate ligament in his left knee suffered 2/3 at DET; underwent surgery on 2/14 ... overtook Isaiah Rider (295) for 4th place on the Timberwolves' career 3-pointer list 1/26 vs. IND, and drilled his 300th trey on 1/30 vs. ORL ... scored 24 points with a career-high 9 rebounds vs. UTA (1/7) ... scored career-high 40 points on 12/23 vs. SAC, becoming the 15th player in Timberwolves history to score 40+; his 7 treys in that game were one shy of the club single-game record shared by Stephon Marbury and Kevin Love ... logged a season-high 45 minutes on 12/17 vs. HOU, one of 14 games playing 40+ minutes ... dished a season-high 8 assists on 11/28 vs. UTA, part of his first career 3x8 night (pts/reb/ast) ... tallied a then-career-high 37 points (7-for-9 from long range) at ORL (11/9) ... outside of the torn left ACL, missed one game (11/13) with a sore right knee and two games (1/11-13) due to a left hip contusion.

2015-16 (MINNESOTA): Appeared in all 82 games (33 starts) and averaged 14.0 ppg, 2.8 rpg and 3.1 apg in 28.0 mpg ... shot .452 from the field, .389 from three and .793 from the free-throw line ... 123 3FGM equaled the fifth-highest single-season total in Timberwolves history ... tallied 17.3 ppg in 34.3 mpg as a starter, compared with 11.8 ppg in 23.7 mpg off the bench ... shot .436 (88-of-202) from 3-point distance over the final 44 games ... Minnesota's leading scorer 12 times and netted 20+ points on 19 occasions among his 60 double-digit games ... played a season-high 45 minutes at CHA on 3/7 ... matched his career high with 4 steals on 4/5 at GSW ... had a career-best 3 blocks vs. NOP (2/8) ... led all scorers with 28 points on 3/16 at MEM; the 6 3-pointers tied his then-career best ... chosen as MVP of the 2016 BBVA Compass Rising Stars Challenge on 2/12 as part of All-Star Weekend in Toronto after scoring 30 points; he also repeated as the Verizon Slam Dunk champion on 2/13 ... scored season-high 35 points on 1/27 vs. OKC, his second career 30+ effort ... tied his then-career best with 9 rebounds vs. OKC (1/12) ... dished a season-high 8 assists on 11/10 vs. CHA.


2014-15 (MINNESOTA): Appeared in 77 games (40 starts) and averaged 10.1 ppg, 2.8 rpg and 3.6 apg in 24.7 mpg ... shot .422 from the field, .341 from 3-point range and .842 from the free-throw line (30th in the NBA) ... completed his rookie season on a high note, tallying 18.7 ppg, 4.9 rpg and 5.3 apg while starting 17 of the final 18 contests (38.5 mpg) ... led Minnesota in assists 18 times and was the top scorer on seven occasions ... had 10 20-point efforts among his 32 double-digit scoring nights ... led all scorers with 37 points on 4/11 at GSW, breaking the franchise rookie single-game

record previously held by Christian Laettner (35 vs. BOS on 12/15/92); the 9 rebounds were also a season best, while the 6 3-pointers matched a club rookie mark ... tallied four point-assist double-doubles, including 19 points and 13 assists vs. OKC (4/15), and 21 points and 11 assists at SAC (4/7) ... tallied a game-high 22 points in the BBVA Rising Stars Challenge on 2/13 as part of All-Star Weekend in New York; he then won the Sprite Slam Dunk contest on 2/14 ... dished 14 assists on 12/27 at GSW, tying the third-highest total ever by a Timberwolves rookie, and swiped a season-high 4 steals on 1/1 vs. SAC ... finished 2nd among rookies in assists, 4th in scoring and 1st in FT accuracy ... missed two games (1/31-2/2) with a sprained left ankle and drew three DNP-CDs.

CAREER TRANSACTIONS: Selected in the first round (13th overall) by the Minnesota Timberwolves in the 2014 NBA Draft (6/26/14) ... traded by Minnesota, along with Kris Dunn and the No. 7 pick in the 2017 NBA Draft (Lauri Markkanen), to Chicago for Jimmy Butler and the No. 16 pick in the 2017 NBA Draft (Justin Patton) (6/22/17) ... signed a multi-year contract with the Bulls (7/13/18).

COLLEGE CAREER: Spent one season at UCLA, 2013-14: Saw action in all 37 games as a freshman, helping UCLA put together a 28-9 record and reach the Sweet 16 round of the NCAA Tournament ... averaged 9.4 ppg, 2.5 rpg and 1.8 apg in 24.4 mpg, and shot .441 from the floor and .375 (48-of-128) from 3-point range ... pamed to the Pac-12 All-Freshman Team ... made his lone start in a 20T game vs. Oregon (2/27), totaling 18 points, a season-high 8 rebounds and 5 assists in 48 minutes ... tallied a season-high 21 points (7-9 FGM) on 11/28 vs. Nevada, and followed up with 18 points (again hitting 7-for-9 from the floor) the next night vs. Northwestern to earn All-Tournament honors at the Continental Tire Las Vegas Invitational ... dealt a season-high 6 assists vs. Stanford (1/23).

PERSONAL: Son of Cheryl Johnson-LaVine and Paul LaVine ... has three sisters: Chandi Leishman, Linda Carter and Camryn LaVine ... three-year varsity basketball letter winner at Bothell H.S. (Bothell, Wash.) ... named the 2013 AP Washington state player of the year as a senior, after averaging 28.5 ppg, 3.4 rpg and 2.5 apg ... earned Class 4A All-State honors, in addition to being named the state's "Mr. Basketball" by the Washington Interscholastic Basketball Coaches Association in March 2013 ... learned American Sign Language (ASL) in high school ... built a very close relationship with the Metro Deaf School, a charter school that uses ASL and English for students who are primarily deaf, deafblind and hard-of-hearing ... visited the school throughout the 2015-16 season with the Timberwolves, including hosting a holiday party and donating \$10,000 from his Dunk Contest winnings to the school to complete a new kitchen project.



CAREER REGULAR SEASON STATISTICS:

YEAR	TEAM	G	MIN	FG	FGA	PCT	3FG	3FGA	PCT	FT	FTA	PCT	OFF	DEF	TOT	A	PF	DQ	STL	TO	BLK	PTS	RPG	APG	PPG
14-15	MIN	77	1902	286	677	.422	57	167	.341	149	177	.842	27	187	214	276	158	0	54	193	10	778	2.8	3.6	10.1
15-16	MIN	82	2294	433	959	.452	123	316	.389	161	203	.793	27	201	228	251	193	1	69	155	17	1150	2.8	3.1	14.0
16-17	MIN	47	1749	326	710	.459	120	310	.387	117	140	.836	19	141	160	139	104	0	41	85	10	889	3.4	3.0	18.9
17-18	CHI	24	656	136	355	.383	42	123	.341	87	107	.813	9	85	94	72	55	0	24	43	4	401	3.9	3.0	16.7
18-19	CHI	63	2171	530	1135	.467	120	321	.374	312	375	.832	40	254	294	283	140	1	60	215	26	1492	4.7	4.5	23.7
19-20	CHI	60	2085	539	1199	.450	184	484	.380	268	334	.802	41	248	289	254	131	1	88	206	28	1530	4.8	4.2	25.5
20-21	CHI	58	2034	569	1123	.507	200	477	.419	253	298	.849	36	253	289	282	138	0	46	203	27	1591	5.0	4.9	27.4
21-22	CHI	67	2328	565	1186	.476	185	475	.389	320	375	.853	22	286	308	303	120	0	41	171	23	1635	4.6	4.5	24.4
TOTAL	S	478	15219	3384	7344	.461	1031	2673	.386	1667	2009	.830	221	1655	1876	1860	1039	3	423	1271	145	9466	3.9	3.9	19.8

CAREER POSTSEASON STATISTICS:

YEAR TEAM	G	MIN	FG	FGA	PCT	3FG	3FGA	PCT	FT	FTA	PCT	OFF	DEF	TOT	A	PF	DQ	STL	TO	BLK	PTS	RPG	APG	PPG
21-22 CHI	4	153	27	63	.429	9	24	.375	14	15	.933	0	21	21	24	9	0	3	12	1	77	5.3	6.0	19.3
TOTALS	4	153	27	63	.429	9	24	.375	14	15	.933	n	21	21	24	9	n	3	12	1	77	5.3	6.0	19.3

SFASON/CARFFR/PLAVOFFS HIGHS.

SEASOIN /	LAKEEK/PLATUFF3 NIGN3:		
	2021-22	CAREER	PLAYOFFS
PTS	39 at New Orleans (3/24/22)	50 at Atlanta (4/9/21)	24 vs. Milwaukee (4/24/22)
MIN	42 at Toronto (2/3/22)	56 at Atlanta (31/19)	43 at Milwaukee (4/20/22)
FG	14 at Denver (11/19/21)	19 two times	8 vs. Milwaukee (4/24/22)
FGA	27 at L.A. Clippers (11/14/21)	35 two times	19 at Milwaukee (4/17/22)
3FG	7 three times	13 at Charlotte (11/23/19)	3 at Milwaukee (4/20/22)
3FGA	13 two times	17 at Charlotte (11/23/19)	10 at Milwaukee (4/17/22)
FT	11 three times	12 vs. Houston (11/3/18)	6 vs. Milwaukee (4/24/22)
FTA	13 three times	14 three times	6 vs. Milwaukee (4/24/22)
Off. Reb	3 vs. Utah (10/30/21)	3 eight times	N/A
Def. Reb	9 at Philadelphia (11/3/21)	11 two times	10 at Milwaukee (4/17/22)
REB	9 three times	12 vs. Cleveland (1/27/19)	10 at Milwaukee (4/17/22)
AST	9 three times	13 at Toronto (4/8/21)	13 vs. Milwaukee (4/24/22)
STL	3 at Utah (3/16/22)	5 vs. Cleveland (1/18/20)	1 three times
BLK	2 at Indiana (12/31/21)	3 two times	1 at Milwaukee (4/17/22)



9 NIKOLA VUČEVIĆ

POSITION: CENTER

HT., WT.: 6-11, 260 YEARS PRO: 11

COLLEGE: USC

BIRTH DATE: 10/24/1990

BIRTHPLACE: MORGES, SWITZERLAND


HIGHLIGHTS:

- •Two-time All Star (2019 and 2021)
- Named NBA's Eastern Conference Player of the Week three times (periods ending Mar. 30, 2014, Nov. 18, 2018 and Nov. 17, 2019)
- •Has recorded at least 25 double-doubles in a season for nine consecutive seasons
- •Averaged career-high 23.4 points per game during the 2020-21 season

2021-22 (CHICAGO): Appeared in 73 games (73 starts) and averaged 17.6 ppg. 11.0 rpg (8th in the NBA) and 3.2 apg in 33.1 mpg ... shot .473 from the field, .314 from three and .760 from the free throw line ... Recorded his 44th double-double with 12 points/10 rebounds vs. MIA (4/2) ... knocked down his 550th (and 551st) career 3-pointer at WAS (3/29) ... collected his 5,800th career defensive rebound at NYK (3/28) ... snared his 600th defensive rebound on the season at NOP (3/24) ... moved in front of Elton Brand (5.736) for 50th on the NBA's All-Time Defensive Rebounds list with his 4th of a game-high 12 defensive rebounds (5.745) vs. CLE (3/12) ... handed out his 2,000th career assist at ATL (3/3) ... posted fourth 30-point game with 31 to go along with 15 rebounds vs. OKC (2/12) ... scored a season-high 36 points to go along with 17 rebounds at IND (2/4) ... recorded his 12,000th career point at TOR (2/3) ... made his 650th career NBA start vs. ORL (2/1) ... posted his 26th double-double with 24 points/14 rebounds, while also connecting on more than half his shot attempts for the fourth straight game vs. POR (1/30) ... moved in front of Kobe Bryant (5,548) for 55th on the All-Time defensive rebounds list after grabbing a 14 DRB vs. TOR (1/26) ... collected his 650th career block at OKC (1/24) ... played his 700th career NBA game vs. BKN (1/12) ... collected his 1.800th career offensive rebound with a game-high 14 rebounds vs. WAS (1/7) ... attempted his 1,400th career 3-point shot and also connected on his 500th career 3-pointer at WAS (1/1) ... snared a season-best

20 rebounds vs. ATL (12/29) ... recorded 24-points/17-rebounds at ATL (12/27), as well as 6 assists, 4 blocks and 4 3-pointers vs. ATL (12/27), becoming the first player in NBA history to ever post or exceeded this particular stat line ... notched team-highs of 30-points, 14 rebounds and 2 blocks, shooting 12-of-19 (.631) overall, including a perfect 6-of-6 (1.000) from behind the 3-point arc vs. CHA (11/29) ... returned to the hardwood after missing seven games due to Health and Safety Protocols, posting 14-points/13 rebounds at HOU (11/24) ... dished season-high 9 assists at BOS (11/1)...2022 PLAYOFFS: Played and started in all five games of Chicago's first round series against Milwaukee, averaging 19.4 ppg, 12.4 rpg and 3.2 apg in 36.2 mpg.

CAREER: Has appeared in 741 regular season games (680 starts) during his NBA career with Philadelphia, Orlando and Chicago and averaged 16.9 ppg, 10.4 rpg and 2.7 apg in 30.9 mpg ... shot .494 from the field, .348 from three and .757 from the free throw line ... in the postseason has played in 16 career playoff games (15 starts), averaging 18.4 ppg, 9.9 rpg and 3.2 apg in 32.3 mpg ... has recorded 25+ double-doubles for ten consecutive seasons (2012-13 to present), the longest active streak in the NBA; the only other active player to have had 25+ double-doubles in ten straight seasons is Dwight Howard (2004-05 to 2013-14).



2020-21 (ORLANDO/CHICAGO): Appeared in 70 games (44 with Magic and 26 with Bulls) and averaged a career-high 23.4 ppg (21st in NBA), 11.7 rpg (5th) and 3.8 apg in 33.5 mpg ... shot .477 from the field, .400 from three and .840 from the free throw line ... posted an 11th straight (and team-high 18th) double-double 10 pts/10 reb vs. BKN (5/15) - the franchise's longest streak since Pau Gasol recorded 14 consecutive double-doubles during 2014-15 ... tied season-high 5 steals vs. MEM (4/12) in a 34 pt/10 reb double-double effort ... matched season-high 3 blocks at MIN (4/11) ... knocked down 400th career 3-pointer vs. IND (4/6) ... in scoring 24 points vs. PHX (3/31), became the first Bulls player to record 20+ points in his first three games with the franchise since Hall of Famer Guy Rodgers recorded 20+ in four straight to tip off the 1966-67 season. ... started at center in his Bulls debut at SAS (3/27), logging a team-high 31:46 and scoring a team-best 21 points ... prior to being dealt to Chicago this season he led (or tied) the Magic in scoring a team-best 29 times. in rebounding a team-best 34 times and in assists 10 times ... scored in double figures in every game but one, 20+ points 48 times, 30+ points 10 times and 40+ points twice, including a career-high 43 points vs. Chicago (2/5) ... had 48 total double-doubles this season, tied for the fifth-most in the league, as well as three triple-doubles ... was named an NBA All-Star for the second time during his career (2/23) ... missed 2 games to a right adductor strain and 1 to rest.

2019-20 (ORLANDO): Appeared in 62 games (62 starts) and averaged a team-high 19.6 ppg, a team-high 10.9 rpg (7th in NBA) and 3.6 apg in 32.2 mpg ... shot .477 from the field, .339 from three and .784 from the free throw line ... led (or tied) the team in scoring 21 times, in rebounding a team-high 49 times and in assists ten times ... scored in double figures a team-high 60 times, 20+ points a team-high 36 times and 30+ points twice, including a season-high 30 points on 11/17 vs. WAS and 3/2 vs. POR ... had a team-high 41 double-doubles (8th-most in the NBA) ... had 10+ rebounds 42 times, including a season-high 24 on 1/6 vs. BKN ... blocked

at least one shot 33 times and 2+ 11 times, including a season-high 3 three times ... recorded at least one steal 34 times and 2+ steals 12 times, including a career-high 6 on 12/20 at POR ... named NBA Eastern Conference Player of the Week for the period ending 11/17/19; during three games (Nov. 13-17), averaged 21.7 ppg, 14.0 rpg, 4.0 apg and 1.33 bpg in 34.4 mpg while shooting .542 (26-48) from the floor and .667 (6-9) from 3-point range ... recorded his 300th career NBA double-double on 1/3 vs. MIA ... scored his 9,000th career NBA point on 1/18 at GSW ... passed Tracy McGrady (8.298) for 3rd all-time on the Magic's scoring list on 11/10 vs. IND ... passed Donald Royal (1.130) for 10th on the Magic's all-time free throws attempted list on 11/5 at OKC ... passed Pat Garrity (513) for fourth in Magic games played all-time on 1/13 at SAC ... passed Tracy McGrady (452) for 6th on the Magic's all-time steals list on 12/20 at POR ... passed Dwight Howard (4,034) for 2nd on the Magic's all-time FGM list on 8/9 at BOS ... missed 11 games (Nov. 23-Dec. 13) due to a right lateral ankle sprain ... 2020 PLAYOFFS: Played and started in five playoff outings, averaging 28.0 ppg, 11.0 rpg and 4.0 apg in 36.9 mpg ... scored 30+ points three times during the postseason, including a career playoff-high 35 points in Game #1 on 8/18 at MIL ... became the fifth player in franchise history to record consecutive 30+ point games during the playoffs (O'Neal, Hardaway, McGrady, Howard) and just the fourth player in team history to have three 30+ point games in a single playoff series (O'Neal, Hardaway, McGrady) ... had 10+ rebounds four times during the playoffs, including a playoff career-high 15 rebounds in Game #5 on 8/29 at MIL.

2018-19 (ORLANDO): Appeared in 80 games (80 starts) and averaged a team-high 20.8 ppg (27th in NBA), a team-high and career-high 12.0 rpg (8th), 3.8 apg, 1.11 bpg (T-24th) and a team-high 1.01 spg in 31.4 mpg ... shot a team-high .518 from the floor, .364 from three and .789 from the free throw line ... named to the NBA All-Star Game for the first time in his career; tallied 4 points, 5 rebounds, 2 assists and 1 steal in 11:38 of action ... ranked 3rd in the NBA in double-doubles with 60 ... named

NIKOLA VUČEVIĆ / 9


NBA's Eastern Conference Player of the Week for the period ending 11/18; during four games (11/12-18), averaged 27.8 ppg, 10.5 rpg, 4.0 apg and 1.25 spg in 33.6 mpg, while shooting .581 (43-74) from the floor and .471 (8-17) from 3-point range ... finished fifth in voting for NBA Most Improved Player Award ... led (or tied) the team in scoring a team-best 36 times, in rebounding a team-best 66 times and in assists 17 times ... scored in double figures a team-high 78 times. 20+ points a team-high 46 times and 30+ points five times ... had 10+ rebounds a team-high 61 times, 15+ rebounds 17 times and 20+ rebounds twice ... recorded second triple-double of NBA career with 27 pts/13 reb/career-high 12 ast on 10/20 at PHI ... recorded 3,000th career NBA field goal made on 10/19 vs. CHA ... scored his 7,000th career NBA point on 11/14 vs. PHI and 8,000th career NBA point on 2/26 at NYK ...Played in his 500th career NBA game and pulled down his 5,000th career NBA rebound on 1/18 vs. BKN ... missed 1 game (12/19) due to personal reasons and 1 game (4/10) due to a stomach virus ... 2019 PLAYOFFS: Played and started in five playoff outings, averaging 11.2 ppg, 8.0 rpg, 3.0 apg and 1.00 bpg in 29.5 mpg.

2017-18 (ORLANDO): Appeared in 57 games (57 starts) and averaged 16.5 ppg, a team-high 9.2 rpg, 3.4 and and 1.09 bpg in 29.5 mpg ... shot .475 from the field, .314 from three and .819 from the free throw line ... led (or tied) the team in scoring 16 times, in rebounding a team-best 37 times and in assists five times ... scored in double figures 50 times, had 20+ points 18 times and 30+ points three times, including a season-high 41 points on 10/20 at BKN ... became the 12th player in Magic history to score 40+ points in a game and just the fourth player to record 40+ points and 10+ rebounds in a game ... had team-high 29 double-doubles ... pulled down 10+ rebounds 29 times ... passed Shaquille O'Neal (228) for second-most 10+ rebound games in Magic history on 12/13 vs. LAC

... tallied his first career triple-double with 31 pts/13 reb/10 ast on 12/9 at ATL ... missed 24 games due to injury: missed 23 games (12/26-2/14) due to a fractured second metacarpal on his left hand and one game (4/6) due to low back tightness ... did not play once (4/4) due to rest.

2016-17 (ORLANDO): Appeared in 75 games (55 starts) and averaged 14.6 ppg, a team-high 10.4 rpg (T-11th in NBA), 2.8 apg and 1.01 spg in 28.8 mpg ... shot .468 from the field, .307 from three and .669 from the free throw line ... ranked 15th in the NBA in double-doubles (38) ... led (or tied) the team in scoring 19 times, in rebounding a team-best 45 times and in assists 10 times ... scored in double figures 62 times, had 20+ points 26 times and 30+ points once ... pulled down 10+ rebounds 45 times ... missed 7 total games due to injury - 3 (12/10-14) due to a sore low back and 4 (3/5-10) due to a sore right Achilles.

2015-16 (ORLANDO): Appeared in 65 games (60 starts) and averaged a team-high 18.2 ppg, team-high 8.9 rpg (19th in NBA), 2.8 apg and team-high 1.08 bpg in 31.3 mpg ... shot team-high .510 from the floor (20th), .222 from three and .753 from the free throw line ... led (or tied) the team in scoring a team-best 28 times, rebounding a team-best 29 times and assists 5 times ... scored in double figures 61 times, had 20+ points 25 times and 30+ points once ... hit the game-winning jumper as time expired on 11/11 vs. LAL and 2/7 vs. ATL ... scored 20+ points in seven consecutive games from 12/18-30 ... recorded his 4,000th career NBA point in the 2nd quarter on 12/28 vs. NOP ... had team-high 29 double-doubles ... posted 12 20-pts/10-reb contests ... recorded a career-high six blocks on 1/22 vs. CHA ... missed 17 games due to injury: 3 (11/6-9) due to a right knee bone bruise, 13 (Mar. 7-29) due to a strained right groin and 1 (4/11) due to a sore right leg.



2014-15 (ORLANDO): Appeared in 74 games (74 starts) and averaged a team-high 19.3 ppg (T-16th in NBA), team-high 10.9 rpg (6th) and 2.0 apg in a career-high 34.2 mpg ... shot team-high .523 from the floor (9th), .333 from three and .752 from the free throw line ... ranked 5th in the NBA in double-doubles (45) ... led (or tied) the team in scoring 25 times and in rebounding a team-best 53 times ... scored in double figures a team-high 73 times, had 20+ points 30 times and 30+ points six times ... hit pair of game-tying free throws to force overtime with 11.9 seconds left on 11/7 vs. MIN ... tallied 10+ rebounds 45 times, 15+ rebounds 11 times and 20+ rebounds once ... recorded a season-high 18 defensive rebounds on 10/28 at NOP ... missed 8 games due to injury: 2 (12/2-3) due to back spasms, 4 (12/5-12) due to a low back sprain and 2 (3/6-8) due to a spre left ankle.

2013-14 (ORLANDO): Appeared in 57 games (57 starts) and averaged 14.2 ppg, a team-high 11.0 rpg, 1.8 apg and 1.05 spg in 31.8 mpg ... shot a team-high .507 from the floor and .766 from the free throw line ... named NBA's Eastern Conference Player of the Week for the period ending 3/30/14, after averaging 22.7 ppg, 14.3 rpg, 2.0 apg, 1.00 bpg and 1.00 spg in 35.3 mpg, while shooting .585 (31-530) from the field in three games ... led (or tied) the Magic in scoring 10 times and in rebounding a team-best 45 times ... scored in double figures 46 times, had 20-plus points 11 times and 30-plus points once ... pulled down 10-plus rebounds 40 times, 15-plus boards 9 times and 20-plus rebounds twice ... recorded a teamhigh 36 double-doubles, including two 20-pt/20-reb efforts ... ejected on 3/19 at PHX after receiving two technical fouls ... missed 25 games due to injury: 6 (12/3-9.1/2-4) due to a sprained left ankle, 12 (1/8-28) due to a concussion and 7 (4/4-16) due to a sprained left Achilles.


2012-13 (ORLANDO); Appeared in 77 games (77 starts) and averaged 13.1 ppg, a team-high 11.9 rpg (2nd in NBA), 1.9 apg and a team-high 1.03 bpg in 33.2 mpg ... shot .519 from the floor and .683 from the free throw line ... ranked third in the NBA in double-doubles (46) ... finished 4th in voting for the NBA's Most Improved Player Award ... led (or tied) the Magic in scoring 9 times and in rebounding a team-best 60 times ... scored in double figures 56 times, had 20-plus points 10 times and 30-plus points once ... pulled down 10-plus rebounds 56 times. 15-plus boards 18 times and 20-plus rebounds four times, including a career-high 29 rebounds on 12/31 vs. MIA ... logged a career-high 47 minutes twice, the last time on 1/7 at POR ... participated in the 2013 BBVA Rising Stars Challenge at NBA All-Star Weekend, tallying 15 points, 4 rebounds and 1 assist in 20 minutes ... missed 5 games due to injury/illness: 1 (3/20) due to illness and 4 (3/22-29) due to a mild concussion.

2011-12 (PHILADELPHIA): Appeared in 51 games (15 starts) and averaged 5.5 ppg and 4.8 rpg (T-6th among rookies) in 15.9 mpg ... shot .450 from the field (8th among rookies), .375 from three and .529 from the free throw line ... in 15 starts, averaged 4.3 ppg and 4.5 rpg in 14.9 mpg ... led (or tied) the Sixers in scoring 4 times and in rebounding 9 times... scored in double figures 11 times ... missed 5 games due to injury: 1 (1/4) due to a left lumbar back strain and 4 (1/23-28) due to a left knee quad strain ... had 10 DNP-CDs ... 2012 PLAYOFFS: Logged three minutes in one playoff game on 5/16 vs. BOS, recording 1 point and 1 rebound.

CAREER TRANSACTIONS: Selected by Philadelphia in the first round (16th overall) of the 2011 NBA Draft (6/23/11) ... traded from Philadelphia to Orlando as part of a four-team, 12-player deal (8/10/12) ... signed contract extension with the Magic (10/24/14) ... re-signed as a free agent by Orlando (7/619) ... traded from Orlando to Chicago (3/25/21).

COLLEGE CAREER: Played 87 games (67 starts) during three seasons at the University of Southern California and averaged 11.1 ppg. 8.0 rpg. 1.1 apg and 1.09 bpg in 27.7 mpg while shooting .509 (367-721) from the field. 2010-11: As a junior, named to the All-Pac 10 First Team and was tabbed All-America Fourth Team by FOXSports.com ... played and started in 34 games and averaged 17.1 ppg, 10.3 rpg, 1.6 apg and 1.38 bpg in 34.9 mpg ... led the Pac-10 in rebounding, and finished 3rd in points and 4th in blocked shots ... shot .505 (215-426) from the floor ... first Trojan to average a double-double since 1994-95, and the first player in school history to capture the Pac-10 rebounding title in consecutive seasons ... 2009-10: During his sophomore season, played and started in 30 games and averaged 10.7 ppg, a Pac-10-leading 9.4 rpg, 1.2 apg and 1.30 bpg in 32.3 mpg ... named the 2009-10 Pac-10 Most Improved Player ... 2008-09: Played in 23 games (3 starts) as a freshman and averaged 2.6 ppg and 2.7 rpg in 11.0 mpg.

PERSONAL: Pronounced KNEE-coal-ah VOOCH-uh-vitch ... born in Switzerland and raised in Belgium, where his father, Borislay, played professional basketball for 24 years and was a member of the Yugoslavian National Team, playing alongside Drazen Petrovic ... mother played professional basketball in Boston ... family moved to Montenegro when he was a teenager, and he represented Montenegro at the 2009 U-20 European Championship ... attended a year of prep school at Stoneridge Prep in Simi Valley, CA prior to enrolling at USC ... He and his wife, Nikoleta, have two sons. Filip and Matiia ... Contributed to the compensation fund that was created by the Magic's ownership group, the DeVos family (who pledged \$2 million) for Magic, Amway Center, Lakeland Magic and Orlando Solar Bears hourly workers for games and time missed during the COVID-19 suspension of 2019-20 seasons ... was one of five finalists for the Magic Johnson Award in 2018-19, presented by the Pro Basketball Writers Association to the player who best combines excellence on the basketball court with cooperation and dignity in dealing with the media and the public ... assisted in the fundraising efforts of the Magic's charitable arm, the Orlando Magic Youth Foundation (OMYF) ... enjoys listening to house/techno music ... would like to have a career in broadcasting when his playing days are over ... Fan of the NFL's Philadelphia Eagles ... on Twitter: @NikolaVucevic.



CAREER REGULAR SEASON STATISTICS:

YEAR	TEAM	G	MIN	FG	FGA	PCT	3FG	3FGA	PCT	FT	FTA	PCT	OFF	DEF	TOT	A	PF	DQ	STL	TO	BLK	PTS	RPG	APG	PPG
11-12	PHI	51	812	131	291	.450	3	8	.375	18	34	.529	88	158	246	31	111	0	20	33	34	283	4.8	0.6	5.5
12-13	ORL	77	2559	461	889	.519	0	3	.000	86	126	.683	273	644	917	143	218	4	61	141	79	1008	11.9	1.9	13.1
13-14	ORL	57	1812	353	696	.507	0	0		105	137	.766	185	441	626	104	169	4	60	112	47	811	11.0	1.8	14.2
14-15	ORL	74	2529	631	1206	.523	2	6	.333	164	218	.752	238	572	810	147	220	3	54	148	54	1428	10.9	2.0	19.3
15-16	ORL	65	2037	533	1046	.510	2	9	.222	113	150	.753	174	402	576	179	173	2	53	123	70	1181	8.9	2.8	18.2
16-17	ORL	75	2163	483	1031	.468	23	75	.307	107	160	.669	176	603	779	208	180	0	76	117	74	1096	10.4	2.8	14.6
17-18	ORL	57	1683	399	840	.475	64	204	.314	77	94	.819	101	422	523	191	144	0	56	109	62	939	9.2	3.4	16.5
18-19	ORL	80	2510	701	1354	.518	84	231	.364	179	227	.789	224	736	960	307	157	1	81	159	89	1665	12.0	3.8	20.8
19-20	ORL	62	1998	493	1033	.477	98	289	.339	131	167	.784	140	533	673	222	135	1	54	88	47	1215	10.9	3.6	19.6
20-21	ORL/CHI	70	2348	666	1396	.477	176	440	.400	131	156	.840	146	671	817	269	137	0	65	126	48	1639	11.7	3.8	23.4
21-22	CHI	73	2418	546	1154	.473	104	331	.314	92	121	.760	142	662	804	236	181	2	70	136	71	1288	11.0	3.2	17.6
TOTAL	S	741	22869	5397	10936	.494	556	1596	.3481	1203	1590	.757	1887	5844	7731	2037	1825	17	650	1825	6751	2553	10.4	2.7	16.9

CAREER POSTSEASON STATISTICS:

YEAR	TEAM	G	MIN	FG	FGA	PCT	3FG	3FGA	PCT	FT	FTA	PCT	OFF	DEF	TOT	A	PF	DQ	STL	TO	BLK	PTS	RPG	APG	PPG
2012	PHI	1	3	0	1	.000	0	0		1	1	.000	0	1	1	0	0	0	0	0	0	1	1.0	0.0	1.0
2019	ORL	5	147	21	58	.362	3	13	.231	11	14	.786	9	31	40	15	12	0	2	13	5	56	8.0	3.0	11.2
2020	ORL	5	185	56	111	.505	18	44	.409	10	11	.909	9	46	55	20	13	0	4	13	3	140	11.0	4.0	28.0
2022	CHI	5	181	40	91	.440	13	42	.310	4	5	.800	14	48	62	16	14	0	2	8	6	97	12.4	3.2	19.4
TOTAL	.S	16	516	117	261	.448	34	99	.343	26	32	.813	32	126	158	51	39	0	8	34	14	294	9.9	3.2	18.4

	2021-22	CAREER	PLAYOFFS
PTS	36 at Indiana (2/4/22)	43 vs. Chicago (2/5/21)	35 at Milwaukee (8/18/20)
MIN	40 vs. L.A. Clippers (3/31/22)	47 two times	40 at Milwaukee (8/29/20)
FG	16 at Indiana (2/4/22)	18 at Minnesota (4/3/15)	15 at Milwaukee (8/18/20)
FGA	25 vs. Oklahoma City (2/12/22)	29 three times	25 at Milwaukee (8/29/20)
3FG	6 vs. Charlotte (11/29/21)	6 five times	6 vs. Milwaukee (8/24/20)
3FGA	9 at New York (12/2/21)	13 vs. Miami (3/14/21)	10 three times
FT	6 vs. Utah (10/30/21)	9 two times	6 vs. Toronto (4/19/19)
FTA	8 vs. Utah (10/30/21)	11 vs. Miami (11/22/14)	6 vs. Toronto (4/19/19)
Off. Reb	7 vs. Toronto (3/21/22)	11 two times	8 at Milwaukee (4/17/22)
Def. Reb	17 two times	20 at L.A. Clippers (1/6/19)	14 at Milwaukee (4/27/22)
REB	20 vs. Atlanta (12/29/21)	29 vs. Miami (12/31/12)	17 at Milwaukee (4/17/22)
AST	9 at Boston (11/1/21)	12 at Philadelphia (10/20/18)	7 vs. Milwaukee (8/24/20)
STL	4 two times	6 at Portland (12/20/19)	2 vs. Milwaukee (8/22/20)
BLK	4 at Atlanta (12/27/21)	6 vs. Charlotte (1/22/16)	3 vs. Toronto (4/19/19)



11 DEMAR DEROZAN

POSITION: GUARD/FORWARD

HT., WT.: 6-6, 220 YEARS PRO: 13

COLLEGE: USC

BIRTH DATE: 08/07/1989

BIRTHPLACE: COMPTON, CALIF.

HIGHLIGHTS:

•Four-time NBA All Star (2014, 2016, 2017, 2018) and named a starter in 2017 and 2018

- Named to the All-NBA Second Team in 2017-18 and Third Team in 2016-17
- Has been Conference Player of the Month three times and Player of the Week 11 times
- ·Won gold medals with Team USA at the 2016 Olympics in Rio and 2014 World Cup in Spain
- ·Won 2017-18 Magic Johnson Award

2021-22 (CHICAGO): Appeared in 76 games (76 starts) and averaged a career-high 27.9 ppg (5th in the NBA), 5.2 rpg and 4.9 apg in 36.1 mpg ... shot .504 from the field, .352 from three and .877 from the free throw line ... dropped a season-best 50 points (and second career 50+ point game) vs. LAC (3/31) ... moved in front of John Stockton (19,720/19,711) to claim a Top 50 spot on the NBA's All-Time points scored list after recording a game-high 32 at WAS (3/29) ... snagged his 3,500th career defensive rebound at New York (3/28) ... recorded a season-high three blocks vs. TOR (3/21) ... connected on his 7.000th career shot vs. CLE (3/12) ... notched 6th double-double with 23 points/11 rehounds at PHI. (3/7) ... posted a career-high 10th consecutive game of 30+ points with 31 vs. MEM (2/26), tying Michael Jordan (86-87) for the second longest streak in team history ... established NBA record in posting eight straight 35+ point games while shooting .500 or better with game-high 37 points on 15-21 (.714) from the floor vs. ATL (2/24) ... recorded season-high 45 points, with career-best 18 field goals on season-high 30 shot attempts vs. PHI (2/6) ... recorded his 5th double-double (and first back-to-back double-double with the Bulls) after leading Chicago with 29 points/10 rebounds vs. ORL (2/1): posted double-double with 23 points/10 assists the game before vs. POR (1/30) ... named All-Star Starter for the third

time in his career (fifth total All-Star appearance) (1/27) ... moved ahead of Magic Johnson (4.960) for 38th on the NBA's All-Time free throws list after hitting 6-of-7 from the line vs. TOR (1/26) ... handed out his 3.500th career assist and his 400th career rebound vs. WAS (1/7) ... recorded 13th straight 20+ point game with game-high 29 vs. ORL (1/3); moved past Alonzo Mourning (5.862) for 45th on the All-Time free throw attempts list with 13 (5,863) ... became first player in NBA history to hit game-winning buzzer-beaters in back-to-back games on consecutive days (12/31 at IND and 1/1 at WAS) ... returned to the floor after missing three games due to Health and Safety Protocols vs. LAL (12/19) ... played his 900th game (888 starts) and connected on his 4.800th career free throw at HOU (11/24) ... knocked-down his 6.500th career shot and pilfered his 880th career steal at POR (11/17) ... tied career-long streak of 15 games with 7+ FGM from 5/10/21-11/10/21... has 3 40-point games, 23 30-point games and 52 20-point games ... named Eastern Conference Player of the Week three times (12/6, 1/3, 2/14) and Eastern Conference Player of the Month once (February)...2022 PLAYOFFS: Played and started in all five games of Chicago's first round series against Milwaukee, averaging 20.8 ppg, 5.4 rpg and 4.8 apg in 40.6 mpg.



CAREER: Appeared in 957 games (945 starts) and has averaged 20.8 ppg, 4.4 rpg and 3.9 apg in 34.3 mpg ... has shot .465 from the field, .288 from three and .837 from the free throw line ... in 63 postseason appearances (63 starts), has averaged 21.8 ppg, 4.7 rpg and 3.7 apg in 37.6 mpg ... shot .418 from the field, .214 from three and .852 from the free throw line in playoff games ... three-time All-NBA performer - Second Team in 2017-18, 2021-22 and Third Team in 2016-17 ... five-time NBA All-Star, named a starter three times (2017, 2018, 2022) and a reserve for two All-Star Games (2014, 2016) ... 1 of 7 league players to reach 19,000 career points since being drafted in 2009 ... 1 of 6 players in the NBA to average 20+ points in each of the last 8 seasons.

2020-21 (SAN ANTONIO); Appeared in 61 games (61 starts) and averaged 21.6 ppg, 4.2 rpg and career-high 6.9 apg in 33.7 mpg ... shot .495 from the field, .257 from three and .880 from the free throw line ... scored 30+ points 11 times ... posted his 24th game with 20+ points while shooting, 500 or better from the field on 5/10 vs. MIL (23 pts. 9-17 FG) - his 5th-most such games in a single season ... ranked 9th in games with 10+ assists in Spurs history (24) ... 4th in Spur in history to record 35+ points and 10+ assists (37 points, 10 assists) in a single game on 4/26 at WAS joining George Gervin, Alvin Robertson and Tony Parker ... tied career high for assists with 14 at BOS (4/30) ... shot over .600 from the field in 10 games, averaging 25.4 points during those games ... 5th Spur in history to record three-straight games with at least 11 assists on 3/2 vs. NYK ... on 2/12 at ATL, scored 22 points, 6 rebounds and 6 assists in the first half, becoming the only Spur in the last 20 years to post those totals in one half ... matched his Spurs career-best 38 points on 1/9 at MIN ... only player in Spurs history to have 2,000 points, 800 rebounds and 800

assists in his first 150 games with the team ... broke into the NBA top-100 all-time scoring list with 27 points on 12/27 at NOP.

2019-20 (SAN ANTONIO); Appeared in 68 games (68 starts) and averaged 22.1 ppg, 5.5 rpg and 5.6 apg in 34.1 mpg ... shot career-best .531 from the field. .257 from three and .845 from the free throw line ... DeRozan turned 31 on 8/7/20 with 16.372 points, 3.564 rebounds and 2.922 assists in his career – only 9 other players in NBA history have posted those numbers before their 31st birthday ... finished the year as one of two league players to average 20+ points, 5+ rebounds and 5+ assists while shooting over 50.0% (NBA MVP Giannis Antetokounmpo) ... scored in double figures every game, tied for the 3rd-most in the NBA and extended his 98-game streak dating back to 1/23/19 which approached his career-high streak of 113 games ... poured in season-high 38 points on 1/29 vs. UTA ... named Western Conference Player of the Week (1/6-12) ... recorded at least 20 points in 14 consecutive games, the second-longest such streak of his career (20: 2016-17) ... in his franchise-best 13th consecutive game scoring 20+ points while shooting 50% or better in each game, became the first guard to do so since Michael Jordan in Nov./ Dec. 1990 ... on 1/15 at MIA. scored 30 points on 85.7 FG%, becoming the first Spur to score 30 points and shoot at least 85% since Tim Duncan on 2/19/15 ... scored 26 points and tallied 10 assists on 12/23 at MEM. marking the 15th game in NBA history with 25+ points and 10+ assists on over 90% shooting ... one of five players in NBA history to register 1,500 points, 500 rebounds and 500 assists in their first 85 games with a team: LeBron James (Heat/Lakers), Magic Johnson (LA Lakers), Lenny Wilkens (Seattle SuperSonics), Oscar Robertson (Cincinnati Royals).



2018-19 (SAN ANTONIO): Appeared in 77 games (77 starts) and averaged 21.2 ppg, career-high 6.0 rpg, 6.2 apg and 1.12 spg in 34.9 mpg ... shot .481 from the field. .156 from three and .830 from the free throw line ... scored 10+ points 74 times, 20+ 42 times and 30+ 13 times ... led the team in points 35 times, rebounds 14 times, assists 51 times, steals 28 times and minutes played 38 times ... finished the year as one of just four players in the NBA to average 21+ points, 6+ rebounds and 6+ assists along with James Harden, LeBron James and Russell Westbrook ... recorded his first career triple-double on 1/3 vs. TOR with 21 pts/14 reb/11 ast ... dished out career-high 14 assists on 10/22 at LAL ... grabbed careerhigh 15 rebounds vs. MIA on 3/20 ... 2019 PLAYOFFS: Started all 7 playoff games and led the team with 22.0 ppg, 4.6 apg and 1.14 spg, adding 6.7 rpg in 35.9 mpg ... earned a double-double with 18 pts/12 reb (postseason career high) to go along with 6 assists and a blocked shot in Game 1 at DEN, becoming the first player to record a double-double (18 points, 12 boards) in his first playoff game with the team since Nazr Mohammed in 2005 ... recorded his 15th-career playoff game with 30+ points when he tallied 31 points (11-19 FG, 9-9 FT), 7 rebounds, 2 assists and 2 steals in Game 2 at DEN ... notched 15+ points in all seven games ... led the team with 32 assists, 8 steals, 38 free throws made and a .864 percent mark from the charity stripe.

2017-18 (TORONTO): Appeared in 80 games (80 starts) and averaged a team-best 23.0 ppg (11th in the NBA), 5.2 apg and 3.9 rpg in 33.9 mpg ... shot .456 from the field, .310 from three and .825 from the free throw line ... DNP twice ... ranked 5th in the NBA in free throws made (461) ... made a career-high 89 3-pointers ... dished out 5+ assists in 50 games played ... led the club in scoring 49 times, rebounds on 2 occasions and

in assists in a career-high 24 outings ... scored 20+ points 53 times and 30+16 times ... selected as a starter for the 2018 NBA All-Star Game in Los Angeles - finished with 21 points, 6 rebounds and 2 assists in 27 minutes ... named Eastern Conference Player of the Month for games played in January; ranked second in the East in scoring (25.3 ppg) and posted the highest assist average (5.9) for any month of his career ... selected as Eastern Conference Player of the Week 5 times ... scored 35 points and tied a career best with six 3-point field goals on 2/2 vs. POR while setting a career-high with 10 3-point attempts ... scored a game-high 42 points on 1/13 vs. GSW while passing Vince Carter (91) for most 30-point games in Raptors history ... scored a then career-high 45 points and made a careerbest 6 3-pointers on 12/21 at PHI ... recorded 25 points and a season-high 9 assists on 12/10 at SAC ... recorded 20+ points in nine straight games (11/3-19), averaging 27.9 ppg ... appeared in his 600th career game on 10/27 at LAL ... matched a career-high with 6 steals on 10/25 at GSW ... made his franchise-record 9th season-opening start on 10/19 vs. CHI ... DNP (rest) on 4/8 vs. ORL ... DNP due to a left thigh contusion on 3/20 at ORL ... 2018 PLAYOFFS: Appeared in all 10 playoff games and averaged 22.7 ppg, 4.0 apg and 3.6 rpg in 35.4 mpg.

2016-17 (TORONTO): Appeared in 74 games (74 starts) and averaged a career and team-best 27.3 ppg (5th in the NBA), 4.5 rpg and 3.9 apg in 35.9 mog (10th) ... shot .467 from the field, .266 from three and .842 from the free throw line ... named All-NBA Third Team ... selected Eastern Conference Player of the Week four times ... totaled double digits in free throws made in 21 games ... paced the club in scoring 53 times, rebounds on 4 occasions and in assists 16 outings ... scored 20+ points 61 times and 30+ a career-high 32 times ... Had 35 points (11-15 FG, 13-15 FT) 4/9

at NYK, becoming the first visiting player with multiple 35-point games at MSG since Allen Iverson in 2005-06 ... totaled 38 points 4/7 vs. MIA for his 31st game of 30+ points; eclipsed Vince Carter's team record for most 30+ games in a single season ... recorded 5th double-double with 12 points and a season-high 10 assists 4/5 at DET ... scored 40 points 3/31 vs. IND: attempted a season-high 20 free throws ... Selected Eastern Conference Player of the Week (Mar. 20-26); topped all Eastern Conference players averaging 33.3 ppg in three victories ... became the first Raptor since Vince Carter (12/7-9/01) to score 40+ points in consecutive games (3/21-23) ... scored 42 points 3/21 vs. CHI for his fifth 40-point game - the most in a single-season by a player in franchise history; set a single-game franchise record with 38 shot attempts against the Bulls ... became the first player in franchise history to reach 11,000 career points 3/10 at ATL ... grabbed season-high 13 rebounds 3/3 at WAS ... scored 113 points over a 3-game stretch (2/24-27) - tying the most over a 3-game span in his career (Last: 1/7-10/17) ... recorded a game-high 37 points 2/27 at NYK, scoring the final 12 points of the game (outscoring the Knicks (12-11) in the final 3 minutes): made the game-winning shot with just under 2 seconds remaining; marking his second career game-winning FGM with 5 or fewer seconds ... Scored a then career-high 43 points (15-28 FG. 1-3 3FG. 12-12 FT) 2/24 vs. BOS ... made his third appearance as an All-Star and first as a starter 2/19 in New Orleans; finished with 16 points, 5 rebounds and 6 assists in 24 minutes ... scored 20+ points in a career-high 20 straight games (12/23 - 2/12) ... missed 4 games (1/31 - 2/5) with a sore right ankle ... missed 3 games (1/24-27) with a sprained right ankle ... voted as a starter for the Eastern Conference All-Star team 1/19 ... led the team outright in points (36), rebounds (11) and assists (6) in the same game for the second time in his career 1/17 at BKN ... became first player in team history to be named Eastern Conference Player of the Week three times in the same season (1/9-15); averaged 30.7 ppg and 7.3 rpg in 3 games ... named Eastern Conference Player of the Week (12/12-18) after scoring 30+ points and shooting better than 50% from the field in all 4 games ... scored 30 points 11/18 at DEN to join Alex English (1985-86) and Michael Jordan (1986-87) as the only players in the last 40 years to score 30+ points in 10 of their first 12 games to start a season ... scored 34 points 11/16 vs. GSW; going 17-for-17 at the free throw line - his most free throws made without a miss in a single game ... named Eastern Conference Player of the Week for games played 11/7-13; led the NBA averaging 34.7 ppg, while shooting 53.5% (38-for-71) from the field ... with 34 points 11/4 vs. MIA, became the first player to start a season with five consecutive games with 30+ points since Michael Jordan in 1986 ... set a franchise opening-night record with 40 points 10/26 vs. DET: made a career-high 17 FGs ... set a franchise-record with his eighth straight opening-night start ... 2017 PLAYOFFS: Averaged a team-best 22.4 ppg. 4.9 rpg, 3.4 apg and 37.3 mpg in 10 games ... shot .434 (76-175) from the floor ... scored 20+ points 6 times and had 3 outings of 30+ points ... scored a postseason career-high 37 points (12-23 FG, 13-13 FT) in Game 3 against CLE on 5/5 ... recorded 32 points and 5 steals in Game 6 vs. MIL on 4/27.

2015-16 (TORONTO); Appeared in 78 games (78 starts) and averaged a team-high 23.5 pts (T-8th NBA), 4.5 rpg and 4.0 apg in 35.9 mpg (8th) in 78 contests ... shot .446 from the field, career best .338 from 3-point range and .850 at the foul line ... paced the club in scoring 47 times, rebounds on 2 occasions and in assists in 16 outings ... scored 20+ points 54 times and 30+14 times ... rested 4/13 at BKN ... tallied 27 points at NYK on 4/10 to move past Vince Carter for second on the club's all-time scoring list (9,422) ... rested 4/8 vs. IND and 4/2 at SAS ... made 3 free throws 3/28 vs. OKC, breaking his own single-season franchise record (2013-14) for free throws made (519) ... ejected at the 2:55 mark in the 4th quarter 3/25 at HOU ... DNP-Rest 3/15 at MIL ... led the team with a season high-tying 38 points, 10 rebounds and 7 assists 3/12 vs. MIA ... scored a season-high 38 points 3/4 vs. POR: set a franchise record with 24 FTM before intentionally missing his 25th attempt to seal the victory ... Appeared in his 500th career game 2/26 vs. CLE, becoming the fourth player in team history to reach the milestone ... became the franchise leader for most victories by



a single player (233) 2/22 vs. NYK ... appeared in his second All-Star Game on 2/14 in Toronto, finishing with 18 points in 19 minutes as a reserve ... named co-winner for Eastern Conference Player of the Month in January along with Kyle Lowry; averaged 23.9 ppg in 14 games with 8 games of 20+ points ... named a reserve for the Eastern Conference All-Star team 1/28 ... scored 30+ points in 3 straight games (1/18-22) for the second time in his career (Last: 2/25 - 3/3/14), averaging 32.3 ppg ... matched a then career high with 11 rebounds 1/14 vs. ORL in London, England; added 13 points for his 9th career double-double ... named Eastern Conference Plaver of the Week for games 12/7-13, averaging 24.0 ppg and shooting .517 (31-for-60) from the field in 4 games ... had a season-high 5 steals 11/15 at SAC ... 2016 PLAYOFFS: Paced the Raptors in scoring at 20.9 ppg, 4.2 rpg and 2.7 apg in 37.3 mpg over 20 games ... scored in double figures in 17 games, with 12 outings of 20+ points and 5 of 30+ ... the Raptors were undefeated in the 5 games he recorded 30+ points ... had back-to-back games of 32 points in Toronto's Game 3 and 4 victories over CLE in the conference finals, 5/23 and 21 ... shot 26-47 (553) from the field and 12-13 (923) at the foul line in those 2 contests ... scored 34 points (11-22 FG. 1-1 3FG. 11-11 FT) in Game 5 (5/11) vs. MIA ... tallied 30 points on 32 FGA, with 3 steals and 2 blocks, in a Game 7 victory over IND on 5/1 ... scored 34 points (10-22 FG. 2-4 3FG. 12-13 FT) 4/26 vs. IND.

2014-15 (TORONTO): Appeared in 60 games (60 starts) and averaged a team-best 20.1 ppt (14th in the NBA), 4.6 rpg and 3.5 apg in 35.0 mpg (15th) ... shot .413 from the field, .284 from three and .832 from the free throw line ... led the team in free throws made and attempted, ranking 8th and 12th in the league, respectively ... paced the club in scoring 30 times. rebounds on 8 occasions and in assists in 13 outings ... named Eastern Conference Player of the Month for April: averaging 24.1 ppg in 7 contests ... averaged 23.9 ppg in March, scoring 20+ points in 13-of-15 games ... led the team in assists in 4 straight games (3/22-27), totaling 21 ... scored season-high 42 points and graphed season-high 11 rebounds 3/30 vs. HOU; became the fourth Raptor to record 40+ points and 10+ rebounds in the same game ... passed Andrea Bargnani (433) for 5th on the team's alltime game played list 3/25 vs. CHI ... matched a season high with 9 assists 3/8 at OKC ... made a season-high 14FGs en route to 30 points 3/6 at CHA ... became the third player in team history to reach 7,000 career points 2/20 at ATL ... led the team in points (24), rebounds (9) and assists (8) in the same game for the first time in his career 2/6 vs. LAC ... set a season high with 9 assists 1/30 at BKN ... scored a team-high 20 points in his return to the lineup 1/14 vs. PHI: appeared in his 400th game as a Raptor ... inactive for 21 games (11/30 – 1/12) with a torn left adductor longus tendon sustained in the third quarter 11/28 vs. DAL ... scored 10 points 11/13 vs. CHI and passed Andrea Bargnani (6.581) for 3rd on the team's all-time scoring list ... recorded 23 points and a team-high 6 assists 11/5 at BOS, passing Morris Peterson (6,498) for 4th on the team's all-time scoring list ... posted a double-double on opening night (15 pts/11 reb) and a career-high 6 steals: became the first quard since Jason Kidd (10/31/00) with 10+ rebounds and 5+ steals in team's first game of the season ... 2015 PLAYOFFS: Paced the Raptors in the first-round series vs. WAS and averaged 20.3 ppg; added 6.3 rpg and team bests of 5.8 apg and 1.5 spg in 39.7 mpg ... shot .824 (14-17) from the charity stripe ... had 15 points and grabbed a playoff career-high 11 rebounds in Game 1 (4/18) ... Scored a then playoff career-high 32 points in Game 3 (4/24).

2013-14 (TORONTO): Appeared in 79 games (79 starts) and averaged 22.7 ppg (T-9th in NBA), 4.3 rpg, 4.0 apg and a career-high 38.2 mpg (4th) ... shot .429 from the field, .305 from three and .824 from the free throw line ... recorded third career double-double 3/18 at ATL (29 pts/10 reb) ... averaged a team-high 26.4 ppg (7th in the NBA) during 12 games in February ... scored 34 points and played season-high 57 minutes 2/27 vs. WAS ... played in his first All-Star Game 2/17 in New Orleans, scoring 8 points in 15 minutes as a reserve for the Eastern Conference ... participated in the Taco Bell Skill Challenge as part of All-Star Weekend ... recorded second career double-double (36 pts/12 ast) on 2/1 at POR - became the fifth player in team history to have 30+ points and 10+ assists in the same game ... missed 2 games (1/27-29) with a sprained left ankle/foot ... poured in season-high 40 points 1/22 vs. DAL: 8th player in franchise history to score 40+ points ... became the sixth Raptor to reach 5,000 career points 12/8 at LAL ... started his 4th opening night 10/30 vs. BOS ... 2014 PLAYOFFS: Led the team with an average of 23.9 ppg. 1.14 spg and 40.3 mpg in 7 games against BKN ... also averaged 4.1 rpg and 3.6 apg ... shot .899 (71-79) from the charity stripe ... scored 30 points in consecutive games (Games 2 and 3) ... Made 10+ free throws in 4 of the 7 games: 12-14 FT in Game 2 (4/22), 13-15 in Game 3 (4/25), 12-13 in Game 5 (4/30) and 10-11 in Game 6 (5/2).

2012-13 (TORONTO): Appeared in 82 games (82 starts) and averaged 18.1 ppg (17th in NBA), 3.9 rpg and 2.5 apg in 36.7 mpg (4th) ... shot .445 from the field, .283 from three and .831 from the free throw line ... became the first player in team history to start 82 games in multiple seasons ... scored 20+ points 33 times, with 5 games of 30+ points ... led the team in scoring a team-high 31 times ... averaged 22.9 ppg and shot .540 (81-for-150) from the field during nine games in April ... recorded consecutive 30+ point games for the second time in his career (4/14-16) ... Matched a season high with 9 assists 3/2 at MIL ... tied his then career high with 14 free throws as part of a 34-point performance 2/27 at CLE ... was a perfect 14-for-14 from the charity stripe 2/3 vs. MIA ... recorded a season-high 9 assists 1/28 vs. GSW ... hit a fadeaway jumper at the buzzer to defeat the Magic 1/24 at ORL; scored a game-high 22 points ... swiped season-high 4 steals 12/12 vs. BKN ... grabbed 5+ rebounds in five consecutive games (11/30 – 12/9) ... blocked a career-best 4 shots 12/5 at SAC ... grabbed season-high 9 rebounds 11/18 vs. ORL ... played a career-high 60 minutes 11/12 vs. UTA and matched his then career high with 37 points.

2011-12 (TORONTO): Appeared 63 games (63 starts) and averaged 16.7 ppg, 3.3 rpg and a team-best 35.0 mpg ... ranked 10th among all Eastern Conference players in post-All Star scoring (17.8 ppg) ... led the Raptors in scoring 28 times ... scored in double figures in 52 of his 63 appearances, with 25 games of 20+ points ... missed the season finale vs. NJN with a sore left ankle ... was ejected for the first time in his career with 3:58 remaining in the 2nd quarter 4/23 at MIL ... Tallied 22+ points in three consecutive games (4/13-16) ... shot a perfect 13-for-13 from the line 4/13 vs. BOS ... averaged 18.7 ppg during 15 games in March ... returned to the lineup 3/28 vs. DEN after missing 2 games (3/24-26) with a sore left ankle ... ended a streak of 130 starts – the second longest streak in team history 3/24 at CHI (sore left ankle) ... poured in a season-high 30 points before leaving the game with 2:59 left in the 4th due to a sore left ankle 3/23 vs. NYK ... played a season-high 46 minutes 3/4 vs. GSW and led the team with 25 points ... had 29 points and equaled season high with 13 FGM 2/15 vs. SAS ... grabbed a season and team-high 8 rebounds, including a career-high 6 offensive boards 1/22 at LAC ... scored a game-high 22 points in the home opener against the Pacers.

2010-11 (TORONTO): Appeared 82 games (82 starts) and averaged 17.2 ppg. 3.8 rpg and 1.8 apg in 34.8 mpg ... shot .467 from the field. .096 from three and .813 from the free throw line ... had the biggest scoring increase among all sophomores and third in the NBA (8.6 to 17.2) ... led the team in scoring 17 times ... had a team-best 68 games scoring in double figures ... led the team in steals with 85 ... averaged 23.1 ppg, 4.9 rpg and 40.0 mpg during 8 games in April ... finished with 36 points and a season-high 10 rehounds for his first career double-double 4/5 at NYK ... recorded backto-back 30-point games (3/4-5) for the first time in his career ... scored 14 points in 22 minutes as a starter for the Sophomore Team in the T-Mobile Rookie Challenge & Youth Jam at All-Star Weekend in Los Angeles ... also competed in the Sprite Slam Dunk contest on All-Star Saturday Night ... had a season-high four steals 1/28 vs. MIL ... led the team in scoring four consecutive games (117-22), averaging 24.3 ppg ... scored 30 points and tied season high in field goals made (13) 1/22 at MIA ... set season highs in points (37) and free throws made (13) 12/31 at HOU.

2009-10 (TORONTO); Appeared in 77 games (65 starts) and averaged 8.6 ppg and 2.9 rpg in 21.6 mpg ... shot .498 from the field, .250 from three and .763 from the free throw line... became the fourth rookie to start on opening night for Toronto, joining Damon Stoudamire (1995), Vince Carter (1998) and Joey Graham (2005) ... ranked 13th among NBA rookies in points and 5th in field goal percentage ... led the team in scoring and rebounding three times each ... set season highs in points (24), field goals (9), rebounds (14) and minutes (38) during the season finale 4/14 vs. NYK ... came off the bench for the first time 3/26 vs. DEN and led the reserves in scoring with 15 points ... won the inaugural NBA All-Star Dunk-In by defeating L.A. Clippers guard Eric Gordon during halftime of the T-Mobile Rookie Challenge & Youth Jam at All-Star Weekend in Dallas ... advanced to the Sprite Slam Dunk contest where he finished second to New York's Nate Robinson ... missed five games (1/27 - 2/3) with a sprained right ankle ... scored 8 points and grabbed 5 rebounds in 24 minutes during his NBA debut 10/28 vs. CLE.

CAREER TRANSACTIONS: Selected by the Toronto Raptors with the 9th pick of the 2009 NBA Draft (6/25/09) ... traded by the Raptors along with Jakob Poeltl and a 2019 first-round pick to the San Antonio Spurs for Danny Green, Kawhi Leonard and cash (7/18/18) ... traded by the Spurs to Chicago as part of a sign and trade agreement for Al-Farouq Aminu, Thaddeus Young and a protected first-round draft pick, and two second-round draft picks (8/11/21).

COLLEGE CAREER: Spent one season at the University of Southern California (2008-09) ... earned first-team Pac-10 All-Freshman honors and was named Pac-10 Tournament MVP ... averaged 13.9 ppg, 5.7 rpg and 1.5 apg over 35 games.

PERSONAL: Son of Frank and Diane DeRozan ... has two daughters with wife Kiara ... won the 2017-18 Magic Johnson Award, which honors the player who best combines excellence on the basketball court with cooperation and dignity in dealing with the media and the public ... won gold medals with Team USA at the 2016 Olympics in Rio and 2014 World Cup in Spain.



CAREER REGULAR SEASON STATISTICS:

YEAR	TEAM	G	MIN	FG	FGA	PCT	3FG	3FGA	PCT	FT	FTA	PCT	OFF	DEF	TOT	A	PF	DQ	STL	TO	BLK	PTS	RPG	APG	PPG
09-10	TOR	77	1664	255	512	.498	4	16	.250	148	194	.763	66	157	223	53	176	0	43	62	18	662	2.9	0.7	8.6
10-11	TOR	82	2851	539	1154	.467	5	52	.096	327	402	.813	75	240	315	148	217	0	85	144	31	1410	3.8	1.8	17.2
11-12	TOR	63	2206	381	903	.422	24	92	.261	268	331	.810	40	171	211	128	162	0	48	123	17	1054	3.3	2.0	16.7
12-13	TOR	82	3013	548	1231	.445	34	120	.283	355	427	.831	48	272	320	204	173	- 1	76	151	24	1485	3.9	2.5	18.1
13-14	TOR	79	3017	604	1407	.429	64	210	.305	519	630	.824	51	292	343	313	197	0	86	176	28	1791	4.3	4.0	22.7
14-15	TOR	60	2100	409	990	.413	25	88	.284	361	434	.832	41	236	277	210	122	0	73	137	11	1204	4.6	3.5	20.1
15-16	TOR	78	2804	614	1377	.446	47	139	.338	555	653	.850	64	285	349	315	167	0	81	175	21	1830	4.5	4.0	23.5
16-17	TOR	74	2620	721	1545	.467	33	124	.266	545	647	.842	70	316	386	290	134	0	78	180	13	2020	5.2	3.9	27.3
17-18	TOR	80	2712	645	1413	.456	89	287	.310	461	559	.825	59	256	315	417	151	0	85	175	22	1840	3.9	5.2	23.0
18-19	SAS	77	2688	631	1313	.481	7	45	.156	366	441	.830	54	408	462	475	177	- 1	86	199	36	1635	6.0	6.2	21.2
19-20	SAS	68	2316	557	1049	.531	9	35	.257	381	451	.845	44	331	375	380	180	- 1	70	164	20	1504	5.5	5.6	22.1
20-21	SAS	61	2056	455	920	.495	19	74	.257	387	440	.880	40	219	259	422	128	0	56	119	15	1316	4.2	6.9	21.6
21-22	CHI	76	2743	774	1535	.504	50	142	.352	520	593	.877	56	336	392	374	178	- 1	68	181	24	2118	5.2	4.9	27.9
TOTAL	e e	057	29700	7122	152/10	/65	/110	1/19/1	200	5102	6202	927	702	2510	1997	2790	2162	Л	032	1000	2001	0220	4.4	30	20.0

CAREER POSTSEASON STATISTICS:

YEAR	TEAM	G	MIN	FG	FGA	PCT	3FG	3FGA	PCT	FT	FTA	PCT	OFF	DEF	TOT	A	PF	DQ	STL	TO	BLK	PTS	RPG	APG	PPG
2014	TOR	7	282	45	117	.385	6	18	.333	71	79	.899	3	26	29	25	23	0	8	18	2	167	4.1	3.6	23.9
2015	TOR	4	159	32	80	.400	3	8	.375	14	17	.824	5	20	25	23	12	0	6	10	0	81	6.3	5.8	20.3
2016	TOR	20	746	157	398	.394	4	26	.154	100	123	.813	13	70	83	54	52	0	22	45	3	418	4.2	2.7	20.9
2017	TOR	10	373	76	175	.434	- 1	15	.067	71	80	.888	4	45	49	34	26	0	14	25	0	224	4.9	3.4	22.4
2018	TOR	10	354	87	199	.437	10	35	.286	43	53	.811	6	30	36	40	24	0	5	23	6	227	3.6	4.0	22.7
2019	SAS	7	251	58	119	.487	0	1	.000	38	44	.864	10	37	47	32	16	0	8	12	1	154	6.7	4.6	22.0
2022	CHI	5	203	39	95	.411	0	9	.000	26	30	.867	1	26	27	24	12	0	9	11	2	104	5.4	4.8	20.8
TOTAL	S	63	2368	494	1183	.418	24	112	.214	363	426	.852	42	254	296	232	165	0	72	144	14	1375	4.6	3.6	21.9

	2021-22	CAREER	PLAYOFFS
PTS	50 vs. L.A. Clippers (3/31/22)	52 vs. Milwaukee (1/1/18)	41 at Milwaukee (4/20/22)
MIN	45 at Toronto (2/3/22)	60 vs. Utah (11/12/12)	46 vs. Cleveland (5/7/17)
FG	18 vs. Philadelphia (2/6/22)	18 vs. Philadelphia (2/6/22)	16 at Milwaukee (4/20/22)
FGA	30 two times	38 vs. Chicago (3/21/17)	32 vs. Indiana (5/1/16)
3FG	3 three times	6 two times	3 three times
3FGA	5 three times	10 vs. Portland (2/2/18)	6 two times
FT	17 at Milwaukee (1/21/22)	24 vs. Portland (3/4/16)	14 at Washington (4/22/18)
FTA	18 at Milwaukee (1/21/22)	25 vs. Portland (3/4/16)	18 at Washington (4/22/18)
Off. Reb	4 vs. Orlando (2/1/22)	6 at L.A. Clippers (1/22/12)	4 vs. Miami (5/15/16)
Def. Reb	10 vs. Detroit (1/11/22)	15 vs. Miami (3/20/19)	9 three times
REB	12 vs. Detroit (1/11/22)	15 vs. Miami (3/20/19)	12 at Denver (4/13/19)
AST	10 two times	14 two times	8 vs. Cleveland (5/7/17)
STL	3 three times	6 two times	5 at Milwaukee (4/27/17)
BLK	3 vs. Toronto (3/21/22)	4 two times	3 vs. Cleveland (5/1/18)



12 AYO DOSUNMU

POSITION: GUARD

YEARS PRO: 1 HT., WT.: 6-4, 200

COLLEGE: ILLINOIS

BIRTH DATE: 01/17/2000

BIRTHPLACE: CHICAGO, ILL.

HIGHLIGHTS:


- •Named to the All-Rookie Second Team in 2022
- Named 2020-21 consensus All-America First Team player
- •Named 2019-20 and 2020-21 All-Big First Team player

2021-22 (CHICAGO): Appeared in 77 games (40 starts) and averaed 8.8 ppg, 2.8 rpg and 3.3 apg (6th, rookies) in 27.4 mpg ... shot .520 from the field (1st, rookies), .376 from three (4th, rookies) and .679 from the free throw line ... made his 40th start, playing a season-high 44:44 (8th 40 min game), shooting 9-18 from field (3-6 from arc) for his rookie-leading 28th game of .500/.400 shooting, recording a season-best 26 points at MIN (4/10) ... with six assists he finished with 256 on the season. passing Hall of Famer Toni Kukoč (252) for the 10th-most assists by a Bulls rookie... passed out his 250th career assist vs. CHA (4/8) ... blocked a career-best 3 shots vs. ATL (2/24) ... recorded his seventh 40-minute game to lead all rookies vs. SAC (2/16) ... notched his fourth double-double with 12 points/game-high 10 assists vs. Minnesota (2/11); first Bulls rookie since Derrick Rose in 2009 to post 10+ assists in a single game ... notched third double-double with 15 points/season-high 14 assists at IND (2/4) ... named to 2022 Clorox Rising Stars Game (2/1) ... collected his 100th career defensive rebound vs. POR (1/30) ... established a franchise record by opening the game by shooting a perfect 9-of-9 from the floor at OKC (1/24) for season-high 24 points on 10-of-14 shooting, including 4-of-6 from deep ... after 15 points/10 rebounds at MEM (1/17), became the first Bulls rookie to post back-to-back double-doubles since Elton Brand in April 2000; also established a season-high with 4 steals ... became the first rookie in NBA history to record 20+ points and 10 assists while shooting 90% (9-of-10, including 3-of-3 from beyond the arc) from the floor in a game at BOS (1/15); was also his first NBA double-double ... made his first NBA start vs. DEN (12/6) and played a career-high 41:53, shot 4-of-6 overall, grabbed 5 DRBs and dished 8 assists ... grabbed a career-high 4 offensive rebounds at DEN (11/19) ... scored 7 points in his first NBA appearance during Chicago's season-opener on 10/20 at DET...2022 PLAYOFFS: Played in five games (1 start) of Chicago's first round series against Milwaukee, averaging 4.0 ppg, 2.6 rpg and 2.2 apg in 17.2 mpg.

CAREER TRANSACTIONS: Selected 38th overall by the Chicago Bulls in the 2021 NBA Draft (7/29/21).

COLLEGE CAREER: Played three seasons at Illinois and averaged 16.7 ppg, 4.8 rpg, 3.9 apg and 1.1 spg in 90 games (90 starts) ... shot .470 from the field. .344 from three and .783 from the free throw line ... 2020-21: Averaged 20.1 ppg, 6.3 rpg, 5.3 apg and 1.1 spg over 28 games ... shot, 488 from the field, .390 from three and .750 from the free throw line ... named a 2020-21 consensus All-America First Team selection, was the 2020-21 Bob Cousy Point Guard of the Year and was a 2020-21 unanimous All-Big Ten First Team choice ... posted double-digit scoring 27 times, including 13 20+ point games... recorded 6 double-doubles and 2 triple-doubles ... 2019-20: Was a 2019-20 All-Big Ten First Team selection by media and Second Team pick by coaches ... named Illinois Athlete of th Year ... named Big Ten Player of the Week on 2/24 ... led the team and ranked 5th in the conference in scoring with 16.6 ppg ... 2018-19: Named to the Big Ten All-Freshman Team, and Honorable Mention All-Big Ten by coaches and media ... two-time Big Ten Freshman of the Week on 2/11 and 2/18 ... his 13.8 ppg were 16th in the Big Ten and led the Illini in scoring (first true freshman to do so ... led the team in assists (3.3 apg, 8th in Big Ten).

PERSONAL: Born in Chicago ... son of Ouam and Jammara Dosunmu ... his father was born in Nigeria ... is the youngest of four children ...



has two older sisters, Joselyn and Khadijat, and an older brother, Kube ... majored in Communications at Illinois ... graduated from Morgan Park High School in Chicago ... averaged 25.2 ppg, 7.4 rpg, 7.3 apg and 2.7 spg as a senior, leading Morgan Park to a second-straight IHSA Class 3A championship in 2018 ... set the record for most points scored in a 3A state title game with 28 in the victory over Springfield Southeast (3/17/18) ... was a consensus first-team All-State selection by the Associated Press, Chicago Tribune, Chicago Sun-Times, Champaign

CAREER REGULAR SEASON STATISTICS:

YEAR TEAM G MIN FG FGA PCT 3FG 3FGA PCT FT FTA PCT OFF DEF TOT Α PF DO STL TO BLK PTS RPG APG 77 2110 278 535 .520 70 186 .376 53 78 .679 27 187 214 256 182 2 60 108 29 679 2.8 3.3

CAREER POSTSEASON STATISTICS:

YEAR TEAM G MIN FG FGA PCT 3FG 3FGA PCT FT FTA PCT OFF DEF TOT PF DO STL TO BLK PTS RPG APG 8 26 .308 3 13 .231 1 1 1.000 4 11 5 0 1 3 0 20 2.6 2.2

	2021-22	CAREER	PLAYOFFS
PTS	26 at Minnesota (4/10/22)	26 at Minnesota (4/10/22)	8 two times
MIN	45 at Minnesota (4/10/22)	45 at Minnesota (4/10/22)	30 vs. Milwaukee (4/24/22)
FG	10 at Oklahoma City (1/24/22)	10 at Oklahoma City (1/24/22)	3 two times
FGA	18 at Minnesota (4/10/22)	18 at Minnesota (4/10/22)	11 at Milwaukee (4/27/22)
3FG	4 at Oklahoma City (1/24/22)	4 at Oklahoma City (1/24/22)	2 vs. Milwaukee (4/24/22)
3FGA	6 two times	6 two times	5 vs. Milwaukee (4/24/22)
FT	5 at Minnesota (4/10/22)	5 at Minnesota (4/10/22)	1 at Milwaukee (4/27/22)
FTA	7 at Minnesota (4/10/22)	7 at Minnesota (4/10/22)	1 at Milwaukee (4/27/22)
Off. Reb	4 at Denver (11/19/21)	4 at Denver (11/19/21)	2 vs. Milwaukee (4/22/22)
Def. Reb	10 at Memphis (1/17/22)	10 at Memphis (1/17/22)	2 four times
REB	10 at Memphis (1/17/22)	10 at Memphis (1/17/22)	4 vs. Milwaukee (4/22/22)
AST	14 at Indiana (2/4/22)	14 at Indiana (2/4/22)	5 vs. Milwaukee (4/22/22)
STL	4 at Memphis (1/17/22)	4 at Memphis (1/17/22)	1 vs. Milwaukee (4/24/22)
BLK	3 vs. Atlanta (2/24/22)	3 vs. Atlanta (2/24/22)	N/A



13 TONY BRADLEY

POSITION: CENTER

HT., WT.: 6-10, 248 YEARS PRO: 5

COLLEGE: NORTH CAROLINA

BIRTH DATE: 01/08/1998

BIRTHPLACE: BARTOW, FLA.

HIGHLIGHTS:

- ·Scored career-high 18 points at Golden State on March 23, 2021
- ·Has experience in two playoff series with Utah in 2018 and 2020
- ·Won 2017 NCAA Men's Basketball Championship with North Carolina

2021-22 (CHICAGO): Appeared in 55 games (7 starts) and averaged 3.0 ppg, 3.4 rpg and 0.5 apg in 10.0 mpg ... shot .585 from the field and .655 from the free throw line ... recorded a season-high 11 points in less than 15 minutes, as well as a season-best 6 offensive rebounds (8 total) at MIN (4/10) ...scored a 10 points on an efficient 5-of-7 from the floor, including grabbing 6 rebounds as well as tying a career high with 3 steals vs. POR (1/30) ... collected his 400th career defensive rebound vs. DET (1/11) ... returned to the hardwood after missing six games due to health and safety protocols to shoot a season-best 4-of-5 from the field and add 2 blocks vs. WAS (1/7) ... matched a career-high with 3 steals vs. LAL (12/19) ... set season-highs in minutes (27:13), defensive rebounds (8) and total rebounds (9) at LAL (11/15) ... made his first start of the season at GSW (11/12) ... 2022 PLAYOFFS: Appeared in two games, averaging 5.0 ppg, 2.0 rpg and 0.5 apg in 4.0 mpg.

CAREER: Has appeared in 167 games (18 starts) and averaged 4.6 ppg and 4.3 rpg in 11.7 mpg ... has shot .649 from the field. .429 from three and .676 from the free throw line ... has appeared in 9 postseason games and averaged 2.3 ppg and 3.1 rpg in 6.4 mpg ... in the NBA G League, has appeared in 44 games (44 starts) for the Salt Lake City Stars in 2017-18 and 2018-19 and averaged 14.5 ppg, 8.7 rpg, 1.3 apg and 1.3 bpg in 27.7 mpg.

2020-21 (PHILADELPHIA/OKLAHOMA CITY): Appeared in 42 games (8 starts) and averaged 7.1 ppg, 5.7 rpg and 0.9 apg in 16.3 mpg ... shot .665 from the field and .691 from the free throw line ... averaged 8.7 ppg and 6.1 rpg in 22 games with OKC ... on 5/1 vs. IND, produced 13 points on 5-of-8 shooting, 8 rebounds, 2 assists and 3 blocks ... on 3/10 vs. PHI, logged his first double-double in a Thunder uniform with 16 points on 7-of-11 shooting and a game-best 14 rebounds while swatting a careerhigh-tying 3 blocks ... on 4/3 at POR, went 6-of-8 from the floor to record 14 points, 8 rebounds, 2 assists, 1 steal and 1 block ... missed 1 game with a left ankle sprain and 4 as a DNP-CD ... Philadelphia went 7-1 across his eight starts ... led the Sixers in rebounding twice, in steals once and in blocks six times ... notched 5 games of double-digit scoring and 2 games of double-figure rebounding for 2 double-doubles on the season ... in the win over GSW on 3/23, posted his 4th double-double of a career-high 18 points on perfect 8-for-8 shooting and 11 rebounds ... on 3/11 at CHI. notched a perfect shooting night with 7-of-7 shooting from the field to tally 14 points, 5 rebounds and a career-high-tying 3 blocks ... set a career mark in rebounding on 1/9 vs. DEN as he grabbed 15 rebounds to go with 11 points on 5-for-7 shooting for his first double-double of the season.

2019-20 (UTAH): Appeared in 58 games (3 starts) and averaged 4.9 ppg and 4.6 rpg in 11.4 mpg ... shot .667 from the field, 1.000 from three (3-3) and .652 from the free throw line ... set season highs in points (15) and rebounds (11) at SAS on 8/7, notching his second career double-double ... scored in double figures 3 times on the season and recorded 4 games with at least 10 rebounds ... converted all 3 of his 3-point attempts ... recorded multiple blocked shots in 8 contests ... 2020 NBA PLAYOFFS: Appeared in 6 games and averaged 1.5 ppg and 3.8 rpg in 8.1 mpg.

2018-19 (UTAH): Appeared in 3 games (O starts) and averaged 5.7 ppg and 5.0 rpg in 12.0 mpg ... shot .500 from the field and .500 from the free throw line ... his best game of the season was on 4/10 at LAC, where he scored season-high 15 points, grabbed season-high 10 rebounds, swiped season-high 2 steals and blocked season-high 2 shots ... inactive in 73 games ... G LEAGUE (Salt Lake City Stars): Appeared in 20 games (all starts) with the Salt Lake City Stars and averaged 13.5 ppg, 7.1 rpg and 1.2 bog in 25.5 mpg.

2017-18 (UTAH): Appeared in 9 games (O starts) and averaged 0.9 ppg and 1.2 rpg in 3.2 mpg ... shot .273 from the field, .000 from three and 1.000 from the free throw line (2-2) ... made his NBA debut at HOU (11/5), playing 6 minutes and grabbing 1 rebound ... scored his first NBA points (2) at BKN (11/17) ... scored 4 points in 7 minutes at OKC (12/20) ... inactive in 47 games and DNP-CD in 26 games ... G LEAGUE (Salt Lake City Stars): Played in 24 games (all starts) with Salt Lake City and averaged 15.4 ppg, 10.2 rpg and 1.3 bpg in 29.6 mpg ... recorded 13 double-doubles ... finished with 28 points and 12 rebounds vs. the Austin Spurs (12/2) ... logged 27 points and 17 rebounds vs. the Memohis Hustle (12/27) ... swatted a season-best 4 shots against the Agua Caliente Clippers (3/3) ... 2018 PLAYOFFS: Appeared in 1 game and scored 2 points with 1 rebound in 2 minutes.

CAREER TRANSACTIONS: Selected by the L.A. Lakers with the 28th pick in the 2017 NBA Draft and was traded by the Lakers to the Utah Jazz for Thomas Bryant and Josh Hart (6/22/17) ... traded by the Jazz along with Saban Lee to the Detroit Pistons for cash (11/18/20) ... traded by the Pistons to the Philadelphia 76ers for Zhaire Smith (11/23/20) ... traded by the 76ers to the Oklahoma City Thunder in a three-team deal (3/25/21) ... signed with the Bulls as a free agent (8/11/21).

COLLEGE CAREER: Played 1 season at North Carolina during which he helped the Tar Heels to the 2017 NCAA Championship ... 2016-17: Appeared in 38 games as a reserve and notched 7.1 ppg and 5.1 rpg ... reached double figures scoring in 13 games, including his first 6 appearances of the season ... posted 3 doubles-doubles ...grabbed a season-high 13 rebounds, including 8 on the offensive glass, on 11/18 at Hawaii.

PERSONAL: Born Tony Lee Bradley Jr. in Bartow, FL ... son of Tony Sr. and Vanessa Bradley ... father played basketball at Florida A&M ... played at Bartow High School and is the school's all-time leader with 1,973 points and 1,054 rebounds ... averaged 22.8 ppg, 12.6 rpg and 3.0 bpg as a high school senior ... named a 2016 McDonald's All-American and also participated in Jordan Brand Classic ... Gatorade Player of the Year in Florida in 2016, following former 76ers teammate Ben Simmons who won the award in 2015.




CAREER REGULAR SEASON STATISTICS:

YEAR	TEAM	G	MIN	FG	FGA	PCT	3FG	3FGA	PCT	FT	FTA	PCT	OFF	DEF	TOT	A	PF	DQ	STL	TO	BLK	PTS	RPG	APG	PPG
17-18	UTA	9	29	3	11	.273	0	1	.000	2	2	1.000	4	7	11	1	- 1	0	0	0	0	8	1.2	0.1	0.9
18-19	UTA	3	36	8	16	.500	0	0		1	2	.500	9	6	15	1	6	0	2	3	2	17	5.0	0.3	5.7
19-20	UTA	58	663	126	189	.667	3	3	1.000	30	46	.675	111	156	267	23	115	- 1	14	30	33	285	4.6	0.4	4.9
20-21	PHI/OKC	42	684	131	197	.665	0	3	.000	38	55	.691	85	154	239	37	61	0	15	33	30	300	5.7	0.9	7.1
21-22	CHI	55	549	72	123	.585	0	0		19	29	.655	67	119	186	27	62	0	10	34	33	163	3.4	0.5	3.0
TOTAL	LS	167	1961	340	536	.634	3	7	.429	90	134	.672	276	442	718	89	245	1	41	100	98	773	4.3	0.5	4.6

CAREER POSTSEASON STATISTICS:

YEAR	TEAM	G	MIN	FG	FGA	PCT	3FG	3FGA	PCT	FT	FTA	PCT	OFF	DEF	TOT	A	PF	DQ	STL	TO	BLK	PTS	RPG	APG	PPG
2018	UTA	- 1	2	- 1	2	.500	0	0		0	0	.000	1	0	1	0	0	0	0	0	0	2	1.0	0.0	2.0
2020	UTA	6	48	2	9	.222	0	0		5	7	.714	10	13	23	1	4	0	2	4	2	9	3.8	0.2	1.5
2022	CHI	2	8	5	5	1.000	0	0		0	0		0	4	4	1	0	0	0	0	0	10	2.0	0.5	5.0
TOTAL	S	9	58	8	16	.500	0	0		5	7	.714	11	17	28	2	4	0	2	4	2	21	3.1	0.2	2.3

	2021-2022	CAREER	PLAYOFFS
PTS	11 at Minnesota (4/10/22)	18 at Golden State (3/23/21)	10 vs. Milwaukee (4/22/22)
MIN	27 at L.A. Lakers (11/15/21)	33 at Golden State (3/23/21)	11 two times
FG	5 two times	8 at Golden State (3/23/21)	5 vs. Milwaukee (4/22/22)
FGA	8 at Minnesota (4/10/22)	12 at L.A. Clippers (4/10/19)	5 vs. Milwaukee (4/22/22)
3FG	N/A	1 three times	N/A
3FGA	N/A	2 at Phoenix (4/2/21)	N/A
FT	2 five times	4 at Toronto (4/18/21)	2 two times
FTA	2 thirteen times	6 vs. Indiana (5/1/21)	4 vs. Denver (8/23/20)
Off. Reb	6 at Minnesota (4/10/22)	7 at L.A. Clippers (4/10/19)	4 two times
Def. Reb	8 at L.A. Lakers (11/15/21)	11 vs. Philadelphia (4/10/21)	5 at Denver (8/17/20)
REB	9 at L.A. Lakers (11/15/21)	15 vs. Denver (1/9/21)	9 at Denver (8/17/20)
AST	2 four times	4 vs. San Antonio (3/14/21)	1 two times
STL	3 vs. L.A. Lakers (12/19/21)	3 two times	1 two times
BLK	2 seven times	3 six times	1 two times



19 MARKO SIMONOVIĆ

POSITION: CENTER

HT., WT.: 7-0, 220 YEARS PRO: 1

COUNTRY: MONTENEGRO

BIRTH DATE: 10/15/1999

BIRTHPLACE: KOLAŠIN, MONTENGRO

HIGHLIGHTS:

•Began professional career in Italy at the age of 16 in 2015 with PMS Moncalieri

Named 2020-21 MVP for Adriatic League Liga ABA Rounds 1 and 19, and the 2020-21 Adriatic League Liga ABA Top 5 while playing with KK Mega Bemax

•Earned NBA 2K23 All-Summer League Second Team honors after averaging 15.6 points, 8.8 rebounds and 2.0 assists through five games

2021-22 (CHICAGO): Appeared in 9 games and averaged 1.9 ppg and 1.1 rpg ... recorded career-highs in points with 8, shooting 3-of-5 from the floor, while also grabbing career-high 4 rebounds vs. GSW (1/14) ... knocked down his first NBA shot vs. BKN (1/12) ... played 6:44 in his first NBA game, going 1-2 from the line to score his first NBA point, also grabbed first NBA rebound vs. IND (11/22) ... G LEAGUE (Windy City Bulls): Appeared in 28 regular season games (27 starts) with the Windy City Bulls and averaged 17.0 ppg, 9.8 rpg, 2.8 apg and 0.6 bpg in 29.4 mpg... shot .529 from the field. .269 from three and .816 from the free throw line ... in five showcase games with Windy City, averaged 15.6 ppg, 7.8 rpg, 2.6 apg, 1.0 bpg, in 30.5 mpg, while shooting .508 from the floor, .444 from three and 556 from the free throw line.

CAREER TRANSACTIONS: Selected in the second round (44th overall) by the Chicago Bulls in the 2020 NBA Draft (11/18/20).

INTERNATIONAL CAREER: Appeared in a total of 131 professional games (64 starts) in Europe ... 2020-21: After being drafted by the Bulls at the conclusion of the 2019-20 season, continued playing overseas for KK Mega Basket in Belgrade, Serbia ... posted averages of 15.1 ppg, 9.1 rpg and 1.6 apg while shooting .484 from the field, .322 from three and .774 from the free throw line in 35 games (29 starts) ... scored a season-high 28 points as a starter vs. KK Borac acak (2/28) on 9-of-18 shooting, including 5-of-9 from beyond the arc ... posted a career-high 20 rebounds to go along with 19 points vs. KK Crvena Zvezda (6/11) ... at the end of the 2020-21 season he was named MVP for Adriatic League Liga ABA Rounds 1 and 19, and to the 2020-21 Adriatic League Liga ABA Top 5 ... 2019-20: Recorded a career-high 32 points (2/13) vs. KK Sloboda Uzice, on 12-of-20 shooting from the field ... 2018-19: Appeared in 47 games for Union Olimpija and Roseto Sharks ... 2017-18: Saw action in 25 games for Mens Sana 1871 Siena.

PERSONAL: Born on October 15, 1999 in Kolašin, Montengro ... is the first native Montengren drafted and signed by the Bulls ... favorite food is Italian due to his time playing in Italy ... enjoys watching movies and walking around the city when not on the court ... speaks Serbian. Italian and English ... has two older brothers who also played basketball, and he started playing because of them.

radeed	DECIII AD	CEACON	etatietire.
LANCEN	NEUULAN	JEMJUN.	STATISTICS:

YEAR TEAM	G	MIN	FG	FGA	PCT	3FG 3	BFGA	PCT	FT	FTA	PCT	OFF	DEF	TOT	A	PF	DQ	STL	TO	BLK	PTS	RPG	APG	PPG
21-22 CHI	9	35	4	15	.267	1	5	.200	8	11	.727	5	5	10	0	6	0	- 1	2	- 1	17	1.1	0.0	1.9

INTERNATIONAL STATISTICS:

YEAR	TEAM	G	MIN	FG	FGA	PCT	3FG	3FGA	PCT	FT	FTA	PCT	OFF	DEF	TOT	Α	PF	DQ	STL	TO	BLK	PTS	RPG	APG	PPG
17-18	MSNA	25	293	54	80	.675	3	4	.750	21	33	.636	31	38	69	10	61	NA	9	14	10	132	2.8	0.4	5.3
18-19	OLMP	47	595	97	184	.527	4	18	.222	61	96	.635	92	116	208	34	108	NA	19	53	16	259	4.4	0.7	5.5
19-20	KKMB	24	712	141	277	.509	19	61	.311	102	127	.803	84	109	193	29	92	NA	26	54	29	403	8.0	1.2	16.8
20-21	KKMB	35	1066	178	368	.484	49	152	.322	123	159	.774	91	228	319	57	97	NA	29	81	13	528	9.1	1.6	15.1

	2021-2022	CAREER	PLAYOFFS
PTS	8 vs. Golden State (1/14/22)	8 vs. Golden State (1/14/22)	N/A
MIN	7 two times	7 two times	N/A
FG	3 vs. Golden State (1/14/22)	3 vs. Golden State (1/14/22)	N/A
FGA	5 vs. Golden State (1/14/22)	5 vs. Golden State (1/14/22)	N/A
3FG	2 two times	2 two times	N/A
3FGA	5 three times	10 vs. Portland (2/2/18)	N/A
FT	2 three times	2 three times	N/A
FTA	3 vs. Golden State (1/14/22)	3 vs. Golden State (1/14/22)	N/A
Off. Reb	2 vs. Golden State (1/14/22)	2 vs. Golden State (1/14/22)	N/A
Def. Reb	2 two times	2 two times	N/A
REB	4 vs. Golden State (1/14/22)	4 vs. Golden State (1/14/22)	N/A
AST	N/A	N/A	N/A
STL	1 vs. Golden State (1/14/22)	1 vs. Golden State (1/14/22)	N/A
BLK	1 vs. Detroit (1/11/22)	1 vs. Detroit (1/11/22)	N/A



24 JAVONTE GREEN

POSITION: GUARD

HT., WT.: 6-5, 205 YEARS PRO: 3

COLLEGE: RADFORD

BIRTH DATE: 07/23/1993

BIRTHPLACE: PETERSBURG, VA.

HIGHLIGHTS:

·Scored career-high-tying 23 points vs. Minnesota on Feb. 11, 2022

•Has playoff experience with the Boston Celtics from 2020

·Played three seasons overseas before signing with the Celtics

2021-22 (CHICAGO): Appeared in 65 games (45 starts) and averaged 7.2 ppg, 4.2 rpg, 0.9 apg, 1.0 spg and 0.5 bpg in 23.4 mpg ... shot .542 from the field, .356 from three and .833 from the free throw line ... Made his career-best 45th start, playing a career-high 39:41 at MIN (4/10) ... pocketed a season-best 3 steals for the 5th time this season vs. MIL (4/5) ... matched career-high 9 rebounds vs. SAS (2/14) ... matched career-high 23 points with career-high 10 FGM and 3 3PM vs. MIN (2/11): 15 points were in the first half, which is the most he's ever scored over a half in his career. ... recorded 17 points on 5-of-6 shooting from the field and 6-for-6 from the line – capping a career-long streak of five games in double figures and his 11th overall this season vs. PHI (2/6) ... ensnared his 200th career defensive rebound vs. POR (1/30) ... returned to action after being sidelined for 12 games with a right adductor strain at OKC (1/24) ... handed out a career-high-tying 4 assists vs. HOU (12/20) ... returned to the floor after missing four games due to Health and Safety Protocols vs. LAL (12/19) ... played a career-high 35:52 vs CHA ... matched a career-high with 9 rebounds vs. NYK (11/21) ... posted career-highs in offensive rebounds (6) and total rebounds (9) at DEN (11/19) ... posted season-high 3 steals vs. BKN (11/08) ... made first start for CHI on 10/30

vs. UTA ... recorded his first set of back-to-back games with double-digit points with 10 vs. NOP (10/22) and 10 vs. DET (10/23) ... 2022 PLAYOFFS: Appeared in five games (1 start) and averaged 1.4 ppg. 3.0 rpg. 0.4 apg and 1.8 spg in 14.4 mpg.

CAREER: Appeared in 154 games (49 starts) and averaged 5.0 ppg, 2.9 rpg and 0.8 spg in 16.0 mpg for Boston and Chicago ... shot .528 from the field, .335 from three and .775 from the free throw line ... in the postseason, has played in 6 games and averaged 1.7 ppg, 2.7 rpg and 1.5 spg in 13.0 mpg ... played overseas in 2018-19 for ratiopharm Ulm in Germany, for Pallancanestro Trieste in Italy from 2016-2018 and in Spain for Marin Peixegalego in 2015-16.

2020-21 (BOSTON/CHICAGO): Appeared in 41 games (2 starts) and averaged 3.6 ppg and 1.7 rpg in 11.5 mpg ... shot .520 from the field, .333 from three and .750 from the free throw line ... pick-pocketed a career-best 4 steals vs. MIL (5/16) ... recorded his most productive game as a Bull, playing 12:32, shooting 4-6 (66.7%) from the field, including 2-3 (66.7%) from the 3-point arc for season-high-tying 10 points vs. TOR (5/13) ... logged a season-high 33:23 vs. WAS (2/28) ... grabbed a season-best 6 rebounds vs. PHI (1/20) ... made his Bulls debut at SAS (3/27). logging 10:28 off the bench, grabbing 4 defensive rebounds, blocking 2 shots and pulling off 1 steal ... DNP-CD 11 times.

2019-20 (BOSTON): Appeared in 48 games (2 starts) and averaged 3.4 ppg and 1.9 rpg in 9.8 mpg ... shot .500 from the floor, .273 from three and .667 from the free throw line ... made his NBA debut against TOR on 10/25 ... scored his first NBA basket against CHA on 11/7 on his way to 12 points and 1 rebound ... got his first career start at ATL on 2/3 ... grabbed a season-high 8 boards and blocked a season-high 2 shots against BKN on 2/3 ... scored a season-high 23 points to go along with 4 rebounds against WAS on 8/13 ... missed 1 game due to left knee soreness on 1/28 ... led the C's in rebounds once, in steals 4 times and in blocks twice ... 2020 PLAYOFFS: Appeared in 1 game and scored 3 points and with 1 rebound in 6 minutes.

CAREER TRANSACTIONS: Signed as a free agent with the Boston Celtics (7/25/19) ... traded by Boston, along with Daniel Theis and cash. to the Chicago Bulls as part of a three-team deal (3/25/21) ... signed with Chicago as a free agent (8/11/21).

INTERNATIONAL: 2018-19: Appeared in a total of 51 games for Ratiopharm Ulm in Germany split between the German BBL and the Eurocup ... in his 36 games in the BBL he averaged 13.8 ppg, 4.8 rpg and 1.6 apg to go along with 2.2 spg in 27.1 mpg ... shot .555 from the field, .354 from three and .724 from the free throw line ... in his 15 games of the Eurocup he averaged 13.9 ppg, 4.5 rpg and 1.7 apg while swiping 2.5 spg in 25.3 mpg ... shot .533 from the field, .361 from three and .742 from the free throw line 2017-18: Played for Pallancanestro Trieste in Italy where he averaged 18.1 ppg, 7.1 rpg, 1.4 apg and a league leading 2.3 spg ... 2016-17: Played for Pallacanestro Trieste in Italy where he averaged 15.6 ppg, 5.5 rpg and 24 spg in 45 games ... 2015-16: Played for Marin Peixegalego in Spain's third division where he averaged 18.0 ppg, 6.7 rpg and 2.2 spg and was named the LEB Plata's Most Valuable Player.

COLLEGE CAREER: Played four years at Radford from 2011-12 to 2014-15 and averaged 14.4 ppg, 8.0 rpg, 1.1 apg and 1.8 spg in 133 career games ... finished his collegiate career as Radford's leader in rebounds (1.064). steals (245) and games played (133) and was second all-time in points (1,911) ...was named Big South Defensive Player of the Year his senior year along with First Team All-Big South.

PERSONAL: Has a dual US citizenship and Montenegro citizenship ... nickname is "Won."

CAREER REGULAR SEASON STATISTICS:

YEAR	TEAM	G	MIN	FG	FGA	PCT	3FG	3FGA	PCT	FT	FTA	PCT	OFF	DEF	TOT	Α	PF	DQ	STL	TO	BLK	PTS	RPG	APG	PPG
19-20	BOS	48	468	63	126	.500	9	33	.273	28	42	.667	24	69	93	26	43	0	24	23	8	163	1.9	0.5	3.4
20-21	BOS/CHI	41	473	53	102	.520	10	30	.333	30	40	.750	26	45	71	17	45	0	28	19	6	146	1.1	0.4	3.6
21-22	CHI	65	1519	176	325	.542	36	101	.356	80	96	.833	91	185	276	60	132	0	67	30	32	468	4.2	0.9	7.2
TOTAL	S	154	2460	292	553	.528	55	164	.335	138	178	.775	141	299	440	103	220	0	119	72	46	777	2.9	0.7	5.0

CAREER POSTSEASON STATISTICS:

YEAR TEAN	I G	M	IN	FG	FGA	PCT	3FG	3FGA	PCT	FT	FTA	PCT	OFF	DEF	TOT	A	PF	DQ	STL	TO	BLK	PTS	RPG	APG	PPG
2020 BOS	1		6	1	2	.500	1	2	.500	0	0		0	1	1	0	- 1	0	0	0	0	3	1.0		3.0
2022 CHI	5		72	3	17	.176	0	6	.000	1	2	.500	8	7	15	2	8	0	9	4	0	7	3.0	0.4	1.4
TOTALS	6		78	4	19	.211	1	8	.125	1	2	.500	8	8	16	2	9	0	9	4	0	10	2.7	0.3	1.7

	2021-2022	CAREER	PLAYOFFS
PTS	23 vs. Minnesota (2/11/22)	23 two times	3 two times
MIN	40 at Minnesota (4/10/22)	40 at Minnesota (4/10/22)	27 at Milwaukee (4/27/22)
FG	10 vs. Minnesota (2/11/22)	10 vs. Minnesota (2/11/22)	1 four times
FGA	13 vs. Minnesota (2/11/22)	17 vs. Washington (8/13/20)	8 at Milwaukee (4/27/22)
3FG	3 two times	3 three times	1 vs. Philadelphia (8/19/20)
3FGA	5 vs. Portland (1/30/22)	9 vs. Washington (8/13/20)	5 at Milwaukee (4/27/22)
FT	7 at Toronto (2/3/22)	7 at Toronto (2/3/22)	1 at Milwaukee (4/27/22)
FTA	8 two times	8 two times	2 at Milwaukee (4/27/22)
Off. Reb	6 at Denver (11/19/21)	6 at Denver (11/19/21)	4 vs. Milwaukee (4/24/22)
Def. Reb.	8 vs. New York (11/21/21)	8 vs. New York (11/21/21)	4 at Milwaukee (4/20/22)
REB	9 three times	9 three times	5 at Milwaukee (4/20/22)
AST	4 vs. Houston (12/20/22)	4 two times	2 at Milwaukee (4/27/22)
STL	3 five times	4 vs. Milwaukee (5/16/21)	7 at Milwaukee (4/27/22)
BLK	2 six times	2 eight times	N/A



25 DALEN TERRY

POSITION: GUARD

HT., WT.: 6-7, 205 YEARS PRO: R

COLLEGE: ARIZONA

BIRTH DATE: 07/12/2002

BIRTHPLACE: TEMPE, AZ.

HIGHLIGHTS:

•Named to the All-Pac-12 Defensive Team and was an Honorable Mention All-Pac-12 player last season

·Finished second in the Pac-12 in assist-to-turnover ratio (2.84) (11th nationally), sixth in assists/game (3.92), eighth in FG% (.502) and ninth in steals/game (1.24)

•First Arizona Wildcat player ever drafted by the Chicago Bulls

CAREER TRANSACTIONS: Selected by the Chicago Bulls with the 18th overall pick in 2022 NBA Draft (6/23/2022).

COLLEGE CAREER: Played two seasons at the University of Arizona, appearing in 63 games (51 starts), averaging 6.6 ppg, 4.2 rpg, 2.9 apg ... shot .477 from the floor. .350 from three and .680 from the free throw line ... 2021-22: Finished second in the Pac-12 in assist-to-turnover ratio (2.84) (11th nationally), sixth in assists/game (3.92), eighth in FG% (50.2) and ninth in steals/game (1,24) ... in Pac-12 play, ranked fifth in assists/ game (4.00) ... for the season, averaged 8.0 points, 4.8 rebounds, 3.9 assists and 1.2 steals per game ... shot .502% from the floor and .364% from the 3-point line ... scored a career-high 17 points against Houston in the Sweet 16 of the NCAA Tournament (3/24/22) ... had one double-double with 13 points and 11 rebounds against Washington (1/3/22) and nearly had a triple-double in the game by dishing out eight assists ... grabbed a career-high 12 rebounds at Washington State (2/10/22) while adding five assists and two steals ... had a career-high five steals on two occasions

during the season, vs. Wyoming (12/8/21) and vs. TCU (3/20/22) ... over the final six games of the season – three in the Pac-12 Tournament and three in the NCAA Tournament - shot 9 of 15 (.600) from the 3-point line ... in a victory over UCLA (2/3/22), tallied 10 points, nine rebounds and seven assists ... plaving 42 minutes against TCU (3/20/22) in the second round of the NCAA Tournament, had five points, five assists, five steals and four rebounds ... named to the Pac-12 All Defensive Team and Honorable Mention All-Pac-12 ... 2020-21: Appeared in all 26 games making 14 starts ... averaged 4.6 points, 3.2 rebounds and 1.5 assists ... shot .326% from the 3-point line ... added 10 blocked shots and 19 steals ... scored in double figures three times.

PERSONAL: Born July 12, 2002 in Tempe, Arizona ... full name is Dalen (DAY-lun) Lee Terry ... parents are Al Terry and Fenise Yancy ... has a younger brother, Tre, and sister, Jaiah ... while at Arizona majored in Sports & Society.

CAREER COLLEGE STATISTICS:

YEAR TEAM	G	MIN	FG	FGA	PCT	3FG	3FGA	PCT	FT	FTA	PCT	OFF	DEF	TOT	A	PF	DQ	STL	TO	BLK	PTS	RPG	APG	PPG
20-21 AZ	26	540	39	94	.415	14	43	.326	27	44	.614	20	63	83	38	61	0	19	31	10	119	3.2	1.5	4.6
21-22 AZ	37	1029	115	229	.502	28	77	.364	39	53	.736	43	136	179	145	84	1	46	51	12	297	4.8	3.9	8.0
TOTALS	63	1569	154	323	.477	42	120	.350	66	97	.680	63	199	262	183	145	1	65	82	22	416	4.2	2.9	6.6



34 JUSTIN LEWIS

POSITION: FORWARD

HT., WT.: 6-7, 245 YEARS PRO: R

COLLEGE: MARQUETTE

BIRTH DATE: 04/12/2002

BIRTHPLACE: BALTIMORE, MD.

HIGHLIGHTS:

- •All-BIG EAST First Team player in 2021-22
- •2021-22 BIG EAST Most Improved Player
- •Two-time 2021-22 BIG EAST Player of the Week (January 24, 2022, March 7, 2022)

CAREER TRANSACTIONS: Signed to a two-way contract by the Chicago Bulls after going undrafted during the 2022 NBA Draft (07/07/2022).


COLLEGE CAREER: Played two seasons at Marquette University, appearing in 53 games (33 starts), averaging 13.2 ppg, 6.9 rpg, 1.3 apg over 27.4 mpg ... shot .434 from the floor, .328 from three and .704 from the free throw line ... 2021-22: Recorded a team-best five double-doubles ... opened last season with double-double (17 points, 11 rebounds) vs. Southern Illinois-Edwardsville ... Posted back-to-back double-doubles for first time in career with identical performance against New Hampshire (Nov. 12) ... named BIG EAST Player of the Week (Jan. 24) for first time in career ... also named Naismith Men's Player of the Week (Jan. 24) ... recorded a personal-best 33 points on 11-of-19 shooting to lead Marquette to victory at Seton Hall (Jan. 26) ... named to BIG EAST Honor Roll (Jan. 31) ... tabbed BIG EAST Player of the Week for a second time (March 7) ... named to ALL-BIG EAST First Team (Mar. 6) ... also named BIG EAST Most Improved Player (Mar. 7) ... led Marquette and the BIG EAST in scoring (18.2 ppg.) in conference games ... averaged 16.8 ppg,

7.9 rpg, 1.7 apg over 32.2 mpg ... shot .440 from the floor , 349 from three and .761 from the free throw line. 2020-21: Scored 10 points in collegiate debut vs. UAPB (Nov. 25) ... named BIG EAST Freshman of the Week (Dec. 7) ... chipped in 11 points and nine rebounds in win at nationally ranked Creighton (Dec. 14) ... scored 8-of-10 points in second half at Georgetown (Jan. 2) and added seven rebounds ... chipped in 11 points, six rebounds and three blocked shots in 22 minutes against Providence (Jan. 12) ... shot 4-of-6 from the floor and finished with 13 points and seven rebounds at St. John's (Jan. 16) ... chipped in 12 points and eight rebounds in 35 minutes of action at Providence (Jan. 27) ... returned to the court at UConn (Feb. 27) after missing majority of previous seven games with ankle injury, and scored 14 points off the bench against the Huskies ... made first start of season at DePaul (March 2).

PERSONAL: Born April 12, 2002 in Baltimore, Maryland ... son of Chantia Richardson and Keith Lewis ... one of six siblings (Kennedy Carpenter, Ryan Lewis, James Taylor, Shynard Lewis, Keshawn Lewis) ... majored in communications while attending Marquette.

CAREER COLLEGE STATISTICS:

YEAR TEAM	G	MIN	FG	FGA	PCT	3FG	3FGA	PCT	FT	FTA	PCT	OFF	DEF	TOT	A	PF	DQ	STL	TO	BLK	PTS	RPG	APG	PPG
20-21 MU	21	440	63	151	.417	7	32	.219	30	52	.577	42	71	113	16	40	0	8	29	14	163	5.4	0.8	7.8
21-22 MU	32	1031	195	443	.440	58	166	.349	89	117	.761	37	217	254	54	69	0	35	62	20	537	7.9	1.7	16.8
TOTALS	53	1471	258	594	.434	65	198	.328	119	169	.704	79	288	367	70	109	0	43	91	34	700	6.9	1.3	13.2



44 PATRICK WILLIAMS

POSITION: FORWARD

HT., WT.: 6-7, 227 YEARS PRO: 2

COLLEGE: FLORIDA STATE

BIRTH DATE: 08/26/2001

BIRTHPLACE: CHARLOTTE, N.C.

HIGHLIGHTS:

- Named to the All-Rookie Second Team in 2021
- •Named 2019-20 ACC Sixth Man of the Year
- •Named to the 2019-20 All-ACC Freshman Team.

2021-22 (CHICAGO): Appeared in 17 games (9 starts) and averaged 9.0 ppg, 4.1 rpg and 0.9 apg in 24.8 mpg ... shot .529 from the field, .517 from three and .732 from the free throw line ... set a number of careerhighs by playing 41:01, recording 35 points, shooting 10-21 from the field. including 3-4 from the arc and 12-14 from the free throw line at MIN (4/10) ... recorded 18 points, along with 7 FGs, 2 3FGs, 4 3FGA vs. MIL (4/5) in his first start since October ... posted 12 points and blocked two shots vs. MIA (4/2) ... played a season-high 36:49 minutes, shooting a perfect 4-4 (2-2 from arc) while grabbing a season-best 12 rebounds and scoring a season-high 10 points for his first double-double of the year (4th career) vs. LAC (3/31) ... grabbed seven rebounds at WAS (3/29) ... returned to the floor after missing 65 games recovering from early-season surgery for torn ligaments in his left wrist vs. TOR (3/21); played 18:52 off the bench and recorded 7 points, 2 rebounds and 1 steal ... sustained torn ligaments in his left wrist vs. NYK (10/28) ... scored season-high 9 points vs. DET (10/23) ... 2022 PLAYOFFS: Played and started in all five games of Chicago's first round series against Milwaukee, averaging 11.8 ppg, 5.4 rpg, 0.8 apg and 1.0 spg in 30.6 mpg.

CAREER: Appeared in 88 games (80 starts) and averaged 9.2 ppg, 4.5 rpg and 1.3 apg in 27.3 mpg ... shot .490 from the field, .413 from three and

.729 from the free throw line ... in the postseason has played in 5 games (5 starts) and averaged 11.8 ppg, 5.4 rpg, 0.8 apg and 1.0 spg in 30.6 mpg.

2020-21 (CHICAGO): Appeared in 71 games (all starts) and averaged 9.2 ppg (T-12th in NBA among rookies), 4.6 rpg (T-10, rookies) and 1.4 apg in 27.9 mpg (6th, rookies) ... shot .483 from the field (6th, rookies), .391 from three (6th, rookies) and .728 from the free throw line ... posted a career-high 24 points, and matched season-bests in FGs (9), FGAs (14), 3FGMs (3) and 3FGA (4) vs. BKN (5/15) ... notched his 3rd career double-double with 10 points and a new career-best 14 rebounds vs. SAS (3/17) ... notched his first career double-double with 16 points and 10 rebounds vs. ORL (2/6) ... played a career-high 35:59 vs. OKC (1/15) ... recorded eight rebounds and a career-high-tying four steals vs. LAL (1/8) ... notched his first back-to-back games of double-digit scoring on 12/29 at WAS, 12 points and 12/31 at WAS, 10 points ... repeated that feat with 17 points vs. LAC (1/10) and 14 points vs. OKC (1/15) ... he recorded 16 points on Opening Night vs. ATL (12/23) ... started from Day One ... led the team in scoring twice and rebounds 8 times ... posted 32 games with double-digit scoring and 3 with 20+ points ... missed one game with a right hip contusion.

CAREER TRANSACTIONS: Selected in the first round (4th overall) by the Chicago Bulls in the 2020 NBA Draft (11/18/20).

COLLEGE CAREER: Played in 29 games (O starts) for Florida State and averaged 9.2 ppg, 4.0 rpg, 1.0 apg, 1.00 spg and team-leading 1.03 bpg in 22.5 mpg ... shot .459 from the field, .320 from three and a team-high .838 from the free-throw line ... helped the Seminoles earn their first ACC regular-season championship in program history ... scored his conference-game-high 17 points vs. Syracuse (2/15) ... grabbed career-high 9 rebounds vs. North Carolina (2/3) ... blocked career-high 4 shots in 17 minutes at Mimai (1/18) ... posted career-high 18 points vs. Western

Carolina (11/15) ... named 2019-20 ACC Sixth Man of the Year ... selected to the 2019-20 AII-ACC Freshman Team and earned a spot on the 2019-20 ACC Academic Honor Roll.

PERSONAL: Named as the Player of the Year in Mecklenburg Country by the Charlotte Observer in 2019 ... son of Janie and Eddie Williams ... has one older brother, Kobie ... both of his parents played basketball at Johnson C. Smith University ... his mother owns a flower shop in Charlotte ... one of his first after school jobs was delivering flowers for his mom's shop ... as a high school senior at West Charlotte, averaged 22.1 ppg, 9.0 rpg and 2.8 bpg.

CAREER REGULAR SEASON STATISTICS:

YI	AR	TEAM	G	MIN	FG	FGA	PCT	3FG	3FGA	PCT	FT	FTA	PCT	OFF	DEF	TOT	A	PF	DQ	STL	TO	BLK	PTS	RPG	APG	PPG
20)-21	CHI	71	1983	255	528	.483	54	138	.391	91	125	.728	66	261	327	99	126	0	64	98	46	655	4.6	1.4	9.2
21	-22	CHI	17	422	54	102	.529	15	29	.517	30	41	.732	17	52	69	15	28	0	9	16	9	153	4.1	0.9	9.0
TO	ITAL	S	88	2405	309	630	.490	69	167	.413	121	166	.729	83	313	396	114	154	0	73	73	55	808	4.5	1.3	9.2

CAREER POSTSEASON STATISTICS:

YEAR TEAM	G	MIN	FG	FGA	PCT	3FG	3FGA	PCT	FT	FTA	PCT	OFF	DEF	TOT	A	PF	DQ	STL	TO	BLK	PTS	RPG	APG	PPG
21-22 CHI	5	153	22	47	.468	7	21	.333	8	11	.727	6	21	27	4	15	0	5	7	3	59	5.4	0.8	11.8

2021-2022	CAREER	PLAYOFFS
35 at Minnesota (4/10/22)	35 at Minnesota (4/10/22)	23 at Milwaukee (4/27/22)
41 at Minnesota (4/10/22)	41 at Minnesota (4/10/22)	35 at Milwaukee (4/27/22)
10 at Minnesota (4/10/22)	10 at Minnesota (4/10/22)	9 at Milwaukee (4/27/22)
21 at Minnesota (4/10/22)	21 at Minnesota (4/10/22)	13 two times
3 three times	3 three times	4 at Milwaukee (4/27/22)
4 two times	5 at L.A. Clippers (1/10/21)	7 at Milwaukee (4/27/22)
12 at Minnesota (4/10/22)	12 at Minnesota (4/10/22)	3 two times
14 at Minnesota (4/10/22)	14 at Minnesota (4/10/22)	4 at Milwaukee (4/17/22)
4 at Milwaukee (4/5/22)	4 four times	3 vs. Milwaukee (4/24/22)
9 vs. L.A. Clippers (3/31/22)	10 two times	8 at Milwaukee (4/20/22)
12 vs. L.A. Clippers (3/31/22)	14 vs. San Antonio (3/17/21)	10 vs. Milwaukee (4/24/22)
4 at Minnesota (4/10/22)	4 five times	3 at Milwaukee (4/20/22)
1 ten times	4 two times	2 two times
2 three times	3 two times	1 three times
	35 at Minnesota (4/10/22) 41 at Minnesota (4/10/22) 10 at Minnesota (4/10/22) 21 at Minnesota (4/10/22) 3 three times 4 two times 12 at Minnesota (4/10/22) 14 at Minnesota (4/10/22) 14 at Minnesota (4/10/22) 9 vs. L.A. Clippers (3/31/22) 12 vs. L.A. Clippers (3/31/22) 14 at Minnesota (4/10/22) 14 at Minnesota (4/10/22) 11 en times	35 at Minnesota (4/10/22) 41 at Minnesota (4/10/22) 42 at Minnesota (4/10/22) 43 three times 41 wo times 5 at L.A. Clippers (1/10/21) 42 at Minnesota (4/10/22) 43 at Minnesota (4/10/22) 44 at Minnesota (4/10/22) 44 at Minnesota (4/10/22) 45 ws. L.A. Clippers (3/31/22) 47 ws. L.A. Clippers (3/31/22) 48 ws. L.A. Clippers (3/31/22) 49 ws. L.A. Clippers (3/31/22) 40 ws. L.A. Clippers (3/31/22) 41 ws. San Antonio (3/17/21) 42 de Minnesota (4/10/22) 43 ws. San Antonio (3/17/21) 44 de Minnesota (4/10/22) 45 ws. Unimes 41 wo fimes

2022/23 CHICAGO BULLS PRESEASON ROSTER

NO.	PLAYER	POS	HGT^	WGT	BORN	PRIOR TO NBA/HOME COUNTRY	NBA EXP
0	Coby White	G	6-4	195	02/16/00	North Carolina/USA	3
2	Lonzo Ball	G	6-6	190	10/27/97	UCLA/USA	5
3	Andre Drummond	C	6-10	279	08/10/93	UCONN/USA	10
5	Derrick Jones Jr.	F	6-6	210	02/15/97	UNLV/USA	6
6	Alex Caruso	G	6-5	186	02/28/94	Texas A&M/USA	5
7	Goran Dragić	G	6-3	190	05/06/86	Union Olimpija /Slovenia	14
8	Zach LaVine	G	6-5	200	03/10/95	UCLA/USA	8
9	Nikola Vučević	C	6-11	260	10/24/90	USC/Montenegro	11
11	DeMar DeRozan	G/F	6-6	220	08/07/89	USC/USA	13
12	Ayo Dosunmu	G	6-4	200	01/17/00	Illinois/USA	1
13	Tony Bradley	C	6-10	248	01/08/98	North Carolina/USA	5
19	Marko Simonović	C	7-0	220	10/15/99	KK Mega Basket/Montenegro	1
21	Malcom Hill	G/F	6-6	220	10/26/95	Illinois/USA	1
22	Carlik Jones	G	6-1	185	12/23/97	Louisville/USA	1
24	Javonte Green	G	6-5	205	07/23/93	Radford/USA	3
25	Dalen Terry	G	6-7	195	07/12/02	Arizona/USA	R
34	Justin Lewis*	F	6-7	245	04/12/02	Marquette/USA	R
37	Kostas Antetokounmpo	F	6-10	200	11/20/97	Dayton/Greece	3
44	Patrick Williams	F	6-7	215	08/26/01	Florida State/USA	2

^{*}Two-Way Player ^ No Shoes

HEAD COACH:	Billy Donovan
ASSISTANT COACHES: Maurice Cheeks, Ch	hris Fleming, Josh Longstaff, John Bryant, Damian Cotter, Billy Schmidt
PLAYER DEVELOPMENT COORDINATORS:	Ty Abbott, Brad Burgess, Amadou Mbodji, Jordan Ash, Logan Power
VIDEO COORDINATORS:	Billy Donovan III, Isiah Price, Alex Reilly
DIRECTOR OF PERFORMANCE HEALTH:	Chip Schaefer
HEAD ATHLETIC TRAINER:	Todd Campbell
ASSISTANT ATHLETIC TRAINER:	Arnold Lee
HEAD STRENGTH & CONDITIONING COACH:	Geoffrey Puls
ASSISTANT STRENGTH & CONDITIONING COA	CH: Matthew Comer
PHYSICAL THERAPIST	Mike Orr
HEAD EQUIPMENT MANAGER & TRAVEL COOR	DINATOR: Steve Pankow
ASSISTANT EQUIPMENT MANAGER:	Daniel Langston

2022/23 CHICAGO BULLS TELEVISION PRESEASON ROSTER



COBY WHITE

Position: Guard
Height: 6-4
Weight: 195



2 LONZO BALL Position: Guard Height: 6-6 Weight: 190



ANDRE DRUMMOND

Position: Center
Height: 6-10
Weight: 279



5 DERRICK JONES JR.

Position: Forward Height: 6-6
Weight: 210



6 ALEX CARUSO
Position: Guard
Height: 6-5
Weight: 186



7 GORAN DRAGIĆ

Position: Guard
Height: 6-3
Weight: 190



8 ZACH LAVINE

Position: Guard
Height: 6-5
Weight: 202



9 NIKOLA VUČEVIĆ Position: Center Height: 6-11 Weight: 260



71 DEMAR DEROZAN
Position: G/F
Height: 6-6
Weight: 220



12 AYO DOSUNMU Position: Guard Height: 6-4 Weight: 200



13 TONY BRADLEY
Position: Center
Height: 6-11
Weight: 248



19 MARKO SIMONOVIĆ
Position: Center
Height: 7-0
Weight: 220



21 MALCOLM HILL

Position: Guard/Forward Height: 6-6
Weight: 220



24 JAVONTE GREEN

Position: Guard
Height: 6-5
Weight: 205



25 DALEN TERRY

Position: Guard
Height: 6-7
Weight: 195



34 JUSTIN LEWIS

Position: Forward Height: 6-7
Weight: 245



37 KOSTAS ANTETOKOUNMPO
Position: Forward
Height: 6-10
Weight: 200



Position: Forward Height: 6-7
Weight: 227

CONTENTS

"Prepare to be Moved"





VOLKSWAGEN • BUICK • GMC

BBB

Torch Award Marketplace Ethics

Buick GMC

MBUICK St. Charles

630-584-6400

1421 E. Main St., St. Charles

GMC

Volkswagen Schaumburg

847-839-8101

1000 E. Golf Rd., Schaumburg myfoxvalleyvw.com



Volkswagen St. Charles

630-231-9900


4050 E. Main St., St. Charles foxvalleyvw.com







Fox Valley Auto Group.com





Overall: 1-L Home: 2-W Road: 1-L

CHICAGO VS. ATLANTA 2021-222 SERIES: 4 GAMES, 3-1

01110114					_0, 0 .			
DATE	SITE	BULLS	HAWKS	BULLS HI-SCORER	HAWKS HI-SCORER	BULLS HI-REBOUND	HAWKS HI-REBOUND	
12/27/21	ATL	130	118	DeRozan – 35	Reddish – 33	Vučević – 17	Capela – 16	
12/29/21	CHI	131	117	LaVine – 25	Young – 26	Vučević – 20	Capela – 15	
02/24/22	CHI	112	108	DeRozan – 37	Bogdanović – 27	Vučević – 10	Capela – 17	
03/03/22	ATL	124	130	DeRozan/LaVine - 22	Young - 39	Vučević – 11	Capela – 11	
TOTALS	4	497	473		•		,	
AVERAGE		124.3	118.3					

BULLS ALL-TIME VS. HAWKS: 135-117 (.536)

SEASON HOME ROAD NEUTRAL SEASON HOME ROAD NEUTRAL W-L W-L W-L W-L W-L W-L	SEASON HOME W-L	ROAD NEUTRAL W-L W-L
(St. Louis) 1966-67 1-3 1-2 1-0 1983-84 1-2 1-0 1983-84 1-2 1-0 1984-85 1-2 1-2 1-1 1985-86 1-2 1-3 1986-87 1-1 1986-87 1-1 1986-87 1-1 1986-87 1-1 1986-87 1-1 1986-87 1-1 1986-87 1-1 1986-87 1-1 1986-89 1-2 1-2 1970-71 3-0 1-1 1988-89 1-2 1-2 1970-71 3-0 1-1 1989-90 1-0 1990-91 3-0 1-1 1990-91 3-0 1-1 1990-91 3-0 1-1 1991-72 1-1 1991-73 1-1 1992-93 1-1 1-1 1994-95 1-1 1994-95 1-1 1996-97 1-1 1978-79 1-1 1978-79 1-1 1978-79 1-1 1980-81 1-1 1998-99 1-2 1-2 1-2 1-3 1-3 1-3 1-4 1-4 1-4 1-4 1-4	2001-02 0-2 2002-03 1-1 2003-04 1-1 2004-05 2-0 2005-06 1-0 2006-07 2-0 2007-08 2-0 2007-08 2-0 2009-10 1-1 2010-11 1-0 2011-12 2-0 2012-13 1-0 2013-14 2-0 2014-15 1-1 2015-16 0-2 2016/17 1-1 2018-19 0-2 2018-19 0-2 2019-20 2-0 2020-21 0-1	1-1 1-1 0-2 2-0 2-0 0-2 0-1 0-2 1-1 1-1 1-1 2-0 0-1 0-2 2-0 2-0 1-0 1-0

DIGGLJI	WIN	/WOR	rst los.	S:					LAST	T WIN	<i> /L03</i>	SS:							
Biggest Win (Worst Loss (A		DA 01/14 04/0	4/13 C	CATION hicago tlanta	SCORE 97-58 101-138		1 RGIN 39 37		Last W				1 TE 24/22 33/22	LOCA Chica Atlant	go	112	ORE -108 I-130		
Biggest Win (11/06		hicago	134-102)	32		LUOILL	100.		UU/I	JU/LL	MIIUIII	u	124	100		
Worst Loss (S	STL)	10/2	0/67 C	hicago	99-126		27												
2021-202				,			ILLS VS.												
PLAYER DeRozan	G-GS 4-4	MIN 149	FG-FGA 47-79	PCT .595	3FG-FGA 4-6	PCT .667	FT-FTA 16-21	PCT .762	OFF 3	DEF 19	TOT 22	AST 29	PF-DQ 12-1	STL 3	TO	BLK 1	PTS 114	AVG 28.5	H.
aVine	4-4	140	36-66	.545	16-30	.533	9-9	1.000	1	13	14	24	5-0	1	11	i	97	24.3	30
/ucevic	4-4	137	31-63	.492	5-17	.294	6-7	.857	10	48	58	15	9-0	5	7	7	73	18.3	24
Vhite	4-2	106	21-43	.488	10-25	.400	2-4	.500	0	8	8	19	14-0	2	4	1	54	13.5	1
osunmu	4-2	114	22-32	.688	4-7	.571	1-2	.500	2	6	8	10	13-0	2	7	7	49	12.3	1
reen	4-4	101	9-19	.474	2-7	.286	8-10	.800	2	12	14	4	10-0	3	1	3	28	7.0	1
homas	2-0	35	5-9	.556	4-6	.667	0-0	700	1	1	2	2	1-0	1	0	0	14	7.0	
hompson (TOT)	3-0	41 34	6-9	.667	0-0 0-0		7-10 7-10	.700	3	12	15 11	2	2-0 1-0	3	1	1 0	19 19	6.3 9.5	1
hompson (CHI) rown	2-0 4-0	34 74	6-7 9-15	.857 .600	0-0 5-10	.500	7-10 2-2	.700 1.000	3 1	8 9	10	2 7	3-0	2 5	0	0	25	6.3	1
ook	2-0	26	6-8	.000 .750	0-10	.000	2-2 0-0	1.000	3	4	7	0	3-0	0	0	0	12	6.0	11
ones	3-0	38	2-7	.286	0-4	.000	4-5	.800	Ö	6	6	1	3-0	Ö	0	2	8	2.7	1
otson	1-0	3	1-1	1.000	0-0		0-0		Õ	ñ	Õ	Ö	2-0	Õ	Û	Ō	2	2.0	
AcClung	1-0	3	1-1	1.000	0-0		0-0		Ö	Ö	Ö	Ö	0-0	Õ	1	Ö	2	2.0	2
BULLS IAWKS	4 4	960 960	196-350 169-362		50-112 52-128	.446 .406	55-70 83-107	.786 .776	26 42	134 118	160 160	113 94	76-1 64-0	24 18	48 37	22 14	497 473	124.3 118.3	13 130
									-		.00	••	0.70		٠.		4,0	11010	
2 <mark>021-202</mark> LAYER	2 SE G-GS	:ASUI MIN	I SEKIES FG-FGA	S (1-3) PCT	AILAN 3FG-FGA	I A HI PCT	AWKS VS FT-FTA	. CHI PCT	CAGU OFF	DEF	TOT	AST	PF-DO	STL	TO	BLK	PTS	AVG	Н
DUNG	<i>u-u</i> 3 <i>∆-</i> 4	148	32-81	.395	10-27	.370	34-37	.919	UFF 	10	101	43	3-0	31L	16	DLN 	108	27.0	3
eddish	2-2	71	16-37	.432	9-16	.563	6-7	.857	1	4	5	2	4-0	2	8	3	47	23.5	3
ogdanovic	3-1	110	23-52	.442	13-31	.419	8-11	.727	3	10	13	8	7-0	1	2	4	67	22.3	2
allinari	2-2	64	14-28	.500	3-9	.333	6-8	.750	2	12	14	Ö	4-0	1	1	Ö	37	18.5	26
uerter	2-2	68	11-24	.458	3-11	.273	1-2	.500	1	4	5	3	8-0	1	0	1	26	13.0	1
apela	4-4	118	23-38	.605	0-0		6-8	.750	19	40	59	9	9-0	0	1	3	52	13.0	18
liver	1-0	18	6-6	1.000	0-0		1-2	.500	2	2	4	1	1-0	0	0	1	13	13.0	1
unter	2-2	49	7-17	.412	2-6	.333	4-6	.667	2	2	4	2	4-0	1	1	0	20	10.0	1
ieng	2-0 2-0	36 44	7-11 5-8	.636 .625	4-7 3-5	.571 .600	0-0 4-4	1 000	3 2	4	7 6	5	3-0 7-0	1	1 0	1	18 17	9.0 8.5	1
M. Hill wundu	2-U 1-0	44 16	5-8 2-3	.625 .667	ა-ი 1-1	.600 1.000	4-4 3-4	1.000 .750	0	2	2	1 0	7-U 1-0	4	0	0	8	8.0	1
vanau konawu	1-0	19	3-3	1.000	0-0	1.000	2-4	.500	3	1	4	5	3-0	1	1	0	8	8.0	
rown (TOT)	3-2	68	7-20	.350	3-9	.333	5-6	.833	1	12	13	3	5-0	2	i	0	22	7.3	1
rown (ATL)	2-2	62	6-19	.316	3-9	.333	5-6	.833	1	11	12	3	5-0	2	0	Ō	20	10.0	1
ays	2-1	48	6-11	.545	1-4	.250	0-0		0	4	4	5	1-0	0	1	0	13	6.5	
right .	2-0	31	3-6	.500	0-1	.000	2-2	1.000	2	2	4	2	0-0	1	1	0	8	4.0	
nox II (TOT)	2-0	10	2-2	1.000	1-1	1.000	0-0		0	0	0	0	2-0	0	0	0	5	2.5	
nox II (ATL)	1-0	6	1-1	1.000	0-0		0-0		0	0	0	0	1-0	0	0	0	2	2.0	
illiams	2-0	23	2-10	.200	0-1	.000	1-2	.500	0 0	2	2	1 2	1-0	1 0	1	0	5	2.5	
ephenson arber	2-0 2-0	17 11	2-3 0-4	.667 .000	0-0 0-0		0-0 0-4	.000	1	2	3	2	1-0 1-0	0	1 0	0	4 0	2.0 0.0	
AWKS	4	960	169-362	.467	52-128	.406	83-107	.776	42	118	160	94	64-0	18	37	14	473	118.3	13
JLLS	4	960	196-350	.560	50-112	.446	55-70	.786	26	134	160	113	76-1	24	48	22	497	124.3	13
ULLS VS.	HA	WKS I	N OVER	TIME:															
TE		LOCA		_		W-L	1		DATE			LOCAT				ORE	W	-	
06/69		Chica	igo	13	37-142	L			12/20/8	4 (20T)		New (Orleans		13	2-129		W	
3/19/71		Atlant	ta	11	1-112	L			11/18/88			Chica	go		115	i-112		W	
/07/72		Chica	igo	8	9-94	L			12/16/08			Atlant	a		10	6-104		W	
		Chica	-	12	20-115	W			12/09/0			Chica	go		10	1-98		W	
/18/74			-			W			03/01/19			Atlant				R-161		W	
		Atlant	lä	9	7-90	VV			00/01/16	(401)			а		10	0-101		VV	
/21/75				-	7-90 16-103	W				(401)			_		10	0-101			700
1/18/74 1/21/75 1/31/78 2/26/82		Chica Atlant	igo	10					TOTAL	(401)		13 GA	_		10	0-101		'' 10-3 (.7	769)



Overall: 2-L Home: 1-L Road: 1-L

CHICAGO VS. BOSTON 2021-22 SERIES: 3 GAMES. 1-2

DATE	SITE	BULLS	CELTICS	BULLS HI-SCORER	CELTICS HI-SCORER	BULLS HI-REBOUND	CELTICS HI-REBOUND	Т
11/01/21	BOS	128	114	DeRozan – 37	Brown – 28	Vučević – 10	Horford – 10	
01/15/22	BOS	112	114	Vučević – 27	Tatum – 23	DeRozan – 8	Williams - 13	
04/06/22	CHI	94	117	DeRozan – 16	Brown – 25	Vučević – 7	Horford/Tatum – 10	
TOTALS Average	3	334 111.3	345 115					

BULLS ALL-TIME VS. CELTICS: 107-129 (.453)

DULLJ	NLL III	IIL VJ. C	LLIIUJ. I	123 (.73	"			1			
SEASON	HOME W-L	ROAD W-L	NEUTRAL W-L	SEASON	HOME W-L	ROAD W-L	NEUTRAL W-L	SEASON	HOME W-L	ROAD W-L	NEUTRAL W-L
1966-67	1-3	0-2	0-3	1984-85	1-2	1-1	0-1	2002-03	1-1	1-1	
1967-68	2-2	0-3		1985-86	1-2	0-3		2003-04	1-1	1-0	
1968-69	1-2	0-2	1-0	1986-87	0-3	0-3		2004-05	1-1	1-1	
1969-70	3-0	0-2	0-1	1987-88	2-1	1-2		2005-06	2-0	2-0	
1970-71	1-2	0-2		1988-89	2-0	1-1		2006-07	2-0	1-0	
1971-72	1-1	1-2		1989-90	1-1	1-1		2007-08	0-2	0-2	
1972-73	0-2	1-1		1990-91	1-1	1-1		2008-09	1-0	0-2	
1973-74	2-0	0-2		1991-92	2-0	1-1		2009-10	1-1	1-1	
1974-75	0-2	1-1		1992-93	2-0	1-1		2010-11	2-0	0-2	
1975-76	1-1	1-1		1993-94	0-2	2-0		2011-12	2-0	1-1	
1976-77	2-0	0-1	0-1	1994-95	2-0	2-0		2012-13	1-1	1-1	
1977-78	2-0	1-1		1995-96	2-0	1-0		2013-14	2-0	1-0	
1978-79	1-0	1-1		1996-97	2-0	2-0		2014-15	1-1	2-0	
1979-80	0-1	0-1		1997-98	2-0	1-1		2015-16	1-0	0-2	
1980-81	1-2	0-3		1998-99	0-1	1-1		2016-17	2-0	0-2	
1981-82	1-2	1-2		1999-00	2-0	0-2		2017-18	1-1	0-2	
1982-83	1-1	1-2		2000-01	0-1	1-1		2018-19	1-1	0-1	
1983-84	0-3	0-2		2001-02	2-0	0-2		2019-20	0-1	0-1	
								2020-21	1-1	1-0	
								2021-22	0-1	1-1	
								TOTALS	67-51	39-72	1-6

,,,,,,		T LOSS		ccont	MAG	ncini —		LAST		/LUC		TE.	1000	ION	cc	ODE		
		92 Ch		SCORE 119-85		4						21		n	128			
	12/08/	118 UN	icago	//-133	b	b		rasi ros	SS.		U4/UI	6/22	unica	go	94	-11/		
2 SE	ASON	SERIES	S (1-2)	CHICAL	GO BU	LLS VS.	BOS	TON										
G-GS	MIN	FG-FGA	PCT	3FG-FGA	PCT	FT-FTA	PCT	OFF	DEF	TOT	AST						AVG	
								1										
2-2	66	11-29	.379	1-13	.077	10-10	1.000	0	5	5	11	5-0	1	3	- 1	33	16.5	
2-1	65	10-22	.455	7-13	.538	2-2	1.000	0	6	6	7	8-0	2	1	- 1	29	14.5	
3-2	84	18-20	.900	6-6	1.000	0-0		2	8	10	15	5-0	1	5	0	42	14.0	
1-1	32	4-10	.400	4-6	.667	0-0		0	6	6	4	2-0	1	3	0	12	12.0	
1-0	21	4-5	.800	0-0		2-3	.667	2	4	6	1	2-0	0	1	0	10	10.0	
1-0	21	4-5	.800	0-0		2-3	.667	2	4	6	1	2-0	0	1	0	10	10.0	
					333				3									
							.000											
							EUU											
							.000				-							
							000											
							.UUU											
2-0	21	1-6	.167	1-4	.250	2-3	.667	0	1	1	1	2-0	0	0	0	5	2.5	
3	720	128-253	.506	32-83	.386	46-56	.821	24	98	122	80	60-0	17	41	15	334	111.3	1
3	720	129-274	.471	41-96	.427	46-61	.754	38	92	130	76	48-1	27	33	13	345	115.0	
2 SE	ASON	SERIES	(2-1)	BOSTO	N CEL	TICS VS	. CHI	CAGO										
G-GS	MIN	FG-FGA	PCT	3FG-FGA	PCT	FT-FTA	PCT	OFF	DEF	TOT	AST	-					AVG	
3-3				7-13							6			4				
1-1		6-12		1-4														
1-1	30	6-12	.500	1-4								6-1	0	1			15.0	
2-1	57	9-19	.474	3-5	.600	8-10	.800	2	7		13	2-0	3	1	0		14.5	
2-2	59	8-18	.444	6-11	.545	3-5	.600	0	3	3	6	5-0	5	3	- 1	25	12.5	
2-1	56	8-17	.471	3-7	.429	5-8	.625	0	5	5	12	6-0	0	2	0	24	12.0	
1-0	23	4-8	.500	1-2	.500	1-4	.250	0	1	1	3	1-0	0	1	0	10	10.0	
2-0	54	8-16	.500	4-9	.444	0-0		3	0	3	3	3-0	1	1	- 1	20	10.0	
2-2	59	8-14	.571	0-0		4-4	1.000	8	10	18	7	4-0	n	4	2	20	10.0	
					333													
					500		1.000											
									-									
							1.000											
							1.000											
1-0	3	0-0		0-0		0-0		0	0	0	0	0-0	0	0	0	0	0.0	
1-0	3	0-0		0-0		0-0		0	0	0	0	0-0	0	0	0	0	0.0	
1-0	5	0-1	.000	0-1	.000	0-0		0	1	1	1	0-0	0	0	0	0	0.0	
1-0	1	0-0		0-0		0-0		0	0	0	0	0-0	0	0	0	0	0.0	
1-0	6	0-0		0-0		0-0		0	1	1	2	1-0	1	0	- 1	0	0.0	
1-0	6	0-0		0-0		0-0		0	1	1	2	1-0	1	0	1	0	0.0	
I-U				41-96	.427	46-61	.754	38	92	130	76	48-1	27	33	13	345	115.0	
	G-GS 3-3 3-3 3-2-2 2-1 3-2 1-1-0 1-0 1-0 1-0 1-0 1-1 1-1 2-0 2-0 3 3 3 3-3 3-3 3-3 3-3 1-1 1-2-1 2-0 2-0 1-0 3-0 1-1 1-0 1-0 1-0 1-0 1-0 1-0 1-0 1-0 1	2 SEA SON 645 MIN 33 95 22 665 32 84 11 32 10 21	Section Sect	Chicago	1985	Section Sect	Section Color Co	Section Chicago Chic	Chicago	Chicago		1985 34 Last Win: Last Loss: 04/0	Capacity Chicago Tip-85 34 Last Win: Last Loss: Chicago Tip-85 Tip-8	Control Cont	California Cal	C3	C3/III S2	C3/IIV32



Overall: 1-L Home: 1-L Road: 1-W

CHICAGO VS. BROOKLYN 2021-22 SERIES: 3 GAMES. 2-1

DATE	SITE	BULLS	NETS	BULLS HI-SCORER	NETS HI-SCORER	BULLS HI-REBOUND	NETS HI-REBOUND
11/08/21	CHI	118	95	DeRozan – 28	Durant – 38	Vučević – 13	Durant – 11
12/04/21	BKN	111	107	LaVine – 31	Durant – 28	Ball – 10	Brown – 12
01/12/22	CHI	112	138	LaVine – 22	Durant – 27	Ball – 7	Harden/Sharpe – 7
TOTALS	3	341	340				
AVERAGE		113.7	113.3				

BULLS ALL-TIME VS. NETS: 96-83 (.536)

SEASON	HOME W-L	ROAD W-L	NEUTRAL W-L	SEASON	HOME W-L	ROAD W-L	NEUTRAL W-L	SEASON	HOME W-L	ROAD W-L	NEUTRAL W-L	
(New York)				1991-92	2-0	2-0		2009-10	1-1	0-1		
1976-77	2-0	0-1		1992-93	2-0	2-0		2010-11	2-0	1-1		
				1993-94	2-0	1-1		2011-12	1-1	1-0		
(New Jersey)			1994-95	1-1	1-1						
1977-78	1-0	0-2		1995-96	1-0	2-0		(Brooklyn)				
1978-79	1-1	1-1		1996-97	2-0	1-1		2012-13	2-0	1-1		
1979-80	1-0	0-1		1997-98	2-0	2-0		2013-14	1-0	1-1		
1980-81	2-1	1-1		1998-99	2-0	0-1		2014-15	1-1	2-0		
1981-82	1-2	1-2		1999-00	2-0	0-1		2015-16	1-1	1-0		
1982-83	2-1	0-3		2000-01	1-1	1-1		2016-17	2-0	1-1		
1983-84	1-2	1-2		2001-02	0-2	0-2		2017-18	0-1	0-2		
1984-85	2-1	0-3		2002-03	2-0	0-2		2018-19	0-2	1-1		
1985-86	1-1	1-2		2003-04	0-1	0-2		2019-20	0-1	0-2		
1986-87	3-0	0-2		2004-05	0-2	0-2		2020-21	1-1	0-1		
1987-88	3-0	2-1		2005-06	2-0	0-1		2021-22	1-1	1-0		
1988-89	2-0	0-2		2006-07	1-1	0-2		TOTALS	64-27	32-56		
1989-90	2-0	1-1		2007-08	1-0	0-2						
1990-91	2-0	1-1		2008-09	2-0	1-1						

BIGGES	T WIN	/WNR	22 <i>0</i> 172						LAST	WIN	// n 9	25.							
Biggest Win		DAT 01/04	E LOC	ATION icago	SCORE 140-96		RGIN 14		Last Wir		,	DA 12/04		LOCAT Brookl		SC	ORE		
Worst Loss		02/23		w Jersey	86-119		13		Last Los	_		01/12		Chicag		112-			
Biggest Win Worst Loss		04/12 04/07		icago icago	112-73 96-124		19 28												
2021-20 PLAYER	D22 SL G-GS	ASON MIN	I SERIES FG-FGA	(2-1) PCT	CHICA 3FG-FGA	GO BU PCT	ILLS VS. FT-FTA	BRO	OKLYN OFF	DEF	TOT	AST	PF-DO	STL	TO	BLK	PTS	AVG	HI
LaVine	3-3	104	27-50	.540	4-17	.235	19-21	.905	1	13	14	H31	2-0	2	6	3	77	25.7	31
DeRozan	3-3	105	30-60	.500	2-6	.333	14-20	.700	3	11	14	7	7-0	2	7	0	76	25.3	29
White	1-0	25	6-10	.600	4-8	.500	0-0		Ō	2	2	Ö	3-0	2	1	Ō	16	16.0	16
Vucevic	3-3	99	15-40	.375	2-9	.222	4-4	1.000	5	18	23	10	3-0	2	2	4	36	12.0	14
Green	1-1	29	5-11	.455	1-3	.333	0-0		2	5	7	2	3-0	3	1	0	11	11.0	11
Dosunmu	3-0	66	12-19	.632	1-7	.143	6-11	.545	4	7	11	1	6-0	0	4	3	31	10.3	15
Ball	3-3	102	10-28	.357	7-18	.389	1-2	.500	5	16	21	17	5-0	3	4	4	28	9.3	11
Caruso	2-1	32	3-8	.375	3-7	.429	2-2	1.000	1	4	5	2	1-0	3	2	0	11	5.5	6
Brown	3-0	31	5-8	.625	2-4	.500	3-4	.750	0	10	10	4	5-0	0	1	0	15	5.0	8
Jones	3-1	50	4-9	.444	3-6	.500	4-4	1.000	1	5	6	1	6-0	0	2	4	15	5.0	8
McKinnie	1-0	20	2-10	.200	1-5	.200	0-0		4	1	5	0	5-0	0	3	0	5	5.0	5
Simonovic	1-0	3	1-2	.500	0-0		2-2	1.000	0	0	0	0	0-0	0	0	0	4	4.0	4
Thomas	2-0	9	2-4	.500	0-2	.000	4-6	.667	0	1	1	0	0-0	0	1	0	8	4.0	8
Bradley	3-0	36	3-6	.500	0-0		2-2	1.000	5	11	16	1	3-0	0	0	3	8	2.7	4
Dotson	1-0	4	0-0		0-0		0-0		0	1	1	3	0-0	0	0	0	0	0.0	0
A. Johnson	2-0	7	0-0		0-0		0-0		1	1	2	0	0-0	0	1	0	0	0.0	0
BULLS	3	720	125-265	.472	30-92	.326	61-78	.782	32	106	138	65	49-0		35	21	341	113.7	118
NETS	3	720	129-284	.454	36-90	.400	46-56	.821	28	110	138	82	56-1	25	32	17	340	113.3	138
2021-2 (1/			NETS VS		CAGO										
PLAYER	G-GS	MIN	FG-FGA	PCT	3FG-FGA	PCT	FT-FTA	PCT	OFF	DEF	TOT	AST	PF-DQ	STL	TO	BLK	PTS	AVG	HI
Durant	3-3	103	32-60	.533	8-18	.444	21-22	.955	1	22	23	17	8-0	2	4	2	93	31.0	38
Aldridge	2-1	56	18-30	.600	1-3	.333	2-3	.667	3	11	14	0	2-0	2	1	2	39	19.5	20
Harden	3-3	107	15-45	.333	9-20	.450	14-15	.933	2	20	22	35	4-0	3	6	2	53	17.7	25
Mills	3-1 2-1	77 25	14-29	.483 .733	9-18 0-0	.500	1-2 0-0	.500	0	4 5	4 8	4 0	4-0 7-1	1	3	1	38 22	12.7 11.0	21 20
Sharpe	2-1 1-1	25 29	11-15 4-8	.500	u-u 1-4	.250	0-0 0-0		3 1	0	1	1	7-1 4-0	3	4	1	22 9	9.0	20 9
Edwards Harris	1-1	34	3-7	.429	3-5	.600	0-0		1	4	5	2	4-u 3-0	ە 1	1	0	9	9.0	9
Irving	1-1	25	4-10	.423	1-3	.333	0-0		Ó	4	4	3	0-0	Ö	1	0	9	9.0	9
Millsap	2-0	22	6-13	.462	1-2	.500	0-0		6	3	9	2	3-0	0	n	2	13	6.5	13
Bembry	3-1	60	7-12	.583	2-3	.667	1-1	1.000	3	9	12	4	7-0	6	1	3	17	5.7	8
Griffin	2-1	41	4-10	.400	0-5	.000	3-8	.375	3	9	12	6	1-0	1	1	0	11	5.5	9
Thomas	3-0	45	4-15	.267	0-3	.000	2-2	1.000	Ö	6	6	4	0-0	2	i	Ö	10	3.3	8
Duke	1-0	7	1-4	.250	1-2	.500	0-0		Ö	2	2	i	1-0	Ō	Ö	Ö	3	3.0	3
Brown	3-1	64	3-20	.150	N-2	.000	0-1	.000	5	10	15	2	8-0	1	3	2	6	2.0	4
Carter	3-0	21	2-4	.500	0-1	.000	2-2	1.000	Ō	Ō	0	1	2-0	1	Ō	1	6	2.0	4
J. Johnson	1-0	5	1-2	.500	0-1	.000	0-0		0	1	1	0	2-0	0	1	0	2	2.0	2
	3	720	129-284	.454	36-90	.400	46-56	.821	28	110	138	82	56-1	25	32	17	340	113.3	138
					30-92	.326	61-78	.782	32	106	138	65	49-0		35	21	341	113.7	118
NETS BULLS	3	720	125-265	.412	30-32	.ULU	0170												
NETS Bulls	3				30-32	JOLO	01.70												
NETS	3		OVERTII			.020													
NETS BULLS BULLS I Date	3	TS IN LOCA	<i>OVERTIII</i>	W <i>E:</i> Scori	E W-I	.020													
NETS BULLS Bulls Date 02/11/81	3	TS IN LOCATION	OVERTIA T ion Jersey	VIE: SCORI 133-13	E W-I 5 L														
NETS BULLS BULLS I Date 02/11/81 12/16/81	3	TS IN LOCA New New	OVERTIA TION Jersey Jersey	ME: SCORI 133-13 98-97	E W-L 5 L W														
NETS BULLS Bulls Date 02/11/81	3	TS IN LOCA New New	OVERTIA T ion Jersey	VIE: SCORI 133-13	E W-I 5 L														

02/25/90

01/23/98

10/31/07

02/20/08

TOTALS

11/05/04 (20T)

04/09/10 (20T)

New Jersey

New Jersey

New Jersey

New Jersey

New Jersey

9 GAMES

Chicago

107-106

100-98

106-111

103-112

102-110

127-116

W

W

L

L

L

4-5 (.444)

#RunWithUs	/ @Chicagobulls	1	115
π II U II W I L II U 3	/ wonicayonuns	•	113



Overall: 1-L Home: 1-L Road: 4-W

CHICAGO VS. CHARLOTTE 2021-22 SERIES: 3 GAMES, 2-1

DATE 11/29/21 02/09/22 04/08/22	SITE CHI CHA CHI	BULLS 133 121 117	HORNETS 119 109 133	BULLS HI-SCORER Vučević – 30 DeRozan – 36 LaVine – 23	HORNETS HI-SCORER Rozier – 31 Ball – 33 Ball – 24	BULLS HI-REBOUND Vučević - 14 Vučević - 16 Vučević/Brown Jr 5	HORNETS HI-REBOUND Bridges – 8 Plumlee – 11 Harrell – 6	
TOTALS	3	371 123 7	361 120 3					

BULLS ALL-TIME VS. HORNETS: 76-45 (.628)

SEASON	HOME W-L	ROAD W-L	NEUTRAL W-L	SEASON	HOME W-L	ROAD W-L	NEUTRAL W-L
1988-89	2-0	2-1		2006-07	2-0	0-1	
1989-90	1-0	1-0		2007-08	1-1	2-0	
1990-91	2-0	3-0		2008-09	1-0	0-2	
1991-92	2-0	2-0		2009-10	2-0	1-1	
1992-93	2-1	1-1		2010-11	1-1	1-1	
1993-94	2-0	2-1		2011-12	1-0	2-0	
1994-95	2-0	0-2		2012-13	1-1	1-0	
1995-96	1-1	2-0		2013-14	2-0	1-1	
1996-97	2-0	2-0		(Hornets)			
1997-98	2-0	1-1		2014-15	1-1	1-1	
1998-99	1-0	0-2		2015-16	1-1	0-2	
1999-00	0-2	0-2		2016-17	1-0	1-1	
2000-01	1-1	0-2		2017-18	2-0	1-1	
2001-02	0-2	0-2		2018-19	1-0	0-2	
(Bobcats)				2019-20	0-2	1-1	
2004-05	2-0	2-0		2020-21	1-0	2-0	
2005-06	1-1	1-1		2021-22	1-1	1-0	
				TOTALS	42-16	34-29	

BIGGEST WIN/WORST LOSS:

LAST WIN/LOSS:

	DATE	LOCATION	SCORE	MARGIN		DATE	LOCATION	SCORE
Biggest Win	12/23/06	Chicago	115-76	39	Last Win:	02/09/22	Charlotte	121-109
Worst Loss	03/24/99	Charlotte	81-110	29	Last Loss:	04/08/22	Chicago	117-133

2021-2022 SEASON SERIES (2-1) CHICAGO BULLS VS. CHARLOTTE

LULI LU	LL JL	וטטת	JEILL	144 1	, uiiiun	uo bu	LLU IU	UIINI	LUIII										
PLAYER	G-GS	MIN	FG-FGA	PCT	3FG-FGA	PCT	FT-FTA	PCT	OFF	DEF	TOT	AST	PF-DQ	STL	TO .	BLK	PTS	AVG	HI
DeRozan	3-3	102	32-52	.615	3-7	.429	14-19	.737	0	11	11	11	9-0	1	10	0	81	27.0	36
LaVine	3-3	106	27-51	.529	9-21	.429	12-14	.857	0	16	16	17	5-0	0	5	0	75	25.0	27
Vucevic	3-3	95	23-38	.605	6-7	.857	2-2	1.000	3	32	35	16	6-0	0	7	5	54	18.0	30
Ball	1-1	33	6-8	.750	4-5	.800	0-0		0	1	1	8	4-0	1	2	1	16	16.0	16
Williams	1-1	26	4-7	.571	2-2	1.000	5-6	.833	1	3	4	3	0-0	0	1	1	15	15.0	15
Caruso	1-0	25	5-7	.714	1-3	.333	3-6	.500	1	2	3	7	1-0	0	3	1	14	14.0	14
White	3-2	96	14-35	.400	10-23	.435	4-6	.667	0	7	7	7	8-0	1	2	1	42	14.0	19
Dosunmu	2-0	34	9-13	.692	1-3	.333	1-2	.500	0	3	3	3	4-0	2	2	0	20	10.0	16
Brown	2-0	47	5-11	.455	4-7	.571	0-0		2	7	9	8	1-0	5	0	0	14	7.0	8
Hill (TOT)	1-0	10	2-4	.500	2-3	.667	0-0		0	2	2	0	0-0	1	1	1	6	6.0	6
Hill (CHI)	1-0	10	2-4	.500	2-3	.667	0-0		0	2	2	0	0-0	1	1	1	6	6.0	6
Thompson (TO	OT) 3-0	47	7-12	.583	0-0		1-2	.500	12	4	16	0	8-0	1	6	2	15	5.0	7
Thompson (Cl	HI) 1-0	14	3-5	.600	0-0		1-1	1.000	4	0	4	0	1-0	0	0	0	7	7.0	7
Green	3-2	85	7-12	.583	0-4	.000	0-0		2	9	11	6	4-0	3	0	1	14	4.7	6
Jones	2-0	33	4-7	.571	0-1	.000	0-0		2	3	5	1	2-0	0	1	0	8	4.0	4
Thomas	1-0	4	1-1	1.000	1-1	1.000	0-0		0	0	0	0	1-0	0	0	0	3	3.0	3
Bradley	1-0	10	1-2	.500	0-0		0-2	.000	1	0	1	0	2-0	0	0	0	2	2.0	2
BULLS Bobcats	3	720 720	143-253 134-267		43-87 50-122	.494 .410	42-58 43-54	.724 .796	16 24	96 91	112 115	87 83	48-0 51-0	14 21	37 29	11 14	371 361	123.7 120.31	133 13310

2021-2022 SEASON SERIES (1-2) CHARLOTTE HORNETS VS. CHICAGO

PLAYER	G-GS	MIN	FG-FGA	PCT	3FG-FGA	PCT	FT-FTA	PCT	OFF	DEF	TOT	AST	PF-DQ	STL	TO	BLK	PTS	AVG	Н
Rall	3-3	99	25-56	.446	13-27	.481	12-15	.800	б	15	21	27	12-0	fi fi	11	1	75	25.0	33
Havward	1-1	37	8-15	.533	2-5	.400	4-6	.667	1	5	6	2	3-0	1	2	i	22	22.0	22
Rozier	3-3	105	24-49	.490	9-24	.375	5-5	1.000	i	9	10	18	1-0	n.	2	1	62	20.7	31
Oubre	3-1	92	22-45	.489	9-24	.375	2-3	.667	2	8	10	4	7-0	4	1	2	55	18.3	19
Bridges	3-3	104	19-36	.528	5-15	.333	8-9	.889	0	16	16	8	3-0	1	3	3	51	17.0	22
Harrell (TOT)	1-0	21	7-8	.875	0-0		0-0		2	4	6	0	3-0	0	2	0	14	14.0	14
Harrell (CHA)	1-0	21	7-8	.875	0-0		0-0		2	4	6	0	3-0	0	2	0	14	14.0	14
Martin	1-0	29	5-7	.714	1-3	.333	0-0		2	1	3	3	2-0	1	0	0	11	11.0	11
Washington	3-1	95	10-21	.476	7-14	.500	0-0		3	11	14	6	7-0	3	4	3	27	9.0	15
McDaniels	2-0	46	5-15	.333	3-8	.375	4-4	1.000	1	8	9	4	4-0	2	0	3	17	8.5	13
Thomas (TOT)	2-1	38	6-14	.429	4-9	.444	0-0		1	1	2	1	6-0	0	3	0	16	8.0	13
Thomas (CHA)	1-0	6	1-3	.333	1-2	.500	0-0		0	0	0	0	2-0	0	1	0	3	3.0	3
Plumlee	2-2	47	4-5	.800	0-0		3-6	.500	4	10	14	7	6-0	3	1	0	11	5.5	8
Richards	2-1	20	3-3	1.000	0-0		5-6	.833	1	1	2	0	1-0	0	0	0	11	5.5	9
Smith	1-0	15	1-4	.250	0-0		0-0		1	1	2	4	0-0	0	0	0	2	2.0	2
Thor	1-0	6	0-0		0-0		0-0		0	2	2	0	0-0	0	1	0	0	0.0	
HORNETS	3	720	134-267	.502	50-122	.410	43-54	.796	24	91	115	83	51-0	21	29	14	361	120.3	133
BULLS	3	720	143-253	.565	43-87	.494	42-58	.724	16	96	112	87	48-0	14	37	11	371	123.7	133

BULLS VS. HORNETS IN OVERTIME:

DATE	LOCATION	SCORE	W-L
11/05/93	Charlotte	124-123	W
01/09/01 (30T)	Charlotte	95-102	L
03/23/01	Chicago	93-90	W
11/02/05	Chicago	109-105	W
12/16/08	Charlotte	101-110	L
04/16/14	Charlotte	86-91	L
12/08/17	Charlotte	119-111	W
TOTALS	7 GAMES		4-3 (.571)



Overall: 3-W Home: 3-W Road: 1-W

CHICAGO VS. CLEVELAND 2021-22 SERIES: 4 GAMES, 3-1

DATE	SITE	BULLS	CAVS	BULLS HI-SCORER	CAVS HI-SCORER	BULLS HI-REBOUND	CAVS HI-REBOUND
12/08/21	CLE	92	115	LaVine – 23	Garland – 24	Vučević – 12	Allen – 12
01/19/22	CHI	117	104	DeRozan – 30	Markkanen- 28	Vučević – 12	Allen – 10
03/12/22	CHI	101	91	DeRozan – 25	Garland – 25	Vučević – 14	Love – 11
03/26/22	CLE	98	94	LaVine – 25	Garland – 28	Vučević – 9	Mobley – 11
TOTALS	4	408	404				
AVERAGE		102	101				

BULLS ALL-TIME VS. CAVALIERS: 132-94 (.584)

SEASON	HOME W-L	ROAD W-L	NEUTRAL W-L	SEASON	HOME W-L	ROAD W-L	NEUTRAL W-L	SEASON	HOME W-L	ROAD W-L	NEUTRAL W-L
1970-71	2-0	2-0		1987-88	2-1	1-2		2002-03	2-0	1-1	
1971-72	2-0	2-0		1988-89	0-3	0-3		2003-04	1-1	1-1	
1972-73	2-0	1-1		1989-90	3-0	2-0		2004-05	2-0	0-2	
1973-74	2-0	2-0		1990-91	2-0	3-0		2005-06	0-2	0-2	
1974-75	1-1	1-1		1991-92	2-1	1-1		2006-07	1-1	1-1	
1975-76	0-2	0-2		1992-93	1-1	1-2		2007-08	2-0	1-1	
1976-77	2-0	1-1		1993-94	1-1	0-2		2008-09	1-1	0-2	
1977-78	2-0	1-1		1994-95	2-1	0-2		2009-10	1-1	1-1	
1978-79	1-1	0-2		1995-96	2-0	2-0		2010-11	2-0	2-0	
1979-80	1-0	1-0		1996-97	2-0	1-1		2011-12	1-0	2-0	
1980-81	2-1	3-0		1997-98	2-0	0-2		2012-13	1-1	2-0	
1981-82	3-0	2-1		1998-99	0-2	0-1		2013-14	2-0	1-1	
1982-83	2-1	3-0		1999-00	0-2	1-1		2014-15	1-1	0-2	
1983-84	1-2	1-2		2000-01	1-1	0-2		2015-16	2-0	1-1	
1984-85	2-1	0-3		2001-02	1-1	0-2		2016-17	2-0	2-0	
1985-86	2-1	1-2						2017-18	0-2	0-2	
1986-87	3-0	2-1						2018-19	1-1	2-0	
								2019-20	2-0	1-1	
				1				2020-21	1-1	0-1	
								2021-22	2-0	1-1	
								TOTALS	78-36	54-58	

		DATI	ST LOSS	CATION	SCORE	MAI	RGIN		LAST			DA	TF	LOCAT	INN	SC	ORE		
Biggest Win		12/22/		nicago	121-80		11 11		Last Wi	in·		04/17		Chica			3-96		
Vorst Loss		01/24		eveland	84-114	3			Last Lo			04/2		Cleve			i-121		
		02/03		eveland	76-103	3													
2021 202	12 CI			c /2 1	\ euren	co ni	u i e ue	er er	/F1 AAI	n									
2021-202 Player	G-GS	MIN MIN	SERIE.	3 (3°1) PCT	3FG-FGA	PCT	ILLƏ VƏ. FT-FTA	PCT	CLAIVE OFF	DEF	TOT	AST	PF-DO	STL	TO	BLK	PTS	AVG	
DeRozan	3-3	111	31-67	.463	0-4	.000	13-17	.765	1	10	11	15	9-0	2	11	2	75	25.0	
.aVine	2-2	74	17-38	.447	3-10	.300	11-15	.733	Ö	5	5	12	3-0	1	6	Ō	48	24.0	
/ucevic	4-4	137	34-77	.442	6-22	.273	4-6	.667	9	38	47	7	13-0	2	9	5	78	19.5	
Ball	1-1	39	6-12	.500	4-9	.444	3-3	1.000	1	3	4	7	0-0	3	5	0	19	19.0	
Dosunmu	4-4	141	21-26	.808	6-9	.667	3-5	.600	0	7	7	19	17-0	4	4	2	51	12.8	
Caruso	3-1	90	9-21	.429	4-8	.500	8-8	1.000	2	10	12	13	6-0	6	2	2	30	10.0	
Green	2-1	41	5-12	.417	2-5	.400	7-7	1.000	3	7	10	0	6-0	2	2	1	19	9.5	
White	3-2	93	9-25	.360	2-8	.250	5-5	1.000	2	11	13	10	1-0	7	5	0	25	8.3	
homas	1-0	24	3-4	.750	2-2	1.000	0-0		0	1	1	2	1-0	0	0	0	8	8.0	
ones	2-1	43	5-10	.500	1-3	.333	2-2	1.000	1	3	4	0	3-0	1	1	0	13	6.5	
lotson	1-0	19	2-6	.333	0-1	.000	2-2	1.000	1	0	1	0	2-0	0	0	0	6	6.0	
rown	3-0	62	5-15	.333	1-7	.143	2-3	.667	2	10	12	1	4-0	2	2	1	13	4.3	
Villiams hompoon (TOT	1-0	14 51	2-4 5-15	.500 .333	0-1 0-0	.000	0-0 3-6	.500	0 7	4 11	4 18	1	0-0 4-0	0 1	1 2	0	4 13	4.0 3.3	
Thompson (TOT Thompson (CHI)		27	0-10 4-7	.000 .571	0-0 N-N		3-0 2-4	.500	3	7	10	ە 1	4-0 3-0	1	0	0	10	5.0	
mompsom (cm) Bradley	2-0	26	3-5	.600	0-0 N-N		2-4 N-N	.000	5 5	8	13	1	3-0 4-∩	0	2	0	10 6	3.0	
McKinnie	1-1	5	1-2	.500	0-0		0-0		0	0	0	Ö	0-0	0	0	0	2	2.0	
A. Johnson	1-0	12	0-2	.000	0-0	.000	1-2	.500	2	1	3	0	1-0	0	1	n	1	1.0	
Hill (TOT)	1-0	2	0-0	.000	0-0	.000	0-0	.000	Ü	Ö	Ö	Ö	1-0	Ö	Ö	0	'n	0.0	
Hill (CHI)	1-0	2	0-0		0-0		0-0		Ö	Ö	Ö	Ö	1-0	Ö	0	0	Ö	0.0	
BULLS	4	960	157-333	.471	31-90	.344	63-79	.797	32	125	157	89	74-0		57	13		102.0	
CAVALIERS	4	960	154-325	.474	34-110	.309	62-82	.756	34	132	166	91	79-1	31	58	19	404	101.0	1
2021-202	2 SE	ASON	SERIE	S (1-3)) CLEVE	LAND	CAVALI	ERS V	S. CHI	CAG	9								
PLAYER	G-GS	MIN	FG-FGA	PCT	3FG-FGA	PCT	FT-FTA	PCT	OFF	DEF	TOT	AST	PF-DQ		TO	BLK	PTS		
LeVert (TOT)	5-5	173	52-93	.559	6-26	.231	15-23	.652	5	17	22	28	11-0	4	12	3	125	25.0	
LeVert (CLE)	1-1	36	7-14	.500	1-6	.167	2-6	.333	1	4	5	3	2-0	1	3	0	17	17.0	
Garland	4-4 3-3	160	36-80	.450	5-23	.217	20-24	.833	5	16	21	30	9-0	4	14	0	97	24.3	
Markkanen Makkan	პ-პ 4-4	92 134	19-35 28-53	.543 .528	8-20 3-6	.400 .500	10-12 1-4	.833 .250	4 6	13 26	17 32	3 8	9-1 7-0	3 5	3	2	56 60	18.7 15.0	
Mobley Rubio	4-4 1-0	23	28-03 3-7	.528 .429	3-0 0-1	.000	1-4 5-5	.250 1.000	0	20 4	32 4	9	7-u 2-0	0 1	1	0	11	11.0	
Love	4-1	92	15-38	.395	7-21	.333	2-3	.667	3	25	28	9	7-0	Ö	6	2	39	9.8	
Allen	2-2	68	7-14	.500	0-1	.000	5-6	.833	5	17	22	7	5-0	2	7	2	19	9.5	
Okoro	4-4	126	11-21	.524	1-4	.250	6-9	.667	5	4	9	7	11-0	2	4	1	29	7.3	
Stevens	3-0	43	7-14	.500	1-1	1.000	2-2	1.000	2	6	8	3	10-0	2	i	1	17	5.7	
Osman	4-0	77	8-24	.333	3-16	.188	3-4	.750	Ō	7	7	5	9-0	6	6	2	22	5.5	
Wade	3-1	27	6-11	.545	4-7	.571	0-0		0	4	4	1	3-0	0	0	0	16	5.3	
Rondo (TOT)	3-0	58	6-9	.667	0-2	.000	3-5	.600	2	4	6	5	4-0	2	6	2	15	5.0	
Rondo (CLE)	1-0	17	3-5	.600	0-1	.000	2-3	.667	1	0	1	1	0-0	0	0	0	8	8.0	
Goodwin	2-0	16	3-5	.600	0-0		0-0		0	0	0	2	0-0	1	2	0	6	3.0	
Windler	3-0	33	1-3	.333	1-3	.333	4-4	1.000	2	5	7	0	3-0	3	0	0	7	2.3	
Brown (TOT)	2-0	5	0-2	.000	0-0		0-0		1	0	1	0	0-0	0	1	0	0	0.0	
Davis (TOT)	2-0	6	0-0		0-0		0-0		0	1	1	0	0-0	0	0	0	0	0.0	
Frazier (TOT)	1-1	18	0-2	.000	0-0		0-0		0	3	3	5	2-0	0	2	0	0	0.0	
Pangos Valentino	2-0 1-0	6 5	0-1 n n	.000	0-0 0-0		0-0 0-0		0	0	0	3 0	2-0 0-0	1	1 0	0	0	0.0	
/alentine CAVALIERS	1-U A	960	0-0 154-32 5	.474	34-110	.309	62-82	.756	34	132	166	91	79-1	31	58	19	404	0.0 101.0	1
BULLS	4	960	157-333		31-90	.344	63-79	.797	32	125	157	89	74-0		57	13		102.0	
BULLS VS	CA	VAI IF	RS IN C	NFRT	IMF-														
IATE	. un	LOCAT		CORE	W-L														
13/20/84		Chicac		4-108	1		פח	15/99		Chic	nne	85-1	20	L					
					L L			15/99 /02/00						L					
02/26/85		Chicag		3-123	-					Chic		110-		_					
0/25/85		Chicag		3-115 n 100	W			/31/05		Chic		102-		W					
1/16/85		Chicag		8-132	L			/31/07		Chic		108-		L					
11/14/88		Clevel		1-91	L			15/09		Chic	-	102-		W					
		Clevela	and 110)-111	L			31/14		Chic	-	108	-114	L					
		01:																	
03/25/88 1/03/89 03/28/90		Chicag Clevel:		4-119 '-113	W		TO	TALS		14 G	AMES			5-9	(.357)			



Overall: 1-L Home: 3-W Road: 1-L

CHICAGO VS. DALLAS 2021-22 SERIES: 2 GAMES, 1-1

DATE	SITE	BULLS	MAVS	BULLS HI-SCORER	MAVS HI-SCORER	BULLS HI-REBOUND	MAVS HI-REBOUN
11/10/21	CHI	117	107	LaVine-23	Porziņģis - 22	Vučević - 10	Porziņģis -12
01/09/22 Totals	DAL 2	99 216	113 220	DeRozan/LaVine - 2	20 Dončić - 22	Jones Jr 8	Dončić -14
AVERAGE		108.0	110.0				

BULLS ALL-TIME VS. MAVERICKS: 40-42 (.488)

SEASON	HOME W-L	ROAD W-L	NEUTRAL W-L	SEASON	HOME W-L	ROAD W-L	NEUTRAL W-L	SEASON	HOME W-L	ROAD W-L	NEUTRAL W-L
1980-81	1-0	0-1		1994-95	0-1	1-0		2008-09	1-0	0-1	
1981-82	0-1	1-0		1995-96	1-0	1-0		2009-10	0-1	0-1	
1982-83	1-0	0-1		1996-97	1-0	1-0		2010-11	1-0	1-0	
1983-84	1-0	0-1		1997-98	1-0	0-1		2011-12	1-0	0-0	
1984-85	1-0	1-0		1998-99	0-0	0-1		2012-13	1-0	0-1	
1985-86	0-1	0-1		1999-00	0-1	0-1		2013-14	0-1	1-0	
1986-87	1-0	0-1		2000-01	0-1	0-1		2014-15	0-1	1-0	
1987-88	0-1	0-1		2001-02	0-1	0-1		2015-16	0-1	0-1	
1988-89	1-0	1-0		2002-03	0-1	0-1		2016-17	0-1	0-1	
1989-90	1-0	1-0		2003-04	0-1	0-1		2017-18	1-0	1-0	
1990-91	1-0	1-0		2004-05	0-1	1-0		2018-19	0-1	0-1	
1991-92	1-0	1-0		2005-06	0-1	0-1		2019-20	1-0	0-1	
1992-93	1-0	1-0		2006-07	1-0	0-1		2020-21	1-0	1-0	
1993-94	1-0	1-0		2007-08	0-1	0-1		2021-22	1-0	0-1	
				1				TOTALS	23-18	17-24	

Biggest Win	Vorst Loss 2021-202 PLAYER aVine leRozan laruso lucevic lall	G-GS 2-2 2-2 1-0	11/08/1 EASON MIN 66	02 CH SERIES FG-FGA 15-33	icago S (1-1) <i>PCT</i>	87-114 CHICAL 3FG-FGA	2 30 BU	T LLS VS.	NAII	Last Los						0				
PLAYER	PLAYER aVine leRozan aruso lucevic lall	G-GS 2-2 2-2 1-0	MIN 66	FG-FGA 15-33	PCT	3FG-FGA			NAII	ле										
LaVine 2-2 66 15-33 .455 4-9 .444 9-10 .900 0 5 5 5 5 6-0 3 5 5 0 43 215 DeRotzan 2-2 70 16-36 .444 0-4 .000 5-8 .625 0 11 11 104 6-0 0 4 2 37 165 DeRotzan 2-2 70 16-36 .444 0-4 .000 5-8 .625 0 11 11 104 6-0 0 4 2 37 165 DeRotzan 1-0 23 6-7 .857 3-4 .750 1-1 1000 0 2 2 1 2 -0 6 2 0 16 160 Pucevic 2-2 66 14-31 .452 2-8 .250 1-1 1000 0 4 12 16 6 0 0-0 2 2 1 1 30 155 Ball 2-2 71 10-21 .476 10-16 .625 0 0 1 11 12 11 6-0 4 1 0 30 150 Dorson 1-0 2 7 5-9 .556 1-4 .250 .2-3 .667 0 4 4 2 0-0 0 0 0 13 130 Dorson 2-1 44 5-12 .417 1-7 .443 4-4 1000 5 10 15 2 5-0 1 0 0 0 15 .75 Breen 1-1 21 3-5 .600 1-3 .333 0-0 1 2 3 2 2 0 0 1 1 0 .7 .7 .70 Dorson 1-0 2 1-1 1000 0-0 0-0 0 1 1 2 3 2 2 0 0 1 1 0 .7 .7 .70 Dorson 1-0 10 1-1 1000 0-0 0-0 0 2 2 2 2 2 0 0 1 0 1 2 2 20 Duton 1-0 1 1-1 1000 0-0 0-0 0 0 1 1 1 0 0-0 0 1 0 2 2 20 Brown 1-0 1 1-1 1000 0-0 0-0 0 0 0 1 1 0 0 0 0 0 0 2 2 20 Brown 2-0 14 1-4 .250 1-2 .500 0-1 0-0 0 0 0 0 0-0 0 0 0 0 0 2 2 20 Brown 2-0 14 1-4 .250 1-2 .500 0-0 0 0 0 0 0 0 0 0 0 0 0 0 0 2 2 20 Brown 2-0 14 1-4 .250 1-2 .500 0-0 0 0 0 0 0 0 0 0 0 0 0 0 0 2 2 20 Brown 2-0 17 1-2 .500 0-1 0-0 0 0 0 0 0 0 0 0 0 0 0 0 0 0	aVine leRozan 'aruso 'ucevic lall	2-2 2-2 1-0	66	15-33			DOT													
DeBrozan 2-2 70 16-36 .444 0-4 .000 5-8 .625 0 11 11 14 6-0 0 4 2 37 18.5 Zariuso 1-0 23 6-7 .857 3-4 .750 1-1 .1000 0 2 2 1 1 2-0 6 2 0 16 16 16 16 17 1 1 1 1 1 1 1 1 1 1 1 1	leRozan 'aruso 'ucevic lall	2-2 1-0			155															I
Caruso 10 23 6-7 8-57 3-4 750 1-1 1000 0 2 2 1 2-0 6 2 0 16 16.0	'aruso 'ucevic 'all	1-0	/U																	2
Vicevic 2-2 66	'ucevic Iall																			2
tall 2-2 71 10-21 A76 10-16 8.825 0-0 1 11 12 11 6-0 4 1 0 30 15.0 If this 1-0 7 5-9 5.566 1-4 250 2-3 .667 0 4 4 2 0-0 0 0 0 13 3.0 15.0 If this 1-0 7 5-9 5.566 1-4 250 2-3 .667 0 4 4 2 0-0 0 0 0 13 3.0 Isomers 2-1 44 5-12 A47 1-7 143 4-4 1.000 5 10 15 2 5-0 1 0 0 0 15 7.5 Isomers 1-1 21 3-5 .600 1-3 .333 0-0 1 2 3 2 2-0 0 1 0 0 15 7.5 Isomers 1-1 21 3-5 .600 1-3 .333 0-0 0 1 2 3 2 2-0 0 1 0 0 13 65.0 Isomers 1-1 21 3-5 .600 1-3 .333 0-0 0 0 2 2 2 2 2 2-0 0 1 0 0 13 65.0 Isomers 1-1 1 1.000 0-0 0-0 0 0 1 1 0 0-0 0 1 0 2 2.0 Isomers 1-1 1 1.000 0-0 0-0 0 0 1 1 0 0-0 0 1 0 2 2.0 Isomers 1-1 1 1.000 0-0 0-0 0 0 1 1 0 0-0 0 1 0 2 2.0 Isomers 1-1 1 1 1.000 0-0 0-0 0 0 1 1 0 0-0 0 0 1 0 2 2.0 Isomers 1-1 1 1 1 1 1 1 1 1 1 1 1 1 1 1 1 1 1	lall																			
Nhite 1-0 27 5-9 5.56 1-4 250 2-3 .667 0 4 4 2 2 0-0 0 0 0 0 13 13.0 ones 2-1 44 5-12 .417 1-7 .143 4-4 1000 5 10 15 2 5-0 1 0 0 15 7.5 one 1-1 21 3-5 .600 1-3 .333 0-0 1 2 3 2 2-0 0 1 0 7 7.5 one 1-1 21 3-5 .600 1-3 .333 0-0 0 2 2 2 2 2-0 0 1 0 7 7.5 one 1-1 21 3-5 .600 1-3 .333 0-0 0 0 2 2 2 2 2-0 0 1 0 7 7.5 one 1-1 1 1 1 1 1 1 1 1 1 1 1 1 1 1 1 1 1									I.UUU											
ones 2-1 44 5-12									007											
Steen H 2 21 3-5 600 1-3 333 0-0 1 2 3 2 2-0 0 1 0 7 7.0 Dosumu 2-0 42 5-13 385 3-6 500 0-0 0 2 2 2 2 2-0 0 1 0 1 3 65 Dosumu 2-0 42 5-13 385 3-6 500 0-0 0 0 2 2 2 2 2-0 0 1 0 13 65 Dosumu 2-0 1 1 1,000 0-0 0-0 0 0 1 1 0 0 0-0 0 1 0 2 2.0 Lydinson 1-0 10 1-1 1,000 0-0 0-0 4 3 7 1 0-0 0 1 0 2 2.0 ReKinnie 1-0 2 1-2 500 0-1 0.00 0-0 0 0 0 0 0 0 0 0 0 0 0 0 2 2.0 ReKinnie 1-0 2 1-2 500 0-1 0.00 0-0 1 1 2 0 0-0 1 0 0 2 2.0 ReKinnie 1-0 2 1-2 500 0-1 0.00 0-0 1 1 2 0 0-0 1 0 0 2 2.0 ReKinnie 1-0 2 1-2 500 0-0 1 1 2 0 0-0 1 0 0 0 0 0 2 2.0 ReKinnie 1-0 2 1-2 500 0-0 1 1 2 0 0-0 1 0 0 0 2 2.0 ReKinnie 1-0 2 1-2 500 0-0 1 1 2 0 0-0 1 0 0 0 0 0 0 0 0 0 0 0 0 0 0 0 0																				
Description 2-0 42 5-13 3.95 3-6 5.00 0-0 0 2 2 2 2 2 0 0 1 0 13 6.5									I.UUU							-	-			
Dotson 1-0 2															-	-				
Alphnson I-0 10 I-1 1,000 0-0 0-0 0 4 3 7 7 1 0-0 0 1 0 2 2.0 McKinnie I-0 2 1-2 500 0-1 0.00 0-0 0 0 0 0 0 0 0 0 0 0 0 0 0																-				
McKinnie 1-0 2 1-2 5.00 0-1 .000 0-0 0 0 0 0 0 0 0-0 0 0 0 0 0																-				
Brown 2-0 14 1-4 250 1-2 500 0-0 1 1 1 2 0 0 0-0 1 0 0 3 1.5 faradley 2-0 17 1-2 500 0-0 0-0 0 5 5 1 1-0 0 0 2 2 1.0 Thomas 2-0 3 0-2 0.00 0-0 0-0 0 0 5 5 1 1-0 0 0 2 2 1.0 Thomas 2-0 3 0-2 0.00 0-0 0-0 0 0 0 0 2 0-0 0 0 0 0																				
Bradley 2-0 17 1-2 .500 0-0 0-0 0 5 5 1 1-0 0 0 2 2 1.0 1homas 2-0 3 0-2 .000 0-0 0-0 0 0 0 0 2 0.0 0 0 0 0 0 0 0 0 0 0 0 0																				
Thomas 2-0 3 0-2 0.00 0-0 0-0 0 0 0 0 2 0-0 0 0 0 0 0 0																				
### Representation of the properties of the prop	Iradley					U-U								I-U						
Continue	homas	2-0	3	0-2	.000	0-0		0-0		0	0	0	2	0-0	0	0	0	0	0.0	
Color Colo	ULLS	2	480	84-179	.469	26-64	.406	22-27	.815	16	69		49	30-0	17	18	5	216	108.0	1
PLAYER G-GS MIN FG-FGA PCT 3FG-FGA PCT FT-FTA PCT OFF DEF TOT AST PF-DQ STL TO BLK PTS AVG Prozingis 1-1 32 9-16 563 2-3 667 2-2 1000 3 9 12 1 4-0 0 1 0 22 220 1000ccc 2-2 69 14-41 3.41 3-12 250 11-14 786 1 21 22 24 1-0 4 8 1 42 210 161eber 1-1 30 6-11 545 6-9 667 0-0 0 4 4 2 3-0 0 0 1 18 180	MAVERICKS	2	480	82-171	.480	28-69	.406	28-33	.848	15	76	91	51	30-0	13	22	6	220	110.0	1
leber 11 30 6-11 .545 6-9 .667 0-0 0 4 4 2 3-0 0 0 1 18 18.0 ardaway 2-1 6-11 1-25 .440 6-14 .429 2-3 .667 0 9 9 3 4-0 3 1 0 30 15.0 brings (TOT) 1-1 32 5-11 .455 3-7 .429 0-0 1 1 2 1 4-0 0 2 2 0 13 13.0 ereen 2-0 2-4 10-12 .833 1-1 1.000 1-1 1.000 1 5 6 1 3-0 0 1 0 2 11.0 ereen 2-2 47 8-11 .727 2-4 .500 4-4 1.000 3 5 8 2 3-0 0 0 2 2 11.0 ereen 2-0 2-4 5-11 .727 2-4 .500 4-4 1.000 3 5 8 2 3-0 0 0 2 2 11.0 ereen 2-2 47 8-11 .727 2-4 .500 4-4 1.000 3 5 8 2 3-0 0 0 2 2 11.0 ereen 2-2 47 8-11 .727 2-4 .500 4-4 1.000 3 5 8 2 3-0 0 0 2 2 11.0 ereen 2-2 47 8-11 .727 2-4 .500 4-4 1.000 3 5 8 2 3-0 0 0 2 2 11.0 ereen 2-2 47 8-11 .727 2-4 .500 4-4 1.000 3 5 8 2 3-0 0 0 0 2 2 11.0 ereen 2-2 47 8-11 .727 2-4 .500 4-4 1.000 3 5 8 2 3-0 0 0 0 2 2 11.0 ereen 2-2 58 5-12 .417 5-12 .417 2-2 1.000 2 3 5 2 1-0 3 2 2 17 8.5 ereen 2-3 5 5 6 1 2-0 0 1 0 5 2.5 ereen 2-4 2-4 2-4 2-4 2-4 2-4 2-4 2-4 2-4 ereen 2-4 2-5 2-5 2-5 2-5 2-5 2-5 2-5 ereen 2-2 2-3 2-3 2-3 2-3 2 2 2 2 2 3 ereen 2-2 2-3 2-3 2-3 2 2 2 3 3 2 2 2 3 ereen 2-3 2-4 2-3 2-3 2 2 3 3 3 2 2 2 3 ereen 2-2 2-3 2-3 2-3 2 3 3 3 3 3 3 3 3	orzingis	1-1	32	9-16	.563	2-3	.667	2-2	1.000	3	9	12	1	4-0	0	1	0	22	22.0	
Aardaway 2-1 61 11-25 .440 6-14 .429 2-3 .667 0 9 9 3 4-0 3 1 0 30 15.0 Brunson 2-1 57 12-18 .667 1-3 .333 4-5 .800 1 7 8 11 1-0 2 2 0 29 14.5 Informac (TDT) 1.1 32 5-11 .455 3-7 .429 0-0 1 1 2 1 4-0 0 2 0 13 13.0 Powell 2-2 24 10-12 .833 1-1 11000 1-1 1000 5 6 1 3-0 0 1 0 2 11.0 1 5 6 1 3-0 0 1 0 2 11.0 1 0 1 0 2 2 11.0 1 0 1 0 <td< td=""><td></td><td></td><td></td><td></td><td></td><td></td><td></td><td></td><td>.786</td><td></td><td></td><td></td><td></td><td></td><td></td><td></td><td></td><td></td><td></td><td></td></td<>									.786											
Brunson 2-1 57 12-18 .667 1-3 .333 4-5 .800 1 7 8 11 1-0 2 2 0 29 14.5																				
Thomas (TOT) 1-1 32 5-11 455 3-7 429 0-0 1 1 2 1 4-0 0 2 0 13 13.0 streen 2-0 24 10-12 833 1-1 1.000 1-1 1000 3 5 6 1 3-0 0 1 0 22 11.0 years 10-10 1 1 2 1 4-0 0 2 0 13 13.0 streen 2-0 24 10-12 833 1-1 1.000 1-1 1000 3 5 8 2 3-0 0 0 2 2 11.0 years 10-10 1 1 1 1 1 1 1 1 1 1 1 1 1 1 1 1 1																				
Green 2-0 24 10-12 8.33 1-1 1.000 1-1 1.000 1 5 6 1 3-0 0 1 0 22 11.0 Dewell 2-2 47 8-11 727 2-4 5.00 4-4 1.000 3 5 8 2 3-0 0 0 2 22 11.0 Dewell 2-2 47 8-11 727 2-4 5.00 4-4 1.000 3 5 8 2 3-0 0 0 2 22 11.0 S. Birown 2-0 26 2-6 .3.33 1-3 .333 0-0 1 5 6 1 2-0 0 1 0 5 2.5 Dellock 2-0 41 2-8 250 1-7 .143 0-0 0 4 4 2 4-0 0 1 0 5 2.5 Dellock 2-0 41 2-8 250 0-0 0 0 4 4 2 4-0 0 1 0 5 2.5 Dellock 2-0 41 2-8 250 0-0 0 0 1 0 1 0 1 0 0 0 2 2.0 Dellock 2-0 41 2-8 250 0-0 0 0 1 1 0 1 0 0 0 0 2 2.0 Dellock 2-0 41 2-8 250 0-0 0 0 0 0 1 0 0 0 0 2 2.0 Dellock 2-0 41 2-8 250 0-0 0 0 0 0 0 0 0 0 0 0 0 0 0 0 0 0 0									.8UU											
Powell 2-2 47 8-11 .727 2-4 .500 4-4 1.000 3 5 8 2 3-0 0 0 2 22 11.0 1.0 1.0 1.0 1.0 1.0 1.0 1.0 1.0 1.									1000								-			
Finney-Smith 2-2 59 5-12 .417 5-12 .417 2-2 1.000 2 3 5 2 1-0 3 2 2 17 8.5 8. Brown 2-0 26 2-6 .333 1-3 .333 0-0 1 5 6 1 2-0 0 1 0 5 2.5 Bellock 2-0 41 2-8 .250 1-7 .443 0-0 0 4 4 2 4-0 0 1 0 5 2.5 Bellock 2-0 41 2-8 .250 1-7 .443 0-0 0 4 4 2 4-0 0 1 0 5 2.5 Belloy-Stein 1-0 5 1-2 .500 0-0 0-0 0 0 1 1 0 1-0 0 0 0 2 2 0.0 Chriss 1-0 8 1-2 .500 0-1 0.00 0-0 0 1 2 3 0 3-0 0 0 0 0 2 2 0.0 Chriss 1-0 8 1-2 .500 0-1 0.00 0-0 0 1 2 3 0 3-0 0 0 0 0 2 2 0.0 Willikina 2-0 12 1-3 .333 0-0 2-2 1.000 0 1 1 2 0-0 0 2 0 2 0 4 2.0 Marjanovic 1-0 1 0 2 0-0 0-0 0 0 0 0 0 1 1 0 0 0.0 Marjanovic 1-0 1 0-2 .000 0-0 0-0 0-0 0-0 0 0 0 0 0 0 0 0 0																				
S. Brown 2-0 26 2-6 .333 1-3 .333 0-0 1 5 6 1 2-0 0 1 0 5 2.5 bullock 2-0 41 2-8 250 1-7 .143 0-0 0 4 4 2 4-0 0 1 0 5 2.5 bullock 2-0 41 2-8 250 1-7 .143 0-0 0 4 4 2 4-0 0 1 0 5 2.5 2.5 bullock 2-0 1 0 5 1-2 5.00 0-0 0 0 0 0 1 1 0 1-0 1-0 0 0 0																				
Bullock 2-0 41 2-8 250 1-7 1.43 0-0 0 4 4 2 4-0 0 1 0 5 2.5 Cauley-Stein 1-0 5 1-2 5.00 0-0 0-0 0 1 1 0 1 0 1-0 0 0 2 2.0 Chriss 1-0 8 1-2 5.00 0-1 0.00 0-0 1 2 3 0 3-0 0 0 0 2 2.0 Whilipina 2-0 12 1-3 3.33 0-0 2-2 1.000 0 1 1 2 0-0 0 2 0 4 2.0 M. Brown 2-0 5 0-2 0.00 0-0 0-0 1 0 1 0 0 0-0 0 1 0 0 0 0									1.000											
Cauley-Stein 1-0 5 1-2 .500 0-0 0-0 0 1 1 0 1-0 0 0 0 2 2.0 Chriss 1-0 8 1-2 .500 0-1 .000 0-0 1 2 3 0 3-0 0 0 0 2 2.0 Chriss 1-0 8 1-2 .500 0-1 .000 0-0 1 2 3 0 3-0 0 0 0 2 2.0 M. Brown 2-0 12 1-3 .333 0-0 2-2 1.000 0 1 1 2 0-0 0 2 0 4 2.0 M. Brown 2-0 5 0-2 .000 0-0 0-0 1 0 1 0 1 0 0-0 0 1 0 0 0.0 Burke 1-0 2 0-0 0-0 0-0 0 0 0 0 0 0																				
Chriss 1-0 8 1-2 .500 0-1 .000 0-0 1 2 3 0 3-0 0 0 0 2 2.0 Millikina 2-0 12 1-3 .333 0-0 0 2-2 1.000 0 1 1 2 0-0 0 2 0 4 2.0 Millikina 2-0 5 0-2 .000 0-0 0-0 1 0 1 0 0.0 0 1 0 0.0 0 1 0 0.0 Marjanovic 1-0 1 0-2 .000 0-0 0-0 0 0 0 0 0-0 1 1 0 0.0 Marjanovic 1-0 1 0-2 .000 0-0 0-0 0 0 0 0 0-0 1 1 0 0.0 0.0																				
Villikina 2-0 12 1-3 .333 0-0 2-2 1.000 0 1 1 2 0-0 0 2 0 4 2.0 VI. Brown 2-0 5 0-2 .000 0-0 0-0 1 0 1 0 0-0 0 1 0 0.0 Clurke 1-0 2 0-0 0-0 0-0 0-0 0-0 0 0 0 0 0-0 1 1 0 0 0.0 Viarjanovic 1-0 1 0-2 .000 0-0 0-0 0-0 1 0 1 0 0-0 0 0 0																				
M.Brown 2-0 5 0-2 .000 0-0 0-0 1 0 1 0 0-0 0 1 0 0.0 Durke 1-0 2 0-0 0-0 0-0 0 0 0 0 0-0 1 1 0 0 0.0 Marjanovic 1-0 1 0-2 .000 0-0 0-0 1 0 1 0 0-0 0 0 0 0.0							.000		1000											
Ourke 1-0 2 0-0 0-0 0-0 0 0 0 0 0-0 1 1 0 0 0.0 Marjanovic 1-0 1 0-2 .000 0-0 0-0 1 0 1 0 0-0 0 0 0 0.0																				
Marjanovic 1-0 1 0-2 .000 0-0 0-0 1 0 1 0 0-0 0 0 0 0.0																				
					nnn											'n				
MAVEDIPVE 9 AON 09.171 AON 90.20 ANE 90.99 OAO 16 72 01 61 90.N 19 99 E 99N 11N N							40c		0.10									-		1
																				i
MAVERICKS 2 480 82-171 .480 28-69 .406 28-33 .848 15 76 91 51 30-0 13 22 6 220 110.0 Bulls 2 480 84-179 .469 26-64 .406 22-27 .815 16 69 85 49 30-0 17 18 5 216 108.0	Itilikina M. Brown Turke Marjanovic MAVERICKS	2-0 1-0 1-0 2	5 2 1 480	1-3 0-2 0-0 0-2 82-171	.333 .000 .000 .480	0-0 0-0 0-0 28-69	 .406	2-2 0-0 0-0 0-0 28-33	.848	1 0 1 15	1 0 0 0 76	1 0 1 91	0 0 0 51	0-0 0-0 0-0 30-0	0 1 0 13	1 1 0 22	0 0 0	4 0 0 0 2 20	0.0 0.0 0.0 110.0	



Overall: 2-W Home: 1-W Road: 1-W

CHICAGO VS. DENVER 2021-22 SERIES: 2 GAMES, 2-0

DATE	SITE	BULLS	NUGGETS	BULLS HI-SCORER	NUGGETS HI-SCORE	R BULLS HI-REBOUND	NUGGETS HI-REBOUND
11/19/21	DEN	114	108	LaVine - 36	Gordon - 28	Green - 9	Dozier10
12/06/21	CHI	109	97	LaVine - 32	Barton/Morris - 19	Ball/Vučević - 10	Green - 13
TOTALS	2	223	205				
AVERAGE		111.5	102.5				

BULLS ALL-TIME VS. NUGGETS: 42-55 (.433)

SEASON	HOME W-L	ROAD W-L	NEUTRAL W-L	SEASON	HOME W-L	ROAD W-L	NEUTRAL W-L	SEASON	HOME W-L	ROAD W-L	NEUTRAL W-L
1976-77	1-1	0-2		1991-92	1-0	1-0		2006-07	1-0	0-1	
1977-78	2-0	0-2		1992-93	1-0	0-1		2007-08	1-0	0-1	
1978-79	1-1	1-1		1993-94	0-1	1-0		2008-09	1-0	0-1	
1979-80	1-2	1-2		1994-95	1-0	0-1		2009-10	0-1	0-1	
1980-81	0-1	1-0		1995-96	1-0	0-1		2010-11	1-0	0-1	
1981-82	1-0	0-1		1996-97	1-0	1-0		2011-12	0-1	0-0	
1982-83	1-0	0-1		1997-98	1-0	1-0		2012-13	0-1	0-1	
1983-84	0-1	0-1		1998-99	0-0	0-0		2013-14	1-0	0-1	
1984-85	1-0	0-1		1999-00	1-0	0-1		2014-15	1-0	0-1	
	1-0 v -0			2000-01	0-1	0-1		2015-16	1-0	0-1	
1986-87	1-0	0-1		2001-02	0-1	0-1		2016-17	0-1	0-1	
1987-88	1-0	0-1		2002-03	1-0	0-1		2017-18	0-1	0-1	
1988-89	1-0	0-1		2003-04	0-1	0-1		2018-19	0-1	0-1	
1989-90	1-0	0-1		2004-05	1-0	0-1		2019-20			
1990-91	1-0	1-0		2005-06	0-1	1-0		2020-21	0-1	0-1	
	-	_	'				,	2021-22	1-0	1-0	
								TOTALS	31-18	11-37	

BIGGES1	*****	DAT		CATION	SCORE	МΔ	RGIN		LAST		LUC	DA.	TF	LOCAT	INN	22	ORE		
Biggest Win		02/02		enver	111-72		39		Last Wi	n·		12/0		Chica			9-97		
Worst Loss		11/20/		icago	91-124		33		Last Los			03/1		Denve	-		7-131 (O	T)	
2021-20																			
PLAYER LaVine	G-GS 2-2	MIN 76	FG-FGA 27-47	PCT .574	3FG-FGA 7-18	PCT .389	FT-FTA 7-8	PCT .875	0FF	DEF 8	TOT 8	AST 12	PF-DQ 4-0	STL 2	TO	BLK ()	<i>PTS</i> 68	AVG 34.0	<i>HI</i> 36
Lavine DeRozan	1-1	76 36	7-21	.333	0-2	.000	7-0 12-12	1.000	0	6	6	4	4-0 1-0	2	0	0	26	26.0	26
Vucevic	1-1	35	8-24	.333	3-8	.375	1-2	.500	1	9	10	2	2-0	1	2	1	20	20.0	20
Jones	2-1	51	12-22	.545	1-6	.167	3-4	.750	7	10	17	1	8-0	Ó	2	2	28	14.0	16
Rall	2-2	78	10-24	.417	5-14	.357	2-3	.667	5	8	13	10	2-0	1	3	4	27	13.5	20
Dosunmu	2-1	65	8-14	.571	3-6	.500	2-2	1.000	5	9	14	8	4-0	2	4	Ü	21	10.5	11
Brown	1-0	24	2-6	.333	0-1	.000	2-3	.667	2	6	8	1	1-0	Ď	Ö	0	6	6.0	6
Bradlev	2-1	28	4-5	.800	0-0	.000	3-4	.750	3	8	11	3	3-0	0	2	1	11	5.5	8
Green	1-N	22	1-3	.333	1-1	1.000	2-2	1.000	6	3	9	1	4-N	1	2	i	5	5.0	5
Caruso	1-1	34	1-8	.125	0-5	.000	2-2	1.000	1	3	4	2	3-0	i	Ú	i	4	4.0	4
Thomas	1-0	19	1-3	.333	1-2	.500	0-0	1.000	Ö	3	3	Û	2-0	i	0	Ó	3	3.0	3
Dotson	1-0	1	0-0		0-0	.000	2-2	1.000	0	0	0	0	0-0	Ó	0	0	2	2.0	2
White	1-0	11	1-7	.143	0-3	.000	0-0	1.000	0	2	2	0	1-0	0	2	0	2	2.0	2
Simonovic	1-0	1	0-0	.140	0-0	.000	0-0		0	0	0	0	0-0	0	0	0	0	0.0	0
BULLS	2	480	82-184	.446	21-66	.318	38-44	.864	30	75	105	44	35-0	-	22	10	223	111.5	114
NUGGETS	2	480	77-179	.430	25-69	.362	26-35	.743	19	70 70	89	54	39-0		25	7		102.5	108
2021-20 Player	G-GS	MIN	FG-FGA	PCT	3FG-FGA	.n NO PCT	GULT 3 1	PCT	OFF	DEF	TOT	AST	PF-DO	STL	TO	BLK	PTS	AVG	НІ
Gordon	2-2	76	17-28	.607	3-8	.375	9-13	.692	5	10	15	5	2-0	0	3	2	46	23.0	28
Barton	2-2	69	17-36	.472	6-17	.353	2-3	.667	2	7	9	4	3-0	0	4	2	42	21.0	23
Jokic	1-1	36	6-17	.353	1-5	.200	4-6	.667	1	11	12	15	2-0	2	3	0	17	17.0	17
Morris	2-2	63	11-23	.478	3-8	.375	0-0		0	7	7	12	4-0	2	1	0	25	12.5	19
Je. Green	2-2	61	8-19	.421	2-5	.400	5-5	1.000	3	14	17	4	6-0	1	3	1	23	11.5	14
Dozier	1-0	22	3-7	.429	1-3	.333	2-2	1.000	2	8	10	2	4-0	0	2	1	9	9.0	9
Rivers	1-1	33	3-5	.600	2-4	.500	1-2	.500	0	2	2	1	3-0	0	1	0	9	9.0	9
Campazzo	2-0	48	5-14	.357	4-6	.667	2-2	1.000	1	1	2	9	4-0	3	1	0	16	8.0	16
Hyland	1-0	19	2-7	.286	2-5	.400	0-0		0	2	2	0	3-0	0	0	0	6	6.0	6
Cancar	1-0	1	1-1	1.000	1-1	1.000	0-0		0	0	0	0	0-0	0	0	0	3	3.0	3
Nnaji	1-0	15	1-4	.250	0-1	.000	1-2	.500	2	1	3	0	1-0	0	0	0	3	3.0	3
Ja. Green	2-0	22	2-14	.143	0-5	.000	0-0		2	3	5	1	5-0	1	2	1	4	2.0	2
Howard	1-0	1	1-1	1.000	0-0		0-0		0	0	0	0	0-0	0	0	0	2	2.0	2
Cornelie	1-0	1	0-2	.000	0-1	.000	0-0		0	1	1	0	1-0	0	0	0	0	0.0	0
Reed	1-0	13	0-1	.000	0-0		0-0		1	3	4	1	1-0	1	0	0	0	0.0	0
	2	480	77-179 82-184	.430 .446	25-69 21-66	.362 .318	26-35 38-44	.743 .864	19 30	70 75	89 105	54 44	39-0 35-0		25 22	7 10	205 223	102.5 111.5	108 114
NUGGETS Bulls	2	480	02"104																
BULLS	2																		
BULLS V	2	GGETS	S IN OVE	RTIM	E:														
BULLS V Bulls v Date	2 S. <i>NU</i>	GGETS LOCA	S IN OVE	E rtim Ore	<i>E:</i> W-L														
BULLS V Bulls V Date 03/21/80 (30	2 S. NU T)	GGETS LOCA Chica	S /N O V A Fion sc 30 128	ERTIM ORE 3-134	W-L														
BULLS V Bulls v Date	2 S. NU T)	GGETS LOCA	S /N O V L FION SC 10 128 10 128	E rtim Ore	<i>E:</i> W-L														

Denver 100-102 L

Chicago

Denver

5 GAMES

Chicago 118-119

107-108

127-131

Ļ

L

0-7 (.000)

02/04/03

03/18/13

10/31/18

03/19/21

TOTALS



Overall: 11-W Home: 5-W Road: 6-W

CHICAGO VS. DETROIT 2021-22 SERIES: 4 GAMES, 4-0

DATE	SITE	BULLS	PISTONS	BULLS HI-SCORER	PISTONS HI-SCORER	BULLS HI-REBOUND	PISTONS HI-REBOUND
10/20/21	DET	94	88	LaVine – 34	Grant – 24	Vučević – 15	Bey – 9
10/23/21	CHI	97	82	DeRozan – 21	Bey - 20	Vučević – 19	Bey - 16
01/11/22	CHI	133	87	Vučević – 22	Jackson – 16	DeRozan – 12	Cunningham/Stewart/Diallo - 7
03/09/22	DET	114	108	DeRozan – 36	Cunningham – 22	DeRozan – 8	Bagley III – 6
TOTALS	4	438	365				
AVFRAGE		109 5	913				

BULLS ALL-TIME VS. PISTONS: 140-133 (.513)

					<u>, </u>						
SEASON	HOME W-L	ROAD W-L	NEUTRAL W-L	SEASON	HOME W-L	ROAD II W-L	VEUTRAL W-L	SEASON	HOME W-L	ROAD W-L	NEUTRAL W-L
				1984-85	2-1	1-2		2002-03	0-2	0-2	
1966-67	1-3	2-1	1-1	1985-86	2-1	0-3		2003-04	0-2	0-2	
967-68	2-1	0-3	1-0	1986-87	2-1	1-2		2004-05	0-2	2-0	
968-69	2-1	1-2		1987-88	1-2	1-2		2005-06	0-2	0-2	
969-70	2-0	1-2	0-1	1988-89	0-3	0-3		2006-07	2-0	1-1	
970-71	2-1	1-2		1989-90	1-2	0-2		2007-08	2-0	1-1	
971-72	3-0	2-1		1990-91	2-0	1-2		2008-09	2-0	1-1	
972-73	2-1	1-3		1991-92	3-0	1-1		2009-10	2-0	2-0	
973-74	4-0	1-2		1992-93	2-0	1-1		2010-11	2-0	2-0	
974-75 975-76	3-1 2-2	1-4 1-2		1993-94 1994-95	2-0 3-0	3-0 2-0		2011-12	2-0	2-0	
976-77	1-1	1-1		1994-95	ა-u 2-0	2-0 2-0		2012-13	2-0	1-1	
977-78	1-1	1-1		1996-97	2-0	1-1		2013-14	1-1	2-0	
978-79	1-1	1-1		1997-98	2-0	1-1		2014-15	2-0	0-2	
979-80	1-0	0-1		1998-99	0-2	0-1		2015-16	0-2	1-1	
980-81	3-0	2-1		1999-00	1-1	0-2		2016-17	2-0	0-2	
981-82 982-83	0-3 2-1	0-3 0-3		2000-01	0-2	0-2		2017-18	1-1	0-2	
983-84	2-1 1-2	0-3 0-3		2001-02	0-2	1-1		2018-19	0-2	0-2	
J0J-04	I-Z	0-0						2019-20	2-0	2-0	
				•				2020-21	1-0	2-0	
								2021-22	2-0	2-0	
								TOTALS	85-50	53-81	2-2

DeBotzam	BIGGEST Biggest Win Worst Loss	· · · · · ·	DATI 01/11/2 03/23 05/03	E LOC 22 Ch 8/69 De	CATION icago troit icago	SCORE 133-87 114-158 71-115	L	RGIN 16 14 14		Last W Last Lo	in:	I/L05	DAT 03/09 03/10	9/22	LOCAT Detroi Detroi	t	114	ORE -108 3-131		
Defender 44 40 85-73 A79 1-3 333 232-93 733 30 33 30 33 30 35 50 5 5 6 94 2 2 2 2 2 2 2 2 2					1	,														
Aller 4 135 27-99 458 672 261 22-94 958 1 24 25 77 6-0 3 7 1 88 2 1 1 1 1 1 1 1 1 1 1 1 1 1 1 1 1																				h
Unique 44 25 31-66 A70 A13 308 77 1000 10 38 48 13 8-0 6 10 3 73 13 13 14 15 15 15 15 15 15 15																			23.5 20.8	3
Section Sect																			18.3	2
White 2-0 51 7-17 Al2 3-6 500 4-4 1000 0 6 6 6 6 6 0 0 0 4 0 22 10000000000000000000000000																			14.3	1
Dictions 10 7 3-4 750 3-4 750 3-4 750 1-2 500 0 2 2 2 0 0-0 0 1 0 10 10 10	White	2-0	51	7-17	.412	3-6	.500	4-4		0		6	6	6-0	0	4	0	21	10.5	1
Samson 2-0 54 4-9 444 3-5 560 600 14-4 1000 0 0 3 3 7 6-0 9 4 3 15																			10.0	1
Williams 22 58 6-10 600 13 333 22 1000 0 5 5 1 24 0 2 0 12																			10.0	į
Discummax 4-1 87 \$2-26 AB2 2-8 2-5 2-3 867 0 8 8 10 5-0 4 4 3 28																			7.5 7.5	
Concess																			7.0	1
Stratiley 1-0 10 2-3 867 0-0 1-2 500 4 3 7 0 2-0 0 1 1 5 5									.007										6.0	
Thempsen (CHII) Feb	Bradley				.667				.500							1			5.0	
Thempson (CHI) 10							.500												4.7	1
Brown 40																			4.5	
Dolson Fig.							9E0												5.0 2.0	
Alphason 2-0 17																			2.0	
BUILIS A 960 162-338 A79 39-98 39-88 75-88 8-52 28 156 184 94 74-0 47 59 20 438 10 PISTONS A 960 142-349 A07 28-122 230 53-72 7.36 42 131 173 73 78-0 31 74 23 365 5 PLAYER G-65 MIN FG-FGA PCT SFG-FGA PCT FT-FTA PCT OFF																			0.0	
PRISTONS 4 960 142-349 A07 28-122 230 53-72 .736 42 131 173 73 78-0 31 74 23 385 \$ COUNTRY Counting Count Cou		1-0	6	0-0		0-0		0-0		1		3	0	4-0	0		1	0	0.0	
PLAYER G-65 MIN F6-F6A PCT 3F6-F6A PCT F7-F1A PCT OFF DEF TOT AST PF-DQ STL TO BLK PTS Duminingham 2-2 6-5 12-26 A62 A-8 500 2-2 1000 1 10 11 9 9-0 1 12 0 30 30 30 30 30 30 30																			109.5 91.3	13 10
unningham 2.2 65 12.26	2021-202	?2 SE	ASON	SERIES	(0-4) DETRO	IIT PI	STONS I	S. CH	HCAG	0									
Frant 3-3 96 16-43 3.72 481 3.08 9-12 .750 5 9 14 5 8-0 5 7 6 45 5 82 84 137 23-58 397 5-27 .185 81-12 .667 6 26 32 15 9-0 1 8 2 59 11 11 11 11 12 11 12 13 8 5-0 2 59 11 12 13 8 5-0 2 59 11 12 13 8 5-0 2 59 11 12 13 8 5-0 2 59 11 12 13 8 5-0 2 59 11 12 13 8 5-0 2 59 11 12 13 14 12 14 14 15 15 15 15 14 12 13 14 14 15 15 15 14 14 15 15 15 14 14 15 15 15 15 14 14 15 15 15 15 14 14 15 15 15 14 14 15 15 15 15 14 15 15 15 15 14 15 15 15 15 14 15 15 15 15 14 15 15 15 15 14 15 15 15 15 14 15 15 15 15 14 15 15 15 15 14 15 15 15 15 15 15 15 15 15 15 15 15 15																				Į
Sey																			15.0 15.0	2
																			14.8	2
Segley (DET)																			10.7	1
Sewart 3-3 78 13-24 542 0-4 .000 3-4 .750 10 17 27 2 4-0 0 5 5 28 Lackson 3-0 64 11-25 .440 2-11 .182 3-375 5-6 .833 1 13 14 2 2-0 2 4 1 12 Lockson 3-0 64 11-25 .440 2-11 .182 .375 5-6 .833 1 13 14 2 2-0 2 4 1 12 Lackson 3-0 51 7-17 .412 .368 .375 5-6 .833 1 13 14 2 2-0 2 4 1 12 Lackson 2-2 49 5-118 .278 .278 2-9 .222 0-0 0 3 3 1 6 0 3 3 0 12 Lockson 3-1 75 7-18 .389 2-8 .250 1-2 .500 3 3 6 7 1-0 3 4 3 17 Sarza 2-0 16 3-8 .375 0-2 .000 3-6 .500 3 1 4 1 1-0 2 0 2 9 MacBruder 2-0 17 3-6 .500 3-5 .800 0-0 1 3 4 0 1-0 1 1 0 9 Stanley 1-0 18 1-7 .143 0-2 .000 2-2 .1000 1 1 2 0 0-0 0 0 0 4 Alayes 3-3 75 5-22 227 0-6 .000 0-0 2 7 9 10 7-0 5 6 0 10 PISTONS 4 960 142-349 .407 28-122 .230 .53-72 .736 42 131 173 73 78-0 31 74 23 365 5 BULLS VS. PISTONS N OVERTIME: DATE	Bagley (TOT)	1-1	28	4-8		1-2	.500	1-2	.500		4		1	4-0		1	0		10.0	1
Llackson 3-0 64 11-25 440 2-11 1.182 3-4 7.50 3 5 8 4 9-0 3 9 1 27																			10.0	1
Lyles 3-0 51 7-17																			9.7 9.0	1
H. Diallo 4-1 61 12-24 5.00 1-4 250 4-4 1.000 1 10 11 4 8-0 5 2 1 28																			7.3	1
E. Jackson 2-2 49 5-18 278 2-9 222 0-0 — 0 3 3 3 1 6-0 0 3 3 0 12 10 10 10 10 10 10 10 10 10 10 10 10 10																			7.3	1
Dispert 3-1 75 7-18 389 2-8 250 1-2 5.00 3 3 6 7 1-0 3 4 3 17	Lee	3-0	52	6-16	.375	0-1	.000	7-8	.875	1	5	6	4	1-0	1	3	1	19	6.3	1
Barza 2-0 16 3-8 .375 0-2 .000 3-6 .500 3 1 4 1 1-0 2 0 2 9 9 McBruder 2-0 17 3-6 .500 3-5 .500 0-0 1 3 4 0 1-0 1 1 0 9 8 8 8 8 8 8 9 1 1 2 0 0 0 0 0 0 0 0 0 0 0 0 0 0 0 0 0																			6.0	
McGruder 2-0 17 3-6 5.00 3-5 5.00 0-0 1 3 4 0 1-0 1 1 0 9 9 1 1 1 1 0 9 9 1 1 1 1 0 9 9 1 1 1 1																			5.7	
Stranley																			4.5 4.5	
Algyes																			4.0	
PRISTONS 4 960 142-349 A07 28-122 230 53-72 .736 42 131 173 73 78-0 31 74 23 365 5 BULLS VS. PISTONS IN OVERTIME: DATE LOCATION SCORE DUIZO/67 Chicago 125-124 W DUIZO/68 New York 124-121 W DUIZO/68 New York 124-121 W DUIZO/68 Chicago 116-114 W DUIZO/68 Chicago 116-115 W DUIZO/68 Chicago 116-116 W DUIZO/68 Chicago 116-101 W DU																			3.3	
PISTONS 4 960 142-349 .407 28-122 .230 53-72 .736 42 131 173 73 78-0 31 74 23 365 \$ BULLS VS. PISTONS IN OVERTIME: DATE					.500		.000												2.0	
BULLS VS. PISTONS IN OVERTIME: DATE LOCATION SCORE W-L DATE Chicago 125-124 W 0.4/07/189 Chicago 112-114 L 101/07/189 Chicago 112-114 L 0.04/07/189 Chicago 112-114 U 0.4/07/189 Chicago 119-103 W 0.04/07/189 Chicago 119-104 W 0.04/07/189 Chicago 119-104 U 0.04/07/189 Chicago 119-104 U 0.04/07/189 Chicago 119-109 W 0.01/07/189 Chicago																			0.0	
DATE		•																	91.3 109.5	10 13
10/20/67 Chicago 125-124 W 0.4/07/89 Chicago 112-114 L 12/20/68 New York 124-121 W 11/11/92 Chicago 99-96 W 12/19/71 Chicago 115-114 W 0.4/22/93 Chicago 109-103 W 1/24/73 Chicago 114-112 W 0.2/15/96 Detroit 112-109 W 1/26/75 Detroit 93-102 L 0.3/31/98 Chicago 106-101 W 1/103/76 Chicago 97-93 W 0.4/19/103 Detroit 102-111 L 1/109/82 Detroit 123-128 L 0.4/11/05 Chicago 84-85 L 1/104/83 (2017) Chicago 147-138 W 12/26/10 Detroit 95-92 W 1/2/18/95 Chicago 139-126 W 0.4/15/12 Detroit 100-94 W	BULLS VS	. PIS	TONS	IN OVE	RTIM	E:														
02/20/68 New York 124-121 W 11/11/92 Chicago 98-96 W 02/19/71 Chicago 115-114 W 04/22/93 Chicago 109-103 W 11/24/73 Chicago 114-112 W 02/15/96 Detroit 112-109 W 01/28/75 Detroit 93-102 L 03/31/98 Chicago 106-101 W 04/03/76 Chicago 97-93 W 04/09/03 Detroit 102-111 L 02/09/92 Detroit 123-128 L 04/11/105 Chicago 84-85 L 01/04/83 (2017) Chicago 147-138 W 12/26/10 Detroit 95-92 W 02/12/85 Chicago 139-126 W 04/15/12 Detroit 100-94 W											ı									
12/19/71																	-			
1/24/73 Chicago 114-112 W 02/15/96 Detroit 112-109 W 1/26/75 Detroit 93-102 L 03/31/38 Chicago 106-101 W 1/4/03/76 Chicago 97-93 W 04/99/03 Detroit 102-111 L 1/20/9/82 Detroit 123-128 L 04/11/05 Chicago 84-85 L 1/10/4/83 (2017) Chicago 147-138 W 12/26/10 Detroit 55-92 W 1/21/2/85 Chicago 139-126 W 04/15/12 Detroit 100-94 W						W					}						W			
14/03/76 Chicago 97-93 W 04/09/03 Detroit 102-111 L 12/109/82 Detroit 123-128 L 04/101/05 Chicago 84-85 L 10/104/83 (20T) Chicago 147-138 W 12/26/10 Detroit 95-92 W 12/12/85 Chicago 139-126 W 04/16/12 Detroit 100-94 W	1/24/73		Chicag	go 114:	-112					02/15/96			Detroit	1						
12/09/82 Detroit 123-128 L 04/11/05 Chicago 84-85 L 11/04/83 (20T) Chicago 147-138 W 12/26/10 Detroit 95-92 W 12/12/85 Chicago 139-126 W 04/15/12 Detroit 100-94 W																				
13/04/83 (20T) Chicago 147-138 W 12/26/10 Detroit 95-92 W 12/12/85 Chicago 139-126 W 04/15/12 Detroit 100-94 W											}									
02/12/85 Chicago 139-126 W 04/15/12 Detroit 100-94 W																				
יסוסייקסי סיסויווו ובט־ובט זוי ווען ווען אוען שלווען אוען אוען אוען אוען אוען אוען אוען																				
1/21/87 Chicago 132-144 L 12/18/15 (40T) Chicago 144-147 L											40T)									
2/15/97 Detroit 123-127 L TOTALS 24 GAMES 14-10 (.6583)											/) (65 <u>0</u>	3)	



Overall: 10-L Home: 5-L Road: 7-L

CHICAGO VS. GOLDEN STATE 2021-22 SERIES: 2 GAMES, 0-2

DATE	SITE	BULLS	WARRIORS	BULLS HI-SCORER	WARRIORS HI-SCORER	BULLS HI-REBOUND	WARRIORS HI-REBOUND
11/12/21	CHI	93	119	LaVine - 23	Curry - 40	Johnson - 7	Looney - 10
01/14/22	GSW	96	138	White - 20	Kuminga - 25	Vučević - 14	Looney - 12
TOTALS Average	2	189 94.5	257 128.5				

BULLS ALL-TIME VS. WARRIORS: 84-78 (.519)

SEASON	HOME W-L	ROAD W-L	NEUTRAL W-L	SEASON	HOME W-L	ROAD NEG	UTRAL W-L	SEASON	HOME W-L	ROAD I	VEUTRAL W-L
(San Franci	isco)			1982-83	1-0	1-0		2001-02	1-0	0-1	
1966-67	2-2	0-1	1-3	1983-84	1-0	1-0		2002-03	1-0	0-1	
1967-68	1-3	1-1	0-2	1984-85	1-0	0-1		2003-04	1-0	0-1	
1968-69	1-2	3-1		1985-86	1-0	1-0		2004-05	1-0	0-1	
1969-70	1-1	2-1	1-0	1986-87	0-1	0-1		2006-07	1-0	0-1	
1970-71	1-2	2-0	1-0	1987-88	1-0	1-0		2007-08	0-1	1-0	
				1988-89	1-0	0-1		2008-09	1-0	1-0	
(Golden Sta	ate)			1989-90	1-0	1-0		2009-10	1-0	0-1	
1971-72	2-1	1-1	0-1	1990-91	1-0	0-1		2010-11	1-0	0-1	
1972-73	1-2	2-1		1991-92	0-1	1-0		2011-12	0-0	0-1	
1973-74	2-1	2-1		1992-93	1-0	1-0		2013-14	1-0	0-1	
1974-75	2-0	1-1		1993-94	1-0	1-0		2014-15	0-1	1-0	
1975-76	1-2	0-2		1994-95	1-0	1-0		2015-16	0-1	0-1	
1976-77	1-1	1-1		1995-96	1-0	1-0		2016-17	1-0	0-1	
1977-78	0-2	1-1		1996-97	1-0	1-0		2017-18	0-1	0-1	
1978-79	1-1	2-0		1997-98	1-0	1-0		2018-19	0-1	0-1	
1979-80	2-1	2-1		1998-99	0-0	0-0		2019-20	0-1	0-1	
1980-81	1-0	0-1		1999-00	0-1	0-1		2020-21	0-1	0-1	
1981-82	0-1	0-1		2000-01	0-1	0-1		2021-22	0-1	0-1	
								TOTALS	45-34	36-38	3-6

BIGGEST WIN/WORST LOSS:

LAST WIN/LOSS:

	DATE	LOCATION	SCORE	MARGIN	
Biggest Win (GS)	02/22/97	Chicago	120-87	33	
Worst Loss (GS)	11/24/17	Golden State	94-143	49	
Biggest Win (SF)	03/05/71	San Diego	130-103	27	
Worst Loss (SF)	02/05/70	Chicago	105-127	22	

	DATE	LOCATION	SCORE
Last Win:	03/02/17	Chicago	94-87
Last Loss:	01/14/22	Chicago	96-138

2021-2022 SEASON SERIES (0-2) CHICAGO BULLS VS. GOLDEN STATE

ZOZI ZOZZ SENSON SENIES (O Z) GINGNOO DOLES VS. GOLDEN STATE																			
PLAYER	G-GS	MIN	FG-FGA	PCT	3FG-FGA	PCT	FT-FTA	PCT	OFF	DEF	TOT	AST	PF-DQ	STL	TO I	BLK	PTS	AVG	HI
White	1-0	29	9-17	.529	2-9	.222	0-0		0	1	1	1	2-0	1	2	0	20	20.0	20
Vucevic	1-1	30	9-13	.692	1-4	.250	0-0		2	12	14	5	1-0	0	2	3	19	19.0	19
DeRozan	2-2	65	9-23	.391	1-3	.333	16-17	.941	1	3	4	12	4-0	2	3	0	35	17.5	18
LaVine	2-2	38	10-17	.588	2-4	.500	1-2	.500	1	6	7	0	3-0	1	8	0	23	11.5	23
Ball	2-2	60	7-23	.304	5-17	.294	1-1	1.000	1	4	5	6	3-0	4	7	1	20	10.0	15
A. Johnson	1-0	21	4-8	.500	0-1	.000	1-2	.500	3	4	7	0	0-0	1	1	0	9	9.0	9
Jones	1-0	21	3-3	1.000	1-1	1.000	2-2	1.000	2	4	6	1	1-0	1	1	0	9	9.0	9
Simonovic	1-0	7	3-5	.600	1-2	.500	1-3	.333	2	2	4	0	1-0	1	0	0	8	8.0	8
McKinnie	1-0	19	3-7	.429	0-2	.000	1-2	.500	1	2	3	0	2-0	0	0	1	7	7.0	7
Cook	1-0	12	2-3	.667	0-0		2-2	1.000	0	2	2	2	1-0	0	1	0	6	6.0	6
Caruso	1-0	25	2-5	.400	0-3	.000	0-0		0	3	3	5	4-0	1	1	0	4	4.0	4
Thomas	2-0	23	3-9	.333	2-7	.286	0-0		0	3	3	3	0-0	1	1	1	8	4.0	6
Dosunmu	2-0	48	2-11	.182	2-4	.500	0-2	.000	1	1	2	1	5-0	0	2	0	6	3.0	6
Green	1-1	16	1-5	.200	0-3	.000	1-2	.500	0	4	4	0	3-0	0	1	0	3	3.0	3
Bradley	2-1	28	1-7	.143	0-0		3-4	.750	3	5	8	3	1-0	0	2	-1	5	2.5	3
Brown	2-1	31	2-5	.400	1-3	.333	0-0		0	1	1	3	2-0	0	2	0	5	2.5	5
Dotson	1-0	8	1-4	.250	0-2	.000	0-1	.000	0	0	0	2	2-0	0	0	0	2	2.0	2
BULLS Warriors	2	480 480	71-165 98-187	.430 .524	18-65 34-88	.277 .386	29-40 27-33	.725 .818	17 21	57 73	74 94	44 66	35-0 32-0	13 27	34 23	7 8	189 257	94.5 128.5	96 138

2021-2022 SEASON SERIES (2-0) GOLDEN STATE WARRIORS VS. CHICAGO

PLAYER	G-GS	MIN	FG-FGA	PCT	3FG-FGA	PCT	FT-FTA	PCT	OFF	DEF	TOT	AST	PF-DQ	STL	TO .	BLK	PTS	AVG	HI
Curry	2-2	62	22-39	.564	13-27	.481	2-3	.667	0	6	6	7	1-0	2	7	1	59	29.5	40
Poole	2-2	60	13-31	.419	7-18	.389	3-3	1.000	0	2	2	7	4-0	3	6	0	36	18.0	22
Wiggins	2-2	57	13-26	.500	3-9	.333	7-11	.636	3	8	11	8	3-0	2	1	1	36	18.0	21
Kuminga	2-0	41	14-18	.778	2-5	.400	3-4	.750	0	4	4	4	8-0	1	0	3	33	16.5	25
Lee	1-0	27	4-8	.500	1-4	.250	2-2	1.000	1	4	5	0	1-0	1	1	0	11	11.0	11
Green	1-1	28	4-6	.667	1-1	1.000	0-0		1	8	9	7	3-0	1	2	0	9	9.0	9
Payton	1-0	21	3-6	.500	0-3	.000	2-2	1.000	2	3	5	0	3-0	3	0	0	8	8.0	8
Looney	2-2	45	5-10	.500	0-0		4-4	1.000	9	13	22	5	2-0	0	0	0	14	7.0	10
Porter	2-1	35	6-14	.429	2-6	.333	0-0		4	6	10	7	1-0	7	1	0	14	7.0	9
Iguodala	2-0	29	4-7	.571	1-3	.333	4-4	1.000	0	1	1	6	0-0	5	1	2	13	6.5	8
Bjelica	2-0	39	5-12	.417	2-7	.286	0-0		1	13	14	11	3-0	1	2	1	12	6.0	6
Toscano-Anders	on 2-0	18	3-7	.429	1-3	.333	0-0		0	3	3	2	1-0	1	1	0	7	3.5	7
Chiozza	1-0	12	1-1	1.000	1-1	1.000	0-0		0	1	1	2	1-0	0	1	0	3	3.0	3
Moody	1-0	6	1-2	.500	0-1	.000	0-0		0	1	1	0	1-0	0	0	0	2	2.0	2
WARRIORS Bulls	2	480 480	98-187 71-165	.524 .430	34-88 18-65	.386 .277	27-33 29-40	.818 .725	21 17	73 57	94 74	66 44	32-0 35-0	27 13	23 34	8 7	257 189	128.5 94.5	138 96

BULLS VS. WARRIORS IN OVERTIME:

DATE	LOCATION	SCORE	W-L	_
02/05/67	Chicago	141-142	L	
02/06/68	Chicago	124-126	L	
10/13/79	Golden State	102-96	W	
03/17/00 (20T)	Chicago	92-95	L	
02/28/04	Chicago	87-81	W	
02/09/07	Golden State	121-123	L	
12/11/09	Chicago	96-91	W	
01/27/15	Golden State	113-111	W	
TOTALS	8 GAMES		4-4 (.50	0



Overall: 1-W Home: 2-W Road: 1-L

CHICAGO VS. HOUSTON 2021-22 SERIES: 2 GAMES, 1-1

DATE	SITE	BULLS	ROCKETS	BULLS HI-SCORER	ROCKETS HI-SCORER	BULLS HI-REBOUND	ROCKETS HI-REBOUND
11/24/21	HOU	113	118	LaVine - 28	House Jr 18	Vučević - 13	Wood - 10
12/20/21	CHI	133	118	DeRozan - 26	Wood - 23	Vučević - 6	Wood - 11
TOTALS	2	246	236				
AVERAGE		123.0	118.0				

BULLS ALL-TIME VS. ROCKETS: 71-72 (.497)

SEASON	HOME W-L	ROAD W-L	NEUTRAL W-L	SEASON	HOME W-L	ROAD W-L	NEUTRAL W-L	SEASON	HOME W-L	ROAD W-L	NEUTRAL W-L
(San Diego)				1984-85	0-1	0-1		2003-04	0-1	0-1	
1967-68	2-1	2-2	0-1	1985-86	1-0	0-1		2004-05	0-1	0-1	
1968-69	2-1	1-2		1986-87	0-1	0-1		2005-06	0-1	1-0	
1969-70	2-1	0-3	1-0	1987-88	1-0	1-0		2006-07	0-1	0-1	
1970-71	3-0	2-0	1-0	1988-89	1-0	0-1		2007-08	0-1	0-1	
				1989-90	1-0	0-1		2008-09	1-0	0-1	
(Houston)				1990-91	0-1	0-1		2009-10	1-0	1-0	
1971-72	2-1	1-0	2-0	1991-92	1-0	0-1		2010-11	1-0	1-0	
1972-73	2-0	2-0		1992-93	0-1	0-1		2011-12	0-1	0-0	
1973-74	2-0	2-0		1993-94	1-0	0-1		2012-13	0-1	0-1	
1974-75	2-0	0-2		1994-95	1-0	0-1		2013-14	1-0	0-1	
1975-76	1-1	0-2		1995-96	1-0	1-0		2014-15	1-0	0-1	
1976-77	1-1	0-2		1996-97	1-0	0-1		2015-16	1-0	1-0	
1977-78	2-0	1-1		1997-98	1-0	1-0		2016-17	0-1	0-1	
1978-79 1979-80	1-1 0-1	1-1 1-0		1998-99	0-0	0-0		2017-18	0-1	0-1	
1980-81	1-0	0-1		1999-00	0-1	0-1		2018-19	0-1	0-1	
1981-82	1-0	0-1		2000-01	0-1	0-1		2019-20	0-1		
1982-83	1-0	0-1		2001-02	1-0	1-0		2020-21	1-0	1-0	
1983-84	0-1	0-1		2001-02	1-0	0-1		2021-22	1-0	0-1	
				2002-00	1-0	U-I		TOTALS	45-26	22-45	4-1

LAST WIN/LOSS:

BIGGEST WIN/				
	DATE	LOCATION	SCORE	MARGIN
Biggest Win (HOU)	02/02/83	Chicago	129-76	53
Worst Loss (HOU)	03/26/00	Houston	78-123	45
Biggest Win (SD)	11/29/68	San Diego	110-89	21
Worst Loss (SD)	01/04/70	San Diego	121-140	19

	DATE	LOCATION	SCORE
Last Win:	12/20/21	Chicago	133-118
Last Loss:	11/24/21	Houston	113-118

2021-2022 SEASON SERIES (1-1) CHICAGO RIULIS VS. HOUSTON

LULI LU	LL UL	nooi	ULILLE	,,,,	UIIIUII	יטע טו	LLU IU.	11000	, ,,,										
PLAYER	G-GS	MIN	FG-FGA	PCT	3FG-FGA	PCT	FT-FTA	PCT	OFF	DEF	TOT	AST	PF-DQ	STL	TO	BLK	PTS	AVG	HI
LaVine	1-1	36	11-22	.500	3-9	.333	3-5	.600	0	2	2	4	2-0	1	3	1	28	28.0	28
DeRozan	2-2	68	17-37	.459	0-4	.000	9-9	1.000	0	8	8	13	2-0	1	2	0	43	21.5	26
Ball	2-2	72	13-23	.565	9-16	.563	3-3	1.000	0	10	10	13	8-0	7	5	3	38	19.0	19
McKinnie	1-0	29	6-10	.600	4-6	.667	0-0		2	3	5	1	3-0	0	0	1	16	16.0	16
Vucevic	2-2	56	14-34	.412	4-13	.308	0-0		2	17	19	8	8-1	1	2	3	32	16.0	18
White	2-0	46	8-20	.400	6-13	.462	5-5	1.000	2	4	6	4	3-0	0	2	0	27	13.5	24
Cook	1-0	17	2-3	.667	0-0		7-8	.875	1	0	1	0	2-0	0	2	0	11	11.0	11
Dosunmu	1-0	17	3-4	.750	0-0		2-2	1.000	0	0	0	0	0-0	2	- 1	0	8	8.0	8
Caruso	2-1	39	6-10	.600	3-5	.600	0-0		2	3	5	4	2-0	3	0	0	15	7.5	15
Green	2-2	54	6-11	.545	1-3	.333	0-0		4	5	9	5	8-0	2	2	1	13	6.5	9
Dotson	1-0	14	2-2	1.000	1-1	1.000	0-0		0	0	0	4	2-0	1	1	0	5	5.0	5
Bradley	2-0	17	3-4	.750	0-0		2-2	1.000	2	4	6	2	4-0	1	- 1	1	8	4.0	8
Simonovic	1-0	3	0-2	.000	0-0		2-2	1.000	1	0	1	0	0-0	0	0	0	2	2.0	2
Jones	1-0	11	0-2	.000	0-0		0-0		1	1	2	1	1-0	0	0	1	0	0.0	0
BULLS	2	480	91-184	.495	31-70	.443	33-36	.917	17	57	74	59	45-1	19	22	11	246	123.0	133
ROCKETS	2	480	86-162	.531	29-69	.420	35-46	.761	14	67	81	54	33-0	9	36	10	236	118.0	118

2021-2022 SEASON SERIES (1-1) HOUSTON ROCKETS VS. CHICAGO

PLAYER	G-GS	MIN	FG-FGA	PCT	3FG-FGA	PCT	FT-FTA	PCT	OFF	DEF	TOT	AST	PF-DQ	STL	TO	BLK	PTS	AVG	HI
Wood	2-2	61	14-28	.500	3-6	.500	8-11	.727	5	16	21	7	7-0	0	3	2	39	19.5	23
House	1-0	17	6-7	.857	4-4	1.000	2-2	1.000	1	3	4	1	1-0	1	- 1	2	18	18.0	18
Porter	1-1	37	5-13	.385	2-4	.500	2-4	.500	0	6	6	9	0-0	1	6	0	14	14.0	14
Brooks	2-1	49	9-20	.450	6-15	.400	2-2	1.000	1	2	3	5	2-0	2	0	1	26	13.0	15
Tate	2-2	44	11-23	.478	1-8	.125	1-3	.333	1	7	8	7	6-0	0	5	0	24	12.0	16
Green	1-1	11	4-5	.800	1-2	.500	2-2	1.000	0	2	2	1	0-0	0	0	0	11	11.0	11
Sengun	2-0	35	7-12	.583	3-4	.750	4-7	.571	3	6	9	4	6-0	2	6	0	21	10.5	13
Christopher	1-0	20	3-5	.600	0-1	.000	4-4	1.000	0	3	3	2	1-0	0	2	1	10	10.0	10
Gordon	2-2	59	8-15	.533	3-7	.429	1-1	1.000	0	1	1	8	0-0	1	3	1	20	10.0	10
Martin	2-0	39	8-12	.667	1-3	.333	3-4	.750	1	4	5	2	1-0	1	2	1	20	10.0	15
Mathews	2-1	54	6-11	.545	4-8	.500	2-2	1.000	1	8	9	3	8-0	1	1	1	18	9.0	12
Nwaba	1-0	15	2-3	.667	0-1	.000	2-2	1.000	0	4	4	2	1-0	0	- 1	1	6	6.0	6
Augustin	2-0	32	2-7	.286	1-6	.167	2-2	1.000	1	4	5	2	0-0	0	5	0	7	3.5	7
Queen	1-0	4	1-1	1.000	0-0		0-0		0	1	1	1	0-0	0	0	0	2	2.0	2
Garuba	1-0	4	0-0		0-0		0-0		0	0	0	0	0-0	0	0	0	0	0.0	0
ROCKETS	2	480	86-162	.531	29-69	.420	35-46	.761	14	67	81	54	33-0	9	36	10	236	118.0	118
BIILLS	2	480	91-184	.495	31-70	443	33-36	.917	17	57	74	59	45-1	19	22	11	24G	123.0	133

BULLS VS. ROCKETS IN OVERTIME:

02/03/17	Houston	117-121	L
12/04/10	Chicago	119-116	W
01/20/06 (20T)	Chicago	108-109	L
03/16/02 (20T)	Houston	114-112	W
12/09/83	Chicago	112-115	L
DATE	LOCATION	SCORE	W-L



Overall: 3-W Home: 1-W Road: 4-W

CHICAGO VS. INDIANA 2021-22 SERIES: 4 GAMES, 3-1

DATE	SITE	BULLS	PACERS	BULLS HI-SCORER	PACERS HI-SCORER	BULLS HI-REBOUND	PACERS HI-REBOUND
11/22/21	CHI	77	109	DeRozan – 18	Sabonis – 21	Ball/Bradley/White - 5	Sabonis – 11
12/26/21	CHI	113	105	LaVine – 32	LaVert – 27	Vučević – 15	Sabonis – 16
12/31/21	IND	108	106	DeRozan – 28	LeVert – 27	Vučević – 16	Sabonis-14
02/04/22	IND	122	115	Vučević – 36	LeVert – 42	Vučević – 17	Taylor – 14
TOTALS	4	420	435				
AVERAGE		105	108.8				

RILLIS ALL-TIME US DACERS: 102-07 (512)

SEASON	HOME W-L	ROAD W-L	NEUTRAL W-L	SEASON	HOME W-L	ROAD W-L	NEUTRAL W-L	SEASON	HOME W-L	ROAD W-L	NEUTRAL W-L
1976-77	2-0	0-2		1995-96	1-1	1-1		2014-15	1-1	1-1	
1977-78	2-0	1-1		1996-97	2-0	2-0		2015-16	2-0	1-1	
1978-79	2-0	0-2		1997-98	1-1	1-1		2016-17	2-0	0-2	
1979-80	0-1	0-1		1998-99	0-1	0-2		2017-18	1-1	0-2	
1980-81	1-1	2-1		1999-00	1-1	0-2		2018-19	0-2	0-2	
1981-82	3-0	0-3		2000-01	0-2	0-2		2019-20	0-2	0-2	
1982-83	2-1	2-1		2001-02	0-2	0-2		2020-21	0-1	2-0	
1983-84	2-1	1-2		2002-03	2-0	0-2		2021-22	1-1	2-0	
1984-85	1-2	1-2		2003-04	1-1	0-2					
1985-86	2-1	1-2		2004-05	2-0	0-2		TOTALS	67-31	35-66	
1986-87	2-0	1-2		2005-06	1-1	1-1					
1987-88	2-1	1-2		2006-07	2-0	1-1					
1988-89	3-0	1-2		2007-08	1-1	1-1					
1989-90	2-0	0-3		2008-09	2-0	0-2					
1990-91	3-0	1-1		2009-10	2-0	1-1					
1991-92	1-1	2-0		2010-11	2-0	1-1					
1992-93	2-0	3-0		2011-12	1-1	1-0					
1993-94	2-1	2-0		2012-13	1-1	0-2					
1994-95	2-0	0-2		2013-14	2-0	0-2					

BIGGEST V	VIIV/				SCORE	MAR	new .		LAST	WIN	/LU3	3: DAT	-	LOCAT	ION	cci	ODE		
Biggest Win		DATE 03/13/		CATION icago	122-90	<i>MA</i> 13			Last W	n.		02/0		Indian		SCI 122			
Vorst Loss		03/28		liana	89-140	5			Last Lo			11/22		Chicag		77-1			
าการ ากา	2 61	.ucon	ernir	. /2 1	\ euren	co ni	u i e ue	INDI	A NI A										
2021-202 PLAYER	<mark>Z SE</mark> G-GS	MIN MIN	FG-FGA	PCT	3FG-FGA	PCT	FT-FTA	. IUUII. PCT	AINA OFF	DEF	TOT	AST	PF-DC	STL	TO	BLK	PTS	AVG	h
DeRozan	4-4	136	36-86	.419	2-9	.222	27-30	.900	4	8	12	18	12-0	7	15	DLN 1	101	25.3	3
LaVine	3-3	95	26-53	.491	8-19	.421	6-9	.667	2	10	12	12	5-0	2	11	3	66	22.0	3
Vucevic	3-3	104	29-47	.617	5-12	.417	3-7	.429	6	42	48	11	8-0	2	4	5	66	22.0	3
White	3-3	91	12-31	.387	6-14	.429	6-7	.857	Ū	9	9	8	11-0	3	3	2	36	12.0	2
Green	4-3	107	12-19	.632	1-4	.250	9-10	.900	4	11	15	5	8-0	5	1	3	34	8.5	1
Dosunmu	4-1	106	12-18	.667	3-6	.500	4-8	.500	0	5	5	17	7-0	2	5	3	31	7.8	1
lones	2-0	33	5-6	.833	1-1	1.000	4-6	.667	2	5	7	0	3-0	1	0	0	15	7.5	
Thomas	4-0	78	9-26	.346	6-19	.316	4-4	1.000	0	8	8	3	2-0	1	0	0	28	7.0	1
Brown	4-1	89	8-23	.348	2-8	.250	2-3	.667	1	12	13	5	5-0	1	0	0	20	5.0	
Hill (TOT)	1-0	19	2-6	.333	1-5	.200	0-0		2	2	4	0	2-0	0	0	0	5	5.0	
Hill (CHI)	1-0	19	2-6	.333	1-5	.200	0-0		2	2	4	0	2-0	0	0	0	5	5.0	
Bradley	2-1	25	3-4	.750	0-0		0-0		3	8	11	1	2-0	0	0	0	6	3.0	
Cook	3-0	32	3-6	.500	0-0		3-4	.750	1	9	10	0	6-0	2	1	1	9	3.0	
Dotson	1-0	7	1-3	.333	0-2	.000	0-0		0	3	3	0	0-0	0	0	0	2	2.0	
Simonovic	1-0	7	0-1	.000	0-1	.000	1-2	.500	0	1	1	0	0-0	0	1	0	1	1.0	
Ball	1-1	25	0-7	.000	0-4	.000	0-0		0	5	5	2	1-0	0	1	1	0	0.0	
A. Johnson	1-0	5	0-1	.000	0-0		0-0		0	0	0	0	0-0	1	0	0	0	0.0	
BULLS Pacers	4	960 960	158-337 166-370		35-104 41-119	.337 .345	69-90 62-77	.767 .805	25 52	138 144	163 196	82 98	72-0 72-0		44 52	19 28	420 435	105.0 108.8	12: 11:
2021-202	2 SE	ASON	SERIES	S (1-3)) INDIAN	IA PA	CERS V	S. CHI	CAGO										
PLAYER	G-GS	MIN	FG-FGA	PCT	3FG-FGA	PCT	FT-FTA	PCT	OFF	DEF	TOT	AST	PF-DC	STL	TO	BLK	PTS	AVG	Н
LeVert	4-4	137	45-79	.570	5-20	.250	13-17	.765	4	13	17	25	9-0	3	9	3	108	27.0	4
Taylor	1-1	38	9-17	.529	1-2	.500	2-2	1.000	8	6	14	5	5-0	0	3	0	21	21.0	2
Sabonis	3-3	101	21-45	.467	1-5	.200	16-19	.842	17	24	41	15	8-0	4	7	2	59	19.7	2
Brogdon	1-1	29	4-9	.444	2-5	.400	6-6	1.000	0	4	4	7	1-0	1	1	2	16	16.0	1
Turner	3-3	79	16-32	.500	3-9	.333	6-9	.667	4	17	21	4	11-0	1	0	7	41	13.7	1
Duarte	3-2	79	15-36	.417	6-13	.462	1-4	.250	1	12	13	7	4-0	3	6	1	37	12.3	1
Holiday	4-4	121	17-39	.436	14-28	.500	1-2	.500	0	10	10	7	7-0	7	6	1	49	12.3	1
Washington	3-1	69	11-31	.355	3-14	.214	2-2	1.000	1	12	13	8	1-0	2	3	1	27	9.0	1
Craig Brissett	4-1 4-0	110 67	11-22 7-19	.500 .368	2-7 1-5	.286 .200	2-2 5-6	1.000 .833	6 5	20 9	26 14	7	10-0 3-0	2	5 0	7	26 20	6.5 5.0	1
Martin	2-0	27	7-19 4-9	.444	1-0	.250	0-0	.000	0	2	2	2	2-0	1	0	0	20 9	4.5	
McConnell	1-0	21	1-4	.250	0-0	.200	2-2	1.000	3	3	6	3	1-0	0	1	0	4	4.0	
McGonnen Stephenson (TOT)		28	3-10	.300	1-2	.500	2-2	1.000	0	3	3	5	3-0	0	4	0	9	3.0	
Stephenson (IND)		11	1-7	.143	1-2	.500	2-2	1.000	Ö	1	1	3	2-0	0	3	0	5	5.0	
Lamb	2-0	16	2-7	.286	1-3	.333	0-0		Ö	2	2	2	0-0	Ö	Ö	Ö	5	2.5	
Perry (TOT)	1-0	10	1-1	1,000	0-0		0-0		Ō	1	1	0	3-0	n	0	n	2	2.0	
Perry (IND)	1-0	10	1-1	1.000	0-0		0-0		Ō	1	1	Ō	3-0	Ō	Ō	Ō	2	2.0	
Sykes	1-0	11	1-3	.333	0-2	.000	0-0		0	1	1	0	1-0	0	1	0	2	2.0	
Wanamaker	2-0	15	0-1	.000	0-0		4-4	1.000	0	2	2	0	1-0	0	2	0	4	2.0	
Bitadze	2-0	11	0-5	.000	0-0		0-0		3	4	7	0	2-0	0	1	0	0	0.0	
Hinton	1-0	2	0-1	.000	0-0		0-0		0	0	0	0	0-0	0	1	0	0	0.0	
Jackson	2-0	6	0-3	.000	0-0		0-0		0	1	1	0	1-0	0	0	2	0	0.0	
PACERS	4	960	166-370	.449	41-119	.345	62-77	.805	52	144	196	98	72-0	26	52	28	435	108.8	118
BULLS	4	960	158-337	.469	35-104	.337	69-90	.767	25	138	163	82	72-0	27	44	19	420	105.0	12
BULLS VS.	PA																		
DATE		LOCAT		ORE	W-L														
12/08/81		Chicag		1-116	W														
01/14/83		Indian		3-123	W														
03/19/95		Indian		-103	L														
03/18/11		Indian		3-115	L														
2/30/15		Chicag	go 10:	2-100	W														
01/04/19		Chicag	go 116	i-119	L														
01/29/20		Indian	a 10	6-115	L														
			. 10	110	18/4														
02/15/21		Indian	a 121	J-112	Wt														



Overall: 2-W Home: 1-W Road: 1-W

CHICAGO VS. L.A. CLIPPERS 2021-22 SERIES: 2 GAMES, 2-0

DATE	SITE	BULLS	CLIPPERS	BULLS HI-SCORER	CLIPPERS HI-SCORER	BULLS HI-REBOUND	CLIPPERS HI-REBOUND
11/14/21	LAC	100	90	DeRozan - 35	George - 27	Caruso - 9	George - 11
03/31/22-0T	CHI	135	130	DeRozan - 50	Jackson - 34	Vučević - 14	Zubac - 9
TOTALS Average	2	235 117.5	220 110.0				

BULLS ALL-TIME VS. CLIPPERS: 68-55 (.553)

SEASON	HOME W-L	ROAD W-L	NEUTRAL W-L	SEASON	HOME W-L	ROAD W-L	NEUTRAL W-L	SEASON	HOME W-L	ROAD W-L	NEUTRAL W-L
(Buffalo)				1986-87	1-0	1-0		2007-08	0-1	1-0	
1970-71	2-0	1-0	1-0	1987-88	1-0	1-0		2008-09	1-0	1-0	
1971-72	2-0	1-1		1988-89	1-0	0-1		2009-10	0-1	0-1	
1972-73	2-0	0-2	1.0	1989-90	1-0	0-1		2010-11	0-1	1-0	
1973-74	2-0	0-1	1-0	1990-91	1-0	1-0		2011-12	0-0	1-0	
1974-75	2-0	1-1		1991-92	1-0	1-0		2012-13	0-1	0-1	
1975-76	0-2	1-1		1992-93	1-0	1-0		2013-14	0-1	0-1	
1976-77	2-0	1-1		1993-94	1-0	1-0		2014-15	0-1	1-0	
1977-78	0-2	1-1		1994-95	0-1	1-0		2015-16	1-0	0-1	
(0 D:	`			1995-96	1-0	1-0		2016-17	0-1	0-1	
(San Diego		0.0		1996-97	1-0	1-0		2017-18	0-1	0-1	
1978-79	0-2	0-2		1997-98	1-0	1-0		2018-19	0-1	0-1	
1979-80	3-0	1-2		1998-99	0-0	1-0		2019-20	1-0		
1980-81	1-0	0-1		1999-00	1-0	1-0		2020-21	0-1	0-1	
1981-82	1-0	1-0		2000-01	0-1	0-1		2021-22	1-0	1-0	
1982-83	1-0	0-1		2001-02	0-1	0-1		TOTALS	38-22	28-33	2-0
1983-84	1-0	0-1		2002-03	0-1	0-1					
(1 1)			2003-04	1-0	0-1					
(Los Angel		1.0		2004-05	0-1	0-1					
1984-85	1-0	1-0		2005-06	0-1	1-0					
1985-86	1-0	0-1		2006-07	0-1	0-1					

BIGGEST	///////////////////////////////////////								LAST	WIN/	LUS								
Biggest Win (I Worst Loss (L		DATE 12/14/9 11/24/13) Ch	ATION icago s Angeles	SCORE 128-88 82-121	MARE 40 39	iIN		Last Win Last Los			DATE 03/31/ 02/12/	22	LOCATI Chicag Chicag	10		ire -130 (0 -125	IT)	
Biggest Win (S Worst Loss (S		11/06/8 02/17/8		icago n Diego	114-93 95-128	21 33													
Biggest Win (E Worst Loss (B		02/05/1 11/06/71		icago ffalo	130-96 90-115	34 31													
2021-202				<u> </u>															
PLAYER DeRozan	G-GS 2-2	MIN 81	FG-FGA 29-42	РСТ .690	3FG-FGA 3-3	PCT 1.000	FT-FTA 24-26	PCT .923	0FF	DEF 11	TOT 12	AST	PF-DQ 7-0	STL	TO	BLK O	<i>PTS</i> 85	AVG 42.5	HI 50
LaVine	2-2	79	16-44	.364	7-19	.368	11-14	.786	Ö	12	12	7	3-0	i	6	Ö	50	25.0	29
Vucevic	1-1	40	9-19	.474	3-5	.600	1-2	.500	5	9	14	1	2-0	Ó	2	Ō	22	22.0	22
White	1-0	23	5-12	.417	1-7	.143	0-0		Ō	1	1	1	2-0	Ō	Ō	Ō	11	11.0	11
Ball	1-1	34	4-14	.286	2-6	.333	0-0		1	4	5	3	4-0	3	2	0	10	10.0	10
Williams	1-0	37	4-4	1.000	2-2	1.000	0-0		3	9	12	Ō	2-0	1	Ō	2	10	10.0	10
Thompson (TOT)	3-0	44	9-17	.529	1-1	1.000	4-6	.667	6	10	16	2	5-0	1	1	Ō	23	7.7	11
Thompson (CHI)	1-0	12	2-5	.400	0-0		0-2	.000	3	3	6	ī	0-0	Ö	Ö	Ö	4	4.0	4
Caruso	2-2	72	5-19	.263	2-9	.222	2-2	1.000	4	8	12	12	5-0	3	1	1	14	7.0	7
Dosunmu	2-1	42	6-12	.500	0-4	.000	0-0		Ô	6	6	4	4-N	2	4	1	12	6.0	8
Green	2-0	34	5-9	.556	1-2	.500	0-0		2	2	4	2	3-0	2	Ö	i	11	5.5	9
Bradlev	1-1	24	2-5	.400	0-0		0-0		1	4	5	Ō	3-0	1	2	1	4	4.0	4
Jones -	1-0	18	1-2	.500	0-0		0-0		Ó	1	1	1	2-0	i	2	i	2	2.0	2
Brown	1-0	9	0-1	.000	0-1	.000	0-0		Ö	5	5	Ċ	0-0	Ó	Ō	Ö	Ō	0.0	Ō
BULLS	2	505	88-188	.468	21-58	.362	38-46	.826	20	75	95	43	37-0		23	7	235	117.5	135
CLIPPERS	2	505	74-171	.433	27-70	.386	45-47	.957	13	71	84	42	39-0		32	12	220	110.0	130
2021-202 Player	G-GS	MIN	FG-FGA	PCT	3FG-FGA	PCT	FT-FTA	PCT	OFF	DEF	TOT	AST	PF-DQ			BLK	PTS		HI
George	2-2	73	14-45	.311	4-19	.211	17-18	.944	1	14	15	9	5-0	4	8	1	49	24.5	27
Jackson	2-2	75	16-40			.450													
Bledsoe				.400	9-20		6-6	1.000	2	3	5	9	6-0	2	5	0	47	23.5	34
	1-1	36	7-14	.500	2-4	.500	5-5	1.000	1	5	6	3	2-0	0	4	0	21	21.0	34 21
Morris	1-1	36 39	7-14 7-12	.500 .583	2-4 1-3	.500 .333	5-5 5-6	1.000 .833	1 0	5 4	6 4	3	2-0 1-0	0 1	4	0	21 20	21.0 20.0	34 21 20
Morris Powell (TOT)	1-1 2-2	36 39 69	7-14 7-12 13-21	.500 .583 .619	2-4 1-3 7-8	.500 .333 .875	5-5 5-6 7-8	1.000 .833 .875	1 0 2	5 4 4	6 4 6	3 4 3	2-0 1-0 3-0	0 1 1	4 1 4	0	21 20 40	21.0 20.0 20.0	34 21 20 22
Morris Powell (TOT) Batum	1-1 2-2 2-2	36 39 69 73	7-14 7-12 13-21 7-13	.500 .583 .619 .538	2-4 1-3 7-8 5-11	.500 .333 .875 .455	5-5 5-6 7-8 3-3	1.000 .833 .875 1.000	1 0 2 0	5 4 4 12	6 4 6 12	3 4 3 4	2-0 1-0 3-0 6-0	0 1 1 3	4 1 4 4	0 0 0 4	21 20 40 22	21.0 20.0 20.0 11.0	34 21 20 22 17
Morris Powell (TOT) Batum Covington (TO	1-1 2-2 2-2 T)3-2	36 39 69 73 78	7-14 7-12 13-21 7-13 9-13	.500 .583 .619 .538 .692	2-4 1-3 7-8 5-11 6-10	.500 .333 .875 .455 .600	5-5 5-6 7-8 3-3 4-4	1.000 .833 .875 1.000 1.000	1 0 2 0 2	5 4 4 12 12	6 4 6 12 14	3 4 3 4 6	2-0 1-0 3-0 6-0 7-0	0 1 1 3 5	4 1 4 4 3	0 0 0 4 3	21 20 40 22 28	21.0 20.0 20.0 11.0 9.3	34 21 20 22 17 11
Morris Powell (TOT) Batum Covington (TO Covington (LAI	1-1 2-2 2-2 T)3-2 C)1-0	36 39 69 73 78 22	7-14 7-12 13-21 7-13 9-13 2-2	.500 .583 .619 .538 .692 1.000	2-4 1-3 7-8 5-11 6-10 1-1	.500 .333 .875 .455 .600 1.000	5-5 5-6 7-8 3-3 4-4 2-2	1.000 .833 .875 1.000 1.000 1.000	1 0 2 0 2 1	5 4 4 12 12 12 3	6 4 6 12 14 4	3 4 3 4 6	2-0 1-0 3-0 6-0 7-0 2-0	0 1 1 3 5 0	4 1 4 4 3 0	0 0 0 4 3	21 20 40 22 28 7	21.0 20.0 20.0 11.0 9.3 7.0	34 21 20 22 17 11 7
Morris Powell (TOT) Batum Covington (TO' Covington (LAI Kennard	1-1 2-2 2-2 T)3-2 C)1-0 2-0	36 39 69 73 78 22	7-14 7-12 13-21 7-13 9-13 2-2 5-14	.500 .583 .619 .538 .692 1.000	2-4 1-3 7-8 5-11 6-10 1-1 3-8	.500 .333 .875 .455 .600 1.000 .375	5-5 5-6 7-8 3-3 4-4 2-2 3-3	1.000 .833 .875 1.000 1.000 1.000 1.000	1 0 2 0 2 1 1	5 4 4 12 12 3 7	6 4 6 12 14 4 8	3 4 3 4 6 1 2	2-0 1-0 3-0 6-0 7-0 2-0 1-0	0 1 3 5 0	4 1 4 4 3 0	0 0 0 4 3 1	21 20 40 22 28 7 16	21.0 20.0 20.0 11.0 9.3 7.0 8.0	34 21 20 22 17 11 7
Morris Powell (TOT) Batum Covington (TO' Covington (LAI Kennard Zubac	1-1 2-2 2-2 T)3-2 C)1-0 2-0 2-2	36 39 69 73 78 22 46 55	7-14 7-12 13-21 7-13 9-13 2-2 5-14 6-11	.500 .583 .619 .538 .692 1.000 .357	2-4 1-3 7-8 5-11 6-10 1-1 3-8 0-0	.500 .333 .875 .455 .600 1.000 .375	5-5 5-6 7-8 3-3 4-4 2-2 3-3	1.000 .833 .875 1.000 1.000 1.000 1.000 1.000	1 0 2 0 2 1 1 4	5 4 4 12 12 3 7	6 4 6 12 14 4 8	3 4 3 4 6 1 2	2-0 1-0 3-0 6-0 7-0 2-0 1-0 6-0	0 1 1 3 5 0 1	4 1 4 3 0 0 6	0 0 0 4 3 1 0 4	21 20 40 22 28 7 16	21.0 20.0 20.0 11.0 9.3 7.0 8.0 7.5	34 21 20 22 17 11 7 11
Morris Powell (TOT) Batum Covington (TO' Covington (LAI Kennard Zubac Mann	1-1 2-2 2-2 1)3-2 1)1-0 2-0 2-2 2-0	36 39 69 73 78 22 46 55	7-14 7-12 13-21 7-13 9-13 2-2 5-14 6-11 5-11	.500 .583 .619 .538 .692 1.000 .357 .545	2-4 1-3 7-8 5-11 6-10 1-1 3-8 0-0 2-4	.500 .333 .875 .455 .600 1.000 .375 	5-5 5-6 7-8 3-3 4-4 2-2 3-3 3-3 0-0	1.000 .833 .875 1.000 1.000 1.000 1.000 1.000	1 0 2 0 2 1 1 4 2	5 4 12 12 3 7 12 6	6 4 6 12 14 4 8 16 8	3 4 3 4 6 1 2 2	2-0 1-0 3-0 6-0 7-0 2-0 1-0 6-0	0 1 3 5 0 1 1	4 1 4 3 0 0 6 3	0 0 0 4 3 1 0 4	21 20 40 22 28 7 16 15	21.0 20.0 20.0 11.0 9.3 7.0 8.0 7.5 6.0	34 21 20 22 17 11 7 11 11
Morris Powell (TOT) Batum Covington (TO' Covington (LAI Kennard Zubac Mann Hartenstein	1-1 2-2 2-2 T)3-2 C)1-0 2-0 2-2 2-0 2-0	36 39 69 73 78 22 46 55 52	7-14 7-12 13-21 7-13 9-13 2-2 5-14 6-11 5-9	.500 .583 .619 .538 .692 1.000 .357	2-4 1-3 7-8 5-11 6-10 1-1 3-8 0-0 2-4 0-0	.500 .333 .875 .455 .600 1.000 .375	5-5 5-6 7-8 3-3 4-4 2-2 3-3 3-3 0-0	1.000 .833 .875 1.000 1.000 1.000 1.000 1.000	1 0 2 0 2 1 1 4 2	5 4 4 12 12 3 7 12 6	6 4 6 12 14 4 8 16 8	3 4 3 4 6 1 2 5	2-0 1-0 3-0 6-0 7-0 2-0 1-0 6-0 6-0 4-0	0 1 1 3 5 0 1 1 1	4 1 4 3 0 6 3 0	0 0 0 4 3 1 0 4 0 2	21 20 40 22 28 7 16 15 12	21.0 20.0 20.0 11.0 9.3 7.0 8.0 7.5 6.0 5.5	34 21 20 22 17 11 7 11 8
Morris Powell (TOT) Batum Covington (TO' Covington (LAI Kennard Zubac Mann Hartenstein Coffey CLIPPERS	1-1 2-2 2-2 T)3-2 C)1-0 2-0 2-0 2-0 2-0	36 39 69 73 78 22 46 55 52 32 1	7-14 7-12 13-21 7-13 9-13 2-2 5-14 6-11 5-9 0-0	.500 .583 .619 .538 .692 1.000 .357 .545 .455 .556	2-4 1-3 7-8 5-11 6-10 1-1 3-8 0-0 2-4 0-0 0-0	.500 .333 .875 .455 .600 1.000 .375 .500	5-5 5-6 7-8 3-3 4-4 2-2 3-3 3-3 0-0 1-1 0-0	1.000 .833 .875 1.000 1.000 1.000 1.000 1.000 	1 0 2 0 2 1 1 4 2 1 0	5 4 4 12 12 3 7 12 6 5 0	6 4 6 12 14 4 8 16 8 6 0	3 4 3 4 6 1 2 2 5 2 1	2-0 1-0 3-0 6-0 7-0 2-0 1-0 6-0 6-0 4-0 0-0	0 1 3 5 0 1 1 1 0	4 1 4 4 3 0 0 6 3 0 0	0 0 0 4 3 1 0 4 0 2 0	21 20 40 22 28 7 16 15 12 11 0	21.0 20.0 20.0 11.0 9.3 7.0 8.0 7.5 6.0 5.5 0.0	34 21 20 22 17 11 7 11 8 7
Morris Powell (TOT) Batum Covington (TO' Covington (LAI Kennard Zubac Mann Hartenstein Coffey CLIPPERS BULLS	1-1 2-2 2-2 1)3-2 1)1-0 2-0 2-2 2-0 2-0 2-0	36 39 69 73 78 22 46 55 52 32 1	7-14 7-12 13-21 7-13 9-13 2-2 5-14 6-11 5-9 0-0 74-171 88-188	.500 .583 .619 .538 .692 1.000 .357 .545 .455 .556 	2-4 1-3 7-8 5-11 6-10 1-1 3-8 0-0 2-4 0-0 0-0 27-70 21-58	.500 .333 .875 .455 .600 1.000 .375 .500	5-5 5-6 7-8 3-3 4-4 2-2 3-3 3-3 0-0 1-1 0-0	1.000 .833 .875 1.000 1.000 1.000 1.000 1.000	1 0 2 0 2 1 1 4 2 1	5 4 4 12 12 3 7 12 6 5	6 4 6 12 14 4 8 16 8 6	3 4 3 4 6 1 2 2 5 2	2-0 1-0 3-0 6-0 7-0 2-0 1-0 6-0 6-0 4-0 0-0	0 1 3 5 0 1 1 1 0	4 4 4 3 0 6 3 0	0 0 4 3 1 0 4 0 2	21 20 40 22 28 7 16 15 12	21.0 20.0 20.0 11.0 9.3 7.0 8.0 7.5 6.0 5.5	34 21 20 22 17 11 7 11 8 7
Morris Powell (TOT) Batum Covington (TOT) Govington (LAI Kennard Zubac Mann Hartenstein Coffey CLIPPERS BULLS VS	1-1 2-2 2-2 [7]3-2 (2)1-0 2-0 2-2 2-0 2-0 2-0 2-0	36 39 69 73 78 22 46 55 52 32 1 505 505	7-14 7-12 13-21 7-13 9-13 2-2 5-14 6-11 5-11 5-9 0-0 74-171 88-188	.500 .583 .619 .538 .692 1.000 .357 .545 .455 .556 	2-4 1-3 7-8 5-11 6-10 1-1 3-8 0-0 2-4 0-0 0-0 27-70 21-58	.500 .333 .875 .455 .600 1.000 .375 .500	5-5 5-6 7-8 3-3 4-4 2-2 3-3 3-3 0-0 1-1 0-0	1.000 .833 .875 1.000 1.000 1.000 1.000 1.000 .957 .826	1 0 2 0 2 1 1 4 2 1 0	5 4 4 12 12 3 7 12 6 5 0	6 4 6 12 14 4 8 16 8 6 0	3 4 6 1 2 2 5 2 1 42 43	2-0 1-0 3-0 6-0 7-0 2-0 1-0 6-0 6-0 0-0	0 1 3 5 0 1 1 1 0 1 1 1 0	4 1 4 4 3 0 0 6 3 0 0 0 0 3 2 2 3	0 0 0 4 3 1 0 4 0 2 0	21 20 40 22 28 7 16 15 12 11 0	21.0 20.0 20.0 11.0 9.3 7.0 8.0 7.5 6.0 5.5 0.0	34 21 20 22 17 11 7 11 8 7
Morris Powell (TOT) Batum Covington (TO' Covington (LAI Kennard Zubac Mann Hartenstein Coffey CLIPPERS BULLS VS DATE	1-1 2-2 2-2 173-2 271-0 2-0 2-0 2-0 2-0 2-0 2-0	36 39 69 73 78 22 46 55 52 32 1 505 505 IPPERS	7-14 7-12 13-21 7-13 9-13 2-2 5-14 6-11 5-11 5-9 0-0 74-171 88-188	.500 .583 .619 .538 .692 1.000 .357 .545 .455 .556 	2-4 1-3 7-8 5-11 6-10 1-1 3-8 0-0 2-4 0-0 0-0 27-70 21-58 E:	.500 .333 .875 .455 .600 1.000 .375 .500	5-5 5-6 7-8 3-3 4-4 2-2 3-3 3-3 0-0 1-1 0-0	1.000 .833 .875 1.000 1.000 1.000 1.000 1.000 .957 .826	1 0 2 0 2 1 1 4 2 1 0 13 20	5 4 4 12 12 3 7 12 6 5 0	6 4 6 6 12 14 4 8 8 16 8 6 0 0 844 95 Los	3 4 6 1 2 2 5 2 1 42 43	2-0 1-0 3-0 6-0 7-0 2-0 1-0 6-0 6-0 4-0 0-0 39-0	0 1 1 3 5 0 1 1 1 1 0 1 1 1 1 5 1 1 1 1 1 1 1 1	4 1 4 4 3 0 0 6 3 0 0 0 0 0 0 0	0 0 0 4 3 1 0 4 0 2 0	21 20 40 22 28 7 16 15 12 11 0	21.0 20.0 20.0 11.0 9.3 7.0 8.0 7.5 6.0 5.5 0.0	34 21 20 22 17 11 7 11 8 7
Morris Powell (TOT) Batum Covington (TO Covington (LAI Kennard Zubac Mann Hartenstein Coffey CLIPPERS BULLS VS DATE 01/18/69	1-1 2-2 2-2 173-2 173-2 1071-0 2-0 2-2 2-0 2-0 2-0 2-0	36 39 69 73 78 22 46 55 52 32 1 505 505 LOCATION Chicago	7-14 7-12 13-21 7-13 9-13 2-2 5-14 6-11 5-9 0-0 74-171 88-188	.500 .583 .619 .538 .692 1.000 .357 .545 .455 .556 .433 .468	2-4 1-3 7-8 5-11 6-10 1-1 3-8 0-0 2-4 0-0 0-0 27-70 21-58 E: W-L	.500 .333 .875 .455 .600 1.000 .375 .500	5-5 5-6 7-8 3-3 4-4 2-2 3-3 3-3 0-0 1-1 0-0	1.000 .833 .875 1.000 1.000 1.000 1.000 1.000 1.000 1.000 1.000 1.000	1 0 2 0 2 1 1 4 2 1 0 13 20	5 4 4 12 12 3 7 12 6 5 0	6 4 6 6 12 14 4 8 16 8 6 0 0 844 95 Loss	3 4 3 4 6 1 2 2 5 2 1 4 4 4 4 4 4 3 4 4 6 1 2 2 2 5 4 4 4 4 4 4 4 4 4 4 4 4 4 4 4 4	2-0 1-0 3-0 6-0 7-0 1-0 6-0 6-0 4-0 0-0 39-0 1107	0 1 1 3 5 0 0 1 1 1 1 1 0 0 1 14 15 105 1002	4 1 4 4 3 0 0 0 6 3 3 0 0 0 0 0 0 0 0 0 0 0 0 0	0 0 0 4 3 1 1 0 0 4 0 2 0 0 12 7	21 20 40 22 28 7 16 15 12 11 0	21.0 20.0 20.0 11.0 9.3 7.0 8.0 7.5 6.0 5.5 0.0	34 21 20 22 17 11 7 11 8 7
Morris Powell (TOT) Batum Covington (TOT) Batum Covington (TOT) Covington (LAI Kennard Zubac Mann Hartenstein Coffey CLIPPERS BULLS VS DATE 01/18/69 11/04/73	2-2 2-2 1)3-2 1)3-2 2)1-0 2-0 2-2 2-0 2-0 2-0	36 39 69 73 78 22 46 55 52 32 1 505 505 LOCATION Chicago	7-14 7-12 13-21 7-13 9-13 2-2 5-14 6-11 5-9 0-0 74-171 88-188	.500 .583 .619 .538 .692 1.000 .357 .545 .455 .556 .433 .468 ERTIMO	2-4 1-3 7-8 5-11 6-10 1-1 3-8 0-0 2-4 0-0 0-0 27-70 21-58 E: W-L W	.500 .333 .875 .455 .600 1.000 .375 .500	5-5 5-6 7-8 3-3 4-4 2-2 3-3 3-3 0-0 1-1 0-0	1.000 .833 .875 1.000 1.000 1.000 1.000 1.000 .957 .826	1 0 2 0 2 0 2 1 1 1 4 2 1 0 0 13 20 12/04/93 /21/97 (20 4/02/04	5 4 4 12 12 3 7 12 6 5 0	6 4 6 6 12 14 4 8 16 8 6 0 0 884 95 Loss Chic	3 4 3 4 6 1 2 2 5 2 1 43 Angeles Angeles ago	2-0 1-0 3-0 6-0 7-0 2-0 1-0 6-0 4-0 0-0 39-0 1107 1111 1144	0 1 1 3 5 0 1 1 1 1 1 0 1 1 1 1 1 1 1 1 1 1 1 1	4 1 4 4 3 0 0 0 6 6 3 0 0 0 0 0 0 8 8 8 8 8 8 8 8 8 8 8 8 8	0 0 0 4 3 1 1 0 0 4 0 2 0 0 12 7	21 20 40 22 28 7 16 15 12 11 0	21.0 20.0 20.0 11.0 9.3 7.0 8.0 7.5 6.0 5.5 0.0	34 21 20 22 17 11 7 11 8 7
Morris Powell (TOT) Batum Covington (TOT) Bovington (TOT) Covington (LAI Kennard Zubac Mann Harrenstein Coffey CUPPERS BULLS VS DATE DI/I8/69	2-2 2-2 17)3-2 2-0 2-0 2-0 2-0 2-0 2-0	36 39 69 73 78 22 46 55 52 32 1 505 505 LOCATION Chicago	7-14 7-12 13-21 7-13 9-13 2-2 5-14 6-11 5-9 0-0 74-171 88-188	.500 .583 .619 .538 .692 1.000 .357 .545 .455 .556 .433 .468 ERTIMO	2-4 1-3 7-8 5-11 6-10 1-1 3-8 0-0 2-4 0-0 0-0 27-70 21-58 E: W-L	.500 .333 .875 .455 .600 1.000 .375 .500	5-5 5-6 7-8 3-3 4-4 2-2 3-3 3-3 0-0 1-1 0-0	1.000 .833 .875 1.000 1.000 1.000 1.000 1.000 1.000 1.000 1.000 1.000	1 0 2 0 2 1 1 4 2 1 0 13 20	5 4 4 12 12 3 7 12 6 5 0	6 4 6 6 12 14 4 8 16 8 6 0 0 844 95 Loss	3 4 3 4 6 1 2 2 5 5 2 1 1 442 43 Angeles ago ago	2-0 1-0 3-0 6-0 7-0 2-0 1-0 6-0 4-0 0-0 39-0 111- 114- 114- 115	0 1 1 3 5 0 0 1 1 1 1 1 0 0 1 14 15 105 1002	4 1 4 4 3 0 0 0 6 3 3 0 0 0 0 0 0 0 0 0 0 0 0 0	0 0 0 0 4 3 1 0 4 0 2 0 0 12 7	21 20 40 22 28 7 16 15 12 11 0	21.0 20.0 20.0 11.0 9.3 7.0 8.0 7.5 6.0 5.5 0.0	34 21 20 22 17 11 7 11 8 7

TOTALS

Los Angeles Location

118-120

SCORE

11/20/92

DATE

8-2 (.800)

9 GAMES



Overall: 2-W Home: 1-W Road: 1-W

CHICAGO VS. L.A. LAKERS 2021-22 SERIES: 2 GAMES, 2-0

DATE	SITE	BULLS	LAKERS	BULLS HI-SCORER	LAKERS HI-SCORER	BULLS HI-REBOUND	LAKERS HI-REBOUND Davis/Howard/Horton-Tucker/Westbrook - 6 James - 14
11/15/21	LAL	121	103	DeRozan - 38	Horton-Tucker-28	Bradley - 9	
12/19/21	CHI	115	110	DeRozan - 38	James - 31	Vučević - 13	
TOTALS Average	2	236 118.0	213 106.5				

BULLS ALL-TIME VS. LAKERS: 65-94 (.409)

SEASON	HOME	ROAD	NEUTRAL	SEASON	HOME	ROAD	NEUTRAL	SEASON	HOME	ROAD	NEUTRAL
	W-L	W-L	W-L		W-L	W-L	W-L		W-L	W-L	W-L
1966-67	3-1	3-2		1985-86	0-1	0-1		2004-05	1-0	0-1	
1967-68	0-2	1-3	0-2	1986-87	0-1	0-1		2005-06	0-1	1-0	
1968-69	2-2	1-2	0.2	1987-88	1-0	0-1		2006-07	1-0	0-1	
1969-70	2-0	1-2	1-0	1988-89	1-0	1-0		2007-08	0-1	0-1	
1970-71	2-1	0-3		1989-90	1-0	0-1		2008-09	0-1	0-1	
1971-72	0-2	1-1		1990-91	1-0	0-1		2009-10	0-1	0-1	
1972-73	1-2	0-3		1991-92	0-1	1-0		2010-11	1-0	0-1	
1973-74	1-2	0-3		1992-93	0-1	0-1		2011-12	0-0	1-0	
1974-75	1-1	2-0		1993-94	0-1	1-0		2012-13	1-0	0-1	
1975-76	2-1	1-1		1994-95	0-1	1-0		2013-14	1-0	1-0	
1976-77	2-0	1-1		1995-96	1-0	1-0		2014-15	1-0	0-1	
1977-78	1-1	1-1		1996-97	1-0	0-1		2015-16	1-0	1-0	
1978-79	0-2	1-1		1997-98	1-0	0-1		2016-17	0-1	1-0	
1979-80	0-3	1-2		1998-99	0-0	0-0		2017-18	0-1	0-1	
1980-81	0-1	1-0		1999-00	0-1	0-1		2018-19	0-1	0-1	
1981-82	1-0	1-0		2000-01	0-1	0-1		2019-20	0-1		
1982-83	0-1	0-1		2001-02	1-0	1-0		2020-21	0-1	0-1	
1983-84	0-1	0-1		2002-03	1-0	0-1		2021-22	1-0	1-0	
1984-85	0-1	1-0		2003-04	0-1	0-1		TOTALS	35-42	29-50	1-2

BIGGEST	*****				00005				LAST	*****	LUJ								
Biggest Win		DAT 02/18		CATION icago	SCORE 128-105	MAI 2	RGIN O		Last Wi	n.		DA1 12/19		L OCAT Chicad		115-	ORE		
DIYYESI WIII		01/28		icayo s Angele:		2			Last Los			01/23		Chicag		90-			
Worst Loss		11/18/0			s 78-106	2			Ld91 LU	55.		UI/Z)/ []	UIIIUd	Ju	ΰU-	·IUI		
2021 204	ים כו	- // CON	ernire	· /2 0	\ euren	co n	ui i e ue		IAVEI	ne.									
2021-202 PLAYER	G-GS	:A3UN MIN	SERIES FG-FGA	PCT PCT	3FG-FGA	UU BO PCT	ULLƏ VƏ. FT-FTA	. L.A. PCT	LAINEN OFF	IS DEF	TOT	AST	PF-DQ	STL	TO	BLK	PTS	AVG	HI
DeRozan	2-2	69	26-47	.553	2-5	.400	22-23	.957	UFF 1	ИЕГ 6	7	H31	4-0	2	6	DLN 1	76	38.0	38
LaVine	1-1	34	10-22	.455	6-13	.462	0-0	.007	1	4	5	5	2-0	0	2	Ö	26	26.0	26
Ball	2-2	76	17-28	.607	10-19	.526	2-2	1.000	3	8	11	12	5-0	3	5	1	46	23.0	27
Vucevic	1-1	35	8-17	.471	3-6	.500	0-0	1.000	4	9	13	2	0-0	1	1	1	19	19.0	19
Caruso	2-2	72	6-12	.500	3-6	.500	2-4	.500	2	13	15	7	6-0	3	4	0	17	8.5	17
Jones	2-0	22	6-9	.667	0-0 N-1	.000	1-3	.333	0	4	4	2	5-0	1	1	1	13	6.5	13
Green	2-0	49	4-12	.333	1-3	.333	2-2	1.000	5	2	7	2	3-0	3	1	1	11	5.5	9
Bradley	2-1	38	5-9	.556	0-0	.000	0-0	1.000	3	9	12	2	3-0	3	3	0	10	5.0	6
Dosunmu	1-0	21	2-7	.286	0-0	.000	1-2	.500	0	1	1	2	4-0	0	1	0	5	5.0	5
Brown	1-0	3	2-7	.667	0-2	.000	0-0	.000	0	0	0	0	0-0	1	0	0	4	4.0	4
White	2-0	35	2-9	.222	0-4	.000	1-2	.500	0	2	2	2	2-0	1	1	0	5	2.5	5
Cook	2-U 1-0	30 2	2-9 0-0	.222	0-4	.000	2-2	1.000	0	0	0	0	2-u 1-0	0	0	0	2	2.0	2
McKinnie	1-0	17	1-4	.250	0-0	.000	0-2	.000	1	1	2	1	3-0	1	1	0	2	2.0	2
A. Johnson	1-0	3	0-0	.200	0-0	.000	0-2	.000	0	0	0	2	0-0	0	0	0	0	0.0	0
Thomas	1-0	3	0-0	.000	0-0	.000	0-0		0	0	0	0	0-0	0	0	0	0	0.0	0
BULLS Lakers	2	480	89-182	.489	25-64	.391	33-42	.786	20	59	79	51	38-0	19	27	5	236	118.0	121
2021_204	_	480	78-161	.484	18-66	.273 NCEL	39-53	.736 ne ve	17 • cur	72 •#C0	89	44	40-0	16	39	13	213	106.5	110
	- 22 SE	ASON	SERIES	S (0-2)) LOS A	NGEL	ES LAKE	RS VS	S. CHIC	:AGO									
PLAYER	22 SL G-GS	ASON MIN	SERIES FG-FGA	6 (0-2) PCT) LOS AI 3FG-FG	NGEL A PCT	ES LAKE FT-FTA	RS VS		CAGO Def	TOT	AST	PF-DI		TO	BLK	PTS	AVG	Н
PLAYER James	- 22 SE	ASON	SERIES	S (0-2)) LOS A	NGEL	ES LAKE	RS VS	C. CHIC	:AGO		AST		Q STL					HI 31
PLAYER James Horton-Tucker	22 SE G-GS 1-1 1-1	EASON MIN 39 37	SERIES FG-FGA 11-21 9-19	6 (0-2) PCT .524) LOS AI 3FG-FGI 1-7 4-9	NGEL A PCT .143 .444	ES LAKE FT-FTA 8-11 6-6	RS VS PCT .727 1.000	C. CHIC OFF	CAGO DEF 13 6	TOT 14 6	AST 6 2	PF-D 1	Q STL	TO 4	BLK 2 0	PTS 31 28	AVG 31.0 28.0	HI 31 28
PLAYER James Horton-Tucker Westbrook	22 SL G-GS	EASON MIN 39 37 69	SERIES FG-FGA 11-21 9-19 17-38	6 (0-2) PCT .524 .474 .447) LOS AL 3FG-FG	NGEL I A PCT .143	ES LAKE FT-FTA 8-11 6-6 11-16	RS VS PCT .727 1.000 .688	C. CHIC Off	CAGO DEF 13 6 13	TOT 14 6 15	AST	PF-D 0 5-0 2-0 7-0	Q STL	TO 4	BLK 2 0 2	PTS 31 28 45	AVG 31.0 28.0 22.5	HI 31 28 25
PLAYER James Horton-Tucker Westbrook	22 SL G-GS 1-1 1-1 2-2	EASON MIN 39 37	SERIES FG-FGA 11-21 9-19	6 (0-2) PCT .524 .474) LOS AI 3FG-FGI 1-7 4-9 0-8	NGEL A PGT .143 .444 .000	ES LAKE FT-FTA 8-11 6-6	RS VS PCT .727 1.000	C. CHIC OFF 1 0 2	CAGO DEF 13 6	TOT 14 6	AST 6 2 16	PF-D 1 5-0 2-0	1 1 2	TO 4 1 10	BLK 2 0	PTS 31 28	AVG 31.0 28.0	HI 31 28 25 20
PLAYER James Horton-Tucker Westbrook Davis	22 SZ G-GS 1-1 1-1 2-2 1-1	EASON MIN 39 37 69 28	SERIES FG-FGA 11-21 9-19 17-38 6-9	6 (0-2) PCT .524 .474 .447 .667) LOS AI 3FG-FGI 1-7 4-9 0-8 0-0	NGEL A PCT .143 .444 .000	ES LAKE FT-FTA 8-11 6-6 11-16 8-9	PS VS PCT .727 1.000 .688 .889	C. CHIC OFF 1 0 2 1	CAGO DEF 13 6 13 5	TOT 14 6 15 6	AST 6 2 16 1	PF-D i 5-0 2-0 7-0 1-0	1 1 2 1	TO 4 1 10 4	BLK 2 0 2 0 0	PTS 31 28 45 20	AVG 31.0 28.0 22.5 20.0	HI 31 28 25 20 21
PLAYER James Horton-Tucker Westbrook Davis Anthony	22 SL G-GS 1-1 1-1 2-2 1-1 2-1	EASON MIN 39 37 69 28 57	FG-FGA 11-21 9-19 17-38 6-9 11-27	PCT .524 .474 .447 .667 .407	1-7 4-9 0-8 0-0 5-16	NGEL A PCT .143 .444 .000 .313	ES LAKE FT-FTA 8-11 6-6 11-16 8-9 3-4	PS VS PCT .727 1.000 .688 .889	OFF 1 0 2 1 1 1 1 1 1 1 1 1 1 1 1 1 1 1 1 1	CAGO DEF 13 6 13 5	TOT 14 6 15 6	AST 6 2 16 1 2	PF-Di 5-0 2-0 7-0 1-0 4-0	1 1 2 1 4	TO 4 1 10 4 1	BLK 2 0 2 0 2 2	PTS 31 28 45 20 30	AVG 31.0 28.0 22.5 20.0 15.0	HI 31 28 25 20 21
PLAYER James Horton-Tucker Westbrook Davis Anthony Thomas	22 SZ 6-68 1-1 1-1 2-2 1-1 2-1 1-1	EASON 39 37 69 28 57 32	SERIES FG-FGA 11-21 9-19 17-38 6-9 11-27 5-11 6-7	PCT .524 .474 .447 .667 .407	3FG-FG/ 1-7 4-9 0-8 0-0 5-16 3-7	NGEL A PCT .143 .444 .000 .313 .429	ES LAKE FT-FTA 8-11 6-6 11-16 8-9 3-4 0-0	PS VS PCT .727 1.000 .688 .889 .750 1.000	OFF 1 0 2 1 1 1 1 1	DEF 13 6 13 5 8 1	TOT 14 6 15 6 9 2 12	AST 6 2 16 1 2 1	PF-D (5-0 2-0 7-0 1-0 4-0 4-0	1 1 2 1 4 0 0	10 4 1 10 4 1 2 3	BLK 2 0 2 0 2 0 3	PTS 31 28 45 20 30 13 13	31.0 28.0 22.5 20.0 15.0	HII 31 28 25 20 21 13
PLAYER James Horton-Tucker Westbrook Davis Anthony Thomas Jordan Howard	22 SZ G-GS 1-1 1-1 2-2 1-1 2-1 1-1 2-1	EASON 39 37 69 28 57 32 28	FG-FGA 11-21 9-19 17-38 6-9 11-27 5-11	PCT .524 .474 .447 .667 .407 .455 .857 .667	1-7 4-9 0-8 0-0 5-16 3-7 0-0	NGEL A PCT .143 .444 .000 .313 .429	FT-FTA 8-11 6-6 11-16 8-9 3-4 0-0 1-1	PS VS PCT .727 1.000 .688 .889 .750	C. CHIC OFF 1 0 2 1 1 1 1 3	DEF 13 6 13 5 8	TOT 14 6 15 6 9 2	AST 6 2 16 1 2 1 1	PF-D (5-0 2-0 7-0 1-0 4-0 4-0 5-0	1 1 2 1 4 0 0 2	TO 4 1 10 4 1 2	BLK 2 0 2 0 2 0 0	PTS 31 28 45 20 30 13	AVG 31.0 28.0 22.5 20.0 15.0 13.0 6.5	HI 31 28 25 20 21 13 9 5
PLAYER James Horton-Tucker Westbrook Davis Anthony Thomas Jordan Howard Ellington	22 SZ G-GS 1-1 1-1 2-2 1-1 2-1 1-1 2-1 1-0	EASON 39 37 69 28 57 32 28 13	SERIES F6-F6A 11-21 9-19 17-38 6-9 11-27 5-11 6-7 2-3	9 (0-2) PGT .524 .474 .447 .667 .407 .455 .857	D LOS AI 3F6-F6 1-7 4-9 0-8 0-0 5-16 3-7 0-0 0-0	NGEL A PCT .143 .444 .000 .313 .429	ES LAKE FT-TIA 8-11 6-6 11-16 8-9 3-4 0-0 1-1 1-4	PCT .727 1.000 .688 .889 .750 1.000 .250	OFF 1 0 2 1 1 1 1 3 4	CAGO DEF 13 6 13 5 8 1 9	TOT 14 6 15 6 9 2 12 6	AST 6 2 16 1 2 1	PF-DI 5-0 2-0 7-0 1-0 4-0 4-0 5-0	1 1 2 1 4 0 0	TO 4 1 10 4 1 2 3 2	BLK 2 0 2 0 2 0 3 2 2	PTS 31 28 45 20 30 13 13 5	31.0 28.0 22.5 20.0 15.0 13.0 6.5 5.0	HII 31 28 25 20 21 13 9 5 6
PLAYER James Horton-Tucker Westbrook Davis Anthony Thomas Jordan Howard Ellington Rondo	G-GS 1-1 1-1 2-2 1-1 2-1 1-1 2-1 1-0 2-1	EASON 39 37 69 28 57 32 28 13 56 42	SERIES F6-F6A 11-21 9-19 17-38 6-9 11-27 5-11 6-7 2-3 3-11	PGT .524 .474 .447 .667 .407 .455 .857 .667 .273 .750	3F6-F6 1-7 4-9 0-8 0-0 5-16 3-7 0-0 0-0 3-11	NGEL A PGT .143 .444 .000 .313 .429 .273 .000	FT-FTA 8-11 6-6 11-16 8-9 3-4 0-0 1-1 1-4	PS VS PGT .727 1.000 .688 .889 .750 1.000 .250	OFF 1 0 2 1 1 1 3 4 1	CAGO DEF 13 6 13 5 8 1 9 2	TOT 14 6 15 6 9 2 12 6 7	AST 6 2 16 1 2 1 1 0 3 4	PF-DI 5-0 2-0 7-0 1-0 4-0 4-0 5-0 0-0	1 1 2 1 4 0 0 0 2 2 2	TO 4 1 10 4 1 2 3 2 0 6	BLK 2 0 2 0 2 0 3 2 0	PTS 31 28 45 20 30 13 13 5 9 7	31.0 28.0 22.5 20.0 15.0 13.0 6.5 5.0 4.5 3.5	HI 31 28 25 20 21 13 9 5 6 6 5
PLAYER James Horton-Tucker Westbrook Davis Anthony Thomas Jordan Howard	G-GS 1-1 1-1 2-2 1-1 2-1 1-1 2-1 1-0 2-1 2-0	EASON MIN 39 37 69 28 57 32 28 13	SERIES F6-F6A 11-21 9-19 17-38 6-9 11-27 5-11 6-7 2-3 3-11 3-4	PCT .524 .474 .447 .667 .407 .455 .857 .667 .273	3FG-FG/ 1-7 4-9 0-8 0-0 5-16 3-7 0-0 0-0 3-11 0-1	NGEL A PGT .143 .444 .000 .313 .429 .273	FT-FTA 8-11 6-6 11-16 8-9 3-4 0-0 1-1 1-4 0-0 1-2	PS VS PCT .727 1.000 .688 .889 .750 1.000 .250500	OFF 1 0 2 1 1 1 3 4 1 1 1	CAGO DEF 13 6 13 5 8 1 9 2 6 4	TOT 14 6 15 6 9 2 12 6 7	AST 6 2 16 1 2 1 1 0 3	PF-D / 5-0 2-0 7-0 1-0 4-0 4-0 5-0 0-0 3-0 4-0	1 1 2 1 4 0 0 2 2 2 2	TO 4 1 10 4 1 2 3 2 0	BLK 2 0 2 0 2 0 3 2 0 2 2	PTS 31 28 45 20 30 13 13 5 9	31.0 28.0 22.5 20.0 15.0 13.0 6.5 5.0 4.5	HI 31 28 25 20 21 13 9 5 6 6 5 3
PLAYER James Horton-Tucker Westbrook Davis Anthony Thomas Jordan Howard Ellington Rondo Ariza Bradley	22 SZ G-GS 1-1 1-1 2-2 1-1 2-1 1-0 2-1 2-0 1-0	EASON MIN 39 37 69 28 57 32 28 13 56 42 15	SERIES F6-F6A 11-21 9-19 17-38 6-9 11-27 5-11 6-7 2-3 3-11 3-4 1-1	PGT .524 .474 .447 .667 .407 .455 .857 .667 .273 .750 1.000	3FG-FG/ 1-7 4-9 0-8 0-0 5-16 3-7 0-0 0-0 3-11 0-1	NGEL A PCT .143 .444 .000 .313 .429 .273 .000 1.000	FT-FTA 8-11 6-6 11-16 8-9 3-4 0-0 1-1 1-4 0-0 1-2 0-0	PCT .727 1.000 .688 .889 .750 1.000 .250 500	0. CHIC OFF 1 0 2 1 1 1 3 4 1 1	DEF 13 6 13 5 8 1 9 2 6 4	14 6 15 6 9 2 12 6 7 5 1	AST 6 2 16 1 2 1 1 0 3 4 2	PF-DI 5-0 2-0 7-0 1-0 4-0 4-0 5-0 0-0 3-0 4-0 0-0	1 1 2 1 4 0 0 2 2 2 0 0	10 4 1 10 4 1 2 3 2 0 6	BLK 2 0 2 0 2 0 3 2 0 0 2 0 0	PTS 31 28 45 20 30 13 13 5 9 7 3 3 3	31.0 28.0 22.5 20.0 15.0 13.0 6.5 5.0 4.5 3.5	HII 31 28 25 20 21 13 9 5 6 6 5 3 3 3 3
PLAYER James Horton-Tucker Westbrook Davis Anthony Thomas Jordan Howard Ellington Rondo Ariza	22 SE G-GS 1-1 1-1 2-2 1-1 2-1 1-0 2-1 2-0 1-0	### SECTION OF CONTROL	FG-FGA 11-21 9-19 17-38 6-9 11-27 5-11 6-7 2-3 3-11 3-4 1-1 1-3	PGT .524 .474 .447 .667 .407 .455 .857 .667 .273 .750 1.000 .333	3F8-F6. 1-7 4-9 0-8 0-0 5-16 3-7 0-0 0-0 3-11 0-1 1-1 1-3	NGEL 143 .444 .000 .313 .429 .273 .000 1.000 .333	FT-FTA 8-11 6-6 11-16 8-9 3-4 0-0 1-1 1-4 0-0 1-2 0-0 0-0	PCT .727 1.000 .688 .889 .750 1.000 .250 500	OFF 1 0 2 1 1 1 3 4 4 1 1 0 1 1	DEF 13 6 6 13 5 8 1 9 2 6 6 4 1 0	TOT 14 6 15 6 9 2 12 6 7 5 1 1	AST 6 2 16 1 2 1 1 0 3 3 4 2 3	PF-Di 5-0 2-0 7-0 1-0 4-0 4-0 5-0 0-0 3-0 4-0 0-0	1 1 2 1 4 0 0 2 2 2 0 0 0	TO 4 1 10 4 1 2 3 2 0 6 0 0 0	BLK 2 0 2 0 2 0 3 2 0 0 0 0	PTS 31 28 45 20 30 13 13 5 9 7 3	31.0 28.0 22.5 20.0 15.0 6.5 5.0 4.5 3.5 3.0	HII 31 28 25 20 21 13 9 5 6 6 5 3 3 3 2 2
James Horton-Tucker Westbrook Davis Anthony Thomas Jordan Howard Ellington Rondo Ariza Bradley Bazemore	G-GS 1-1 1-1 2-2 1-1 2-1 1-1 2-1 1-0 2-1 2-1 1-0 1-0 1-1	FASON 39 37 69 28 57 32 28 13 56 42 15 18 12	FG-FGA 11-21 9-19 17-38 6-9 11-27 5-11 6-7 2-3 3-41 1-1 1-3 1-1	6 (<i>O-2</i>) PGT .524 .474 .447 .667 .407 .455 .857 .667 .273 .750 1.000 .333 1.000	3F6-F6/ 1-7 4-9 0-8 0-0 5-16 3-7 0-0 0-0 3-11 0-1 1-1 1-3 0-0	NGEL 143 .444 .000 .313 .429 .273 .000 1.000 .333	FT-FTA 8-11 6-6 11-16 8-9 3-4 0-0 1-1 1-4 0-0 1-2 0-0 0-0	PS VS PCT .727 1.000 .688 .889 .750 1.000 .250500	OFF 1 0 2 1 1 1 3 4 4 1 1 0 1 0 0 1 0 0 0 0 0 0 0 0 0 0 0	CAGO DEF 13 6 13 5 8 1 9 2 6 4 1 0 1	14 6 6 15 6 9 2 12 6 7 7 5 1 1 1 1	AST 6 2 16 1 2 1 1 0 0 3 4 4 2 2 3 0 0	PF-DI 5-0 2-0 7-0 1-0 4-0 4-0 5-0 0-0 3-0 4-0 0-0 5-0	1 1 2 1 4 0 0 0 2 2 2 0 0 0 1	10 4 1 10 4 1 2 3 2 0 6 0 0 0 0	BLK 2 0 2 0 0 2 0 0 0 0 0 0 0	PTS 31 28 45 20 30 13 13 5 9 7 3 3 2	AVG 31.0 28.0 22.5 20.0 15.0 6.5 5.0 4.5 3.5 3.0 2.0	HII 31 28 25 20 21 13 9 5 6 6 5 3 3 2 2
PLAYER James Horton-Tucker Westbrook Davis Anthony Thomas Jordan Howard Ellington Rondo Ariza Bradley Bazemore Brown Monk LAKERS	22 SI G-GS 1-1 1-1 2-2 1-1 2-1 1-0 2-1 2-0 1-0 1-1 1-0 1-0 1-0 1-0 1-0 1-0 1-0 1	### ASON 39 37 69 28 57 32 28 13 56 42 15 18 12 5 27 480	FG-FGA 11-21 9-19 17-38 6-9 11-27 5-11 6-7 2-3 3-11 3-4 1-1 1-3 1-1 1-1 1-5 78-161	FG (0-2), PCT .524 .474 .447 .667 .475 .857 .857 .750 .1.000 .200 .200 .484	JLOS AI 3FG-FGI 1-7 4-9 0-8 0-0 5-16 3-7 0-0 0-0 3-11 0-1 1-1 1-3 0-0 0-0 0-3 18-66	NGEL. 143 .444 .000313 .429273 .000 1.000 .333000	ES LAKE FT-TIA 8-11 6-6 11-16 8-9 3-4 0-0 1-1 1-4 0-0 1-2 0-0 0-0 0-0 0-0 39-53	PCT V3 PCT 1.000 .688 .889 .750 1.000 .250500736	OFF 1 0 2 1 1 1 1 3 4 1 1 1 0 0 1 1 1 1 1 1 1 1 1 1 1 1 1 1	DEF 13 6 13 5 8 1 9 2 6 4 1 0 1 1 2 72	TOT 14 66 15 66 9 2 12 66 7 5 1 1 1 3 89	AST 6 2 16 1 2 1 1 0 3 3 4 4 2 2 3 0 0 0 3 4 4 4 4 4 4 4 4 4 4 4 4 4 4 4	PF-Di 5-0 2-0 7-0 1-0 4-0 4-0 5-0 0-0 0-0 0-0 0-0 0-0 0-0	1 1 2 1 4 0 0 0 2 2 2 2 0 0 0 1 0 0 0 16	10 4 1 10 4 1 2 3 3 2 0 6 0 0 0 0 1 2 3	BLK 2 0 2 0 0 2 0 0 0 0 0 0 13	PTS 31 28 45 20 30 13 13 5 9 7 7 3 3 2 2 2 2 2 213	AVG 31.0 28.0 22.5 20.0 15.0 6.5 5.0 4.5 3.5 3.0 2.0 2.0 2.0	H 3 28 29 20 2 13 14 16 16 16 16 16 16 16 16 16 16 16 16 16
PLAYER James Horton-Tucker Westbrook Davis Anthony Thomas Jordan Howard Ellington Rondo Artza Bradley Bazemore Brown Monk	22 SZ G-68 1-1 1-1 2-2 1-1 2-1 1-0 2-1 2-1 1-0 1-0 1-0 1-0 1-0	EASON 39 37 69 28 57 32 28 13 56 42 15 18 12 5 27	SERIES FG-FGA 11-21 9-19 17-38 6-9 11-27 5-11 6-7 2-3 3-11 3-4 1-1 1-3 1-1 1-1	PGT .524 .474 .447 .667 .407 .455 .857 .5667 .273 .750 1.000 .333 1.000 1.000 .200	3FG-FG/ 1-7 4-9 0-8 0-0 5-16 3-7 0-0 0-0 3-11 0-1 1-1 1-3 0-0 0-0 0-3	NGEL. 143 4444 .000313 .429273 .000 1.000 .333	FI-TIA 8-11 6-6 11-16 8-9 3-4 0-0 1-1 1-4 0-0 1-2 0-0 0-0 0-0 0-0	PCT V3 PCT 1.000 .688 .889 .750 1.000 .250500	C. CHIC OFF 1 0 2 1 1 1 3 4 1 1 0 0 1	DEF 13 6 13 5 8 1 9 2 6 4 1 0 1 1 2	14 6 15 6 9 2 12 6 6 7 5 1 1 1 1 3	AST 6 2 16 1 2 1 1 0 3 3 4 4 2 2 3 0 0 0 3	PF-DI 5-0 2-0 1-0 4-0 4-0 5-0 0-0 3-0 4-0 0-0 0-0 0-0 0-0	1 1 2 1 4 0 0 0 2 2 2 0 0 0 1 0 0 0 0	10 4 1 1 2 3 2 0 0 6 0 0 0 1 2	BLK 2 0 2 0 0 2 0 0 0 0 0 0 0 0	PTS 31 28 45 20 30 13 13 5 9 7 7 3 3 2 2 2 2	AVG 31.0 28.0 22.5 20.0 15.0 6.5 5.0 4.5 3.5 3.0 2.0 2.0 2.0	HII 33 28 20 20 21 13 9 6 6 6 6 2 2 2 2 2 1 1 1 1 1 1 1 1 1 1 1
PLAYER James James James Westbrook Davis Anthony Thomas Jordan Howard Ellington Rondo Ariza Bradley Bazemore Brown Monk LAKERS BULLS VS	22 SE 6-68 1-1 1-1 2-2 1-1 2-1 1-0 1-0 1-0 1-0 1-0 1-0 1-0 2 2	EASON 39 37 69 28 57 32 28 13 15 18 12 5 27 480 480	SERIES F8-F6A 11-21 9-19 17-38 6-9 11-27 5-11 2-3 3-11 3-4 1-1 1-3 1-1 1-1 1-5 78-161 89-182	\$ (0-2) PGT 5:24 447 447 .667 407 455 .667 273 .750 .333 1.000 1.000 2.00 484 489	25-64 25-64 370-76 49 0-8 0-0 0-0 0-0 0-1 1-1 1-3 0-0 0-0 0-3 18-66 25-64	NGEL. 143 .444 .000313 .429273 .000 1.000 .333000	FS LAKE FT-FTA 8-11 6-6 11-16 8-9 3-4 0-0 1-1 1-4 0-0 1-2 0-0 0-0 0-0 0-0 39-53 33-42	PS VS PGT .727 1.000 .688 .889 .750 1.000 .250500	0FF 1 0 2 1 1 1 1 3 3 4 4 1 1 0 0 0 1 1 17 20	DEF 13 6 13 5 8 1 9 2 6 6 4 1 0 1 1 2 72 59	TOT 14 6 15 6 9 2 12 6 7 7 5 1 1 1 3 89 79	85T 6 2 16 1 2 1 1 1 0 3 3 4 4 2 3 3 0 0 3 3 44 551	PF-Di 5-0 2-0 7-0 1-0 4-0 4-0 5-0 0-0 0-0 5-0 0-0 5-0 0-0 40-0 38-0	1 1 2 1 4 0 0 0 2 2 2 2 0 0 0 1 0 0 0 166 19	10 4 1 10 4 1 2 3 3 2 0 6 0 0 0 0 1 2 3	BLK 2 0 2 0 0 2 0 0 0 0 0 0 13	PTS 31 28 45 20 30 13 13 5 9 7 7 3 3 2 2 2 2 2 213	AVG 31.0 28.0 22.5 20.0 15.0 6.5 5.0 4.5 3.5 3.0 2.0 2.0 2.0	Hi 31 28 25 20 21 13 9 5 6 6 5 3 3 2 2 2 2
PLAYER James Horton-Tucker Westbrook Davis Anthony Thomas Jordan Howard Ellington Rondo Ariza Bradley Bazemore Brown Monk LAKERS	22 SE 6-68 1-1 1-1 2-2 1-1 2-1 1-0 1-0 1-0 1-0 1-0 1-0 1-0 2 2	EASON 39 37 69 28 57 32 28 13 56 42 15 18 12 5 27 480 480	SERIES F8-F6A 11-21 9-19 17-38 6-9 11-27 5-11 2-3 3-11 3-4 1-1 1-3 1-1 1-1 1-5 78-161 89-182	PCT .524 .474 .447 .455 .857 .273 .333 1.000 1.000 .200 .484 .489	3F6-F6/ 1-7 4-9 0-8 0-0 5-16 3-7 0-0 0-0 3-11 0-1 1-1 1-3 0-0 0-0 0-3 18-66 25-64	NGEL. 143 .444 .000313 .429273 .000 1.000 .333000	ES LAKE FT-TIA 8-11 6-6 11-16 8-9 3-4 0-0 1-1 1-4 0-0 1-2 0-0 0-0 0-0 0-0 39-53	PS VS PGT .727 1.000 .688 .889 .750 1.000 .250500	0FF 1 0 2 1 1 1 1 3 3 4 4 1 1 0 0 0 1 1 17 20	DEF 13 6 13 5 8 1 9 2 6 4 1 0 1 1 2 72	TOT 14 6 15 6 9 2 12 6 7 7 5 1 1 1 3 89 79	AST 6 2 16 1 2 1 1 0 3 3 4 4 2 2 3 0 0 0 3 4 4 4 4 4 4 4 4 4 4 4 4 4 4 4	PF-Di 5-0 2-0 7-0 1-0 4-0 4-0 5-0 0-0 0-0 5-0 0-0 5-0 0-0 40-0 38-0	1 1 2 1 4 0 0 0 2 2 2 2 0 0 0 1 0 0 0 16	10 4 1 10 4 1 2 3 3 2 0 6 0 0 0 0 1 2 3	BLK 2 0 2 0 0 2 0 0 0 0 0 0 13	PTS 31 28 45 20 30 13 13 5 9 7 7 3 3 2 2 2 2 2 213	AVG 31.0 28.0 22.5 20.0 15.0 6.5 5.0 4.5 3.5 3.0 2.0 2.0 2.0	HI 31 28 25 20 21 13 9 5 6 6 5 3 3 2 2 2 2 110
PLAYER James James James Westbrook Davis Anthony Thomas Jordan Howard Ellington Rondo Ariza Bradley Bazemore Brown Monk LAKERS BULLS VS	22 SE 6-68 1-1 1-1 2-2 1-1 2-1 1-0 1-0 1-0 1-0 1-0 1-0 1-0 1-0 1-0 1	EASON 39 37 69 28 57 32 28 13 15 18 12 5 27 480 480	SERIES 11-21	\$ (0-2) PGT 5:24 447 447 .667 407 455 .667 273 .750 .333 1.000 1.000 2.00 484 489	25-64 25-64 370-76 49 0-8 0-0 0-0 0-0 0-1 1-1 1-3 0-0 0-0 0-3 18-66 25-64	NGEL. 143 .444 .000313 .429273 .000 1.000 .333000	FS LAKE FT-FTA 8-II 6-6 II-16 8-9 3-4 0-0 1-1 1-4 0-0 1-2 0-0 0-0 0-0 39-53 33-42	PS VS PGT .727 1.000 .688 .889 .750 1.000 .250500	0. CHICO 0FF 1 0 2 1 1 1 3 4 1 1 0 0 1 1 7 2 1 1 1 0 1 1 1 1 1 1 1 1 1 1 1 1 1	DEF 13 6 13 5 8 1 9 2 6 6 4 1 0 1 1 2 72 59	TOT 14 6 15 6 9 2 12 6 7 7 5 1 1 1 3 89 79	85T 6 2 16 1 2 1 1 1 0 3 3 4 4 2 3 3 0 0 3 3 44 551	PF-Di 5-0 2-0 7-0 1-0 4-0 4-0 5-0 0-0 0-0 5-0 0-0 40-0 38-0	1 1 2 1 4 0 0 0 2 2 2 2 0 0 0 1 0 0 0 166 19	10 4 1 10 4 1 2 3 3 2 0 6 0 0 0 0 1 2 3	BLK 2 0 2 0 0 2 0 0 0 0 0 0 13	PTS 31 28 45 20 30 13 13 5 9 7 7 3 3 2 2 2 2 2 213	AVG 31.0 28.0 22.5 20.0 15.0 6.5 5.0 4.5 3.5 3.0 2.0 2.0 2.0	HI 31 28 25
PLAYER James James James James Westbrook Davis Anthony Thomas Jordan Howard Ellington Rondo Ariza Bradley Bazemore Brown Monk LAKERS BULLS VS DATE	G-GS 1-1 1-1 2-2 1-1 1-0 2-1 2-0 1-0 1-0 1-0 1-0 1-0 1-0 1-0 1-0 1-0 1	EASON MIN 39 69 28 57 32 28 13 56 42 15 18 12 5 27 480 480 KERS CATION	SERIES 10-19-19-19-19-19-19-19-19-19-19-19-19-19-	FORE 1-112	DLOS AR 177 48 08 09 00 00 00 00 00 00 00 00 01 11 1	NGEL. 143 .444 .000313 .429273 .000 1.000 .333000	ES LAKE FT-FTA 8-11 6-6 11-16 8-9 3-4 0-0 1-1 1-4 0-0 1-2 0-0 0-0 0-0 0-0 39-53 33-42	RS VS PCT 727 1.000 6.888 889 7.50 1.000 2.50 7.786	C. CHICC OFF 1 0 2 1 1 1 3 4 1 1 0 0 1 1 1 0 0 1 1 1 1 1 1 1 1 1 1 1 1 1	DEF 13 6 13 5 8 1 9 2 6 6 4 1 0 1 1 2 72 59	TOT 14 6 15 6 9 2 12 6 7 7 5 1 1 1 3 89 79	AST 6 2 16 1 2 1 1 1 0 0 3 3 4 4 2 2 3 0 0 0 3 3 44 51	PF-DI 5-0 2-0 2-0 1-0 4-0 4-0 4-0 0-0 3-0 0-0 5-0 0-0 3-0 4-0 0-0 0-0 15-0 0-0 18EE	9 STL 1 1 2 1 4 0 0 2 2 2 0 0 1 0 0 166 19	10 4 1 10 4 1 2 3 3 2 0 6 0 0 0 0 1 2 3	BLK 2 0 2 0 0 2 0 0 0 0 0 0 13	PTS 31 28 45 20 30 13 13 5 9 7 7 3 3 2 2 2 2 2 213	AVG 31.0 28.0 22.5 20.0 15.0 6.5 5.0 4.5 3.5 3.0 2.0 2.0 2.0	HI 31 28 25 20 21 13 9 5 6 6 5 3 3 2 2 2 2 110

TOTALS

9 GAMES

01/29/15 (20T) Los Angeles

118-123

L

5-4 (.556)

Ĺ

118-123

105-106

02/27/72

12/12/72

Los Angeles

Chicago



Overall: 4-L Home: 2-L Road: 2-L

CHICAGO VS. MEMPHIS 2021-22 SERIES: 2 GAMES, 0-2

DATE	SITE	BULLS	GRIZZLIES	BULLS HI-SCORER	GRIZZLIES HI-SCORER	BULLS HI-REBOUND	GRIZZLIES HI-REBOUND
01/17/21	MEM	106	119	DeRozan - 24	Bane/Morant - 25	Dosunmu/Vučević - 10	Adams - 10
02/26/22	CHI	110	116	DeRozan - 31	Morant - 46	Vučević - 12	Adams - 21
TOTALS Average	2	216 108.0	235 117.5				

BULLS ALL-TIME VS. GRIZZLIES: 29-24 (.569)

SEASON	HOME W-L	ROAD W-L	NEUTRAL W-L	SEA	SON HOMI W-L	E ROAD W-L	NEUTRAL W-L
(Vancouver)			2000	3-07 1-0	0-1	
1995-96	1-0	1-0		2007	7-08 1-0	0-1	
1996-97	1-0	1-0		2008	3-09 1-0	0-1	
1997-98	1-0	1-0		2009	3-10 0-1	0-1	
1998-99	1-0	0-0		2010	-11 1-0	1-0	
1999-00	0-1	0-1		2011-	-12 1-0	0-1	
2000-01	1-0	0-1		2012	-13 0-1	0-1	
(Mamphia)				2013	-14 0-1	1-0	
(Memphis)	1.0	0.1		2014	-15 0-1	1-0	
2001-02	1-0	0-1		2015	-16 1-0	0-1	
2002-03	1-0	0-1		2016	-17 0-1	1-0	
2003-04	0-1	0-1		2017	-18 1-0	1-0	
2004-05	1-0	1-0		2018	-19 1-0	1-0	
2005-06	1-0	0-1		2019	-20 1-0	1-0	
				2020)-21 0-1	0-1	
				2021	-22 0-1	0-1	
				TOTA	LS 18-9	11-15	0-0

RIGGI			

I AST WIN/I OSS-

DIGGLST WIN/	WUNJI L	บงง.			LHJI WIN/L	บงง.			
	DATE	LOCATION	SCORE	MARGIN		DATE	LOCATION	SCORE	
Biggest Win (MEM)	01/13/07	Chicago	111-66	45	Last Win:	12/04/19	Chicago	106-99	
Worst Loss (MEM)	03/12/03	Memphis	95-124	29	Last Loss:	02/26/22	Chicago	110-116	
Biggest Win (VAN)	11/5/96	Chicago	96-73	23					
Worst Loss (VAN)	02/04/00	Vancouver	76-101	25					

2021-2022 SEASON SERIES (0-2) CHICAGO BULLS VS. MEMPHIS

LULI LUL					-		LLU FU												
PLAYER	G-GS	MIN	FG-FGA	PCT	3FG-FGA	PCT	FT-FTA	PCT	0FF	DEF	TOT	AST	PF-DQ	STL	TO	BLK	PTS	AVG	HI
LaVine	1-1	38	9-19	.474	3-3	1.000	7-7	1.000	0	4	4	6	4-0	1	3	0	28	28.0	28
DeRozan	2-2	74	20-53	.377	2-3	.667	13-14	.929	1	6	7	8	4-0	2	5	1	55	27.5	31
White	2-1	67	11-25	.440	7-13	.538	2-2	1.000	0	10	10	10	4-0	0	2	0	31	15.5	16
Green	1-1	29	5-7	.714	1-2	.500	1-1	1.000	1	1	2	0	1-0	3	0	0	12	12.0	12
Hill (TOT)	1-0	30	4-6	.667	2-4	.500	2-3	.667	4	4	8	- 1	5-0	0	1	0	12	12.0	12
Hill (CHI)	1-0	30	4-6	.667	2-4	.500	2-3	.667	4	4	8	- 1	5-0	0	1	0	12	12.0	12
Vucevic	2-2	62	7-30	.233	1-10	.100	3-4	.750	3	19	22	3	4-0	2	3	3	18	9.0	11
Jones	1-0	19	3-4	.750	0-0		2-4	.500	2	4	6	0	1-0	0	0	1	8	8.0	8
Dosunmu	2-2	61	7-14	.500	1-5	.200	0-0		0	12	12	9	5-0	6	7	2	15	7.5	15
Brown	2-0	28	4-8	.500	2-5	.400	4-4	1.000	1	4	5	0	0-0	0	2	1	14	7.0	14
Thomas	2-0	24	5-7	.714	3-4	.750	0-0		0	1	1	2	0-0	2	2	0	13	6.5	13
Thompson (TOT)	4-1	75	11-23	.478	0-0		4-15	.267	8	12	20	6	5-0	2	4	1	26	6.5	12
Thompson (CHI)	1-0	16	2-4	.500	0-0		1-4	.250	- 1	3	4	0	1-0	1	1	0	5	5.0	5
Bradley	1-0	14	1-3	.333	0-0		1-2	.500	0	0	0	2	3-0	2	1	2	3	3.0	3
McKinnie	1-1	15	1-4	.250	0-2	.000	0-0		2	1	3	0	0-0	0	0	0	2	2.0	2
Simonovic	1-0	4	0-1	.000	0-0		0-0		0	0	0	0	0-0	0	0	0	0	0.0	0
BULLS Grizzlies	2	480 480	79-185 91-192	.427 .474	22-51 17-48	.431 .354	36-45 36-46	.800 .783	15 29	69 80	84 109	41 52	32-0 37-1	19 19	28 32	10 17	216 235	108.0 117.5	110 119

2021-2022 SEASON SERIES (2-0) MEMPHIS GRIZZLIES VS. CHICAGO

PLAYER	G-GS	MIN	FG-FGA	PCT	3FG-FGA	PCT	FT-FTA	PCT	OFF	DEF	TOT	AST	PF-DQ	STL	TO	BLK	PTS	AVG	HI
Morant	2-2	68	24-45	.533	4-7	.571	19-22	.864	2	6	8	6	3-0	2	7	0	71	35.5	46
Bane	2-2	57	14-35	.400	4-14	.286	5-6	.833	1	4	5	9	7-1	2	0	0	37	18.5	25
Jackson	2-2	51	10-23	.435	1-4	.250	1-1	1.000	2	7	9	1	7-0	0	4	9	22	11.0	14
Jones	2-0	36	8-14	.571	2-4	.500	4-4	1.000	0	2	2	12	1-0	1	1	0	22	11.0	11
Clarke	2-0	31	9-13	.692	0-0		1-1	1.000	4	6	10	2	4-0	2	2	1	19	9.5	15
Melton	2-0	39	6-14	.429	4-8	.500	1-2	.500	2	8	10	3	2-0	4	4	0	17	8.5	10
Adams	2-2	58	6-12	.500	0-0		2-5	.400	12	19	31	11	1-0	2	4	3	14	7.0	12
Williams	2-2	47	4-11	.364	1-6	.167	2-2	1.000	1	8	9	1	2-0	1	2	0	11	5.5	9
Anderson	2-0	50	5-11	.455	0-1	.000	0-0		5	11	16	5	7-0	3	4	4	10	5.0	6
Konchar	2-0	31	4-9	.444	1-3	.333	1-2	.500	0	8	8	1	1-0	2	1	0	10	5.0	9
Culver	1-0	4	1-2	.500	0-0		0-1	.000	0	1	1	1	1-0	0	0	0	2	2.0	2
Aldama	1-0	4	0-1	.000	0-0		0-0		0	0	0	0	0-0	0	0	0	0	0.0	0
Mathias	1-0	4	0-1	.000	0-1	.000	0-0		0	0	0	0	0-0	0	0	0	0	0.0	0
Tillman	1-0	4	0-1	.000	0-0		0-0		0	0	0	0	1-0	0	1	0	0	0.0	0
GRIZZLIES Bulls	2	480 480	91-192 79-185	.474 .427	17-48 22-51	.354 .431	36-46 36-45	.783 .800	29 15	80 69	109 84	52 41	37-1 32-0	19 19	32 28	17 10	235 216	117.5 108.0	119 110

BULLS VS. GRIZZLIES IN OVERTIME:

DATE	LOGATION	SCORE	W-L
01/19/13	Chicago	82-85	L
TOTALS	1 GAME		0-1 (.000)



Overall: 4-L Home: 6-L Road: 2-L

CHICAGO VS. MIAMI 2021-22 SERIES: 4 GAMES, 0-4

DATE	SITE	BULLS	HEAT	BULLS HI-SCORER	HEAT HI-SCORER	BULLS HI-REBOUND	HEAT HI-REBOUND
11/27/21	CHI	104	107	DeRozan – 28	Vincent – 20	Vučević – 13	Adebayo - 7
12/11/21	MIA	92	118	LaVine – 33	Robinson – 26	Vučević – 8	Dedmon – 12
02/28/22	MIA	99	112	LaVine – 22	Herro/Vincent - 20	DeRozan /Vučević-7	Adebayo /Butler – 7
04/02/22	CHI	109	127	LaVine – 33	Butler – 22	Vučević – 10	Herro/Tucker – 8
TOTALS Average	4	404 101	464 116				

RIII IS ALL-TIME VS HEAT- 60-62 (492)

ROLLS A	LL-IIIVIE V	/3. HEAT:	0U-0Z (.49Z)						
SEASON	HOME W-L	ROAD W-L	NEUTRAL W-L		SEASON	HOME W-L	ROAD W-L	NEUTRAL W-L	
1988-89	1-0	1-0			2004-05	1-1	0-2		
1989-90	2-0	2-0			2005-06	0-2	1-0		
1990-91	2-0	2-0			2006-07	2-0	1-1		
1991-92	2-0	2-0			2007-08	1-0	1-1		
1992-93	2-0	1-1			2008-09	1-1	0-2		
1993-94	0-2	2-0			2009-10	1-1	0-2		
1994-95	2-0	1-1			2010-11	2-0	1-0		
1995-96	2-0	1-1			2011-12	2-0	0-2		
1996-97	1-1	1-1			2012-13	1-1	1-1		
1997-98	2-0	0-1			2013-14	2-0	0-2		
1998-99	0-1	1-1			2014-15	0-1	2-0		
1999-00	1-1	1-1			2015-16	0-2	0-2		
2000-01	1-1	0-2			2016-17	1-1	1-0		
2001-02	1-1	0-2			2017-18	1-1	0-2		
2002-03	1-0	0-2			2018-19	0-2	1-0		
2003-04	0-2	0-2		- 1	2019-20	0-1	0-1		
					2020-21	0-1	1-1		
					2021-22	0-2	0-2		
					TOTALS	35-26	25-36		

Biggest Win Worst Loss 2021-202 PLAYER		DATI 12/30/	E LO	MOITE					LAS1										
		04/10/ 03/07	/99 Ch	CATION icago icago ami	SCORE 133-88 49-82 70-103	3	RGIN 5 3 3		Last W Last Lo			DA 04/2 04/0		Miam Miam	i	110	ORE -102 3-127		
PLAYER																			
.aVine	G-GS 4-4	MIN 142	FG-FGA 36-73	PCT .493	3FG-FGA 18-41	PCT .439	FT-FTA 14-17	PCT .824	OFF 3	DEF 17	TOT 20	AST 12	PF-DQ 13-0	STL 3	70 10	BLK ()	PTS 104	AVG 26.0	3
avine DeRozan	3-3	112	24-53	.453	1-10	.100	23-25	.920	2	13	15	6	6-0	5	7	1	72	24.0	-
Ball	2-2	77	9-27	.333	7-23	.304	1-3	.333	2	14	16	9	5-0	2	9	1	26	13.0	
Williams	1-0	30	4-6	.667	1-1	1.000	3-4	.750	Ō	6	6	2	2-0	1	1	2	12	12.0	
/ucevic	4-4	121	19-49	.388	1-13	.077	4-6	.667	6	32	38	12	7-0	4	6	3	43	10.8	
Dosunmu	3-2	76	14-26	.538	3-9	.333	0-0		1	7	8	9	9-0	2	4	1	31	10.3	
Caruso	3-2	83	8-15	.533	5-8	.625	7-7	1.000	4	3	7	15	5-0	3	5	0	28	9.3	- 1
Green	3-2	51	7-12	.583	2-4	.500	3-5	.600	4	3	7	1	7-0	1	1	1	19	6.3	
Ootson	1-0	15	2-3	.667	1-2	.500	1-4	.250	0	0	0	1	1-0	0	0	0	6	6.0	
McKinnie	1-0	29	2-6	.333	2-3	.667	0-0	1000	0	0	0	1	2-0	0	1	1	6	6.0	
White	3-0 3-1	71	5-28	.179	3-19	.158	2-2 2-2	1.000	2	11 3	13	10	6-0 0-0	0	6	1	15 12	5.0	
Brown Iones	3-0	49 40	5-15 5-5	.333 1.000	0-6 0-0	.000	2-2	1.000 1.000	1	4	5 5	4	6-0	3	0 1	1	12	4.0 4.0	
Thomas	1-0	3	2-2	1.000	0-0		0-0	1.000	Ó	1	1	Ó	0-0	0	Ó	Ó	4	4.0	
Bradlev	3-0	17	4-5	.800	0-0		0-0		3	8	1	2	2-0	0	2	2	8	2.7	
Simonovic	1-0	5	0-4	.000	0-2	.000	2-2	1.000	1	Ö	ï	Ō	0-0	Ö	Ö	Ō	2	2.0	
hompson (TOT)	3-0	32	1-4	.250	0-0		2-6	.333	2	2	4	Ö	5-0	1	3	1	4	1.3	
Thompson (CHI)	2-0	30	1-3	.333	0-0		2-6	.333	2	2	4	0	4-0	1	2	1	4	2.0	
Cook	1-0	5	0-1	.000	0-0		0-0		0	0	0	1	0-0	0	0	0	0	0.0	
Hill (TOT)	1-0	1	0-1	.000	0-1	.000	0-0		0	0	0	1	1-0	0	0	0	0	0.0	
Hill (CHI)	1-0	1	0-1	.000	0-1	.000	0-0		0	0	0	1	1-0	0	0	0	0	0.0	
A. Johnson	1-0	5	0-0		0-0		0-0		0	1	1	0	2-0	0	0	0	0	0.0	
BULLS Heat	4 4	960 960	147-334 167-342		44-142 62-148	.310 .419	66-85 68-84	.776 .810	33 35	125 131	158 166	88 116	78-0 79-0		61 43	15 13	404 464	101.0 116.0	10 12
2021-202	2 SI	ASON	SFRIFS	: <i>(4-1</i> 1) MIAM	I HFA	T VS. CH	ICAG	n										
	G-GS	MIN	FG-FGA	PCT	3FG-FGA	PCT	FT-FTA	PCT	OFF	DEF	TOT	AST	PF-DQ	STL	TO	BLK	PTS	AVG	-
lerro	3-0	93	20-47	.426	10-19	.526	6-8	.750	1	19	20	10	7-0	0	6	0	56	18.7	2
Butler	3-3	100	17-40	.425	2-8	.250	19-24	.792	5	13	18	15	6-0	10	5	0	55	18.3	-
.OWIY	3-3	94	19-34	.559	9-17	.529	7-7	1.000	3	7	10	30	4-0	4	5	0	54	18.0	
/incent	4-2 4-3	115	21-39	.538	11-23 14-35	.478 .400	8-9	.889 .833	1 2	8	9 5	19 3	12-0 11-0	5 1	3	0	61 59	15.3 14.8	
Robinson Adebayo	4-3 3-3	97 87	20-42 17-26	.476 .654	0-0	.400	5-6 6-8	.833 .750	2	3 19	21	14	9-0	3	7	1	59 40	13.3	í
aueuayo Strus	4-1	99	17-20	.415	7-23	.304	4-5	.800	1	8	9	5	7-0	4	3	2	45	11.3	
Dedmon	4-1	75	16-26	.615	2-5	.400	6-7	.857	6	18	24	5	7-0 7-0	2	6	3	40	10.0	
Okpala	1-0	28	4-10	.400	2-5	.400	0-0	.007	1	3	4	Ö	5-0	Ü	Ö	1	10	10.0	
Martin	2-0	42	5-10	.500	2-3	.667	2-2	1.000	3	4	7	1	2-0	Ō	3	Ö	14	7.0	
Tucker	4-4	102	8-18	.444	3-7	.429	2-2	1.000	7	22	29	10	5-0	3	0	2	21	5.3	
/urtseven	3-0	15	3-6	.500	0-1	.000	2-2	1.000	3	7	10	1	4-0	0	1	1	8	2.7	
Guy	1-0	3	0-1	.000	0-1	.000	1-2	.500	0	0	0	0	0-0	0	1	0	1	1.0	
Garrett	1-0	3	0-0		0-0		0-2	.000	0	0	0	2	0-0	0	0	1	0	0.0	
laslem	1-0	2	0-1	.000	0-0		0-0		0	0	0	0	0-0	0	0	0	0	0.0	
lighsmith	2-0 1-0	7 12	0-1 0-3	.000 .000	0-1 0-2	.000 .000	0-0 0-0		0	0	0	1 0	0-0 0-0	1 2	0	0	0	0.0	
Mulder (TOT)																			
HEAT Bulls	4 4	960 960	167-342 147-334		62-148 44-142	.419 .310	68-84 66-85	.810 .776	35 33	131 125	166 158	116 88	79-0 78-0		43 61	13 15	464 404	116.0 101.0	12 10



Overall: 4-L Home: 1-L Road: 7-L

CHICAGO VS. MILWAUKEE 2021-22 SERIES: 4 GAMES, 0-4

DATE	SITE	BULLS	BUCKS	BULLS HI-SCORER	BUCKS HI-SCORER	BULLS HI-REBOUND	BUCKS HI-REBOUND
01/21/22	MIL	90	94	DeRozan – 35	G. Antetokounmpo – 30	Vučević – 11	Portis-13
03/04/22	CHI	112	118	LaVine – 30	G. Antetokounmpo – 34	Vučević – 9	G. Antetokounmpo – 14
03/22/22	MIL	98	126	Vučević – 22	Holiday – 27	Vučević – 7	G. Antetokounmpo – 17
04/05/22	CHI	106	127	DeRozan – 40	Lopez – 28	Thompson – 7	G. Antetokounmpo/Portis – 9
TOTALS Average	4	406 101.5	465 116.3				

BULLS ALL-TIME VS. BUCKS: 132-127 (.510)

SEASON	HOME W-L	ROAD W-L	NEUTRAL W-L	SEASON	HOME W-L	ROAD W-L	NEUTRAL W-L	SEASON	HOME W-L	ROAD W-L	NEUTRAL W-L
1968-69	2-1	3-0		1987-88	2-1	3-0		2006-07	2-0	2-0	
1969-70	2-1	1-1	1-0	1988-89	3-0	3-0		2007-08	2-0	1-1	
1970-71	1-2	0-2	0-1	1989-90	2-0	2-1		2008-09	2-0	1-1	
1971-72	2-1	0-3		1990-91	3-0	1-1		2009-10	1-1	0-2	
1972-73	2-1	0-3		1991-92	2-0	1-2		2010-11	2-0	2-0	
1973-74	1-2	2-1		1992-93	3-0	1-1		2011-12	2-0	2-0	
1974-75	2-2	1-3		1993-94	2-0	2-0		2012-13	0-2	2-0	
1975-76	1-2	2-2		1994-95	1-1	0-3		2013-14	1-1	2-0	
1976-77	2-0	1-1		1995-96	2-0	2-0		2014-15	2-0	1-1	
1977-78	1-1	0-2		1996-97	2-0	2-0		2015-16	2-0	1-1	
1978-79	1-1	0-2		1997-98	2-0	2-0		2016-17	0-2	1-1	
1979-80	1-2	0-3		1998-99	1-1	0-2		2017-18	0-2	2-0	
1980-81	2-1	1-2		1999-00	1-1	0-2		2018-19	0-2	0-2	
1981-82	0-3	1-2		2000-01	0-2	0-2		2019-20	0-2	0-2	
1982-83	0-3	1-2		2001-02	2-0	0-2		2020-21	1-1	0-1	
1983-84	1-2	1-2		2002-03	2-0	0-2		2021-22	0-2	0-2	
1984-85	3-0	0-3		2003-04	1-1	0-2		TOTALS	78-51	53-75	1-1
1985-86	1-2	0-3		2004-05	2-0	2-0		- CIALO	,, ,,	55 76	•••
1986-87	2-1	2-1		2005-06	1-1	1-1					

Biggest Win Worst Loss		/WOR: DAT 04/11/ 01/02	E LO 176 M	CATION ilwaukee nicago	SCORE 111-77 70-104		RGIN 34 34		Last W Last Lo	/in:		DA 05/1		Chica Chica	1go	118	CORE 3-112 6-127		
2 <i>021-202</i>																			
	G-GS	MIN	FG-FGA	PCT	3FG-FGA	PCT	FT-FTA	PCT		DEF	TOT	AST	PF-DQ	STL	TO		PTS	AVG	H
)eRozan oVino	4-4	150	46-97	.474	3-13	.231	30-31 6-9	.968	4	12	16 11	16	9-0	3	8	2	125	31.3	40
.aVine	2-2	72	19-42	.452	7-17	.412		.667	0	11		13	4-0	2		2	51	25.5	30
/ucevic	4-4	128	27-64	.422	9-22	.409	4-5	.800	4	29	33	10	14-0	4	8		67	16.8	2
Villiams Thomas	2-1 1-0	50 19	9-15 4-7	.600 .571	3-6 3-5	.500 .600	3-5 0-0	.600	5 0	5 3	10 3	1 0	3-0 2-0	0	1 0	0	24 11	12.0 11.0	1
Thomas Dosunmu	4-3	126	13-33	.394	2-11	.000	0-0 1-1	1.000	0	16	16	15	6-0	4	8	0	29	7.3	
Vhite	4-5 4-1	114	11-40	.275	5-26	.102	1-1	1.000	2	9	11	9	5-0	2	5	0	28	7.0	1
oreen	3-1	66	8-14	.571	2-6	.333	2-2	1.000	1	11	12	2	6-0	5	0	3	20	6.7	
ones	2-0	37	0-14 4-8	.500	2-0 2-5	.400	2-2 1-1	1.000	1	5	6	3	5-0	1	2	1	11	5.5	
'hompson (TOT)	4-1	67	10-19	.526	0-0	.400	2-6	.333	10	9	19	2	10-0	1	3	2	22	5.5	
Thompson (CHI)	3-1	52	6-12	.500	0-0		1-2	.500	7	7	14	1	9-0	i	1	1	13	4.3	į
Cook	1-1	26	2-3	.667	0-0		0-0	.000	1	6	7	Ó	5-0	i	i	i	4	4.0	1
Caruso	3-2	76	4-22	.182	2-14	.143	0-4	.000	2	14	16	18	7-0	2	2	i	10	3.3	
Brown	4-N	37	5-10	.500	1-4	.250	0-4	.000	2	5	7	1	2-0	0	2	i	11	2.8	
Bradley	1-0	4	1-1	1.000	0-0	.200	0-0		0	2	2	Ö	0-0	0	0	Ó	2	2.0	- 1
Hill (TOT)	1-0	2	0-1	.000	0-0 0-1	.000	0-0		0	0	0	0	0-0	0	0	0	0	0.0	
Hill (CHI)	1-0	2	0-1	.000	0-1	.000	0-0		Ö	Ö	Ö	Ö	0-0	Ö	Ö	Ö	Ö	0.0	
BULLS	4	960	159-369		39-130		49-61	.803	29	135	164	89	77-0	26	44	12	406	101.5	113
BUCKS	4	960	173-345	.501		.320	79-106	.745	36	167	203	98	66-0	20	51	22	465	116.3	12
2021-202	2 (1	.neon	SERIES	: (/I_O) <i>(11) (11)</i>	IIIVE	E BUCKS	: //e	CHICA	cn									
	G-GS	MIN	FG-FGA	PCT PCT	3FG-FGA	PCT	FT-FTA	PCT	OFF	DEF	TOT	AST	PF-DQ	STL	TO	BLK	PTS	AVG	h
6. Antetokounmpo	4-4	129	39-70	.557	2-9	.222	27-45	.600	8	46	54	20	15-0	4	18	6	107	26.8	3
Holiday	4-3	131	32-61	.525	7-17	.412	6-8	.750	6	12	18	27	4-0	1	3	2	77	19.3	2
.opez	2-2	53	13-23	.565	3-8	.375	9-9	1.000	3	10	13	2	3-0	2	3	5	38	19.0	28
Middleton	3-3	102	23-47	.489	5-18	.278	6-10	.600	1	19	20	18	11-0	4	11	1	57	19.0	2
ortis	4-2	107	19-41	.463	4-16	.250	1-2	.500	9	29	38	4	10-0	2	4	1	43	10.8	1
Allen	4-3	99	13-24	.542	3-10	.300	6-6	1.000	1	11	12	3	6-0	1	1	2	35	8.8	1
Matthews	4-2	88	11-22	.500	7-14	.500	5-6	.833	3	5	8	5	5-0	1	2	0	34	8.5	- 1
DiVincenzo	1-0	22	2-5	.400	1-4	.250	2-2	1.000	0	2	2	3	2-0	0	0	0	.7	7.0	
Connaughton	3-0	67	5-16	.313	3-13	.231	5-5	1.000	1	10	11	6	2-0	1	0	1	18	6.0	1
baka (TOT)	2-0	31	4-9	.444	1-3	.333	2-2	1.000	1	5	6	2	2-0	0	2	1	11	5.5	ĺ
baka (MIL)	2-0	31	4-9	.444	1-3	.333	2-2	1.000	1	5	6	2	2-0	0	2	1	11	5.5	1
Bembry (TOT)	4-1 1-0	60 O	7-12 0-0	.583	2-3 0-0	.667	1-1 0-0	1.000	3 0	10 1	13 1	4 0	7-0 0-0	6 0	1 0	3	17 O	4.3 0.0	
Bembry (MIL) Hill	1-U 3-1	59	u-u 3-9	.333	0-u 0-4	.000	0-0 5-5	1.000	2	5	7	2	u-u 1-0	1	2	0	U 11	3.7	
anter (TOT)	6-N	57	ง-ซ 8-12	.667	3-5	.000	2-2	1.000	0	6	6	4	3-0	1	1	3	21	3.5	
Carter (MIL)	3-0	36	6-8	.007 .750	3-4	.000 .750	0-0	1.000	0	6	6	3	3-u 1-0	0	1	2	15	5.0	
Janei (Mil.) Mamukelashvi		4	0-0 1-2	.500	3-4 1-2	.500	0-0		0	0	0	0	1-0 1-0	1	2	0	3	3.0	
Viumakoluonivi Vwora	3-0	22	1-5	.200	0-3	.000	4-4	1.000	Ö	4	4	2	3-0	i	Ü	1	6	2.0	
T. Antetokounmpo		8	1-3	.333	0-0	.000	1-2	.500	1	2	3	1	0-0	i	0	Ö	3	1.5	
Wigginton	1-0	Õ	0-0		0-0		0-0		Ö	Ō	Ö	Ö	0-0	Ö	Ö	Ö	Ö	0.0	(
BUCKS	4	960	173-345	.501		.320	79-106	.745	36	167	203	98	66-0	20	51	22	465	116.3	12
BULLS	4	960	159-369	.431	39-130	.300	49-61	.803	29	135	164	89	77-0	26	44	12	406	101.5	11
BULLS VS	. BU	CKS IN	I OVERI	TIME:															
ATE		LOCAT		ORE	W-L				DATE			LOCAT	ON S	CORE		W-L			
01/17/70		Milwa		2-130	W				03/17/85			Chicag	0 1	19-117		W			
03/09/71		Chicag	jo 110-	-103	W				03/15/86			Chicag	0 1	16-125		L			
13/16/73		Chicag		99	L				03/03/01			Milwau		22-126		Ĺ			
1/30/74		Milwa			Ĺ				01/10/03	.==./		Milwau		5-93		Ĺ			
12/24/78		Milwa		3-112	Ĺ				04/05/03	3		Chicag		17-115		W			
		14111111111																	
/03/79		Chicag	ın 10 <i>1</i>	1-136	1				03/04/07	7		Milwau	ıkaa 1	26-121		W			



Overall: 2-W Home: 3-W Road: 1-W

CHICAGO VS. MINNESOTA 2021-22 SERIES: 2 GAMES, 2-0

DATE	SITE	BULLS	T-WOLVES	BULLS HI-SCORER	T-WOLVES HI-SCORER	BULLS HI-REBOUND	T-WOLVES HI-REBOUND
02/11/22	CHI	134	122	DeRozan - 35	Edwards - 31	Vučević - 8	Towns - 8
04/10/22	MIN	124	120	Williams - 35	Knight - 17	Brown Jr 11	Knight - 8
TOTALS Average	2	258 129 N	242 121 N				

BULLS ALL-TIME VS. TIMBERWOLVES: 36-27 (.571)

SEASON	HOME W-L	ROAD W-L	NEUTRAL W-L	SEASON	HOME W-L	ROAD W-L	NEUTRAL W-L
1989-90	1-0	1-0		2005-06	1-0	0-1	
1990-91	1-0	1-0		2006-07	0-1	0-1	
1991-92	1-0	1-0		2007-08	1-0	0-1	
1992-93	1-0	1-0		2008-09	0-1	0-1	
1993-94	1-0	1-0		2009-10	1-0	1-0	
1994-95	1-0	1-0		2010-11	1-0	1-0	
1995-96	1-0	1-0		2011-12	0-0	1-0	
1996-97	1-0	1-0		2012-13	1-0	1-0	
1997-98	1-0	0-1		2013-14	0-1	1-0	
1998-99	0-0	0-0		2014-15	1-0	1-0	
1999-00	0-1	0-1		2015-16	0-1	0-1	
2000-01	0-1	0-1		2016-17	0-1	0-1	
2001-02	0-1	0-1		2017-18	1-0	0-1	
2002-03 2003-04	0-1 0-1	0-1 0-1		2018-19	0-1	0-1	
2003-04	1-0	1-0		2019-20	1-0	0-1	
2004-00	1-0	1-0		2020-21	1-0	0-1	
				2021-22	1-0	1-0	
				TOTALS	20-11	16-16	

BIGGE	CT IIII	NI/IIIO	DCT	I nee
DIUUL	JI WI	N/ W U	กงเ	LUJJ.

	DATE	LOCATION	SCORE	MARGIN	·	DATE	LOCATION	SCORE
Biggest Win	03/12/91	Chicago	131-99	32	Last Win:	04/10/22	Minnesota	124-120
Worst Loss	11/08/01	Minnesota	127-74	53	Last Loss:	04/11/21	Minnesota	117-121

2021-2022 SEASON SERIES (2-0) CHICAGO BULLS VS. MINNESOTA

PLAYER	G-GS	MIN	FG-FGA	PCT	3FG-FGA	PCT	FT-FTA	PCT	OFF	DEF	TOT	AST	PF-DQ	STL	TO	BLK	PTS	AVG	HI
DeRozan	1-1	38	14-22	.636	0-1	.000	7-7	1.000	0	6	6	6	1-0	1	0	0	35	35.0	35
Vucevic	1-1	35	11-14	.786	2-4	.500	2-2	1.000	0	8	8	7	5-0	0	1	0	26	26.0	26
Green	1-1	31	10-13	.769	3-4	.750	0-0		1	3	4	1	1-0	0	3	0	23	23.0	23
White	1-0	29	8-12	.667	6-10	.600	0-0		1	5	6	- 1	3-0	2	3	0	22	22.0	22
Dosunmu	1-1	42	6-7	.857	2-3	.667	0-0		0	4	4	10	2-0	3	1	0	14	14.0	14
LaVine	1-1	37	5-14	.357	1-6	.167	1-3	.333	0	4	4	6	2-0	0	4	1	12	12.0	12
Thompson (TOT)	2-0	33	2-9	.222	0-0		5-8	.625	6	6	12	0	4-0	- 1	0	0	9	4.5	8
Bradley	1-0	13	1-1	1.000	0-0		0-1	.000	2	2	4	- 1	0-0	0	0	2	2	2.0	2
Brown	1-0	11	0-3	.000	0-2	.000	0-0		- 1	4	5	0	1-0	0	1	0	0	0.0	0
Hill (TOT)	1-0	4	0-1	.000	0-1	.000	0-0		1	1	2	0	0-0	0	0	0	0	0.0	0
Hill (CHI)	1-0	4	0-1	.000	0-1	.000	0-0		1	1	2	0	0-0	0	0	0	0	0.0	0
BULLS	1	240	55-87	.632	14-31	.452	10-13	.769	6	37	43	32	15-0	6	15	3		134.0	134
TIMBERWOLVES	1	240	48-96	.500	13-40	.325	13-16	.813	- 7	25	32	32	12-0	- 7	9	4	122	122.0	122

2021-2022 SEASON SERIES (0-2) MINNESOTA TIMBERWOLVES VS. CHICAGO

PLAYER	G-GS	MIN	FG-FGA	PCT	3FG-FGA	PCT	FT-FTA	PCT	OFF	DEF	TOT	AST	PF-DQ	STL	TO	BLK	PTS	AVG	HI
Edwards	1-1	37	12-22	.545	3-9	.333	4-6	.667	0	6	6	8	2-0	0	4	1	31	31.0	31
Towns	1-1	37	12-19	.632	1-3	.333	2-3	.667	3	5	8	8	3-0	2	0	1	27	27.0	27
Russell	1-1	29	6-13	.462	2-6	.333	4-4	1.000	0	1	1	3	2-0	1	3	0	18	18.0	18
Beasley	1-0	23	4-11	.364	2-8	.250	1-1	1.000	1	3	4	1	0-0	1	0	1	11	11.0	11
Beverley	1-1	30	3-9	.333	2-6	.333	2-2	1.000	1	0	- 1	6	2-0	1	1	1	10	10.0	10
McDaniels	1-0	21	4-8	.500	1-3	.333	0-0		1	3	4	1	1-0	0	1	0	9	9.0	9
Monroe (TOT)	1-0	14	4-7	.571	0-0		0-0		4	3	7	1	1-0	1	0	1	8	8.0	8
Vanderbilt	1-1	25	3-4	.750	0-0		0-0		1	2	3	1	1-0	1	0	0	6	6.0	6
McLaughlin	1-0	14	2-3	.667	0-0		0-0		0	2	2	4	0-0	1	0	0	4	4.0	4
Reid	1-0	11	1-4	.250	1-3	.333	0-0		0	2	2	0	1-0	0	0	0	3	3.0	3
Prince	1-0	13	1-3	.333	1-2	.500	0-0		0	1	1	0	0-0	0	0	0	3	3.0	3
TIMBERWOLVES	1	240	48-96	.500	13-40	.325	13-16	.813	7	25	32	32	12-0	7	9	4	122	122.0	122
BULLS	1	240	55-87	.632	14-31	.452	10-13	.769	6	37	43	32	15-0	6	15	3	134	134.0	134

BULLS VS. TIMBERWOLVES IN OVERTIME:

DATE	LOCATION	SCORE	W-L
11/13/03	Chicago	89-92	L
01/25/09	Minnesota	108-109	L
11/07/15	Chicago	93-102	L
02/24/21	Chicago	133-126	W
TOTALS	3 GAMES		1-3 (.250)



Overall: 1-L Home: 2-W Road: 1-L

CHICAGO VS. PELICANS 2021-22 SERIES: 2 GAMES, 1-1

DATE	SITE	BULLS	PELICANS 112 126	BULLS HI-SCORER	PELICANS HI-SCORER	BULLS HI-REBOUND	PELICANS HI-REBOUND
10/22/21	CHI	128		LaVine - 32	Ingram - 26	Ball - 10	Ingram/Valančiūnas - 8
03/24/22	NOP	109		LaVine - 39	Graham - 30	Vučević - 9	Valančiūnas - 19
TOTALS Average	2	237 118.5	238 119.0				

BULLS ALL-TIME VS. PELICANS: 25-19 (.571)

SEASON	HOME W-L	ROAD W-L	NEUTRAL W-L	SEASON	HOME W-L	ROAD W-L	NEUTRAL W-L
(New Orlean	is)			2009-10	1-0	1-0	
2002-03	1-1	0-2		2010-11	1-0	1-0	
2003-04	1-1	1-1		2011-12	1-0	1-0	
2004-05	0-1	1-0		2012-13	0-1	1-0	
				2013-14	0-1	0-1	
(New Orlean	ıs/Oklahoma (City)		2014-15	1-0	1-0	
2005-06	1-0	0-1		2015-16	1-0	1-0	
				2016-17	1-0	1-0	
(New Orlear	IS)			2017-18	0-1	0-1	
2006-07	1-0	1-0		2018-19	0-1	0-1	
2007-08	0-1	0-1		2019-20	0-1	0-1	
2008-09	1-0	1-0		2020-21	1-0	1-0	
			ı	2021-22	1-0	0-1	
				TOTALS	13-9	12-10	

BIGGEST WIN/WORST LOSS:

LAST WIN/LOSS:

Biggest Win (NOP) Worst Loss (NOP)	02/07/15 03/24/22	New Orleans New Orleans		MARGIN 35 17
Biggest Win (NOH)	02/08/12	New Orleans	90-67	23
Worst Loss (NOH)	12/03/02	Chicago	90-115	25

 DATE
 LOCATION
 SCORE

 Last Win:
 10/22/21
 Chicago
 128-112

 Last Loss:
 03/24/22
 Chicago
 109-126

2021-2022 SEASON SERIES (1-1) CHICAGO BULLS VS. NEW ORLEANS

LULI LUL	L JL	noui	JEILL	, (1 <i>1)</i>	UIIIUM	יטע טו	LLU VJ.	IILII (JIILLA	113									
PLAYER	G-GS	MIN	FG-FGA	PCT	3FG-FGA	PCT	FT-FTA	PCT	OFF	DEF	TOT	AST	PF-DQ	STL	TO	BLK	PTS	AVG	HI
LaVine	2-2	71	23-42	.548	10-20	.500	15-18	.833	1	8	9	8	1-0	1	11	2	71	35.5	39
DeRozan	1-1	32	9-20	.450	0-2	.000	8-9	.889	2	4	6	4	2-0	0	- 1	0	26	26.0	26
White	1-0	29	9-15	.600	5-8	.625	0-0		0	3	3	6	6-1	1	3	0	23	23.0	23
Ball	1-1	35	6-11	.545	3-8	.375	2-2	1.000	2	8	10	11	2-0	3	0	1	17	17.0	17
Vucevic	2-2	63	11-22	.500	3-7	.429	1-2	.500	1	12	13	7	5-0	6	5	4	26	13.0	16
Caruso	2-1	57	7-14	.500	1-3	.333	5-6	.833	1	3	4	5	5-0	1	3	0	20	10.0	11
A. Johnson	1-0	14	3-3	1.000	0-0		2-3	.667	2	6	8	2	1-0	0	1	0	8	8.0	8
Green	2-1	43	6-9	.667	1-3	.333	2-2	1.000	2	5	7	3	1-0	1	0	3	15	7.5	10
Williams	2-1	42	4-7	.571	2-3	.667	0-2	.000	2	4	6	1	7-0	1	1	0	10	5.0	8
Brown	2-0	30	3-6	.500	3-4	.750	0-0		0	2	2	1	2-0	0	1	0	9	4.5	6
Dosunmu	2-1	35	2-9	.222	0-3	.000	0-0		1	4	5	6	4-0	0	- 1	0	4	2.0	4
Thompson (TOT)	2-0	24	2-5	.400	0-1	.000	0-0		1	3	4	2	1-0	0	1	- 1	4	2.0	4
Thompson (CHI)	1-0	15	2-5	.400	0-1	.000	0-0		1	3	4	2	0-0	0	- 1	0	4	4.0	4
Bradley	2-0	3	1-1	1.000	0-0		0-0		0	1	1	1	2-0	0	1	- 1	2	1.0	2
Jones	2-0	9	1-2	.500	0-0		0-0		0	1	1	0	0-0	0	0	0	2	1.0	2
Thomas	1-0	2	0-1	.000	0-0		0-0		0	0	0	0	0-0	0	0	0	0	0.0	0
BULLS	2	480	87-167	.521	28-62	.452	35-44	.795	15	64	79	57	38-1	14	29	11	237	118.5	128
HORNETS	2	480	83-170	.488	27-58	.466	45-50	.900	19	66	85	49	37-1	17	28	7	238	119.0	126

2021-2022 SEASON SERIES (1-1) NEW ORLEANS PELICANS VS. CHICAGO

PLAYER	G-GS	MIN	FG-FGA	PCT	3FG-FGA	PCT	FT-FTA	PCT	OFF	DEF	TOT	AST	PF-DQ	STL	TO	BLK	PTS	AVG	НІ
Ingram	1-1	34	10-20	.500	2-3	.667	4-5	.800	0	8	8	8	4-0	0	2	0	26	26.0	26
Graham	2-2	59	15-26	.577	11-18	.611	10-11	.909	2	6	8	10	2-0	1	3	0	51	25.5	30
McCollum (TO	T)3-3	107	27-57	.474	4-18	.222	5-6	.833	3	8	11	15	2-0	1	3	0	63	21.0	29
McCollum (NO) 1-1	33	10-20	.500	1-6	.167	4-5	.800	1	2	3	6	0-0	1	2	0	25	25.0	25
Valanciunas	2-2	68	13-23	.565	0-4	.000	8-8	1.000	4	23	27	5	5-0	1	5	2	34	17.0	18
Alexander-Walke	er 1-1	32	4-9	.444	3-6	.500	4-4	1.000	2	3	5	1	2-0	4	3	2	15	15.0	15
Alvarado	1-0	30	5-10	.500	2-3	.667	3-4	.750	1	0	1	7	0-0	3	0	0	15	15.0	15
Nance (TOT)	2-0	43	9-15	.600	3-4	.750	4-4	1.000	3	10	13	3	4-0	3	3	2	25	12.5	16
Nance (NO)	1-0	18	3-6	.500	1-1	1.000	2-2	1.000	0	4	4	0	1-0	0	1	- 1	9	9.0	9
Hayes	2-1	45	5-9	.556	1-2	.500	4-4	1.000	2	5	7	0	4-0	1	0	- 1	15	7.5	9
Lewis	1-0	11	3-8	.375	1-3	.333	0-0		1	1	2	3	0-0	0	1	0	7	7.0	7
Jones	2-2	53	5-9	.556	1-2	.500	2-2	1.000	1	3	4	6	7-0	3	4	- 1	13	6.5	7
Hernangomez	1-0	13	1-4	.250	0-0		4-4	1.000	0	2	2	0	0-0	0	0	0	6	6.0	6
Murphy	2-0	38	5-10	.500	2-5	.400	0-1	.000	2	2	4	2	3-0	0	2	0	12	6.0	7
Marshall	2-0	25	3-10	.300	1-3	.333	0-0		2	6	8	1	7-1	2	2	0	7	3.5	5
Temple	1-0	10	1-4	.250	1-2	.500	0-0		1	0	1	0	2-0	1	0	0	3	3.0	3
Snell (TOT)	2-0	25	1-4	.250	1-3	.333	0-0		0	5	5	0	1-0	0	1	0	3	1.5	3
Johnson (TOT)	1-0	3	0-0		0-0		0-0		0	0	0	0	0-0	0	0	0	0	0.0	0
Satoransky	1-0	7	0-2	.000	0-0		0-0		0	0	0	0	0-0	0	1	0	0	0.0	0
Wallace	1-0	3	0-0		0-0		0-0		0	1	1	0	0-0	0	0	0	0	0.0	0
PELICANS Bulls	2	480 480	83-170 87-167	.488 .521	27-58 28-62	.466 .452	45-50 35-44	.900 .795	19 15	66 64	85 79	49 57	37-1 38-1	17 14	28 29	7 11	238 237	119.0 118.5	126 128

BULLS VS. PELICANS IN OVERTIME:

DATE	LOCATION SCORE	W-L
03/03/04	New Orleans 97-100	L
01/29/10	New Orleans 108-106	W
12/02/13 (30T)	Chicago 128-131	L
11/04/17	Chicago 90-96	L
01/22/18 (20T)	New Orleans 128-132	L
TOTALS	5 GAMES	1-4 (.200



Overall: 1-L Home: 1-W Road: 1-L

CHICAGO VS. NEW YORK 2020-21 SERIES: 4 GAMES, 2-2

DATE	SITE	BULLS	KNICKS	BULLS HI-SCORER	KNICKS HI-SCORER	BULLS HI-REBOUND	KNICKS HI-REBOUND
10/28/21	CHI	103	104	LaVine – 25	Walker – 21	Vučević – 8	Randle – 16
11/21/21	CHI	109	103	DeRozan – 31	Randle – 34	Green – 9	Barrett – 15
12/02/21	NYK	119	115	DeRozan – 34	Randle – 30	LaVine/Vučević – 7	Randle – 8
03/28/22	NYK	104	109	DeRozan – 37	Barrett – 28	Vučević – 13	Randle – 13
TOTALS Average	4	435 108 8	431 107.8				

BULLS ALL-TIME VS. KNICKS: 126-113 (.527)

SEASON	HOME W-L	ROAD W-L	NEUTRAL W-L	SEASON	HOME W-L	ROAD W-L	NEUTRAL W-L	SEASON	HOME W-L	ROAD W-L	NEUTRAL W-L
1966-67	2-2	0-2	1-2	1985-86	2-1	2-1		2004-05	2-0	2-0	
1967-68	1-1	0-2	1-2	1986-87	2-1	2-1		2005-06	1-0	1-1	
1968-69	1-2	1-1	0-1	1987-88	2-0	1-2		2006-07	2-0	1-1	
1969-70 1970-71	0-3 1-1	0-3 2-1		1988-89	3-0	0-2		2007-08	1-1	1-1	
1971-72	2-1	1-1		1989-90	2-0	1-1		2008-09	2-0	0-1	
1972-73	2-0	1-1		1990-91	2-0	2-0		2009-10	2-0	1-1	
1973-74	1-1	1-1		1991-92	2-0	2-0		2010-11	0-1	1-1	
1974-75	1-1	2-0		1992-93	1-1	0-2		2011-12	2-0	1-1	
1975-76	0-2	0-2		1993-94	1-1	0-2		2012-13	2-0	2-0	
1976-77	2-0	0-2		1994-95	2-0	1-1		2013-14	2-0	0-2	
1977-78	1-1	0-2		1995-96	2-0	1-1		2014-15	2-0	1-0	
1978-79	1-1	2-0		1996-97	1-1	1-1		2015-16	1-1	0-2	
1979-80	0-1	0-1		1997-98	2-0	2-0		2016-17	0-1	0-2	
1980-81	2-1	1-2		1998-99	1-1	0-1		2017-18	2-0	1-1	
1981-82	1-1	2-1		1999-00	0-1	0-2		2018-19	0-1	1-1	
1982-83	1-2	0-2		2000-01	1-1	0-2		2019-20	1-0	0-2	
1983-84	1-2	1-2		2001-02	2-0	1-1		2020-21	1-1	0-1	
1984-85	3-0	1-2		2002-03	2-0	0-1		2021-22	1-1	1-1	
1004 00	0 0	12		2003-04	1-1	1-1		TOTALS	78-39	46-69	2-5

ASON SERIES MIN F6-F6A 152 41-83 142 31-72 103 9-33 35 6-9 124 9-28 27 4-7 24 4-7 82 77-19 75 5-10 29 2-5 14 1-3 14 1-3 8 1-2 2 0-0 950 151-340	PCT 3F6-F6 .494 4-7 .491 7-24 .431 7-24 .571 8-15 .350 3-11 .273 6-23 .667 1-1 .321 4-17 .571 2-4 .571 0-0 .368 3-9 .500 1-1 .400 0-1 .333 0-0 .333 0-0 .500 0-0 0-0	A PCT .571 .292 .533 .273 .261 1.000 .235 .500333 1.000	### Company of Company	0FF 1 1 5 0 4 4 3 1 5 2 6 1 2 2	DEF 101 1 22 23 28 7 7 7 13 17 4 8 13 16 6 2 7 4 6 6 13 19 3 4 4 6 6 0 0 0 0 0	20 15 10 2 15 0 18 0 5 1	PF-DQ 11-0 8-0 8-0 4-0 12-0 5-0 18-2 0-0 1-0 9-0 1-0 1-0 1-0 1-0	5 2 3 0 1 2 8 1 0 2 1 2 0	10 11 8 4 2 6 1 5 1 1 2 1	BLK 2 3 2 0 4 2 1 0 0 2	PTS 122 100 65 20 25 14 26 10 9	AVG 30.5 25.0 21.7 10.0 8.3 7.0 6.5 5.0 4.5	### 37 27 27 14 11 8
152 41-83 142 31-72 103 24-42 42 7-20 103 9-33 35 6-9 124 9-28 27 4-7 24 4-7 82 7-19 75 5-10 29 2-5 14 1-3 14 1-3 8 1-2 2 0-0	.494 4-7 .431 7-24 .571 8-15 .350 3-11 .273 6-23 .667 1-1 .321 4-17 .571 2-4 .571 0-0 .368 3-9 .500 1-1 .400 0-1 .333 0-0 .333 0-0 .500 0-0 0-0	.571 .292 .533 .273 .261 1.000 .235 .500 .333 1.000 .000	36-37 9.73 31-32 9.69 9-11 9.88 3-4 .750 1-2 .500 1-2 .500 4-4 1.000 0-0 1-1 1.000 0-0 6-8 .750 2-2 1.000 0-0 0-0 0-0 0-0	1 1 5 0 4 4 3 1 5 2 6 1 2 2	20 21 21 22 23 28 7 7 7 13 17 4 8 13 16 5 6 2 7 4 6 13 19 3 4 4 6 4 6	20 15 10 2 15 0 18 0 5 1	11-0 8-0 8-0 4-0 12-0 5-0 18-2 0-0 1-0 9-0 1-0	5 2 3 0 1 2 8 1 0 2 1 2 0	11 8 4 2 6 1 5 1 1 1 2	2 3 2 0 4 2 1 0	122 100 65 20 25 14 26 10 9	30.5 25.0 21.7 10.0 8.3 7.0 6.5 5.0 4.5	3 2 2 1 1 1 1
142 31-72 103 24-42 42 7-20 103 9-33 35 6-9 124 9-28 27 4-7 24 4-7 82 7-19 75 5-10 29 2-5 14 1-3 14 1-3 14 1-3 8 1-2 2 0-0 960 151-340	.431 7-24 .571 8-15 .350 3-11 .273 6-23 .667 1-1 .321 4-17 .571 2-4 .571 0-0 .388 3-9 .500 1-1 .400 0-1 .333 0-0 .333 0-0 .500 0-0 .0-0	.292 .533 .273 .261 1.000 .235 .500 .333 1.000 .000	31-32 9.69 9-11 818 3-4 .750 1-2 .500 1-2 .500 4-4 1.000 0-0 11 1.000 0-0 6-8 .750 2-2 1.000 0-0 0-0 0-0 0-0	1 5 0 4 4 3 1 5 2 6 1 2 2	21 22 23 28 7 7 7 13 17 4 8 13 16 5 6 2 7 4 6 13 19 3 4 4 6 4 6	15 10 2 15 0 18 0 0 5 1	8-0 8-0 4-0 12-0 5-0 18-2 0-0 1-0 9-0 1-0	2 3 0 1 2 8 1 0 2 1 2 0	8 4 2 6 1 5 1 1 2	3 2 0 4 2 1 0 0	100 65 20 25 14 26 10 9	25.0 21.7 10.0 8.3 7.0 6.5 5.0 4.5	1
103 24-42 42 7-20 103 9-33 35 6-9 124 9-28 27 4-7 82 7-19 75 5-10 29 2-5 14 1-3 14 1-3 8 1-2 2 0-0	.571 8-15 .350 3-11 .273 6-23 .667 1-1 .321 4-17 .571 2-4 .571 0-0 .368 3-9 .500 1-1 .400 0-1 .333 0-0 .333 0-0 .500 0-0	.533 .273 .261 1.000 .235 .500 .333 1.000 .000	9-11 .818 3-4 .750 1-2 .500 1-2 .500 4-4 1.000 0-0 1-1 1.000 0-0 6-8 .750 2-2 1.000 0-0 0-0 0-0 0-0	5 0 4 3 1 5 2 6 1 2 2	23 28 7 7 7 13 17 4 8 13 16 5 6 2 7 4 6 13 19 3 4 4 6 4 6	10 2 15 0 18 0 0 5 1 0	8-0 4-0 12-0 5-0 18-2 0-0 1-0 9-0 10-0 1-0	3 0 1 2 8 1 0 2 1 2 0	4 2 6 1 5 1 1 2	2 0 4 2 1 0	65 20 25 14 26 10 9	21.7 10.0 8.3 7.0 6.5 5.0 4.5	1
42 7-20 103 9-33 35 6-9 124 9-28 27 4-7 24 4-7 82 7-19 75 5-10 29 2-5 14 1-3 14 1-3 8 1-2 2 0-0 960 151-340	.350 3-11 .273 6-23 .667 1-1 .321 4-17 .571 2-4 .571 0-0 .368 3-9 .500 1-1 .400 0-1 .333 0-0 .333 0-0 .500 0-0 0-0	.273 .261 1.000 .235 .500 .333 1.000 .000	3-4	0 4 4 3 1 5 2 6 1 2 2	7 7 7 13 17 4 8 13 16 5 6 6 13 19 3 4 4 6 6 4 6 6	2 15 0 18 0 0 5 1 0	4-0 12-0 5-0 18-2 0-0 1-0 9-0 10-0 1-0	0 1 2 8 1 0 2 1 2	2 6 1 5 1 1 1 2	0 4 2 1 0 0	20 25 14 26 10 9	10.0 8.3 7.0 6.5 5.0 4.5	1
103 9-33 35 6-9 124 9-28 27 4-7 24 4-7 82 7-19 75 5-10 29 2-5 14 1-3 14 1-3 8 1-2 2 0-0 960 151-340	.273 6-23 .667 1-1 .321 4-17 .571 2-4 .571 0-0 .368 3-9 .500 1-1 .400 0-1 .333 0-0 .500 0-0 0-0	.261 1.000 .235 .500 .333 1.000 .000	1-2 .500 1-2 .500 4-4 1.000 0-0 1-1 1.000 0-0 6-8 .750 2-2 1.000 0-0 0-0 0-0	4 3 1 5 2 6 1 2 2	13 17 4 8 13 16 5 6 2 7 4 6 13 19 3 4 4 6 4 6	15 0 18 0 0 5 1 0	12-0 5-0 18-2 0-0 1-0 9-0 10-0 1-0	1 2 8 1 0 2 1 2	6 1 5 1 1 2 1	4 2 1 0 0	25 14 26 10 9 17	8.3 7.0 6.5 5.0 4.5	1
35 6-9 124 9-28 27 4-7 24 4-7 82 7-19 75 5-10 29 2-5 14 1-3 14 1-3 8 1-2 2 0-0 960 151-340	.667 1-1 .321 4-17 .571 2-4 .571 0-0 .368 3-9 .500 1-1 .400 0-1 .333 0-0 .333 0-0 .500 0-0 0-0	1.000 .235 .500 .333 1.000 .000 	1-2 .500 4-4 1.000 0-0 1-1 1.000 0-0 6-8 .750 2-2 1.000 0-0 0-0 0-0	4 3 1 5 2 6 1 2 2	4 8 13 16 5 6 2 7 4 6 13 19 3 4 4 6 4 6	0 18 0 0 5 1 0	5-0 18-2 0-0 1-0 9-0 10-0 1-0	2 8 1 0 2 1 2	1 5 1 1 1 2	2 1 0 0	14 26 10 9	7.0 6.5 5.0 4.5	1
124 9-28 27 4-7 24 4-7 82 7-19 75 5-10 229 2-5 14 1-3 14 1-3 8 1-2 2 0-0	.321 4-17 .571 2-4 .571 0-0 .368 3-9 .500 1-1 .400 0-1 .333 0-0 .333 0-0 .500 0-0 0-0	.235 .500 .333 1.000 .000 	4-4 1.000 0-0 1-1 1.000 0-0 6-8 .750 2-2 1.000 0-0 0-0 0-0	3 1 5 2 6 1 2 2	13 16 5 6 2 7 4 6 13 19 3 4 4 6 4 6	18 0 0 5 1 0	18-2 0-0 1-0 9-0 10-0 1-0	8 1 0 2 1 2 0	5 1 1 1 2	1 0 0 0	26 10 9 17	6.5 5.0 4.5	1
27 4-7 24 4-7 82 7-19 75 5-10 29 2-5 14 1-3 14 1-3 8 1-2 2 0-0 960 151-340	.571 2-4 .571 0-0 .368 3-9 .500 1-1 .400 0-1 .333 0-0 .333 0-0 .500 0-0 0-0	.500 .333 1.000 .000 	0-0 1-1 1.000 0-0 6-8 .750 2-2 1.000 0-0 0-0 0-0	1 5 2 6 1 2 2	5 6 2 7 4 6 13 19 3 4 4 6 4 6	0 0 5 1 0 0	0-0 1-0 9-0 10-0 1-0	1 0 2 1 2 0	1 1 1 2	0	10 9 17	5.0 4.5	
24 4-7 82 7-19 75 5-10 29 2-5 14 1-3 14 1-3 8 1-2 2 0-0 960 151-340	.571	.333 1.000 .000 	1-1 1.000 0-0 6-8 .750 2-2 1.000 0-0 0-0	5 2 6 1 2 2	2 7 4 6 13 19 3 4 4 6 4 6	0 5 1 0 0	1-0 9-0 10-0 1-0 1-0	0 2 1 2 0	1 1 2 1	0	9 17	4.5	
82 7-19 75 5-10 29 2-5 14 1-3 14 1-3 8 1-2 2 0-0 960 151-340	.368 3-9 .500 1-1 .400 0-1 .333 0-0 .333 0-0 .500 0-0 0-0	.333 1.000 .000 	0-0 6-8 .750 2-2 1.000 0-0 0-0 0-0	2 6 1 2 2 0	4 6 13 19 3 4 4 6 4 6	5 1 0 0	9-0 10-0 1-0 1-0	2 1 2 0	1 2 1	0	17		
75 5-10 29 2-5 14 1-3 14 1-3 8 1-2 2 0-0 960 151-340	.500 1-1 .400 0-1 .333 0-0 .333 0-0 .500 0-0 0-0	1.000 .000 	6-8 .750 2-2 1.000 0-0 0-0 0-0	6 1 2 2 0	13 19 3 4 4 6 4 6	1 0 0 0	10-0 1-0 1-0	1 2 0	2			10	
75 5-10 29 2-5 14 1-3 14 1-3 8 1-2 2 0-0 960 151-340	.500 1-1 .400 0-1 .333 0-0 .333 0-0 .500 0-0 0-0	1.000 .000 	2-2 1.000 0-0 0-0 0-0	6 1 2 2 0	3 4 4 6 4 6	0 0 0	1-0 1-0	1 2 0	1	2		4.0	1
29 2-5 14 1-3 14 1-3 8 1-2 2 0-0 960 151-340	.400 0-1 .333 0-0 .333 0-0 .500 0-0 0-0	.000 	2-2 1.000 0-0 0-0 0-0	1 2 2 0	3 4 4 6 4 6	0 0 0	1-0 1-0	2	1		17	4.3	
14 1-3 14 1-3 8 1-2 2 0-0 960 151-340	.333		0-0 0-0 0-0	2 2 0	4 6	0	1-0	0		1	6	3.0	
14 1-3 8 1-2 2 0-0 960 151-340	.333	 	0-0 0-0	2 0	4 6	0			O	Ó	2	2.0	
8 1-2 2 0-0 960 151-340	.500 0-0 0-0 .444 39-11		0-0	0				0	Ü	Ü	2	2.0	
2 0-0 960 151-340	0-0 .444 39-11					0	2-0	Ö	0	Ö	2	1.0	
960 151-340	.444 39-11	3 3/15	0.0	0	0 0		0-0	0	Û	0	Ď	0.0	
960 154-340			94-103 .913	35	132 167	86	90-2	27	46	17	435	108.8	11
	.453 39-11	.333	84-113 .743	46	132 178	70	88-0	23	51	30	431	107.8	11
ASON SERIES	S (2-2) NEW	YORK KI	NICKS VS. C	HICAGO)								
MIN FG-FGA			FT-FTA PCT	OFF					TO		PTS	AVG	I
													3
													3
													2
													2
													- 2
													1
													1
		.556											i
103 12-40	.300 5-24	.208	8-10 .800				9-0			0	37	9.3	- 1
113 13-45		.241											1
26 3-4	.750 0-0		0-0	3	2 5	2	5-0	0	- 1	3	6	6.0	
22 4-6	.667 0-0		0-1 .000	4	3 7	0	6-0	0	3	3	8	4.0	
4 1-1	1.000 1-1	1.000	0-0	0	0 0	0	1-0	0	0	0	3	3.0	
7 1-2	.500 0-1	.000	1-2 .500	0	3 3	0	0-0	0	0	0	3	3.0	
6 0-0	0-0		0-0	0	1 1	0	0-0	0	0	0	0	0.0	
17 0-0	0-0		0-2 .000	1			1-0	Ō	Ō	1	Ō	0.0	
			84-113 .743						51	30			11
960 151-340	.444 39-11	3 .345	94-103 .913	35	132 167	86	90-2	27	46	17	435		11
1 1 9	F-FGA	VIII F6-F6A PCT 3F6-F6A 71 16-37 .432 9-16 40 31-60 .517 -18 110 20-51 .392 3-8 131 17-41 .415 9-21 47 10-21 .476 6-10 75 12-27 .444 2-6 93 15-18 .833 0-0 65 15-24 .625 5-9 03 12-40 .300 5-24 13-45 .289 7-29 22 4-6 .667 0-0 4 1-1 1.000 1-1 6 0-0 0-0 17 0-0 0-0 17 0-0 0-0 60 154-340 .453 39-11	IIII F6-F6A PCT 3F6-F6A PCT 71 16-37 432 9-16 563 40 16-37 432 9-16 563 10 20-51 392 3-8 375 131 17-41 .415 9-21 .429 47 10-21 .476 6-10 .600 75 12-27 .444 2-6 .33 93 15-18 .833 0-0 65 15-24 .625 5-9 .556 03 12-40 .300 5-24 .208 13 3-45 .289 7-29 .241 26 3-4 .750 0-0 22 4-6 .667 0-0 4 1-1 1000 1-1 1000 7 1-2 .500 0-1 .00 6 0-0 0-0 17	IIII F6-F6A PCT 3F6-F6A PCT F7-F7A PCT 71 16-37 .432 9-16 .563 .67 .857 40 .61-37 .432 9-16 .563 .67 .857 100 .20-51 .392 .36 .375 14-18 .778 131 17-41 .415 9-21 .429 19-20 .950 47 10-21 .476 .610 .600 .2-3 .667 75 12-27 .444 2-6 .333 11-11 1000 93 15-18 .833 0-0 -47 .571 65 15-24 .625 5-9 .556 5-8 .625 03 12-40 .300 5-24 .208 8-10 .800 131 13-45 .289 7-29 .204 1-2 .500 22 4-6 .667 0-0 0-1 .0	IIII F6-F6A PCT 3F6-F6A PCT FT-FTA PCT OFF 71 16-37 .432 9-16 .563 6-7 .857 1 40 .16-37 .432 9-16 .563 6-7 .857 1 100 .36-0 .517 1-8 .126 .19-29 .655 12 110 .20-51 .392 .3-8 .375 14-18 .778 4 131 17-41 .415 .9-21 .429 .19-20 .950 .3 47 10-21 .476 .6-10 .600 .2-3 .667 .1 75 12-27 .444 .2-6 .333 .111 .1000 .1 93 15-18 .833 .0-0 .47 .571 .13 65 15-24 .625 5-9 .556 5-8 .625 4 03 12-40 .300 5-24 .208 </td <td>71</td> <td>IIII F6-F6A PCT 3F6-F6A PCT F7-F7A PCT OFF DEF TOT AST 71 16-37 A32 9-16 563 6-7 857 1 4 5 2 40 31-60 .517 1-8 1.25 19-29 .655 12 39 51 22 110 20-51 .392 3-8 .375 14-18 .778 4 20 24 6 131 17-41 .415 9-21 .429 19-20 .950 3 16 19 7 47 10-21 .476 6-10 .900 2-3 .667 1 5 6 6 6 75 12-27 .444 2-6 .333 1-11 1,000 1 7 8 1 3 26 2 2 6 5 5 9 .556 5-8 .625 4 9 13</td> <td>VIIII F6-F6A PCT 3F6-F6A PCT FF-F7A PCT OFF DEF 107 AS7 PF-DQ 71 16-37 .432 9-16 .563 6-7 .857 1 4 5 2 4-0 40 .31-60 .517 1-8 .125 19-29 .655 12 .39 51 22 14-0 100 .20-51 .392 .3-8 .375 14-18 .778 4 20 .24 6 7-0 131 17-41 .415 .9-21 .429 19-20 .950 3 16 19 .7 14-0 47 10-21 .476 .610 .600 .2-3 .867 1 .5 6 6 1-0 75 12-27 .444 -2-6 .333 11-11 1.000 1 .7 8 10 .50 6 6 6 10 .50 .56</td> <td>IIII F6-F6A PCT 3F6-F6A PCT FF-F7A PCT OFF DEF TOT AST PF-DQ STL 71 16-37 .432 9-16 .563 6-7 .857 1 4 5 2 4-0 2 40 31-60 .517 1-8 .125 19-29 .655 12 39 51 22 14-0 2 110 20-51 .392 .3-8 .375 14-18 .778 4 20 24 6 -7-0 3 1311 17-41 .415 9-21 .429 19-20 .950 3 16 19 7 14-0 3 47 10-21 .476 6-10 .600 2-3 .667 1 5 6 6 1-0 2 75 12-27 .444 -2-6 .333 11-11 1000 1 7 8 0 2 11-0</td> <td>IIII F6-F6A PCT 3F6-F6A PCT FF-FFA PCT OFF OFF OFF IOF NS PF-DQ SIL 10 71 16-37 .432 9-16 .563 6-7 .857 1 4 5 2 4-0 2 8 40 31-60 .517 1-8 .125 19-29 .655 12 39 51 22 14-0 2 8 110 20-51 .392 .3-8 .375 14-18 .778 4 20 24 6 7-0 3 3 131 17-41 .415 9-21 .429 19-20 .950 3 16 19 7 14-0 3 7 47 10-21 .476 6-10 .600 2-3 .667 1 5 6 6 1-0 2 1 1 75 12-27 .444 -2-6 .333 11-</td> <td>IIII F6-F6A PCT 3F6-F6A PCT F7-F1A PCT OFF DEF TOT AST PF-DQ STL 10 BLK 71 16-37 .432 9-16 .563 6-7 .857 1 4 5 2 4-0 2 8 3 40 31-60 .517 1-8 .162 19-29 .655 12 39 51 22 14-0 2 8 3 110 20-51 .392 .3-8 .375 14-18 .778 4 20 24 6 .70 3 3 1 131 17-41 .415 9-21 .429 19-20 .950 3 16 19 7 14-0 3 7 0 47 10-21 .476 .610 .600 2-3 .667 1 5 6 6 1-0 2 1 1 7 8 10 5-0</td> <td>IIII F6-F6A PCT 3F6-F6A PCT F7-F7A PCT OFF DEF 10T AST PF-DQ STL 10 BLK PTS 71 16-37 A32 9-16 5.63 6-7 857 1 4 5 2 4-0 2 8 3 47 40 31-60 .517 1-8 1.25 19-29 .655 12 39 51 22 14-0 1 19 3 82 110 20-51 .392 3-8 .375 14-18 .778 4 20 24 6 7-0 3 3 15 57 131 17-41 .415 9-21 .429 19-20 .950 3 16 19 7 14-0 3 7 0 62 47 10-21 .476 6-10 .900 2-3 .867 1 5 6 6 1-0 2</td> <td>VIII F6-F6A PCT 3F6-F6A PCT FF-FTA PCT OFF DEF TOT AST PF-DQ ST TO BVS AVG 71 16-37 .432 9-16 .563 6-7 .857 1 4 5 2 4-0 2 8 3 47 23.5 40 31-60 .517 1-8 .125 19-29 .655 12 39 51 22 4-0 2 8 3 47 23.5 110 20-51 .392 3-8 .375 14-18 .778 4 20 24 6 7-0 3 3 1 57 19.0 131 17-41 .416 9-21 .429 19-20 .950 3 16 19 7 14-0 3 7 0 62 15-5 47 10-21 .476 6-10 .600 2-3 .667 1 7<!--</td--></td>	71	IIII F6-F6A PCT 3F6-F6A PCT F7-F7A PCT OFF DEF TOT AST 71 16-37 A32 9-16 563 6-7 857 1 4 5 2 40 31-60 .517 1-8 1.25 19-29 .655 12 39 51 22 110 20-51 .392 3-8 .375 14-18 .778 4 20 24 6 131 17-41 .415 9-21 .429 19-20 .950 3 16 19 7 47 10-21 .476 6-10 .900 2-3 .667 1 5 6 6 6 75 12-27 .444 2-6 .333 1-11 1,000 1 7 8 1 3 26 2 2 6 5 5 9 .556 5-8 .625 4 9 13	VIIII F6-F6A PCT 3F6-F6A PCT FF-F7A PCT OFF DEF 107 AS7 PF-DQ 71 16-37 .432 9-16 .563 6-7 .857 1 4 5 2 4-0 40 .31-60 .517 1-8 .125 19-29 .655 12 .39 51 22 14-0 100 .20-51 .392 .3-8 .375 14-18 .778 4 20 .24 6 7-0 131 17-41 .415 .9-21 .429 19-20 .950 3 16 19 .7 14-0 47 10-21 .476 .610 .600 .2-3 .867 1 .5 6 6 1-0 75 12-27 .444 -2-6 .333 11-11 1.000 1 .7 8 10 .50 6 6 6 10 .50 .56	IIII F6-F6A PCT 3F6-F6A PCT FF-F7A PCT OFF DEF TOT AST PF-DQ STL 71 16-37 .432 9-16 .563 6-7 .857 1 4 5 2 4-0 2 40 31-60 .517 1-8 .125 19-29 .655 12 39 51 22 14-0 2 110 20-51 .392 .3-8 .375 14-18 .778 4 20 24 6 -7-0 3 1311 17-41 .415 9-21 .429 19-20 .950 3 16 19 7 14-0 3 47 10-21 .476 6-10 .600 2-3 .667 1 5 6 6 1-0 2 75 12-27 .444 -2-6 .333 11-11 1000 1 7 8 0 2 11-0	IIII F6-F6A PCT 3F6-F6A PCT FF-FFA PCT OFF OFF OFF IOF NS PF-DQ SIL 10 71 16-37 .432 9-16 .563 6-7 .857 1 4 5 2 4-0 2 8 40 31-60 .517 1-8 .125 19-29 .655 12 39 51 22 14-0 2 8 110 20-51 .392 .3-8 .375 14-18 .778 4 20 24 6 7-0 3 3 131 17-41 .415 9-21 .429 19-20 .950 3 16 19 7 14-0 3 7 47 10-21 .476 6-10 .600 2-3 .667 1 5 6 6 1-0 2 1 1 75 12-27 .444 -2-6 .333 11-	IIII F6-F6A PCT 3F6-F6A PCT F7-F1A PCT OFF DEF TOT AST PF-DQ STL 10 BLK 71 16-37 .432 9-16 .563 6-7 .857 1 4 5 2 4-0 2 8 3 40 31-60 .517 1-8 .162 19-29 .655 12 39 51 22 14-0 2 8 3 110 20-51 .392 .3-8 .375 14-18 .778 4 20 24 6 .70 3 3 1 131 17-41 .415 9-21 .429 19-20 .950 3 16 19 7 14-0 3 7 0 47 10-21 .476 .610 .600 2-3 .667 1 5 6 6 1-0 2 1 1 7 8 10 5-0	IIII F6-F6A PCT 3F6-F6A PCT F7-F7A PCT OFF DEF 10T AST PF-DQ STL 10 BLK PTS 71 16-37 A32 9-16 5.63 6-7 857 1 4 5 2 4-0 2 8 3 47 40 31-60 .517 1-8 1.25 19-29 .655 12 39 51 22 14-0 1 19 3 82 110 20-51 .392 3-8 .375 14-18 .778 4 20 24 6 7-0 3 3 15 57 131 17-41 .415 9-21 .429 19-20 .950 3 16 19 7 14-0 3 7 0 62 47 10-21 .476 6-10 .900 2-3 .867 1 5 6 6 1-0 2	VIII F6-F6A PCT 3F6-F6A PCT FF-FTA PCT OFF DEF TOT AST PF-DQ ST TO BVS AVG 71 16-37 .432 9-16 .563 6-7 .857 1 4 5 2 4-0 2 8 3 47 23.5 40 31-60 .517 1-8 .125 19-29 .655 12 39 51 22 4-0 2 8 3 47 23.5 110 20-51 .392 3-8 .375 14-18 .778 4 20 24 6 7-0 3 3 1 57 19.0 131 17-41 .416 9-21 .429 19-20 .950 3 16 19 7 14-0 3 7 0 62 15-5 47 10-21 .476 6-10 .600 2-3 .667 1 7 </td



Overall: 3-W Home: 2-W Road: 1-W

CHICAGO VS. OKLAHOMA CITY 2021-22 SERIES: 2 GAMES, 2-0

DATE	SITE	BULLS	THUNDER	BULLS HI-SCORER	THUNDER HI-SCORER	BULLS HI-REBOUND	THUNDER HI-REBOUND
01/24/22	OKC	111	110	Vučević - 26	Gilgeous-Alexander - 31	Vučević - 15	Bazley/Giddey - 8
02/12/22	CHI	106	101	DeRozan - 38	Dort - 31	Vučević - 15	Giddey - 12
TOTALS	2	217 109 5	211 105 5				

BULLS ALL-TIME VS. THUNDER: 77-76 (.603)

SEASON	HOME W-L	ROAD W-L	NEUTRAL W-L	SEASON	HOME W-L	ROAD NEUTRAL W-L W-L	SEASON	HOME W-L	ROAD NEUTRAL W-L W-L
(Seattle)				1985-86	1-0	0-1	2004-05	0-1	1-0
1967-68	0-3	1-2	2-0	1986-87	1-0	1-0	2005-06	0-1	0-1
1968-69	3-0	1-3		1987-88	1-0	0-1	2006-07	1-0	1-0
1969-70	2-1	2-1	0-1	1988-89	1-0	1-0	2007-08	1-0	1-0
1970-71	2-0	1-2		1989-90	1-0	0-1			
1971-72	1-2	1-1		1990-91	1-0	1-0	(Oklahoma	City)	
1972-73	3-0	2-1		1991-92	1-0	1-0	2008-09	0-1	1-0
1973-74	2-1	2-1		1992-93	1-0	1-0	2009-10	0-1	1-0
1974-75	2-0	2-0		1993-94	1-0	0-1	2010-11	1-0	0-1
1975-76	2-0	0-3		1994-95	0-1	0-1	2011-12	0-0	0-1
1976-77	2-0	0-2		1995-96	1-0	0-1	2012-13	0-1	0-1
1977-78	1-1	1-1		1996-97	1-0	1-0	2013-14	0-1	0-1
1978-79	0-2	0-2		1997-98	1-0	0-1	2014-15	1-0	0-1
1979-80	1-2	1-2		1998-99	0-1	0-0	2015-16	1-0	1-0
1980-81	1-0	0-1		1999-00	0-1	1-0	2016-17	0-1	1-0
1981-82	1-0	0-1		2000-01	0-1	0-1	2017-18	0-1	0-1
1982-83	0-1	0-1		2001-02	0-1	1-0	2018-19	1-0	0-1
1983-84	0-1	0-1		2002-03	0-1	0-1	2019-20	0-1	0-1
1984-85	1-0	1-0		2003-04	0-1	0-1	2020-21	1-0	0-1
				I			2021-22	1-0	1-0

TOTALS

44-30 31-45 2-1

BIGGEST WIN/WORST LOSS:

LAST WIN/LOSS:

Biggest Win (OKC) Biggest Loss (OKC)	DATE 02/01/17 10/28/17	LOCATION Oklahoma City Chicago	SCORE 128-100 69-101	MARGIN 28 32	Last Win: Last Loss:	DATE 02/12/22 01/15/21	LOCATION Chicago Oklahoma City	SCORE 106-101 125-127 (OT)	
Biggest Win (SEA) Worst Loss (SEA)	01/11/69 02/28/70	Chicago Seattle	119-86 104-140	33 36					

2021-2022 SEASON SERIES (2-0) CHICAGO BULLS VS. OKLAHOMA CITY

LULI LU	LL JL	ווטטח	JEILL	J (2 U) Ulliun	uu D	ILLU II	. UILL	11101111	ווט ה	•								
PLAYER	G-GS	MIN	FG-FGA	PCT	3FG-FGA	PCT	FT-FTA	PCT	OFF	DEF	TOT	AST	PF-DQ	STL	TO	BLK	PTS	AVG	HI
DeRozan	1-1	40	12-24	.500	0-1	.000	14-16	.875	1	5	6	5	2-0	1	2	0	38	38.0	38
Vucevic	2-2	75	24-43	.558	4-11	.364	5-5	1.000	10	20	30	4	4-0	3	10	5	57	28.5	31
LaVine	1-1	35	6-19	.316	3-10	.300	8-10	.800	0	7	7	7	0-0	2	3	1	23	23.0	23
Dosunmu	2-2	76	15-22	.682	6-10	.600	0-0		0	13	13	17	9-1	1	6	1	36	18.0	24
White	2-1	68	9-27	.333	5-13	.385	2-2	1.000	3	13	16	12	6-0	1	4	1	25	12.5	16
Brown	2-2	59	4-18	.222	2-9	.222	0-0		3	11	14	2	4-0	1	1	1	10	5.0	10
Green	1-1	25	2-3	.667	0-0		1-2	.500	0	2	2	1	0-0	2	0	1	5	5.0	5
Hill (TOT)	2-0	33	4-8	.500	1-5	.200	1-2	.500	1	3	4	1	3-0	1	0	0	10	5.0	6
Hill (CHI)	2-0	33	4-8	.500	1-5	.200	1-2	.500	1	3	4	1	3-0	1	0	0	10	5.0	6
Jones	1-0	23	1-5	.200	0-1	.000	1-2	.500	1	1	2	1	6-1	1	0	0	3	3.0	3
Cook	2-0	12	2-2	1.000	0-0		1-2	.500	2	4	6	0	2-0	0	0	0	5	2.5	5
McKinnie	1-0	11	1-2	.500	0-0		0-0		0	4	4	0	4-0	0	1	0	2	2.0	2
Thomas	2-0	21	1-5	.200	1-4	.250	0-1	.000	0	3	3	1	1-0	0	1	1	3	1.5	3
Bradley	2-0	3	0-0		0-0		0-0		0	1	1	0	1-0	0	1	1	0	0.0	0
BULLS	2	480	81-178	.455	22-64	.344	33-42	.786	21	87	108	51	42-2	13	32	12	217	108.5	111
THUNDER	2	480	72-180	.400	27-81	.333	40-54	.741	17	70	87	48	30-0	17	19	15		105.5	110

2021-2022 SEASON SERIES (0-2) OKLAHOMA CITY THUNDER VS. CHICAGO

PLAYER	G-GS	MIN	FG-FGA	PCT	3FG-FGA	PCT	FT-FTA	PCT	0FF	DEF	TOT	AST	PF-DQ	STL	TO	BLK	PTS	AVG	HI	
Gilgeous-Alexand	er 1-1	39	9-17	.529	2-5	.400	11-14	.786	0	3	3	10	1-0	3	3	1	31	31.0	31	
Dort	2-2	69	13-32	.406	8-17	.471	13-18	.722	3	6	9	3	7-0	1	1	1	47	23.5	31	
Muscala	1-0	15	5-12	.417	4-11	.364	0-0		1	1	2	0	2-0	0	0	1	14	14.0	14	
Robinson-Earl	1-1	22	4-7	.571	4-6	.667	0-0		0	3	3	3	3-0	2	2	1	12	12.0	12	
Bazley	2-1	56	9-28	.321	2-8	.250	2-2	1.000	1	15	16	6	1-0	2	1	3	22	11.0	17	
Giddey	2-2	64	8-21	.381	1-7	.143	3-4	.750	4	16	20	16	0-0	0	7	0	20	10.0	11	
Okpala (TOT)	1-0	28	4-10	.400	2-5	.400	0-0		1	3	4	0	5-0	0	0	1	10	10.0	10	
Williams	2-0	57	6-15	.400	1-6	.167	5-9	.556	3	8	11	3	1-0	3	- 1	0	18	9.0	12	
Pokusevski	1-0	15	2-5	.400	1-2	.500	2-2	1.000	2	2	4	0	1-0	0	2	3	7	7.0	7	
Roby	1-1	24	3-6	.500	1-3	.333	0-0		2	2	4	1	3-0	3	- 1	3	7	7.0	7	
Mann	2-1	42	5-17	.294	2-7	.286	0-0		0	2	2	1	1-0	0	0	1	12	6.0	8	
Wiggins	2-1	35	4-9	.444	1-5	.200	1-2	.500	0	3	3	- 1	6-0	0	0	0	10	5.0	5	
Jerome	2-0	33	3-9	.333	0-4	.000	3-3	1.000	0	6	6	4	2-0	2	- 1	0	9	4.5	6	
Diakite	1-0	7	1-2	.500	0-0		0-0		1	2	3	0	2-0	1	0	1	2	2.0	2	
Waters	1-0	4	0-0		0-0		0-0		0	1	1	0	0-0	0	0	0	0	0.0	0	
THUNDER	2	480	72-180	.400	27-81	.333	40-54	.741	17	70	87	48	30-0	17	19	15		105.5	110	
RIIIIS	2	48N	81-178	455	22-6A	344	33-42	786	21	87	108	51	42-2	13	32	12	217	108 5	111	

BULLS VS. THUNDER IN OVERTIME:

DATE	LOCATION	SCORE	W-L
10/18/69	Chicago	131-126	W
01/04/74	Seattle	101-103	L
01/12/75 (20T)	Seattle	127-123	W
12/21/76 (20T)	Chicago	103-101	W
02/22/86 (30T)	Chicago	129-125	W
12/02/86	Seattle	115-109	W
02/23/88	Chicago	104-97	W
11/22/91	Seattle	112-109	W
02/09/95	Seattle	118-126	L
03/18/97	Chicago	89-87	W
04/01/03	Chicago	94-101	L
01/10/09	Chicago	98-109	L
01/15/21	Okla. City	125-127	L
TOTALS	12 GAMES		8-5 (.61



Overall: 1-W Home: 1-W Road: 1-L

CHICAGO VS. ORLANDO 2021-22 SERIES: 4 GAMES, 3-1

DATE	SITE	DIII I C	MACIC	BULLS HI-SCORER	MACIC III CCORED	DILLI C III DEDOLIND	MAGIC HI-REBOUND
DAIE	SIIE	BULLS	MAGIC	BULLS HI-SCUREN	MAGIC HI-SCORER	BULLS HI-REBOUND	MAGIC NI REBUUND
11/26/21	ORL	123	88	DeRozan – 23	Carter Jr. – 26	Vučević /Green – 8	Carter Jr. – 10
01/03/22	CHI	102	98	DeRozan – 29	Wagner – 22	Vučević – 17	Carter Jr. – 10
01/23/22	ORL	95	114	DeRozan – 41	Wagner – 23	Vučević – 13	Carter Jr./Okeke – 7
02/01/22	CHI	126	115	DeRozan – 29	Carter Jr. – 24	Vučević – 13	Bamba/Carter Jr. – 8
TOTALS		446	415				
AVERAGE		111.5	103.8				

BULLS ALL-TIME VS. MAGIC: 64-54 (.535)

SEASON	HOME W-L	ROAD W-L	NEUTRAL W-L	SEASON	HOME W-L	ROAD W-L	NEUTRAL W-L
1989-90	3-0	0-2		2005-06	1-1	2-0	" -
1990-91	1-0	1-0		2006-07	0-1	1-1	
1991-92	1-1	2-0		2007-08	0-2	0-2	
1992-93	1-1	2-0		2008-09	1-1	0-2	
1993-94	2-0	0-2		2009-10	1-1	0-1	
1994-95	1-1	0-2		2010-11	1-1	2-0	
1995-96	2-0	1-1		2011-12	0-1	2-0	
1996-97	2-0	1-0		2012-13	2-0	2-0	
1997-98	2-0	1-1		2013-14	1-1	1-0	
1998-99	0-2	0-1		2014-15	1-1	1-1	
1999-00	0-2	0-2		2015-16	1-0	0-2	
2000-01	1-1	0-2		2016-17	2-0	1-1	
2001-02	0-1	0-2		2017-18	2-0	2-0	
2002-03	1-1	0-2		2018-19	1-1	1-0	0-1
2003-04	1-1	2-0		2019-20	0-0	0-1	
2004-05	2-0	1-0		2020-21	0-1	1-1	
				2021-22	2-0	1-1	
				TOTALS	36-23	28-30	0-1

		E LOC	CATION	SCORE	MA	RGIN		LAS1			DA	TE	LOCAT	TON	SC	ORE		
	04/10 04/02	/17 Chi	icago icago	122-75 68-115	4	17 17		Last W Last Lo			02/0	11/22 3/22	Chica Orland	go	126	6-115 -114		
22 CI	neon	I CEDIEC	(2_1) cuicai	en bi	ILLS VS.	NDI I	חחווו										
G-GS	MIN	FG-FGA	PCT	3FG-FGA	PCT	FT-FTA	PCT	OFF	DEF	TOT	AST	PF-DQ	STL	TO	BLK	PTS	AVG	_
4-4	140	45-81	.556	5-8	.625	27-36	.750	7	16	23	14	9-0	5	7	1	122	30.5	
3-3	99	24-50	.480	9-21	.429	17-17	1.000	0	12	12	8	3-0	1	6	0	74	24.7	2
4-1	123	28-52	.538	6-21	.286	6-9	.667	2	11	13	9	6-0	2	6	2	68	17.0	2
																		-
															-			
									-									
			.500		.000													
1-0								0		2								
1-0	2	0-0		0-0		0-0		1	0	1	2	2-0	0	0	0	0	0.0	
2-0	12	0-1	.000	0-1	.000	0-0		1	2	3	1	1-0	0	0	0	0	0.0	
4	960	164-338	.485	44-116	.379	74-100	.740	38	151	189	84	77-2	29	59	15	446	111.5	12
4	960	154-338	.456	43-124	.347	64-82	.780	16	135	151	106	76-0	26	51	19	415	103.8	1
4-4	128	гы-гын 35-57	.614	6-18	.333	14-20	.700	3	32	35	AS 1	8-0	31L	9	BLN	90	22.5	
4-4	129	30-57	.526	4-13	.308	13-15	.867	3	13	16	15	5-0		5	2	77	19.3	- 1
2-2	66	11-29	.379	3-5	.600	6-7	.857		7	8	14	4-0		4		31	15.5	- 1
				2-12														- 1
3-2	90	12-29	.414	7-15	.467	3-4	.750	2	4	6	5	5-0	3	2	1	34	11.3	
	69	9-30	.300	3-13	.231	4-4	1.000	0	6	6	8	5-0	0	4	0	25	8.3	
3-0					.250	6-11	.545	2	6	8	3	7-0	0	4				
3-U 2-0	52	4-13	.308	1-4	.200	U"II	.040	2				7 0	U	4	0	15	7.5	
	52 78	4-13 8-20	.308 .400	1-4 5-13	.385	0-0	.040	1	15	16	8	7-0	4	1	U 5	15 21	7.5 7.0	
2-0							.040											
2-0 3-0	78	8-20	.400	5-13	.385	0-0		1	15	16	8	7-0	4	1 0 1	5	21	7.0	
2-0 3-0 2-0	78 34	8-20 5-9	.400 .556	5-13 3-4	.385 .750	0-0 0-0		1 0	15 4	16 4	8	7-0 3-0	4 0	1	5 0	21 13	7.0 6.5	
2-0 3-0 2-0 1-0	78 34 13	8-20 5-9 2-2	.400 .556 1.000	5-13 3-4 1-1	.385 .750 1.000	0-0 0-0 0-0	-	1 0 0	15 4 0	16 4 0	8 2 1	7-0 3-0 0-0	4 0 0	1 0 1	5 0 0	21 13 5	7.0 6.5 5.0	
2-0 3-0 2-0 1-0 2-0	78 34 13 40	8-20 5-9 2-2 4-9	.400 .556 1.000 .444	5-13 3-4 1-1 2-7	.385 .750 1.000 .286	0-0 0-0 0-0 0-0	-	1 0 0 0	15 4 0 6	16 4 0 6	8 2 1 5	7-0 3-0 0-0 5-0	4 0 0 1	1 0 1 3	5 0 0 0	21 13 5 10	7.0 6.5 5.0 5.0	
2-0 3-0 2-0 1-0 2-0 4-4	78 34 13 40 74	8-20 5-9 2-2 4-9 6-15	.400 .556 1.000 .444 .400	5-13 3-4 1-1 2-7 3-6	.385 .750 1.000 .286	0-0 0-0 0-0 0-0 0-0		1 0 0 0 3	15 4 0 6 21	16 4 0 6 24	8 2 1 5 2	7-0 3-0 0-0 5-0 8-0	4 0 0 1	1 0 1 3 5	5 0 0 0 2	21 13 5 10 15	7.0 6.5 5.0 5.0 3.8	
2-0 3-0 2-0 1-0 2-0 4-4 1-1	78 34 13 40 74 18	8-20 5-9 2-2 4-9 6-15 0-2	.400 .556 1.000 .444 .400	5-13 3-4 1-1 2-7 3-6 0-0	.385 .750 1.000 .286 .500	0-0 0-0 0-0 0-0 0-0 0-0		1 0 0 0 3 0	15 4 0 6 21 3	16 4 0 6 24 3	8 2 1 5 2 5	7-0 3-0 0-0 5-0 8-0 2-0	4 0 0 1 0	1 0 1 3 5 2	5 0 0 0 2	21 13 5 10 15 0	7.0 6.5 5.0 5.0 3.8 0.0	
2-0 3-0 2-0 1-0 2-0 4-4 1-1	78 34 13 40 74 18	8-20 5-9 2-2 4-9 6-15 0-2	.400 .556 1.000 .444 .400 .000 .000	5-13 3-4 1-1 2-7 3-6 0-0	.385 .750 1.000 .286 .500	0-0 0-0 0-0 0-0 0-0 0-0		1 0 0 0 3 0	15 4 0 6 21 3	16 4 0 6 24 3 2	8 2 1 5 2 5	7-0 3-0 0-0 5-0 8-0 2-0	4 0 0 1 0 0 1 2	1 0 1 3 5 2	5 0 0 0 2 0	21 13 5 10 15 0	7.0 6.5 5.0 5.0 3.8 0.0	11
	4-4 3-3 4-1 4-4 2-2 2-2 4-2 4-0 2-1 1-0 1-0 1-0 1-0 1-0 1-0 1-0 2-0 4 4 4 4 4 4 4 4 4 4 4 4 4	44 40 33 99 44 130 22 64 42 114 40 72 21 36 30 37 30 10 8 10 8 10 6 22 9 12 4 950 4 950 44 129 22 66 63 33 39 92	44 4 40 45-81 3-3 99 24-50 4-1 123 28-52 4-4 130 24-82 2-2 64 5-15 2-2 49 5-15 4-2 114 10-19 4-0 72 7-16 2-1 31 4-6 1-0 25 2-5 2-1 36 3-6 3-0 37 3-4 3-0 14 3-4 1-0 8 1-2 1-0 8 1-2 1-0 6 0-0 1-0 2-0 12 0-1 4 950 154-338 4 950 154-338 22 SEASON SERIES 6-63 MIN FG-FGA 4-4 128 30-57 2-4 41 129 30-57 2-2 66 11-29 3-3 3-9 2 13-34	444 140 45-81 5566 33 99 24-50 480 441 123 28-52 538 444 130 24-62 387 2-2 64 5-15 333 2-2 49 5-15 333 2-2 49 5-15 333 2-2 149 5-15 333 2-1 31 4-6 667 1-0 25 2-5 400 2-1 36 3-6 500 3-0 37 3-4 750 3-0 14 3-4 750 3-0 14 3-4 750 3-0 14 3-4 750 3-0 14 3-4 750 3-0 14 3-4 750 3-0 14 3-4 750 3-0 14 3-4 750 3-0 14 3-4 750 3-0 154 3-34 750 3-0 154 3-35 75 3-0 154 3-35 75 3-0 154 3-35 75 3-0 154 3-35 75 3-0 154 3-35 75 3-0 154 3-35 75 3-0 154 3-35 75 3-0 154 3-35 75 3-0 154 3-35 75 3-0 154 3-35 75 3-0 154 3-35 75 3-0 154 3-35 75 3-0 154 3-35 75 3-0 154 3-35 75 3-0 154 3-35 75 3-0 154 3-35 75 3-0 154 3-35 75 3-0 154 3-35 75 3-0 154 3-35 75 3-0 153 3-35 3-35 3-0 153 3-35 3-35	44 140 45-81 5.56 5-8 3-3 99 24-50 480 9-21 4-1 123 28-52 5.38 6-21 4-4 130 24-62 5.387 4-20 2-2 64 5-15 5.333 5-14 2-2 49 5-15 5.333 5-14 2-2 49 5-15 5.35 6-10 4-0 72 7-16 4.38 5-10 2-1 31 4-6 6.667 1-1 1-0 25 2-5 400 0-1 2-1 36 3-6 5.500 0-0 3-0 37 3-4 7.50 2-3 3-0 14 3-4 7.50 0-1 1-0 8 1-2 5.500 0-1 1-0 8 1-2 5.500 0-1 1-0 8 1-2 5.500 0-1 1-0 8 1-2 5.500 0-1 1-0 8 1-2 5.500 0-1 1-0 8 1-2 5.500 0-1 1-0 8 1-2 5.500 0-1 1-0 8 1-2 5.500 0-1 1-0 8 1-2 5.500 0-1 1-0 8 1-2 5.500 0-1 1-0 8 1-2 5.500 0-1 1-0 6 0-0 0-0 0-1 1-0 8 1-2 5.500 0-1 1-0 6 0-0 0-0 0-1 1-0 6 0-0 0-0 0-1 1-0 6 0-0 0-0 0-1 1-0 6 0-0 0-0 0-1 1-0 6 0-0 0-0 0-1 1-0 6 0-0 0-0 0-1 1-0 6 0-0 0-0 0-1 1-0 6 0-0 0-0 0-1 1-0 6 0-0 0-0 0-1 1-0 6 0-0 0-0 0-1 1-0 6 0-0 0-0 0-1 1-0 6 0-0 0-0 0-1 1-0 6 0-0 0-0 0-1 1-0 6 0-0 0-0 0-1 1-0	44 40 45-81 .556 5-8 .625 33 99 24-50 .480 -921 .428 4-1 123 28-52 .538 6-21 .286 4-4 130 24-62 .387 -4-20 .200 2-2 64 5-15 .333 5-14 .357 2-2 49 5-15 .333 5-10 .800 4-0 72 7-16 .438 5-10 .500 2-1 31 4-6 .667 1-1 1000 2-1 36 3-6 .500 0-0 3-0 37 3-4 .750 0-0 3-0 14 3-4 .750 0-0 3-0 14 3-4 .750 0-0 1-0 8 1-2 .500 0-1 .000 1-0 8 1-2 .500 0-1 .000	44 440 45-81 .556 5-8 .625 27-36 3-3 99 24-50 .480 -9-21 .429 17-17 4-1 123 29-52 .588 6-92 .288 6-94 4-1 123 29-52 .588 6-21 .288 6-94 4-4 130 24-62 .387 -4-20 .200 .813 4-2 24 5-15 .333 .1-4 .357 .1-2 2-2 49 5-15 .333 .1-5 .200 .5-5 4-0 72 7-16 .438 5-10 .500 1-2 2-1 31 4-6 .667 1-1 .000 .0-0 2-1 36 3-6 .500 0-0	44 40 45-81 .556 5-8 .625 27-36 .750 33 39 24-50 .480 9-21 .429 17-17 1000 4-1 123 28-52 .538 6-21 .286 .69 .667 4-1 123 28-52 .538 6-21 .286 .69 .667 4-4 130 24-62 .387 4-20 200 .813 .615 2-2 49 .515 .333 .514 .357 .12 .500 2-2 49 .515 .333 .15 .200 .57 .714 4-0 72 .716 .438 .510 .500 .52 .500 2-1 31 .46 .667 .11 .000 .00 .20 .20 .57 .20 .500 .21 .36 .36 .500 .00 .20 .00 .	44 40 45-81 .556 5-9 .625 27-36 .750 7 3-3 99 24-50 .480 9-21 .429 .77-77 .1000 0 4-1 123 29-52 .538 6-21 .286 .69 .867 2 4-4 130 24-62 .387 4-20 .200 .813 .615 .8 2-2 64 5-15 .333 .514 .357 .12 .500 .1 2-2 49 .515 .333 .15 .200 .5-7 .714 .4 4-2 114 10-19 .526 .6-10 .600 .5-7 .714 .4 4-2 114 10-19 .526 .6-10 .600 .5-7 .714 .4 4-2 114 10-19 .525 .600 .00 .72 .500 .3 2-1 31 .46 .687 1-1 .1	44 440 45-81 .556 5-8 .625 27-36 .750 7 16 33 99 24-50 .480 9-21 .429 17-17 1000 0 12 4-1 123 28-52 .538 6-21 .286 6-9 .667 2 11 4-4 130 24-62 .387 4-20 200 8-13 .615 8 43 2-2 64 5-15 .333 5-14 .357 1-2 .500 1 10 2-2 49 5-15 .333 1-5 .200 5-7 .714 4 11 4-0 72 7-16 .438 5-10 .500 5-5 .100 1 8 4-10 72 7-16 .438 5-10 .500 1-2 .500 3 14 4-1 14 10-19 .526 .610 .500 -1-2 .500 3<	44 440 45-81 556 5-8 625 27-36 .750 7 16 23 33 99 24-50 .480 9-21 .429 17-17 1000 0 12 12 4-1 123 .28-52 .538 6-21 .286 6-9 .667 2 11 13 4-4 130 .24-62 .387 4-20 200 .813 .615 8 43 51 2-2 .64 5-15 .333 5-14 .357 1-2 .500 1 10 11 15 4-2 14 10-19 .526 6-10 .600 5-5 .1000 1 8 9 4-0 72 7-16 .438 5-10 .500 1-2 .500 3 14 17 2-1 .31 .46 .667 1-1 1000 0-0 4 3 7 <t< td=""><td>44 440 45-81 .556 5-8 .625 27-36 .750 7 16 23 14 3-3 99 24-50 .480 9-21 .429 17-17 1000 0 12 12 8 4-1 123 .28-52 .538 6-21 .286 .69 .687 2 11 13 .44 130 24-62 .387 .420 .200 .813 .615 8 .43 .51 .9 .22 .64 .515 .333 .51-4 .357 .12 .500 1 10 11 13 .22 .49 .515 .333 .51-5 .200 .57 .714 .4 .11 .15 .00 .27 .716 .438 .510 .500 .57 .714 .4 .11 .15 .00 .20 .3 .14 .17 .8 .9 .12 .40 .72 .716 .438 .510</td><td>44 40 45-81 .556 5-8 .625 27-36 .750 7 16 23 14 9-0 33 99 24-50 .480 9-21 .429 17-17 1000 0 12 12 8 3-0 4-1 123 .28-52 .538 6-21 .286 6-9 .867 2 11 13 9 6-0 4-4 130 .24-62 .387 4-20 200 8-13 .615 8 43 51 9 16-1 2-2 64 5-15 .333 5-14 .357 1-2 .500 1 10 11 13 4-0 2-2 49 .5-15 .333 5-14 .357 1-2 .500 1 10 11 13 4-0 4-0 72 7-16 .438 5-10 .500 1-2 .500 3 14 17 8 6-0</td><td>44 40 45-81 5566 5-8 .625 27-36 .750 7 16 23 14 9-0 5 3-3 99 24-50 .480 9-21 .429 17-17 1000 0 12 12 8 3-0 1 4-1 123 28-52 .538 6-21 .2286 6-9 .667 2 11 13 9 6-0 2 4-4 130 24-62 .387 4-20 200 8-13 .615 8 43 51 9 16-1 2 2-2 64 5-15 .333 5-14 .357 1-2 .500 1 10 11 13 4-0 8 2 2-2 49 5-15 .333 1-5 .200 5-7 .714 4 11 15 0 3-0 3 14 17 8 6-0 2 2 2-1 31 4 <td< td=""><td>44 44 00 45-81 5566 5-8 6.25 27-36 750 7 16 23 14 9-0 5 7 3 3 99 24-50 480 9-21 429 17-17 1000 0 12 12 8 3-0 1 6 4 14 123 28-52 538 6-21 2.286 6-9 .667 2 11 13 9 6-0 2 6 4 14 130 24-62 387 4-20 200 8+3 61 .615 8 43 51 9 16-1 2 10 22 6 4 5-15 333 5-14 357 1-2 500 1 10 11 13 4-0 8 5 22 49 5-15 333 1-5 200 5-7 7.14 4 11 15 0 3-0 3-0 3 5 4 21 11 11 11 15 0 3-0 3-0 3 5 14 21 11 11 11 15 0 3-0 3-0 3 5 14 21 11 11 11 11 11 11 11 11 11 11 11 11</td><td>44 40 45-81 5566 5-8 6.25 27.36 750 7 16 23 14 9-0 5 7 1 33 39 24-50 480 9-21 429 17-17 1000 0 12 12 8 3-0 1 6 0 4 12 2 2 2 2 2 6 5 6 5 6 6 7 1 1 1 1 1 3 3 6 0 2 2 4 4 130 24-62 387 4-20 200 8+3 6.65 2 11 13 3 6-0 2 10 6 2 2 4 4 130 24-62 387 4-20 200 8+3 6.65 8 43 5 9 16-1 2 10 6 2 2 4 4 130 24-62 333 5-14 357 1-2 500 1 10 11 13 3 4-0 8 5 0 2 2 4 9 5 5 5 333 5-14 357 1-2 500 1 10 11 13 3 4-0 8 5 0 2 2 4 9 5 5 6 6-10 600 5-7 7.14 4 11 15 0 3-0 3 5 1 7 1 4 4 11 10 19 526 6-10 600 5-5 1,000 1 8 9 12 8-0 1 7 1 4 4 1 10 19 526 6-10 600 5-5 1,000 1 8 9 12 8-0 1 7 1 4 4 1 1 1 1 1 1 1</td><td>44 44 40 45-81 5566 5-8 6.25 27.36 75.0 7 16 23 14 9-0 5 7 1 122 3-3 99 24-50 480 9-21 429 17-17 1000 0 12 12 8 3-0 1 6 0 74 41 123 29-52 5.387 4-20 200 8-13 615 8 43 51 9 16-1 2 10 6 60 2 6 64 64 41 10 10 10 10 10 10 1</td><td>44 40 45-81 556 5-8 625 27-36 750 7 16 23 14 9-0 5 7 1 122 30.5 3-3 99 24-50 480 9-21 429 17-17 1000 0 12 12 8 3-0 1 6 0 74 24.7 4-1 123 28-52 538 6-21 286 6-9 867 2 11 13 9 60 2 6 2 68 15.0 4-4 130 24-62 387 4-20 200 8-13 .615 8 43 51 9 16-1 2 10 6 60 15.0 4-4 130 24-62 387 4-20 200 8-13 .615 8 43 51 9 16-1 2 10 6 60 15.0 2-2 64 5-15 333 5-14 357 1-2 500 1 10 11 13 4-0 8 5 0 16 80 2-2 49 5-15 333 1-5 200 5-7 7.14 4 11 15 0 3-0 3 5 1 16 80 2-2 49 5-15 333 1-5 200 5-7 7.14 4 11 15 0 3-0 3 5 1 16 80 2-2 49 5-15 333 1-5 200 5-7 7.14 4 11 15 0 3-0 3 5 1 1 16 80 2-2 49 5-15 333 1-5 200 5-7 7.14 4 11 15 0 3-0 3 5 1 1 1 1 1 2-2 49 5-15 333 1-5 200 5-7 7.14 4 11 15 0 3-0 3 5 1 1 1 1 1 1 1 1 1</td></td<></td></t<>	44 440 45-81 .556 5-8 .625 27-36 .750 7 16 23 14 3-3 99 24-50 .480 9-21 .429 17-17 1000 0 12 12 8 4-1 123 .28-52 .538 6-21 .286 .69 .687 2 11 13 .44 130 24-62 .387 .420 .200 .813 .615 8 .43 .51 .9 .22 .64 .515 .333 .51-4 .357 .12 .500 1 10 11 13 .22 .49 .515 .333 .51-5 .200 .57 .714 .4 .11 .15 .00 .27 .716 .438 .510 .500 .57 .714 .4 .11 .15 .00 .20 .3 .14 .17 .8 .9 .12 .40 .72 .716 .438 .510	44 40 45-81 .556 5-8 .625 27-36 .750 7 16 23 14 9-0 33 99 24-50 .480 9-21 .429 17-17 1000 0 12 12 8 3-0 4-1 123 .28-52 .538 6-21 .286 6-9 .867 2 11 13 9 6-0 4-4 130 .24-62 .387 4-20 200 8-13 .615 8 43 51 9 16-1 2-2 64 5-15 .333 5-14 .357 1-2 .500 1 10 11 13 4-0 2-2 49 .5-15 .333 5-14 .357 1-2 .500 1 10 11 13 4-0 4-0 72 7-16 .438 5-10 .500 1-2 .500 3 14 17 8 6-0	44 40 45-81 5566 5-8 .625 27-36 .750 7 16 23 14 9-0 5 3-3 99 24-50 .480 9-21 .429 17-17 1000 0 12 12 8 3-0 1 4-1 123 28-52 .538 6-21 .2286 6-9 .667 2 11 13 9 6-0 2 4-4 130 24-62 .387 4-20 200 8-13 .615 8 43 51 9 16-1 2 2-2 64 5-15 .333 5-14 .357 1-2 .500 1 10 11 13 4-0 8 2 2-2 49 5-15 .333 1-5 .200 5-7 .714 4 11 15 0 3-0 3 14 17 8 6-0 2 2 2-1 31 4 <td< td=""><td>44 44 00 45-81 5566 5-8 6.25 27-36 750 7 16 23 14 9-0 5 7 3 3 99 24-50 480 9-21 429 17-17 1000 0 12 12 8 3-0 1 6 4 14 123 28-52 538 6-21 2.286 6-9 .667 2 11 13 9 6-0 2 6 4 14 130 24-62 387 4-20 200 8+3 61 .615 8 43 51 9 16-1 2 10 22 6 4 5-15 333 5-14 357 1-2 500 1 10 11 13 4-0 8 5 22 49 5-15 333 1-5 200 5-7 7.14 4 11 15 0 3-0 3-0 3 5 4 21 11 11 11 15 0 3-0 3-0 3 5 14 21 11 11 11 15 0 3-0 3-0 3 5 14 21 11 11 11 11 11 11 11 11 11 11 11 11</td><td>44 40 45-81 5566 5-8 6.25 27.36 750 7 16 23 14 9-0 5 7 1 33 39 24-50 480 9-21 429 17-17 1000 0 12 12 8 3-0 1 6 0 4 12 2 2 2 2 2 6 5 6 5 6 6 7 1 1 1 1 1 3 3 6 0 2 2 4 4 130 24-62 387 4-20 200 8+3 6.65 2 11 13 3 6-0 2 10 6 2 2 4 4 130 24-62 387 4-20 200 8+3 6.65 8 43 5 9 16-1 2 10 6 2 2 4 4 130 24-62 333 5-14 357 1-2 500 1 10 11 13 3 4-0 8 5 0 2 2 4 9 5 5 5 333 5-14 357 1-2 500 1 10 11 13 3 4-0 8 5 0 2 2 4 9 5 5 6 6-10 600 5-7 7.14 4 11 15 0 3-0 3 5 1 7 1 4 4 11 10 19 526 6-10 600 5-5 1,000 1 8 9 12 8-0 1 7 1 4 4 1 10 19 526 6-10 600 5-5 1,000 1 8 9 12 8-0 1 7 1 4 4 1 1 1 1 1 1 1</td><td>44 44 40 45-81 5566 5-8 6.25 27.36 75.0 7 16 23 14 9-0 5 7 1 122 3-3 99 24-50 480 9-21 429 17-17 1000 0 12 12 8 3-0 1 6 0 74 41 123 29-52 5.387 4-20 200 8-13 615 8 43 51 9 16-1 2 10 6 60 2 6 64 64 41 10 10 10 10 10 10 1</td><td>44 40 45-81 556 5-8 625 27-36 750 7 16 23 14 9-0 5 7 1 122 30.5 3-3 99 24-50 480 9-21 429 17-17 1000 0 12 12 8 3-0 1 6 0 74 24.7 4-1 123 28-52 538 6-21 286 6-9 867 2 11 13 9 60 2 6 2 68 15.0 4-4 130 24-62 387 4-20 200 8-13 .615 8 43 51 9 16-1 2 10 6 60 15.0 4-4 130 24-62 387 4-20 200 8-13 .615 8 43 51 9 16-1 2 10 6 60 15.0 2-2 64 5-15 333 5-14 357 1-2 500 1 10 11 13 4-0 8 5 0 16 80 2-2 49 5-15 333 1-5 200 5-7 7.14 4 11 15 0 3-0 3 5 1 16 80 2-2 49 5-15 333 1-5 200 5-7 7.14 4 11 15 0 3-0 3 5 1 16 80 2-2 49 5-15 333 1-5 200 5-7 7.14 4 11 15 0 3-0 3 5 1 1 16 80 2-2 49 5-15 333 1-5 200 5-7 7.14 4 11 15 0 3-0 3 5 1 1 1 1 1 2-2 49 5-15 333 1-5 200 5-7 7.14 4 11 15 0 3-0 3 5 1 1 1 1 1 1 1 1 1</td></td<>	44 44 00 45-81 5566 5-8 6.25 27-36 750 7 16 23 14 9-0 5 7 3 3 99 24-50 480 9-21 429 17-17 1000 0 12 12 8 3-0 1 6 4 14 123 28-52 538 6-21 2.286 6-9 .667 2 11 13 9 6-0 2 6 4 14 130 24-62 387 4-20 200 8+3 61 .615 8 43 51 9 16-1 2 10 22 6 4 5-15 333 5-14 357 1-2 500 1 10 11 13 4-0 8 5 22 49 5-15 333 1-5 200 5-7 7.14 4 11 15 0 3-0 3-0 3 5 4 21 11 11 11 15 0 3-0 3-0 3 5 14 21 11 11 11 15 0 3-0 3-0 3 5 14 21 11 11 11 11 11 11 11 11 11 11 11 11	44 40 45-81 5566 5-8 6.25 27.36 750 7 16 23 14 9-0 5 7 1 33 39 24-50 480 9-21 429 17-17 1000 0 12 12 8 3-0 1 6 0 4 12 2 2 2 2 2 6 5 6 5 6 6 7 1 1 1 1 1 3 3 6 0 2 2 4 4 130 24-62 387 4-20 200 8+3 6.65 2 11 13 3 6-0 2 10 6 2 2 4 4 130 24-62 387 4-20 200 8+3 6.65 8 43 5 9 16-1 2 10 6 2 2 4 4 130 24-62 333 5-14 357 1-2 500 1 10 11 13 3 4-0 8 5 0 2 2 4 9 5 5 5 333 5-14 357 1-2 500 1 10 11 13 3 4-0 8 5 0 2 2 4 9 5 5 6 6-10 600 5-7 7.14 4 11 15 0 3-0 3 5 1 7 1 4 4 11 10 19 526 6-10 600 5-5 1,000 1 8 9 12 8-0 1 7 1 4 4 1 10 19 526 6-10 600 5-5 1,000 1 8 9 12 8-0 1 7 1 4 4 1 1 1 1 1 1 1	44 44 40 45-81 5566 5-8 6.25 27.36 75.0 7 16 23 14 9-0 5 7 1 122 3-3 99 24-50 480 9-21 429 17-17 1000 0 12 12 8 3-0 1 6 0 74 41 123 29-52 5.387 4-20 200 8-13 615 8 43 51 9 16-1 2 10 6 60 2 6 64 64 41 10 10 10 10 10 10 1	44 40 45-81 556 5-8 625 27-36 750 7 16 23 14 9-0 5 7 1 122 30.5 3-3 99 24-50 480 9-21 429 17-17 1000 0 12 12 8 3-0 1 6 0 74 24.7 4-1 123 28-52 538 6-21 286 6-9 867 2 11 13 9 60 2 6 2 68 15.0 4-4 130 24-62 387 4-20 200 8-13 .615 8 43 51 9 16-1 2 10 6 60 15.0 4-4 130 24-62 387 4-20 200 8-13 .615 8 43 51 9 16-1 2 10 6 60 15.0 2-2 64 5-15 333 5-14 357 1-2 500 1 10 11 13 4-0 8 5 0 16 80 2-2 49 5-15 333 1-5 200 5-7 7.14 4 11 15 0 3-0 3 5 1 16 80 2-2 49 5-15 333 1-5 200 5-7 7.14 4 11 15 0 3-0 3 5 1 16 80 2-2 49 5-15 333 1-5 200 5-7 7.14 4 11 15 0 3-0 3 5 1 1 16 80 2-2 49 5-15 333 1-5 200 5-7 7.14 4 11 15 0 3-0 3 5 1 1 1 1 1 2-2 49 5-15 333 1-5 200 5-7 7.14 4 11 15 0 3-0 3 5 1 1 1 1 1 1 1 1 1



Overall: 11-L Home: 5-L Road: 8-L

CHICAGO VS. PHILADELPHIA 2021-22 SERIES: 4 GAMES, 0-4

DATE	SITE	BULLS	SIXERS	BULLS HI-SCORER	SIXERS HI-SCORER	BULLS HI-REBOUND	SIXERS HI-REBOUND
11/03/21	Phi	98	103	DeRozan – 37	Curry – 22	DeRozan/Vučević– 10	Embiid - 9
11/06/21	CHI	105	114	LaVine – 32	Embiid – 30	Vučević – 11	Embiid – 16
02/06/22		108	119	DeRozan – 45	Embiid – 40	DeRozan – 9	Embiid – 10
03/07/22	PHI	106	121	LaVine – 24	Embiid – 40 Embiid – 43	DeRozan – 11	Embiid – 14
TOTALS	4	417 10/1 3	457 114.3				

BULLS ALL-TIME VS. 76ERS: 106-131 (.447)

SEASON	HOME W-L	ROAD W-L	NEUTRAL W-L	SEASON	HOME W-L	ROAD W-L	NEUTRAL W-L	SEASON	HOME W-L	ROAD W-L	NEUTRAL W-L
1966-67	0-3	0-3	1-2	1985-86	1-2	0-3		2004-05	1-1	1-0	
1967-68	0-4	1-1	0-1	1986-87	3-0	0-3		2005-06	1-1	1-1	
1968-69	1-2	0-3		1987-88	2-1	2-1		2006-07	1-0	1-1	
1969-70	3-0	0-2	0-1	1988-89	1-1	0-2		2007-08	0-2	1-1	
1970-71	3-0	0-2		1989-90	2-0	0-2		2008-09	1-1	1-1	
1971-72	1-1	3-0	1.0	1990-91	0-2	1-1		2009-10	2-0	1-1	
1972-73	2-0	1-0	1-0	1991-92	2-0	1-1		2010-11	1-0	0-2	
1973-74	2-0	1-1		1992-93	1-1	1-1		2011-12	1-0	1-1	
1974-75	2-0	0-2		1993-94	2-0	1-1		2012-13	1-0	2-0	
1975-76	0-2	0-2		1994-95	2-0	2-0		2013-14	2-0	1-1	
1976-77	1-1	1-1		1995-96	2-0	2-0		2014-15	1-0	2-0	
1977-78	2-0	1-1		1996-97	2-0	2-0		2015-16	2-0	2-0	
1978-79	1-1	0-2		1997-98	1-0	1-1		2016-17	1-1	2-0	
1979-80	1-0	0-1		1998-99	1-1	0-1		2017-18	1-1	0-1	
1980-81	1-2	1-2		1999-00	0-2	0-2		2018-19	1-1	0-2	
1981-82	1-2	0-3		2000-01	0-2	1-1		2019-20	0-0	0-2	
1982-83	1-2	0-3		2001-02	0-2	1-0		2020-21	0-1	0-2	
1983-84	1-1	1-2		2002-03	1-1	0-2		2021-22	0-2	0-2	
1984-85	0-3	0-2		2003-04	0-2	0-2		TOTALS	63-53	41-74	2-4

BIGGEST	WIN,								LASI	T WIN	/LUS								
Biggest Win: Worst Loss:		DAT 12/21/ 11/11/8	10 Ch	ATION icago icago	SCORE 121-76 80-121		rgin 15 41		Last W Last Lo				TE 06/19 07/22	LOCAT Chica Philad	go	108	ORE 3-107 3-121		
2021-202	?2 SL	ASON	SERIES	(0-4) CHICA	GO B	ULLS VS	. PHIL	ADEL	PHIA									
PLAYER DeRozan AdVine White White Vucevic Ball hompson (TOT) hompson (CHU) hompson (CHU) hompson (CHU) hompson (HII) hompson (HIII) hompson (HIII) HIII (HIIII) HIII (HIII) HIII (HIII) HIII (HIII) HI	G-GS 4-4 3-3 1-0 3-3 2-2 1-1 3-0 2-0 4-4 4-2 1-0 1-0 1-0 4 4	MIN 152 113 34 107 71 40 29 55 64 110 95 22 22 34 28 42 3 960 960	F6-F6A 44-84 31-69 7-16 15-41 8-20 10-14 6-8 8-12 6-13 10-24 10-28 1-3 1-3 2-10 3-7 2-6 0-1 153-342 167-326	7524 .449 .438 .366 .400 .714 .750 .667 .462 .417 .357 .333 .200 .429 .333 .000	3F6-F6A 1-6 8-23 3-9 3-16 5-11 0-0 0-2 0-5 2-5 2-8 1-2 1-7 2-5 0-0 0-1	.000 .500 .000 .000 .000 .400 .250 .500 .500 .143 .400 .000	F1-F1A 41-47 13-20 2-2 5-6 0-0 1-4 1-2 8-8 3-4 1-2 2-3 2-2 2-2 0-0 0-0 0-0 74-95	## PCT	OFF 7 3 1 6 2 5 5 2 6 6 2 111 0 0 6 6 0 47 23	27 23 3 22 8 11 7 5 4 7 5 2 2 6 6 5 7 1	707 34 26 4 28 10 16 9 11 6 18 5 3 3 6 5 13 1 179 152	20 9 2 13 10 0 0 0 10 3 12 0 0 1 0 2 0 0 82 104	PF-DQ 6-0 10-0 11-0 8-0 5-0 5-0 5-0 7-0 7-0 9-0 1-0 6-0 1-0 7-0 7-0 7-0 9-0	571. 4 1 0 0 4 0 0 4 3 7 3 0 0 0 0 26 25	70 9 14 0 4 7 1 1 2 2 1 5 0 0 0 0 0 0 0 0 0 0 0 0 0 0 0 0 0 0	BLK 0 0 0 1 1 0 0 0 6 0 0 2 0 0 1 1 1 0 0 0 2 0 0 1 1 1 1 0 0 0 1 1 1 1	PTS 1300 833 19 388 21 21 13 244 15 28 24 5 5 4 0 417 457	AVG 27.7 19.0 12.7 10.5 10.5 13.0 8.0 5.0 5.0 4.0 1.0 104.3 114.3	100
2021-202			SERIES					RS VS	. CHI	CAGO									
PLAYER EMBIId farden (TOT) farden (PHI) farden (PHI) farden (PHI) farden (PHI) farden (PHI) faren faren finybulle finybulle finger (TOT) faren forden (TOT) forden (PHI) faren forden (TOT) forden (PHI) faren forden (TOT) forden (PHI) forden (PHI) forden (PHI) forden (PHI) forden (TOT) forden	6-65 4-4 4-4 1-1 2-2 3-3 3-1 4-4 4-0 2-1 3-1 1-0 2-1 3-1 1-0 1-0 1-0 1-0 1-0 1-0 1-0 1	MIN 136 145 38 76 106 75 155 103 66 69 22 37 38 10 23 44 5 5 21 0 0 0 960 960	F6-F6A 46-87 20-80 5-15 14-25 19-40 17-30 16-35 7-9 8-16 6-8 6-13 4-6 6-8 0-1 5-6 2-9 1-2 2-6 0-0 167-326 153-342	.529 .333 .333 .333 .333 .356 .560 .475 .567 .597 .457 .778 .500 .462 .667 .750 .000 .833 .222 .500 .333 	3FG-FGA 8-17 10-25 1-5 0-4 4-12 9-16 5-10 12-25 3-4 2-6 1-2 3-4 0-0 0-0 0-0 0-0 0-0 2-5 0-0 49-108 28-100		F7-F7A 31-43 19-21 5-6 3-6 3-6 3-3 2-2 8-10 9-10 3-4 5-5 0-0 0-0 3-3 2-2 0-0 74-95 83-100	PCT .721 .905 .833 .500 1.000 1.000 .800 .900 .750 1.000 1.000 .750	0FF 6 3 1 4 0 0 0 1 1 1 1 6 0 0 5 2 2 4 3 0 0 0 0 0 0 0 0 0 0 0 0 0 0 0 0 0 0	9 9 4 10 3 3 3 10 1 1 2 0 0 129 132	49 30 8 11 9 12 9 10 5 15 15 1 2 0 0 152 179	## AST 15 49 14 8 8 8 4 4 24 9 1 8 8 2 2 3 3 2 2 1 7 7 0 0 11 0 0 0 104 82	PF-D0 10-0 7-0 3-0 6-0 2-0 4-0 5-0 14-0 7-0 5-0 3-0 3-0 3-0 3-0 1-0 1-0 1-0 1-0 1-0 1-0	37. 3 3 0 0 1 1 3 1 5 2 3 3 3 0 0 1 1 1 1 1 0 0 0 0 0 0 0 0 0 0	16 9 3 2 6 5 2 3 1 2 0 0 0 0 0 0 0 0 4 9 46	BLK 7 2 0 1 1 0 0 1 1 1 1 2 2 2 4 4 1 1 1 0 0 0 0 0 1 1 1 3 1 3 1 3 1 3 1 3	PTS 131 69 16 31 45 57 53 20 23 13 11 15 2 10 7 2 6 0 0 457 417	328 17.3 16.0 15.5 15.0 15.0 14.3 13.3 10.0 7.7 6.5 5.5 5.0 2.0 2.0 0.0 0.0 114.3 104.3	1: 10
BULLS VS DATE 12/28/77 11/17/79 12/12/81 01/17/86 04/10/87 01/27/88 04/07/91	LOCA Phila Chica Phila Chica Phila	tion delphia igo delphia igo delphia delphia	SCORE 125-129 106-103 114-117 118-120 96-98 119-109 111-114	W-I W L L L W			02/1 12/0	1/16	Philac Chica Philac Philac	lelphia lelphia lelphia	88- 111-1 95- 103 104 115-	19 103 -106 -95	L L L W W	(.308)					



Overall: 5-L Home: 3-L Road: 2-L

CHICAGO VS. PHOENIX 2021-22 SERIES: 2 GAMES, 0-2

DATE	SITE	BULLS	SUNS	BULLS HI-SCORER	SUNS HI-SCORER	BULLS HI-REBOUND	SUNS HI-REBOUND
02/07/22	CHI	124	127	DeRozan - 38	Booker - 38	Vučević - 12	Crowder - 10
03/18/22	PHX	102	129	DeRozan - 19	Booker - 28	Green/Vučević - 7	Ayton - 12
TOTALS Average	2	226 113.0	256 128.0				

BULLS ALL-TIME VS. SUNS: 71-73 (.493)

				1							
SEASON	HOME W-L	ROAD W-L	NEUTRAL W-L	SEASON	HOME W-L	ROAD W-L	NEUTRAL W-L	SEASON	HOME W-L	ROAD W-L	NEUTRAL W-L
1968-69	2-0	1-2	1-0	1990-91	1-0	0-1		2012-13	0-1	1-0	
1969-70	3-0	2-1	0-1	1991-92	1-0	0-1		2013-14	1-0	1-0	
1970-71	2-1	1-2		1992-93	0-1	1-0		2014-15	1-0	0-1	
1971-72	2-1	3-0		1993-94	1-0	0-1		2015-16	0-1	1-0	
1972-73	2-1	2-1		1994-95	1-0	0-1		2016-17	1-0	0-1	
1973-74	2-1	2-1		1995-96	1-0	0-1		2017-18	0-1	0-1	
1974-75	1-1	1-1		1996-97	1-0	1-0		2018-19	1-0	1-0	
1975-76	2-1	0-2		1997-98	1-0	0-1		2019-20	0-1		
1976-77	1-1	1-1		1998-99	0-0	0-0		2020-21	0-1	0-1	
1977-78	2-0	0-2		1999-00	0-1	0-1		2021-22	0-1	0-1	
1978-79	1-1	0-2		2000-01	0-1	0-1		TOTALS	44-28	26-44	1-1
1979-80	1-2	0-3		2001-02	1-0	0-1		IOIALO	44 LU	20 44	•••
1980-81	0-1	0-1		2002-03	1-0	0-1					
1981-82	0-1	0-1		2003-04	1-0	0-1					
1982-83	0-1	0-1		2004-05	0-1	0-1					
1983-84	1-0	0-1		2005-06	0-1	0-1					
1984-85	1-0	0-1		2006-07	0-1	1-0					
1985-86	1-0	0-1		2007-08	0-1	0-1					
1986-87	1-0	0-1		2008-09	1-0	1-0					
1987-88	1-0	1-0		2009-10	0-1	1-0					
1988-89	0-1	1-0		2010-11	1-0	1-0					
1989-90	1-0	1-1		2011-12	1-0	N-N					

BIGGEST		DAT		CATION	SCORE	МЛ	RGIN		LAST		,	DA:	TF	LOCAT	IUN	SC.	ORE		
Biggest Win Worst Loss		02/19 03/18	9/74 CI	nicago noenix	130-96 102-129	3	34 27		Last Wi Last Lo			03/1 03/3	8/19	Phoer Phoer	nix	116	-101 -121		
<u> 2021-202</u>																			
PLAYER	G-GS	MIN	FG-FGA	PCT	3FG-FGA	PCT	FT-FTA	PCT	OFF	DEF	TOT	AST	PF-DQ		TO	BLK	PTS	AVG	h
DeRozan eVine	2-2	69	22-41	.537	0-2	.000	13-16	.813	2	4	6	6	6-0	2	5	0	57	28.5	3
LaVine Vuonvin	2-2 2-2	67 60	10-27 14-31	.370 .452	4-8 0-5	.500 .000	20-22 1-2	.909 .500	1 7	7 12	8 19	17 1	2-0 3-0	0 4	4	0	44 29	22.0 14.5	3
Vucevic White	2-2	51	8-18	.444	u-a 4-11	.364	7-7	1.000	0	3	3	2	5-0 5-0	0	1	0	27	13.5	1
Wille Thompson (TOT)		15	0-10 4-7	.571	0-0	.004	3-4	.750	4	1	5	1	1-0	1	1	0	11	11.0	
Thompson (CHI)	1-0	15	4-7	.571	0-0		3-4	.750	4	i	5	i	1-0	i	i	0	11	11.0	
Caruso	1-0	25	3-7	.429	2-4	.500	0-0	./00	1	2	3	3	3-0	i	i	Ö	8	8.0	
Hill (TOT)	1-0	2	3-3	1.000	2-2	1.000	0-0		Ö	2	2	Ö	0-0	Ö	Ö	Ö	8	8.0	
Hill (CHI)	1-0	2	3-3	1.000	2-2	1.000	0-0		Õ	2	2	Õ	0-0	Õ	Ö	Ö	8	8.0	
Thomas	2-0	16	4-5	.800	3-4	.750	2-2	1.000	Ō	2	2	2	1-0	1	Ō	Ō	13	6.5	
Green	2-2	45	3-8	.375	1-4	.250	3-4	.750	7	8	15	3	5-0	1	0	1	10	5.0	
Bradley	2-0	18	2-4	.500	0-0		3-3	1.000	0	2	2	1	1-0	1	0	1	7	3.5	
Dosunmu	2-2	62	3-16	.188	0-7	.000	0-0		1	3	4	1	6-0	1	1	0	6	3.0	
Jones	1-0	19	1-4	.250	0-3	.000	0-0		1	3	4	1	1-0	0	2	0	2	2.0	
Brown	2-0	28	1-4	.250	1-3	.333	0-0		0	3	3	0	2-0	1	2	0	3	1.5	
McKinnie	1-0	2	0-0		0-0		1-2	.500	0	1	1	0	0-0	0	0	0	1	1.0	
Cook	1-0	1	0-0		0-0		0-0		0	0	0	0	0-0	0	0	0	0	0.0	١
BULLS Suns	2	480 480	78-175 96-174	.446 .552	17-53 23-57	.321 .404	53-62 41-45	.855 .911	24 20	53 73	77 93	38 54	36-0 43-1	13 10	20 24	2 9	226 256	113.0 128.0	12
	- 01		ı ernir		\ nuori	uv e	ине ие	01110								_			_
2021-202 Player	G-GS	MIN MIN	FG-FGA	PCT) PRUEI 3FG-FGA	PCT	JNS VS. FT-FTA	UNIUI PCT	4UU OFF	DEF	TOT	AST	PF-DQ	STL	TO	BLK	PTS	AVG	Н
Booker	2-2	70	24-41	.585	6-13	.462	12-13	.923	1	7	8	8	5-0	1	4	[]	66	33.0	3
Paul	1-1	34	7-11	.636	1-2	.500	4-4	1.000	Ö	3	3	11	0-0	1	4	Ō	19	19.0	1
Ayton	2-2	47	13-19	.684	0-1	.000	7-8	.875	5	16	21	2	8-1	0	2	1	33	16.5	2
Payne	1-1	30	6-13	.462	2-5	.400	1-2	.500	1	1	2	7	0-0	0	1	0	15	15.0	1
McGee	2-0	40	11-13	.846	1-1	1.000	5-5	1.000	6	9	15	0	3-0	0	2	4	28	14.0	1
Shamet	1-0	27	5-11	.455	3-6	.500	1-1	1.000	0	2	2	2	2-0	0	1	0	14	14.0	1
Bridges	2-2	73	10-22	.455	4-13	.308	2-3	.667	1	9	10	6	6-0	1	1	4	26	13.0	1
Crowder	1-1	35	3-7	.429	1-4	.250	3-3	1.000	0	10	10	6	5-0	1	1	0	10	10.0	11
Craig (TOT)	5-2	141	16-27	.593	4-9	.444	4-4	1.000	9	26	35	9	15-0	4	7	7	40	8.0	1
Craig (PHO) Johnson	1-1 1-0	31 22	5-5 2-8	1.000 .250	2-2 2-5	1.000 .400	2-2 0-0	1.000	3 0	6 0	9	1	5-0 3-0	2	0	0	14 6	14.0 6.0	1
Holiday (TOT)	2-0	20	3-6	.500	1-1	1.000	4-4	1.000	0	2	2	6	1-0	2	2	0	11	5.5	
Holiday (PHO)	1-0	6	2-2	1.000	1-1	1.000	4-4	1.000	Ö	1	1	1	1-0	1	1	0	9	9.0	į
Payton	2-0	36	4-10	.400	0-0		0-0		2	5	7	8	3-0	i	2	0	8	4.0	
Biyombo	2-0	7	3-6	.500	0-0		0-0		1	Ö	1	Ö	1-0	Ö	0	Ö	6	3.0	i
Smith	1-0	9	1-3	.333	0-2	.000	0-0		0	1	1	0	1-0	0	0	0	2	2.0	1
Jackson (TOT)	1-0	1	0-2	.000	0-1	.000	0-0		0	1	1	0	0-0	0	0	0	0	0.0	-
Jackson (PHO)	1-0	1	0-2	.000	0-1	.000	0-0		0	1	1	0	0-0	0	0	0	0	0.0	- 1
Wainright	2-0	10	0-1	.000	0-1	.000	0-0		0	2	2	0	0-0	1	0	0	0	0.0	
SUNS Bulls	2	480 480	96-174 78-175	.552 .446	23-57 17-53	.404 .321	41-45 53-62	.911 .855	20 24	73 53	93 77	54 38	43-1 36-0	10 13	24 20	9	256 226	128.0 113.0	129
																_			
<i>BULLS VS</i> Date	. 30	LOCA		SCO	RF W	H													
03/06/69			ondale, III.	125-															
10/24/69		Phoe		116-1															
12/23/71		Phoe		117-1															
03/04/73		Phoe		118-1															
01/06/74				120-															
		Chica																	
02/17/76 no/no/77		Chica		114-1															
03/02/77		Phoe		108-		ı													
10/27/78		Chica		110-1															
03/09/80		Phoe		103-															
		Phoe	niv	111-11	5 L														
02/03/03																			
2/31/05		Chica	1go	98-1	07 L														
			ngo nix		07 L 115 V	I													



Overall: 1-W Home: 1-W Road: 1-L

CHICAGO VS. PORTLAND 2021-22 SERIES: 2 GAMES, 1-1

DATE	<i>site</i>	BULLS	BLAZERS	BULLS HI-SCORER	BLAZERS HI-SCORER	BULLS HI-REBOUND	BLAZERS HI-REBOUND
11/17/21	Por	107	112	LaVine - 30	Lillard - 22	Caruso - 10	Nurkić - 12
01/30/22	Chi	130	116	Vučević <i>-</i> 24	McCollum - 29	Vučević <i>-</i> 14	Covington - 7
TOTALS Average	2	237 118.5	228 114.0				

BULLS ALL-TIME VS. TRAIL BLAZERS: 63-67 (.484)

SEASON	HOME W-L	ROAD W-L	NEUTRAL W-L	SEASON	HOME W-L	ROAD W-L	NEUTRAL W-L	SEASON	HOME W-L	ROAD W-L	NEUTRAL W-L
1970-71	1-1	2-0		1989-90	1-0	0-1		2008-09	0-1	0-1	
1971-72	3-0	3-0		1990-91	0-1	0-1		2009-10	1-0	0-1	
1972-73	2-1	3-0		1991-92	1-0	1-0		2010-11	1-0	0-1	
1973-74	3-0	1-2		1992-93	1-0	1-0		2011-12	0-1	0-0	
1974-75	2-0	0-2		1993-94	0-1	0-1		2012-13	0-1	0-1	
1975-76	1-1	0-3		1994-95	1-0	0-1		2013-14	0-1	0-1	
1976-77	0-2	0-2		1995-96	1-0	1-0		2014-15	1-0	0-1	
1977-78	1-1	0-2		1996-97	1-0	1-0		2015-16	0-1	1-0	
1978-79	2-0	2-0		1997-98	0-1	1-0		2016-17	0-1	1-0	
1979-80	2-1	1-2		1998-99	0-0	0-0		2017-18	0-1	0-1	
1980-81	0-1	0-1		1999-00	0-1	0-1		2018-19	0-1	0-1	
1981-82	1-0	0-1		2000-01	0-1	0-1		2019-20	0-1	0-1	
1982-83	0-1	1-0		2001-02	0-1	0-1		2020-21	0-1	1-0	
1983-84	1-0	1-0		2002-03	1-0	0-1		2021-22	1-0	0-1	
1984-85	1-0	0-1		2003-04	0-1	0-1		TOTALS	37-28	26-39	
1985-86	1-0	0-1		2004-05	1-0	1-0		IUIALO	3/ 20	20 00	
1986-87	1-0	0-1		2005-06	1-0	0-1					
1987-88	0-1	1-0		2006-07	1-0	1-0					
1988-89	1-0	1-0		2007-08	0-1	0-1					

		<i>T I NSS</i> :	

LAST WIN/LOSS:

	DATE	LOCATION	SCORE	MARGIN		DATE	LOCATION	SCORE
Biggest Win	02/20/76	Chicago	130-74	56	Last Win:	01/30/22	Chicago	130-116
Worst Loss	11/19/08	Portland	74-116	42	Last Loss:	11/17/21	Portland	107-112

2021-2022 SEASON SERIES (1-1) CHICAGO BULLS VS. PORTLAND

PLAYER	G-GS	MIN	FG-FGA	PCT	3FG-FGA	PCT	FT-FTA	PCT	OFF	DEF	TOT	AST	PF-DQ	STL	TO	BLK	PTS	AVG	НІ
													-	JIL	10	DLN			
LaVine	2-2	70	18-38	.474	10-21	.476	4-6	.667	0	8	8	6	2-0	- 1	4	2	50	25.0	30
Vucevic	1-1	32	11-15	.733	1-2	.500	1-1	1.000	1	13	14	3	2-0	1	1	1	24	24.0	24
DeRozan	2-2	71	16-32	.500	2-6	.333	11-12	.917	1	7	8	15	3-0	3	6	2	45	22.5	23
Ball	1-1	37	7-13	.538	3-5	.600	0-0		1	3	4	4	5-0	2	1	2	17	17.0	17
Caruso	1-1	38	3-9	.333	1-4	.250	5-6	.833	4	6	10	9	4-0	2	1	2	12	12.0	12
Green	2-1	44	8-12	.667	2-5	.400	4-4	1.000	2	2	4	2	4-0	1	0	1	22	11.0	16
Thomas	1-0	17	4-8	.500	1-4	.250	0-0		1	1	2	0	2-0	0	0	0	9	9.0	9
White	2-0	41	5-14	.357	3-9	.333	5-5	1.000	1	3	4	7	2-0	0	1	0	18	9.0	18
Bradley	2-1	37	8-13	.615	0-0		0-0		3	7	10	0	3-0	3	1	1	16	8.0	10
Dosunmu	2-1	51	5-6	.833	2-2	1.000	3-4	.750	0	8	8	11	2-0	3	3	0	15	7.5	8
Jones	1-0	20	3-7	.429	0-0		0-0		2	1	3	1	5-0	1	2	1	6	6.0	6
Brown	1-0	18	1-3	.333	1-2	.500	0-0		1	2	3	1	4-0	0	1	0	3	3.0	3
Hill (TOT)	1-0	1	0-1	.000	0-1	.000	0-0		0	0	0	0	0-0	0	0	0	0	0.0	0
Hill (CHI)	1-0	1	0-1	.000	0-1	.000	0-0		0	0	0	0	0-0	0	0	0	0	0.0	0
A. Johnson	1-0	2	0-1	.000	0-0		0-0		1	0	1	0	1-0	0	1	0	0	0.0	0
McKinnie	1-0	1	0-1	.000	0-0		0-0		0	1	1	0	0-0	0	0	0	0	0.0	0
BULLS	2	480	89-173	.514	26-61	.426	33-38	.868	18	62	80	59	39-0	17	22	12	237	118.5	130
TRAIL BLAZERS	2	480	80-167	.479	29-70	.414	39-44	.886	17	63	80	49	31-0	14	29	8	228	114.0	116

2021-2022 SEASON SERIES (1-1) PORTLAND TRAIL BLAZERS VS. CHICAGO

PLAYER	G-GS	MIN	FG-FGA	PCT	3FG-FGA	PCT	FT-FTA	PCT	OFF	DEF	TOT	AST	PF-DQ	STL	TO	BLK	PTS	AVG	HI
Lillard	1-1	40	6-18	.333	3-9	.333	7-7	1.000	0	4	4	10	1-0	1	4	1	22	22.0	22
Powell	2-2	69	13-21	.619	7-8	.875	7-8	.875	2	4	6	3	3-0	1	4	0	40	20.0	22
McCollum	2-2	73	17-37	.459	3-12	.250	1-1	1.000	2	6	8	9	2-0	0	1	0	38	19.0	29
Nance	1-0	25	6-9	.667	2-3	.667	2-2	1.000	3	6	9	3	3-0	3	2	1	16	16.0	16
Nurkic	2-2	49	11-18	.611	1-1	1.000	6-8	.750	7	9	16	2	6-0	1	6	1	29	14.5	18
Simons	2-1	50	8-21	.381	5-11	.455	6-8	.750	0	4	4	8	2-0	2	3	0	27	13.5	21
Covington	2-2	56	7-11	.636	5-9	.556	2-2	1.000	1	9	10	5	5-0	5	3	2	21	10.5	11
Watford	1-0	22	5-6	.833	0-1	.000	0-0		0	2	2	2	3-0	0	0	3	10	10.0	10
McLemore	1-0	19	3-11	.273	2-9	.222	0-0		1	2	3	1	2-0	1	0	0	8	8.0	8
Little	1-0	24	1-7	.143	0-4	.000	4-4	1.000	0	7	7	0	3-0	0	2	0	6	6.0	6
Brown	1-0	4	2-2	1.000	0-0		0-0		0	0	0	0	0-0	0	0	0	4	4.0	4
Zeller	1-0	4	0-0		0-0		4-4	1.000	0	1	1	0	0-0	0	0	0	4	4.0	4
Snell	2-0	25	1-4	.250	1-3	.333	0-0		0	5	5	0	1-0	0	1	0	3	1.5	3
Blevins	1-0	4	0-0		0-0		0-0		0	0	0	1	0-0	0	2	0	0	0.0	0
Smith	1-0	15	0-2	.000	0-0		0-0		1	4	5	5	0-0	0	0	0	0	0.0	0
TRAIL BLAZERS	2	480	80-167	.479	29-70	.414	39-44	.886	17	63	80	49	31-0	14	29	8	228	114.0	116
BULLS	2	480	89-173	.514	26-61	.426	33-38	.868	18	62	80	59	39-0	17	22	12	237	118.5	130

BULLS VS. TRAIL BLAZERS IN OVERTIME:

DATE	LOCATION	SCORE	W-L	
11/19/74	Portland	92-98	L	
11/24/76	Portland	115-117	L	
03/16/84 (40T)	Portland	156-155	W	
11/29/91 (20T)	Portland	116-114	W	
01/31/04	Portland	95-102	L	
01/03/08 (20T)	Chicago	109-115	L	
01/01/18	Chicago	120-124	L	
TOTALS	7 GAMES		2-5 (286	2)



Overall: 1-L Home: 2-W Road: 2-L

CHICAGO VS. SACRAMENTO 2021-22 SERIES: 2 GAMES, 1-1

DATE	<i>SITE</i>	BULLS	KINGS	BULLS HI-SCORER	KINGS HI-SCORER	BULLS HI-REBOUND	KINGS HI-REBOUND
02/16/22	CHI	125	118	DeRozan - 38	Fox - 33	Vučević - 10	Sabonis - 12
03/14/22	SAC	103	112	LaVine - 27	Fox - 34	Vučević - 10	Lyles - 11
TOTALS Average	2	228 114.0	230 115.0				

BULLS ALL-TIME VS. KINGS: 84-82 (.506)

SEASON	HOME W-L	ROAD W-L	NEUTRAL W-L	SEASON	HOME W-L	ROAD W-L	NEUTRAL W-L	SEASON	HOME W-L	ROAD W-L	NEUTRAL W-L
(Cincinnati)				(Sacrament				2006-07	0-1	0-1	
	0.0	1.0	1.0	1985-86	0-1	0-1		2007-08	1-0	0-1	
1966-67	3-2	1-2	1-0	1986-87	0-1	1-0		2008-09	1-0	1-0	
1967-68	1-1	2-1	2-0	1987-88	1-0	0-1		2009-10	0-1	1-0	
1968-69	1-2	0-2	0-1	1988-89	1-0	1-0		2010-11	1-0	1-0	
1969-70	2-0	0-2	1-1	1989-90	0-1	1-0		2011-12	1-0	1-0	
1970-71	2-0	1-0	1-0	1990-91	1-0	1-0		2012-13	1-0	0-1	
1971-72	2-0	1-1		1991-92	1-0	1-0		2013-14	1-0	0-1	
(I/ O Omobo)				1992-93	1-0	1-0		2014-15	1-0	0-1	
(K.COmaha)		0.1		1993-94	1-0	0-1		2015-16	1-0	1-0	
1972-73	3-1	2-1		1994-95	0-1	0-1		2016-17	1-0	1-0	
1973-74	2-1	3-1		1995-96	1-0	1-0		2017-18	0-1	0-1	
1974-75	3-2	1-3		1996-97	1-0	1-0		2018-19	0-1	0-1	
1975-76	1-2	0-4		1997-98	1-0	1-0		2019-20	0-1	1-0	
1976-77	1-1	1-1		1998-99	0-0	0-0		2020-21	1-0	0-1	
1977-78	0-2	0-2		1999-00	0-1	0-1		2021-22	1-0	0-1	
1978-79	0-2	0-2	0.1	2000-01	0-1	0-1		TOTALS	49-32	30-47	5-3
1979-80	3-0	0-2	0-1	2001-02	0-1	0-1					
1980-81	1-0	1-0		2002-03	0-1	0-1					
1981-82	1-0	0-1		2003-04	0-1	0-1					
1982-83	0-1	0-1		2004-05	1-0	0-1					
1983-84	1-0	0-1		2005-06	0-1	0-1					
1984-85	1-0	1-0									

BIGGES 1	T IATENI	MIINE	r i nee
DIUULJI	*****	WUIIJ	I LUJJ.

Diauesi Win/	BIGGESI WIN/WORSI LUSS:											
	DATE	LOCATION	SCORE	MARGIN								
Biggest Win (SAC)	02/22/91	Chicago	129-82	47								
Worst Loss (SAC)	03/13/13	Sacramento	79-121	42								
Biggest Win (KC) Worst Loss (KC)	01/10/76 02/18/79	Chicago Kansas City	111-84 107-130	27 23								
	03/28/78	Chicago	105-128	23								
Biggest Win (CIN)	01/31/71	Chicago	131-99	32								

Worst Loss (CIN) 03/11/67 Cincinnati 119-147 28

Last Win: 02/16/25	2 Chicago 125-1
Last Loss: 03/14/25	2 Sacramento 103-1

2021-2022 SEASON SERIES (1-1) CHICAGO BULLS VS. SACRAMENTO

PLAYER	G-GS	MIN	FG-FGA	PCT	3FG-FGA	PCT	FT-FTA	PCT	OFF	DEF	TOT	AST	PF-DQ	STL	TO .	BLK	PTS	AVG	HI
DeRozan	2-2	81	23-44	.523	1-1	1.000	12-12	1.000	2	11	13	12	6-0	- 1	6	0	59	29.5	38
LaVine	1-1	36	8-18	.444	2-7	.286	9-9	1.000	1	2	3	6	1-0	0	2	1	27	27.0	27
Vucevic	2-2	71	18-40	.450	4-13	.308	4-4	1.000	4	16	20	5	5-0	2	1	0	44	22.0	23
White	2-1	63	15-29	.517	9-20	.450	5-6	.833	1	4	5	9	4-0	1	2	0	44	22.0	31
Green	2-2	46	8-11	.727	4-5	.800	0-0		4	8	12	0	4-0	1	0	1	20	10.0	15
Dosunmu	2-2	71	7-20	.350	0-7	.000	4-4	1.000	1	7	8	8	3-0	2	6	1	18	9.0	12
Caruso	1-0	27	2-7	.286	1-4	.250	1-2	.500	0	1	1	2	3-0	0	4	1	6	6.0	6
Jones	2-0	35	2-5	.400	1-2	.500	2-2	1.000	5	5	10	2	3-0	2	1	1	7	3.5	5
Thomas	1-0	11	0-3	.000	0-2	.000	3-3	1.000	0	1	1	1	1-0	- 1	1	0	3	3.0	3
Bradley	1-0	8	0-0		0-0		0-0		2	2	4	0	0-0	0	0	0	0	0.0	0
Brown	1-0	17	0-5	.000	0-2	.000	0-0		2	3	5	2	1-0	- 1	0	0	0	0.0	0
Thompson (TOT)	1-0	15	0-0		0-0		0-0		0	5	5	0	5-0	2	1	2	0	0.0	0
Thompson (CHI)	1-0	15	0-0		0-0		0-0		0	5	5	0	5-0	2	1	2	0	0.0	0
BULLS Kings	2	480 480	83-182 82-166	.456 .494	22-63 22-55	.349 .400	40-42 44-48	.952 .917	22 14	65 67	87 81	47 49	36-0 35-0	13 19	28 29	7 6	228 230	114.0 115.0	125 118

2021-2022 SEASON SERIES (1-1) SACRAMENTO KINGS VS. CHICAGO

PLAYER	G-GS	MIN	FG-FGA	PCT	3FG-FGA	PCT	FT-FTA	PCT	OFF	DEF	TOT	AST	PF-DQ	STL	TO .	BLK	PTS	AVG	HI
Fox	2-2	83	27-51	.529	5-13	.385	8-10	.800	1	11	12	15	6-0	3	9	0	67	33.5	34
Sabonis (TOT)	5-5	176	37-75	.493	1-6	.167	28-31	.903	22	38	60	27	14-0	7	14	2	103	20.6	24
Sabonis (SAC)	2-2	75	16-30	.533	0-1	.000	12-12	1.000	5	14	19	12	6-0	3	7	0	44	22.0	22
Mitchell	1-0	26	7-14	.500	2-4	.500	0-0		0	2	2	2	2-0	2	1	0	16	16.0	16
Holiday (TOT)	5-5	159	23-51	.451	20-39	.513	1-2	.500	0	12	12	8	11-0	7	7	3	67	13.4	18
Holiday (SAC)	1-1	37	6-12	.500	6-11	.545	0-0		0	2	2	1	4-0	0	1	2	18	18.0	18
Barnes	2-2	70	6-15	.400	2-7	.286	9-10	.900	1	9	10	7	2-0	2	4	2	23	11.5	17
Metu	2-0	36	7-13	.538	3-7	.429	4-4	1.000	0	6	6	1	3-0	3	0	1	21	10.5	11
DiVincenzo (TO	T) 3-1	86	8-22	.364	5-14	.357	10-10	1.000	2	10	12	12	3-0	2	2	0	31	10.3	15
DiVincenzo (SA	C) 2-1	63	6-17	.353	4-10	.400	8-8	1.000	2	8	10	9	1-0	2	2	0	24	12.0	15
Lyles (TOT)	5-1	80	12-23	.522	3-8	.375	8-10	.800	5	22	27	3	3-0	2	5	1	35	7.0	12
Lyles (SAC)	2-1	29	5-6	.833	0-0		3-4	.750	4	9	13	1	1-0	0	1	0	13	6.5	9
Jackson (TOT)	4-0	67	11-25	.440	2-11	.182	3-4	.750	3	5	8	4	11-0	3	10	1	27	6.8	16
Jackson (SAC)	1-0	2	0-0		0-0		0-0		0	0	0	0	2-0	0	1	0	0	0.0	0
Lamb (TOT)	2-0	16	2-7	.286	1-3	.333	0-0		0	2	2	2	0-0	0	0	0	5	2.5	5
Harkless	2-1	37	2-5	.400	0-2	.000	0-0		0	4	4	1	5-0	4	2	0	4	2.0	4
Holmes	2-0	21	0-3	.000	0-0		0-0		1	2	3	0	3-0	0	0	1	0	0.0	0
KINGS	2	480	82-166	.494	22-55	.400	44-48	.917	14	67	81	49	35-0	19	29	6	230	115.0	118
BULLS	2	480	83-182	.456	22-63	.349	40-42	.952	22	65	87	47	36-0	13	28	7	228	114.0	1254

BULLS VS. KINGS IN OVERTIME:

DATE 02/12/68 03/16/70 01/09/72	LOCATION Cleveland Omaha Chicago	SCORE 112-104 142-140 108-104	W-L W W	02/16	5/80 7/82 (20T) 3/87	LOCATION Chicago Kansas City Chicago	SCORE 113-117 122-124 120-124	W-L L L
12/01/72	Kansas City	106-97	W	02/14	4/06	Chicago	101-105	L
				TOTA	ALS	8 GAMES		4-4 (.500)



Overall: 1-W Home: 1-W Road: 2-L

CHICAGO VS. SAN ANTONIO 2021-22 SERIES: 2 GAMES, 1-1

DATE	SITE	BULLS	SPURS	BULLS HI-SCORER	SPURS HI-SCORER	BULLS HI-REBOUND	SPURS HI-REBOUND
01/28/22	SAS	122	131	DeRozan - 32	Murray - 29	Vučević - 8	Murray - 9
02/14/22	CHI	120	109	DeRozan - 40	Walker IV - 21	Vučević - 16	Poeltl - 9
TOTALS	2	242 121 D	240 120 0				

BULLS ALL-TIME VS. SPURS: 36-58 (.383)

SEASON	HOME W-L	ROAD W-L	NEUTRAL W-L	SEASON	HOME W-L	ROAD W-L	NEUTRAL W-L	SEASON	HOME W-L	ROAD W-L	NEUTRAL W-L
1976-77 1977-78 1978-79 1979-80 1980-81 1981-82 1982-83 1983-85 1984-85 1985-86 1986-87 1987-88 1988-90 1989-90	2-0 2-0 0-2 0-1 0-1 1-0 1-0 1-0 1-0 1-0 1-0	1-1 0-2 0-1 0-1 0-1 0-1 0-1 1-0 0-1 1-0 0-1 1-0	m·L	1991-92 1992-93 1993-94 1994-95 1995-96 1996-97 1997-98 1998-99 1999-00 2000-01 2001-02 2002-03 2003-04 2005-06 2006-07	1-0 0-1 1-0 0-1 1-0 1-0 1-0 0-1 0-1 0-1	0-1 0-1 1-0 1-0 1-0 1-0 0-0 0-1 0-1 0-1	m-L	2007-08 2008-09 2009-10 2010-11 2011-12 2012-13 2013-14 2014-15 2016-17 2017-18 2018-19 2018-20 2020-21 2021-22	0-1 0-1 1-0 1-0 0-0 0-1 1-0 1-0 1-0 0-1 1-0 0-1 1-0	0-1 0-1 1-0 0-1 1-0 0-1 1-0 0-1 0-1 1-0 0-1	H-L
								TOTALS	24-24	12-34	

BIGGEST WIN/WORST LOSS: LAST WIN/LOSS:

	DATE	LOCATION	SCORE	MARGIN
Biggest Win	03/05/97	Chicago	111-69	42
Worst Loss	11/11/17	San Antonio	94-133	39

	DATE	LOCATION	SCORE
Last Win:	02/14/22	Chicago	120-109
Last Loss:	01/28/22	San Antonio	122-131

2021-2022 SEASON SERIES (1-1) CHICAGO BULLS VS. SAN ANTONIO

PLAYER	G-GS	MIN	FG-FGA	PCT	3FG-FGA	PCT	FT-FTA	PCT	OFF	DEF	TOT	AST	PF-DQ	STL	TO	BLK	PTS	AVG	HI
DeRozan	2-2	72	29-46	.630	1-1	1.000	13-13	1.000	0	9	9	15	2-0	0	4	0	72	36.0	40
LaVine	1-1	35	10-23	.435	2-10	.200	8-9	.889	0	4	4	4	1-0	0	2	1	30	30.0	30
Vucevic	2-2	73	20-38	.526	2-12	.167	1-2	.500	2	22	24	9	6-0	2	7	- 1	43	21.5	25
White	2-1	64	13-20	.650	9-12	.750	7-8	.875	0	7	7	7	6-0	0	1	0	42	21.0	24
Dosunmu	2-2	73	8-18	.444	1-7	.143	5-6	.833	1	8	9	7	9-1	3	0	- 1	22	11.0	12
Green	2-2	58	5-11	.455	1-4	.250	4-4	1.000	5	6	11	3	6-0	2	1	- 1	15	7.5	8
Brown	2-0	54	5-9	.556	2-5	.400	0-0		1	12	13	1	3-0	1	1	0	12	6.0	8
Jones	1-0	22	2-7	.286	0-1	.000	0-1	.000	4	3	7	1	1-0	0	2	0	4	4.0	4
Cook	1-0	9	0-0		0-0		2-4	.500	0	1	1	0	1-0	0	1	0	2	2.0	2
Bradley	2-0	6	0-1	.000	0-0		0-0		1	3	4	0	0-0	0	2	- 1	0	0.0	0
Thomas	2-0	16	0-3	.000	0-2	.000	0-0		0	1	1	0	0-0	0	0	0	0	0.0	0
BULLS	2	480	92-176	.523	18-54	.333	40-47	.851	14	76	90	47	35-1	8	22	5	242	121.0	122
SPURS	2	480	94-187	.503	22-57	.386	30-39	.769	14	63	77	63	33-0	12	14	3	240	120.0	131

2021-2022 SEASON SERIES (1-1) SAN ANTONIO SPURS VS. CHICAGO

LULI LUL	0.	,,,,,,,,,,,,,,,,,,,,,,,,,,,,,,,,,,,,,,,	OLINE	, (, ,,	0/11/1		0 01 011	0 101	,,,,,	ио									
PLAYER	G-GS	MIN	FG-FGA	PCT	3FG-FGA	PCT	FT-FTA	PCT	OFF	DEF	TOT	AST	PF-DQ	STL	TO .	BLK	PTS	AVG	HI
Murray	2-2	73	19-40	.475	2-5	.400	8-11	.727	0	15	15	23	5-0	5	7	0	48	24.0	29
K. Johnson	2-2	71	12-28	.429	4-10	.400	8-8	1.000	1	10	11	4	4-0	1	1	0	36	18.0	23
Poeltl	2-2	62	15-21	.714	0-0		4-7	.571	7	13	20	8	7-0	0	2	1	34	17.0	21
Walker	2-0	48	13-24	.542	5-9	.556	1-4	.250	2	4	6	3	1-0	1	0	0	32	16.0	21
McDermott	2-2	52	11-20	.550	6-12	.500	2-2	1.000	0	5	5	2	1-0	0	1	0	30	15.0	19
White	1-1	33	4-9	.444	2-5	.400	4-4	1.000	0	4	4	9	5-0	0	1	0	14	14.0	14
Richardson (TOT)	2-0	54	8-16	.500	4-9	.444	0-0		3	0	3	3	3-0	- 1	1	1	20	10.0	13
Collins	1-0	18	4-6	.667	1-3	.333	0-0		0	2	2	2	2-0	1	0	1	9	9.0	9
Bates-Diop	1-0	13	4-7	.571	0-0		0-0		0	3	3	1	1-0	- 1	0	0	8	8.0	8
Dragic (TOT)	1-0	14	1-6	.167	0-3	.000	6-6	1.000	0	3	3	0	1-0	2	0	0	8	8.0	8
Vassell	2-1	46	7-21	.333	1-9	.111	1-1	1.000	0	4	4	3	5-0	1	1	1	16	8.0	11
Eubanks	1-0	16	2-3	.667	0-1	.000	0-0		4	2	6	2	2-0	0	1	0	4	4.0	4
Langford (TOT)	1-0	11	2-4	.500	0-0		0-0		0	0	0	1	1-0	0	0	0	4	4.0	4
Primo	2-0	33	3-6	.500	1-3	.333	0-0		0	1	1	0	0-0	1	0	0	7	3.5	5
Jones	2-0	15	0-2	.000	0-0		2-2	1.000	0	0	0	6	0-0	1	0	0	2	1.0	2
Satoransky (TOT	1-0	7	0-2	.000	0-0		0-0		0	0	0	0	0-0	0	1	0	0	0.0	0
SPURS Bulls	2	480 480	94-187 92-176	.503 .523	22-57 18-54	.386 .333	30-39 40-47	.769 .851	14 14	63 76	77 90	63 47	33-0 35-1	12 8	14 22	3 5	240 242	120.0 121.0	131 122
DOLLO	4	40U	34"1/0	.025	10"34	.000	40"4/	.031	14	10	JU	41	1.00	0	44	a	444	141.0	144

BULLS VS. SPURS IN OVERTIME:

DATE	LOCATION	SCORE	W-L
01/30/79	Chicago	108-112	L
03/05/93	Chicago	102-107	L
01/24/95	Chicago	102-104	L
11/03/97 (20T)	Chicago	87-83	W
11/07/05	Chicago	95-104	L
TOTALS	5 GAMES		1-A (200



Overall: 1-W Home: 4-W Road: 1-L

CHICAGO VS. TORONTO 2021-22 SERIES: 4 GAMES, 3-1

DATE	SITE	BULLS	RAPTORS	BULLS HI-SCORER	RAPTORS HI-SCORER	BULLS HI-REBOUND	RAPTORS HI-REBOUND
10/25/21	TOR	111	108	DeRozan – 26	Anunoby – 22	Vučević – 8	Achiuwa – 11
01/26/22	CHI	111	105	DeRozan – 29	Trent – 32	Vučević – 15	Siakam – 7
02/03/22(OT)	TOR	120	127	Vučević – 30	Siakam – 25	Vučević – 18	Siakam – 13
03/21/22	CHI	113	99	LaVine/DeRozan – 26	Siakam – 22	Vučević – 13	Boucher – 10
TOTALS Average	4	455 113.8	439 109.8				

BULLS ALL-TIME VS. RAPTORS: 54-45 (.537)

SEASON	HOME W-L	ROAD W-L	NEUTRAL W-L	SEASON	HOME W-L	ROAD W-L	NEUTRAL W-L
1995-96	2-0	1-1		2008-09	0-2	1-1	
1996-97	2-0	1-1		2009-10	0-1	1-1	
1997-98	2-0	2-0		2010-11	2-0	1-1	
1998-99	0-1	1-1		2011-12	2-0	1-0	
1999-00	0-2	0-2		2012-13	0-1	1-1	
2000-01	0-2	0-2		2013-14	0-2	2-0	
2001-02	0-2	0-2		2014-15	2-0	2-0	
2002-03	2-0	0-2		2015-16	2-0	2-0	
2003-04	2-0	2-0		2016-17	2-0	0-1	
2004-05	1-0	2-0		2017-18	0-2	0-2	
2005-06	2-0	2-0		2018-19	0-2	0-2	
2006-07	1-1	1-1		2019-20	0-2	0-1	
2007-08	1-1	0-1		2020-21	2-0	1-0	
				2021-22	2-0	1-1	
				TOTALS	29-21	25-24	

2 SE G-GS	DAT 02/19 11/17/1	/98 To	ATION onto	SCORE				LAST										
				123-86		rgin 37		Last Wi	in.		DA1 05/13		LOCAT Chica			ORE -102		
	11/1//1	U UIII	กาดาเ	83-122	3			Last Lo			02/0		Toron	-		-102		
			luugu	00 122	U	U		LUOI LU	υυ.		ULIU	LILU	101011	10	102	. 120		
0 00	ASON	SERIES	(3-1,) CHICA	GO BU	ILLS VS.	TOR	ONTO										
	MIN	FG-FGA	PCT	3FG-FGA	PCT	FT-FTA	PCT	OFF	DEF	TOT	AST	PF-DQ		TO		PTS	AVG	ı
4-4	152	36-69	.522	4-13	.308	33-36	.917	3	20	23	21	10-0	3	11	3	109	27.3	2
4-4	150	31-60	.517	9-22	.409	15-19 4.7	.789	2	21	23	26	10-0	5	7	1	86	21.5	3
																		-
								-			-		_					
							.000		4									1
4-3	100	12-22	.545	0-4	.000	10-13	.769	5	14	19	5	5-0	4	1	i	34	8.5	1
2-1	60	4-11	.364	3-5	.600	4-5	.800	1	3	4	8	6-0	5	4	0	15	7.5	
4-0	57	11-21	.524	5-13	.385	0-0		6	4	10	3	4-0	0	- 1	0	27	6.8	
1-0	14	3-3	1.000	0-0		0-0		1	1		1	2-0	0	0		6	6.0	
2-1					.333													
3-0																		
							.500											
3-U 2-0					.5UU		500		4									
4	985	172-345	.499	42-110	.382	69-86	.802	39	128	167	114	71-0	27	51	18	455	113.8	12
										100	107	12.0	01	00	"	700	100.0	
e-GS										TOT	AST	PF-DO	STL	TO	BLK	PTS	AVG	-
3-3	115	26-47	.553	12-23	.522	2-3	.667	5	9	14	15	9-0	4	5	3	66	22.0	2
3-3	113	23-50	.460	13-27	.481	7-8	.875	2	7	9	6	8-0	3	3	0	66	22.0	3
3-3	127		.417	1-6	.167												19.7	2
3-1																		
4-3	97	10-34			.111	4-7			27	37	4	5-0	1	4	i	25	6.3	
1-0	14	2-4	.500	0-0		0-0		1	1	2	1	1-0	2	- 1	0	4	4.0	
1-0	14	2-4	.500	0-0		0-0		1	1	2	1	1-0	2	- 1	0	4	4.0	
1-0	8	1-1	1.000	1-1	1.000			0	1	- 1	1	1-0	0		0	3	3.0	
4-0							.500											
																		12
4	985			42-110	.382	69-86	.802	39	128	167	114	71-0	27	51	18	455	113.8	12
	2-1 4-0 1-0 2-1 3-0 1-2-0 3-0 2-3-3 3-3 3-3 3-3 3-3 3-3 1-0 1-0 1-0 1-0 1-0 1-0 1-0 1-0 1-0 1-0	1.1. 38 38 38 38 38 38 38 38 38 38 38 38 38	H 38 5-11 3-2 105 13-31 3-0 60 11-30 4-3 100 12-22 2-1 60 4-11 4-0 57 11-21 4-0 14 3-3 2-1 45 5-11 3-0 35 6-11 6-1 33 2-4 2-0 16 2-4 3-0 20 1-3 2-0 13 2-4 2-0 16 2-4 3-3 10-1 4 985 172-345 66-366 2 SEASON SERIES 2 SEASON SERIES 3-3 115 28-47 3-3 115 28-47 3-3 115 28-47 3-3 115 28-47 4-4 149 24-44 4-40 92 20-33 3-1 22-27 1-0 14 3-7 1-0 14 3-7 1-0 14 1-6 3-7 10-34 1-0 14 2-4 1-0 14 2-4 1-0 14 2-4 1-0 14 2-4 1-0 14 2-4 1-0 14 2-4 1-0 14 2-4 1-0 14 2-4 1-0 14 2-4 1-0 14 2-4 1-0 15 2-2 2-0 15 2	14 38 5-11 A55	H 38 5-II 455 5-8 3-2 105 13-31 A19 2-II 3-0 60 13-30 A19 2-II 3-0 60 13-30 A19 2-II 3-0 60 12-22 5-45 0-4 4-3 100 12-22 5-45 0-4 4-3 100 12-22 5-45 0-4 4-4 57 11-21 5-24 5-13 1-0 14 3-3 1000 0-0 2-1 45 5-II 455 1-3 3-0 35 6-II 5-45 0-0 1-0 13 2-4 5-500 0-0 2-0 16 2-4 5-500 0-0 2-0 18 2-4 5-500 0-0 3-0 20 1-3 333 1-2 2-0 13 0-1 0.000 0-0 4 985 16-366 A54 44-129 2-2 SEASON SERIES (1-3) TORON 1-65 MIN FG-FGA PCT 3FG-FGA 3-3 115 28-47 5-53 12-23 3-3 13 23-50 A60 13-27 3-3 122 19-54 352 7-25 4-4 149 2-4-44 5-45 2-9 4-4 149 2-4-44 5-45 2-9 4-4 149 2-4-44 5-45 2-9 4-4 149 2-4-44 5-45 2-9 4-4 149 2-4-44 5-45 2-9 4-4 149 2-4-44 5-45 2-9 4-4 149 2-4-44 5-45 2-9 4-4 149 2-4-44 5-45 2-9 4-4 149 2-4-44 5-45 2-9 4-4 149 2-4-44 5-45 2-9 4-6 14 1-6 167 0-3 3-7 10-34 2-94 1-9 1-0 14 2-4 5-500 0-0 1-0 14 2-4 5-500 0-0 1-0 14 2-4 5-500 0-0 1-0 14 2-4 5-500 0-0 1-0 14 2-4 5-500 0-0 1-1 14 1-0 14 2-4 5-500 0-0 1-1 14 1-0 14 2-4 5-500 0-0 1-1 1-1 1-1 1-1 1-1 1-1 1-1 1-1 1-1 1-1	14 38 5-11 455 5-9 5-56	15	138	11 38 5-11 455 5-9 5.56 0-0 0	14 38 5-11 A55 5-9 5.56 0-0 0 3	H	14 38 5-11 4.55 5-9 5.56 0-0 0 3 3 5	138	H	H	18	14	14



Overall: 1-L Home: 1-W Road: 4-L

CHICAGO VS. UTAH 2021-22 SERIES: 2 GAMES, 1-1

DATE	SITE	BULLS	JAZZ	BULLS HI-SCORER	JAZZ HI-SCORER	BULLS HI-REBOUND	JAZZ HI-REBOUND
10/30/21	CHI	107	99	DeRozan - 32	Mitchell - 30	Vučević - 12	Gobert - 19
03/16/22	UTA	110	125	LaVine - 33	Mitchell - 37	Vučević - 11	Gobert - 20
TOTALS	2	217	224				
AVERAGE		108.5	112.0				

BULLS ALL-TIME VS. JAZZ: 54-53 (.505)

SEASON	HOME W-L	ROAD NEUTRAL W-L W-L	SEASON	HOME W-L	ROAD NEUTRAL W-L W-L	SEASON	HOME W-L	ROAD NEUTR W-L W-L
(New Orleans	s)		1991-92	1-0	0-1	2011-12	1-0	0-0
1974-75	2-0	2-0	1992-93	1-0	1-0	2012-13	1-0	1-0
1975-76	0-2	2-0	1993-94	1-0	1-0	2013-14	1-0	0-1
1976-77	2-0	2-0	1994-95	0-1	0-1	2014-15	0-1	1-0
1977-78	2-0	0-2	1995-96	1-0	1-0	2015-16	1-0	0-1
1978-79	2-0	0-2	1996-97	1-0	0-1	2016-17	1-0	1-0
			1997-98	0-1	0-1	2017-18	1-0	0-1
(Utah)			1998-99	0-0	0-1	2018-19	0-1	0-1
1979-80	2-1	0-3	1999-00	0-1	0-1	2019-20	0-1	
1980-81	1-0	1-0	2000-01	0-1	0-1	2020-21	0-1	0-1
1981-82	0-1	1-0	2001-02	0-1	0-1	2021-22	1-0	0-1
1982-83	1-0	0-1	2002-03	1-0	0-1	TOTALS	33-21	21-32
1983-84	0-1	1-0	2003-04	0-1	1-0			
1984-85	0-1	0-1	2004-05	1-0	1-0			
1985-86	1-0	0-1	2005-06	1-0	0-1			
1986-87	0-1	0-1	2006-07	0-1	0-1			
1987-88	1-0	1-0	2007-08	1-0	0-1			
1988-89	0-1	0-1	2008-09	1-0	1-0			
1989-90	0-1	0-1	2009-10	0-1	0-1			
1990-91	1-0	1-0	2010-11	1-0	1-0			

BIGGEST Diggest Win (1) Worst Loss (U	JTA)	DAT 11/08/ 11/18/0	E <i>LO</i> 13 Ch	CATION nicago	SCORE 97-73 64-109	MAI 2 4	4		LAST Last Wi Last Los	n:		DA : 10/3 03/1	0/21	<i>LOCAT</i> Chica; Utah		107	ORE 1-99 -125		
Biggest Win (I Worst Loss (N		12/13/ 11/01/7		nicago ew Orlea	109-76 ns 88-99	3	3												
				. (1 .1															
<u> 2021-202</u>									055	055	TOT	407	PF-DO	07/	70	D1 1/	DTO	#110	
PLAYER LaVine	G-GS 2-2	MIN 68	FG-FGA 20-39	PCT .513	3FG-FGA 6-14	PCT .429	FT-FTA 13-16	PCT .813	OFF 3	DEF 4	TOT	AST 10	6-0	STL	10	BLK 1	PTS 59	AVG 29.5	<i>H</i>
DeRozan	2-2	70	23-42	.548	2-3	.667	9-10	.900	1	10	11	10	4-0	Ö	5	Ö	57	28.5	3
/ucevic	2-2	63	9-33	.273	2-12	.167	6-8	.750	i	22	23	3	7-0	2	Ö	Ö	26	13.0	1
White	1-0	20	5-10	.500	2-5	.400	0-0		Û	1	1	3	4-0	0	n	Ō	12	12.0	1
Ball	1-1	33	4-11	.364	1-6	.167	2-2	1.000	1	4	5	2	2-0	4	4	Ō	11	11.0	
Oosunmu	2-1	52	7-17	.412	3-5	.600	2-3	.667	1	5	6	7	5-0	1	2	0	19	9.5	1
Green	2-2	44	4-5	.800	1-2	.500	1-2	.500	1	5	6	2	4-0	2	1	Ō	10	5.0	
Caruso	2-0	50	4-11	.364	0-2	.000	1-2	.500	1	5	6	4	6-0	2	7	1	9	4.5	
ones	2-0	38	2-4	.500	0-2	.000	1-2	.500	2	2	4	2	0-0	2	0	3	5	2.5	
Thompson (TOT)	2-0	20	2-6	.333	0-1	.000	1-2	.500	4	3	7	1	1-0	2	0	0	5	2.5	
Thompson (CHI)	1-0	16	2-4	.500	0-1	.000	1-2	.500	2	3	5	1	1-0	2	0	0	5	5.0	
Bradley	2-0	16	1-2	.500	0-0		0-0		1	3	4	0	2-0	0	1	2	2	1.0	
Brown	2-0	7	1-2	.500	0-1	.000	0-0		0	3	3	0	0-0	0	0	0	2	1.0	
Thomas	1-0	3	0-2	.000	0-2	.000	0-0		0	1	1	0	0-0	0	0	0	0	0.0	
BULLS	2	480	82-182	.451	17-55	.309	36-47	.766	14	68	82	44	41-0	18	21	7	217	108.5	110
1AZZ 2021-202	2 2 CI	480 -480	77-175 CEDIE	.440 c <i>(1</i> _1)	30-77	.390 #77 1/	40-48	.833	24	11	101	35	39-0	13	37	13	224	112.0	12
2021-202 Player	Z SE G-GS	MIN	FG-FGA	PCT	UTAH JA 3FG-FGA	PCT	S. GRIGI FT-FTA	HAU PCT	OFF	DEF	TOT	AST	PF-DQ	STL	TO	BLK	PTS	AVG	Н
Mitchell	2-2	64	21-49	.429	11-26	.423	14-14	1.000	1	9	10	11	5-0	0	10	1	67	33.5	3
Clarkson	2-0			.432	4-14	.286	6-7	.857	1	6	-								U
	Z=U	64	16-37	.432	4-14	.200		.007	1	0	7	2	3-0	2	7	Ö	42	21.0	
louse (TOT)	1-0	64 17	16-3/ 6-7	.432 .857	4-14 4-4	1.000	2-2	1.000	1	3	4	2	3-0 1-0	2 1				21.0 18.0	2
	1-0	17 22						1.000 .833				1	1-0 3-0	1	7	0 2 0	42 18 16		1
Alexander-Walke	1-0 1-0 1-0	17 22 22	6-7 4-8 4-8	.857 .500 .500	4-4 3-5 3-5	1.000	2-2 5-6 5-6	1.000 .833 .833	1 0 0	3 4 4	4 4 4	1 0 0	1-0 3-0 3-0	1 2 2	7 1 1	0 2 0 0	42 18 16 16	18.0 16.0 16.0	2 1 1 1
Alexander-Walke Alexander-Walke Gobert	1-0 1-0 1-0 2-2	17 22 22 22 66	6-7 4-8 4-8 12-17	.857 .500 .500 .706	4-4 3-5 3-5 0-0	1.000 .600 .600	2-2 5-6 5-6 7-10	1.000 .833 .833 .700	1 0 0 13	3 4 4 26	4 4 4 39	1 0 0 3	1-0 3-0 3-0 7-0	1 2 2 2	7 1 1 1	0 2 0 0 0 7	42 18 16 16 31	18.0 16.0 16.0 15.5	2 1 1 1
Alexander-Walke Alexander-Walke Gobert	1-0 1-0 1-0	17 22 22 22 66 32	6-7 4-8 4-8	.857 .500 .500	4-4 3-5 3-5 0-0 2-6	1.000 .600 .600	2-2 5-6 5-6 7-10 2-2	1.000 .833 .833	1 0 0 13 4	3 4 4 26 5	4 4 4 39 9	1 0 0 3 2	1-0 3-0 3-0	1 2 2	7 1 1 1 1	0 2 0 0	42 18 16 16 31 14	18.0 16.0 16.0 15.5 14.0	2 1 1 1 1 1
Alexander-Walke Alexander-Walke Gobert Bogdanovic Conley	1-0 1-0 1-0 2-2 1-1 1-1	17 22 22 22 66 32 27	6-7 4-8 4-8 12-17 5-14 4-11	.857 .500 .500 .706 .357 .364	4-4 3-5 3-5 0-0 2-6 3-5	1.000 .600 .600 .333 .600	2-2 5-6 5-6 7-10 2-2 3-4	1.000 .833 .833 .700	1 0 0 13 4 0	3 4 4 26 5 2	4 4 39 9	1 0 0 3 2 7	1-0 3-0 3-0 7-0 0-0 1-0	1 2 2 2 1 1	7 1 1 1 1 1 3	0 2 0 0 7 0	42 18 16 16 31 14	18.0 16.0 16.0 15.5 14.0 14.0	2 1 1 1 1 1
Alexander-Walke Alexander-Walke Gobert Bogdanovic Gonley ngles	1-0 1-0 1-0 2-2 1-1 1-1	17 22 22 66 32 27 32	6-7 4-8 4-8 12-17 5-14 4-11 3-9	.857 .500 .500 .706 .357 .364	4-4 3-5 3-5 0-0 2-6 3-5 3-8	1.000 .600 .600 .333 .600 .375	2-2 5-6 5-6 7-10 2-2 3-4 0-0	1.000 .833 .833 .700 1.000	1 0 0 13 4 0	3 4 4 26 5 2 6	4 4 4 39 9 2 6	1 0 0 3 2 7 2	1-0 3-0 3-0 7-0 0-0 1-0 3-0	1 2 2 2 1 1 0	7 1 1 1 1 1 3 4	0 2 0 0 7 0 1	42 18 16 16 31 14 14 9	18.0 16.0 16.0 15.5 14.0 14.0 9.0	2 1 1 1 1
Alexander-Walke Alexander-Walke Gobert Bogdanovic Conley ngles O'Neale	1-0 1-0 1-0 2-2 1-1 1-1 1-1 2-2	17 22 22 66 32 27 32 67	6-7 4-8 4-8 12-17 5-14 4-11 3-9 6-10	.857 .500 .500 .706 .357 .364 .333	4-4 3-5 3-5 0-0 2-6 3-5 3-8 4-7	1.000 .600 .600 .333 .600	2-2 5-6 5-6 7-10 2-2 3-4 0-0	1.000 .833 .833 .700 1.000 .750 	1 0 0 13 4 0 0	3 4 4 26 5 2 6 4	4 4 4 39 9 2 6 6	1 0 0 3 2 7 2 5	1-0 3-0 3-0 7-0 0-0 1-0 3-0 5-0	1 2 2 2 1 1 0 3	7 1 1 1 1 3 4 3	0 2 0 0 7 0 1 0	42 18 16 16 31 14 14 9	18.0 16.0 16.0 15.5 14.0 9.0 8.0	2 1 1 1 1 1 1 1 1
Alexander-Walke Alexander-Walke Gobert Bogdanovic Conley ngles D'Neale Whiteside	1-0 1-0 2-2 1-1 1-1 1-1 2-2 2-0	17 22 22 66 32 27 32 67 29	6-7 4-8 4-8 12-17 5-14 4-11 3-9 6-10 4-8	.857 .500 .500 .706 .357 .364 .333 .600	4-4 3-5 3-5 0-0 2-6 3-5 3-8 4-7 0-0	1.000 .600 .600 .333 .600 .375 .571	2-2 5-6 5-6 7-10 2-2 3-4 0-0 0-0	1.000 .833 .833 .700 1.000 .750	1 0 0 13 4 0 0 2	3 4 4 26 5 2 6 4 6	4 4 39 9 2 6 6	1 0 0 3 2 7 2 5	1-0 3-0 3-0 7-0 0-0 1-0 3-0 5-0 4-0	1 2 2 2 1 1 0 3	7 1 1 1 1 3 4 3	0 2 0 0 7 0 1 0	42 18 16 16 31 14 14 9 16	18.0 16.0 16.0 15.5 14.0 14.0 9.0 8.0 4.5	2 1 1 1 1 1
Alexander-Walker Alexander-Walker Gobert Gogdanovic Conley ngles D'Neale Whiteside Butler	1-0 1-0 2-2 1-1 1-1 1-1 2-2 2-0 2-0	17 22 22 66 32 27 32 67 29	6-7 4-8 4-8 12-17 5-14 4-11 3-9 6-10 4-8 1-4	.857 .500 .500 .706 .357 .364 .333 .600 .500	4-4 3-5 3-5 0-0 2-6 3-5 3-8 4-7 0-0	1.000 .600 .600 .333 .600 .375 .571 	2-2 5-6 5-6 7-10 2-2 3-4 0-0 0-0 1-1 0-0	1.000 .833 .833 .700 1.000 .750 1.000	1 0 0 13 4 0 0 2 1	3 4 4 26 5 2 6 4 6	4 4 39 9 2 6 6 7	1 0 0 3 2 7 2 5 1	1-0 3-0 3-0 7-0 0-0 1-0 3-0 5-0 4-0 2-0	1 2 2 2 1 1 0 3 1	7 1 1 1 1 3 4 3 1 2	0 2 0 0 7 0 1 0 0 2	42 18 16 16 31 14 14 9 16 9	18.0 16.0 16.0 15.5 14.0 9.0 8.0 4.5	2 1 1 1 1 1
Alexander-Walker Gobert Bogdanovic Conley Ingles D'Neale Whiteside Butler Hernangomez (TOT	1-0 1-0 2-2 1-1 1-1 1-1 2-2 2-0 2-0	17 22 22 66 32 27 32 67 29 12	6-7 4-8 4-8 12-17 5-14 4-11 3-9 6-10 4-8 1-4 0-3	.857 .500 .500 .706 .357 .364 .333 .600 .500 .250	4-4 3-5 0-0 2-6 3-5 3-8 4-7 0-0 0-1	1.000 .600 .600 .333 .600 .375 .571 	2-2 5-6 5-6 7-10 2-2 3-4 0-0 0-0 1-1 0-0 2-4	1.000 .833 .833 .700 1.000 .750 1.000 500	1 0 0 13 4 0 0 2 1 0	3 4 4 26 5 2 6 4 6 1 4	4 4 39 9 2 6 7 1	1 0 0 3 2 7 2 5 1 1	1-0 3-0 3-0 7-0 0-0 1-0 3-0 5-0 4-0 2-0	1 2 2 2 1 1 0 3 1 1	7 1 1 1 1 3 4 3 1 2	0 2 0 0 7 0 1 0 0 2 1	42 18 16 16 31 14 19 16 9	18.0 16.0 16.0 15.5 14.0 9.0 8.0 4.5 1.0	2 1 1 1 1 1
Mexander-Walke Sobert Bogdanovic Conley ngles D'Neale Whiteside Butler Hernangomez (UTA Hernangomez (UTA	1-0 1-0 1-0 2-2 1-1 1-1 1-1 2-2 2-0 2-0 2-1	17 22 22 22 66 32 27 32 67 29 12 24 23	6-7 4-8 4-8 12-17 5-14 4-11 3-9 6-10 4-8 1-4 0-3	.857 .500 .500 .706 .357 .364 .333 .600 .500 .250 .000	4-4 3-5 3-5 0-0 2-6 3-5 3-8 4-7 0-0 0-1 0-3 0-3	1.000 .600 .600 .333 .600 .375 .571 	2-2 5-6 5-6 7-10 2-2 3-4 0-0 0-0 1-1 0-0 2-4	1.000 .833 .833 .700 1.000 .750 1.000 .500 .500	1 0 0 13 4 0 0 2 1 0	3 4 4 26 5 2 6 4 6 1 4	4 4 4 39 9 2 6 7 1 5	1 0 3 2 7 2 5 1 1 0	1-0 3-0 3-0 7-0 0-0 1-0 3-0 5-0 4-0 2-0 1-0	1 2 2 2 1 1 0 3 1 1 0	7 1 1 1 1 1 3 4 3 1 2 0 0	0 2 0 0 7 0 1 0 0 2 1 1	42 18 16 16 31 14 19 16 9 2	18.0 16.0 15.5 14.0 14.0 9.0 8.0 4.5 1.0 2.0	2 1 1 1 1 1
Alexander-Walke Bobert Bogdanovic Conley ngles D'Neale Whiteside Butler Hernangomez (UTA Paschall	1-0 - 1-0 - 1-0 - 2-2 1-1 1-1 1-1 2-2 2-0 2-1) 1-1 2-0	17 22 22 22 66 32 27 32 67 29 12 24 23 18	6-7 4-8 4-8 12-17 5-14 4-11 3-9 6-10 4-8 1-4 0-3 1-3	.857 .500 .500 .706 .357 .364 .333 .600 .500 .250 .000	4-4 3-5 3-5 0-0 2-6 3-5 3-8 4-7 0-0 0-1 0-3 0-3	1.000 .600 .600 .333 .600 .375 .571 .000 .000	2-2 5-6 5-6 7-10 2-2 3-4 0-0 0-0 1-1 0-0 2-4 2-4	1.000 .833 .833 .700 1.000 .750 1.000 .500 .500	1 0 0 13 4 0 0 2 1 0	3 4 4 26 5 2 6 4 6 1 4 4	4 4 39 9 2 6 7 1 5 2	1 0 3 2 7 2 5 1 1 0 0	1-0 3-0 3-0 7-0 0-0 1-0 3-0 5-0 4-0 2-0 1-0 2-0	1 2 2 2 1 1 0 3 1 1 0 0	7 11 11 11 13 4 4 3 1 2 0 0	0 2 0 7 0 1 0 2 1 1	42 18 16 16 31 14 19 16 9 2 2 2	18.0 16.0 15.5 14.0 9.0 8.0 4.5 1.0 2.0	2 1 1 1 1 1 1
Alexander-Walke Alexander-Walke Gobert Bogdanovic Sonley ngles D'Neale Whiteside Butler Hernangomez (UTA Paschall Forrest	1-0 1-0 1-0 1-0 2-2 1-1 1-1 1-1 2-2 2-0 2-0 1-1 1-1 2-2 1-1 1-1	17 22 22 22 66 32 27 32 67 29 12 24 23 18	6-7 4-8 4-8 12-17 5-14 4-11 3-9 6-10 4-8 1-4 0-3 0-3 1-3 0-0	.857 .500 .500 .706 .357 .364 .333 .600 .500 .250 .000 .000	4-4 3-5 3-5 0-0 2-6 3-5 3-8 4-7 0-0 0-1 0-3 0-3 0-0	1.000 .600 .600 .333 .600 .375 .571 .000 .000	2-2 5-6 5-6 7-10 2-2 3-4 0-0 0-0 1-1 0-0 2-4 2-4 0-0	1.000 .833 .833 .700 1.000 .750 1.000 .500 .500	1 0 0 13 4 0 2 1 0 1 1	3 4 26 5 2 6 4 6 1 4 4	4 4 39 9 2 6 7 1 5 2 1	1 0 3 2 7 2 5 1 1 0 0	1-0 3-0 7-0 0-0 1-0 3-0 5-0 4-0 2-0 1-0 2-0	1 2 2 2 1 1 0 3 1 1 0 0 0	7 11 1 1 1 1 3 4 3 1 2 0 0 0	0 2 0 0 7 0 1 0 0 2 1 1	42 18 16 16 31 14 9 16 9 2 2 2	18.0 16.0 15.5 14.0 9.0 8.0 4.5 1.0 2.0 1.0	2 1 1 1 1 1 1
Alexander-Walke Alexander-Walke Gobert Bogdanovic Conley Ingles D'Neale Whiteside Butler Hernangomez (UTA Paschall Forrest Gay	1-0 1-0 1-0 2-2 1-1 1-1 1-1 2-2 2-0 2-1 1-1 1-1 2-2 1-1 1-1 1-1 2-2 1-1 1-1	17 22 22 22 66 32 27 32 67 29 12 24 23 18 3	6-7 4-8 4-8 12-17 5-14 4-11 3-9 6-10 4-8 1-4 0-3 0-3 1-3 0-0	.857 .500 .500 .706 .357 .364 .333 .600 .500 .250 .000	4-4 3-5 3-5 0-0 2-6 3-5 3-8 4-7 0-0 0-1 0-3 0-0 0-0	1.000 .600 .600 .333 .600 .375 .571 .000 .000	2-2 5-6 5-6 7-10 2-2 3-4 0-0 0-0 1-1 0-0 2-4 2-4 0-0 0-0	1.000 .833 .833 .700 1.000 .750 1.000 .500 .500	1 0 0 13 4 0 2 1 0 1 1 1 0	3 4 4 26 5 2 6 4 6 1 4 4 4 1 1 2	4 4 39 9 2 6 6 7 1 5 2 1 2	1 0 3 2 7 2 5 1 1 0 0	1-0 3-0 3-0 7-0 0-0 1-0 3-0 5-0 4-0 2-0 1-0 2-0 1-0 2-0	1 2 2 2 1 1 0 3 1 1 0 0 0	7 11 11 11 3 4 3 1 2 0 0 0 1 1 1 1	0 2 0 0 7 0 1 0 0 2 1 1 1	42 18 16 16 31 14 14 9 16 9 2 2 2 2 0 0	18.0 16.0 15.5 14.0 9.0 8.0 4.5 1.0 2.0 1.0 0.0	20
Alexander-Walke Bobert Bobert Bobert Borley Ingles D'Neale Whiteside Butler Hernangomez (UTA Peaschall Forrest Gay Sneed (TOT)	1-0 1-0 1-0 2-2 1-1 1-1 1-1 2-2 2-0 2-0 1-1 1-1 2-0 1-1 1-1	17 22 22 26 32 27 32 67 29 12 24 23 18 3 18	6-7 4-8 4-8 12-17 5-14 4-11 3-9 6-10 4-8 1-4 0-3 1-3 0-0 0-2 0-0	.857 .500 .500 .706 .357 .364 .333 .600 .500 .250 .000 .000 .333 	4-4 3-5 3-5 0-0 2-6 3-5 3-8 4-7 0-0 0-1 0-3 0-0 0-0 0-2	1.000 .600 .600 .333 .600 .375 .571 .000 .000 .000	2-2 5-6 5-6 7-10 2-2 3-4 0-0 1-1 0-0 2-4 2-4 0-0 0-0 0-0	1.000 .833 .833 .700 1.000 .750 1.000 .500 .500 	1 0 0 13 4 0 0 2 1 0 1 1 1 0	3 4 4 26 5 2 6 4 6 1 4 4 4 1 2 0	4 4 4 39 9 2 6 6 7 1 5 5 2 1 2 0	1 0 3 2 7 2 5 1 1 0 0 0	3-0 3-0 7-0 0-0 1-0 3-0 5-0 4-0 2-0 1-0 1-0 2-0 1-0	1 2 2 2 1 1 0 3 1 1 0 0 0	7 11 11 11 3 4 4 3 1 1 2 0 0 0 1 1 1 1 1 0 0 0	0 2 0 0 7 0 1 0 0 2 1 1 1 0 0	42 18 16 16 31 14 9 16 9 2 2 2 2 0 0	18.0 16.0 15.5 14.0 9.0 8.0 4.5 1.0 2.0 1.0 0.0	21
Alexander-Walke Sobert Sobert Sonley Ingles O'Neale Whiteside Butler Hemangomez (UTA Paschall Gray Sneed (UTA)	1-0 1-0 1-0 2-2 1-1 1-1 1-1 2-2 2-0 2-1 2-1 1-1 2-0 1-0 1-0 1-0	17 22 22 26 32 27 32 67 29 12 24 23 18 3 18 2	6-7 4-8 4-8 12-17 5-14 4-11 3-9 6-10 4-8 1-4 0-3 1-3 0-0 0-2 0-0	.857 .500 .500 .706 .357 .364 .333 .600 .500 .250 .000 .000 .333 	4-4 3-5 3-5 0-0 2-6 3-5 3-8 4-7 0-0 0-1 0-3 0-3 0-0 0-0 0-2	1.000 .600 .600 .333 .600 .375 .571 .000 .000 .000	2-2 5-6 5-6 7-10 2-2 3-4 0-0 1-1 0-0 2-4 2-4 0-0 0-0 0-0	1.000 .833 .833 .700 1.000 .750 1.000 .500 .500	1 0 0 13 4 0 0 2 1 0 1 1 0 0	3 4 4 26 5 2 6 4 6 1 4 4 4 1 1 2 0 0	4 4 4 39 9 2 6 6 7 1 5 5 2 0 0	1 0 3 2 7 2 5 1 1 0 0 0	3-0 3-0 7-0 0-0 1-0 3-0 5-0 4-0 2-0 1-0 1-0 2-0 1-0 0-0	1 2 2 2 2 1 1 1 0 3 3 1 1 0 0 0 0 0 0 0 0 0 0 0 0	7 1 1 1 1 1 1 3 4 4 3 3 1 1 2 0 0 0 1 1 1 1 1 0 0 0 0 0 0 0 0 0	0 2 0 0 7 0 1 0 0 2 1 1 0 0	42 18 16 16 31 14 19 2 2 2 2 0 0 0	18.0 16.0 15.5 14.0 14.0 9.0 8.0 4.5 1.0 0.0 0.0 0.0	21
Alexander-Walke Sobert Sogdanovic Sonley Ingles O'Neale Whiteside Butler Hemangomez (UTA Paschall Grorest Gay Sneed (UTA) Valentine (TOT)	1-0 1-0 1-0 1-0 2-2 1-1 1-1 1-1 2-2 2-0 2-0 1-1 1-1 2-0 1-0 1-0 1-0 1-0	17 22 22 66 32 27 32 67 29 12 24 23 18 3 18 2	6-7 4-8 4-8 12-17 5-14 4-11 3-9 6-10 4-8 1-4 0-3 1-3 1-3 0-0 0-2 0-0 0-0	.857 .500 .500 .706 .357 .364 .333 .600 .500 .250 .000 .333 	4-4 3-5 3-5 0-0 2-6 3-5 3-8 4-7 0-0 0-1 0-3 0-3 0-0 0-0 0-0 0-0	1.000 .600 .600 .333 .600 .375 .571 .000 .000 	2-2 5-6 5-6 7-10 2-2 3-4 0-0 1-1 0-0 2-4 2-4 0-0 0-0 0-0 0-0	1.000 .833 .833 .700 1.000 .750 1.000 .500 .500 	1 0 0 13 4 0 0 2 1 0 1 1 0 0	3 4 4 26 5 2 6 4 6 1 1 1 2 0 0	4 4 4 39 9 2 6 6 7 1 5 5 2 1 2 0 0	1 0 0 3 2 7 2 5 1 1 0 0 0 0 0 1 0 0 0 0 0 0 0 0 0 0 0	1-0 3-0 3-0 7-0 0-0 1-0 3-0 5-0 4-0 2-0 1-0 2-0 1-0 2-0 0-0	1 2 2 2 2 1 1 1 0 0 3 1 1 1 0 0 0 0 0 0 0 0 0 0 0	7 1 1 1 1 1 1 3 4 4 3 3 1 1 2 0 0 0 0 0 0 0 0 0 0 0 0 0 0	0 2 0 0 7 0 1 1 0 0 2 1 1 1 0 0	42 18 16 16 31 14 19 16 9 2 2 2 2 2 0 0	18.0 16.0 15.5 14.0 9.0 8.0 4.5 1.0 2.0 0.0 0.0 0.0	20 14 16 16 17 14 14 14 18 18 18 18 18 18 18 18 18 18 18 18 18
Alexander-Walke Alexander-Walke Boodert Boodanovic Conley ngles O'Neale Whiteside Butler Hemangomez (TOT Baschall Forrest Say Sneed (TOT) Sneed (UTA) Valentine (TOT)	1-0 1-0 1-0 2-2 1-1 1-1 1-1 2-2 2-0 2-1 2-1 1-1 2-0 1-0 1-0 1-0	17 22 22 26 32 27 32 67 29 12 24 23 18 3 18 2	6-7 4-8 4-8 12-17 5-14 4-11 3-9 6-10 4-8 1-4 0-3 1-3 0-0 0-2 0-0	.857 .500 .500 .706 .357 .364 .333 .600 .500 .250 .000 .000 .333 	4-4 3-5 3-5 0-0 2-6 3-5 3-8 4-7 0-0 0-1 0-3 0-3 0-0 0-0 0-2	1.000 .600 .600 .333 .600 .375 .571 .000 .000 .000	2-2 5-6 5-6 7-10 2-2 3-4 0-0 1-1 0-0 2-4 2-4 0-0 0-0 0-0	1.000 .833 .833 .700 1.000 .750 1.000 .500 .500	1 0 0 13 4 0 0 2 1 0 1 1 0 0	3 4 4 26 5 2 6 4 6 1 4 4 4 1 1 2 0 0	4 4 4 39 9 2 6 6 7 1 5 5 2 0 0	1 0 3 2 7 2 5 1 1 0 0 0	3-0 3-0 7-0 0-0 1-0 3-0 5-0 4-0 2-0 1-0 1-0 2-0 1-0 0-0	1 2 2 2 2 1 1 1 0 0 3 1 1 1 0 0 0 0 0 0 0 0 0 0 0	7 1 1 1 1 1 1 3 4 4 3 3 1 1 2 0 0 0 1 1 1 1 1 0 0 0 0 0 0 0 0 0	0 2 0 0 7 0 1 0 0 2 1 1 0 0	42 18 16 16 31 14 19 2 2 2 2 0 0 0	18.0 16.0 15.5 14.0 14.0 9.0 8.0 4.5 1.0 0.0 0.0 0.0	21
House (TOT) Alexander-Walke Bobert Bogdanovic Conley Ingles O'Neale Whiteside Butler Hemangomez (TOT Hemangomez (TOT Hemangomez (TOT Hemangomez (TOT) Sneed (TOT) Sneed (TOT) Valentine (TOT) JAZZ BUILLS VS	1-0 1-0 1-0 1-0 2-2 1-1 1-1 1-1 2-2 2-0 2-0 1-0 1-0 1-0 1-0 1-0 1-0 1-0 1-0 1-0 1	17 22 22 26 66 32 27 32 67 29 12 24 23 18 3 18 2 2 2 5 5	6-7 4-8 4-8 12-17 5-14 4-11 3-9 6-10 4-8 1-4 0-3 0-3 1-3 0-0 0-2 0-0 0-0 0-0 77-175 82-182	.857 .500 .500 .706 .357 .364 .333 .600 .250 .000 .000 .333 	4-4 3-5 3-5 0-0 2-6 3-5 3-8 4-7 0-0 0-1 0-3 0-0 0-0 0-0 0-0 0-0 0-0	1.000 .600 .600 .333 .600 .375 .571 .000 .000 .000	2-2 5-6 5-6 7-10 2-2 3-4 0-0 0-0 1-1 0-0 2-4 2-4 0-0 0-0 0-0 0-0 0-0	1.000 .833 .833 .700 1.000 .750 1.000 500 	1 0 0 13 4 0 0 2 1 1 0 0 0 0 0 0 0 0 0 0 0 0 0 0 0	3 4 4 26 5 2 6 4 6 1 1 1 2 0 0 0	4 4 4 39 9 2 6 6 7 1 5 5 2 0 0 0	1 0 0 3 2 7 2 5 1 1 0 0 0 0 0 1 0 0 0 0 0 0 0 0 0 0 0	3-0 3-0 7-0 0-0 1-0 3-0 5-0 4-0 2-0 1-0 2-0 0-0 0-0	1 2 2 2 2 1 1 1 0 0 3 1 1 1 0 0 0 0 0 0 0 0 0 0 0	7 1 1 1 1 1 1 3 4 4 3 3 1 1 2 0 0 0 0 0 0 0 0 0 0 0 0 0 0 0 0 0	2 0 0 7 0 1 1 0 0 2 1 1 1 0 0 0	42 18 16 16 31 14 14 9 2 2 2 2 2 0 0 0 0 0	18.0 16.0 15.5 14.0 14.0 9.0 8.0 4.5 1.0 2.0 1.0 0.0 0.0 0.0	1
Alexander-Walke Alexander-Walke Boobert Boogdanovic Conley Ingles O'Neale Whiteside Butler Hernangemez (UTA Paschall Forrest Gas Saned (TOT) Sneed (UTA) Valentine (TOT) JAZZ BULLS	1-0 1-1-0 1-1-0 1-1-0 1-1-1 1-1 1-1 1-1-1 1-2-2 2-0 1-1-0 1-0 1-0 1-0 1-0 1-0 1-0 1-0 1-0	17 22 22 26 66 32 27 32 67 29 12 24 23 18 3 18 2 2 2 5 5	6-7 4-8 4-8 12-17 5-14 4-11 3-9 6-10 4-8 1-4 0-3 0-3 1-3 0-0 0-2 0-0 0-0 0-0 0-0 0-0 0-0	.857 .500 .500 .706 .357 .364 .333 .600 .250 .000 .000 .333 	4-4 3-5 3-5 0-0 2-6 3-5 3-8 4-7 0-0 0-1 0-3 0-0 0-0 0-0 0-0 0-0 0-0	1.000 .600 .600 .333 .600 .375 .571 .000 .000 .000	2-2 5-6 5-6 7-10 2-2 3-4 0-0 0-0 1-1 0-0 2-4 2-4 0-0 0-0 0-0 0-0 0-0	1.000 .833 .833 .700 1.000 .750 1.000 500 	1 0 0 13 4 0 0 2 1 1 0 0 0 0 0 0 0 0 0 0 0 0 0 0 0	3 4 4 26 5 2 6 4 6 1 1 1 2 0 0 0	4 4 4 39 9 2 6 6 7 1 5 5 2 0 0 0	1 0 0 3 2 7 2 5 1 1 0 0 0 0 0 1 0 0 0 0 0 0 0 0 0 0 0	3-0 3-0 7-0 0-0 1-0 3-0 5-0 4-0 2-0 1-0 2-0 0-0 0-0	1 2 2 2 2 1 1 1 0 0 3 1 1 1 0 0 0 0 0 0 0 0 0 0 0	7 1 1 1 1 1 1 3 4 4 3 3 1 1 2 0 0 0 0 0 0 0 0 0 0 0 0 0 0 0 0 0	2 0 0 7 0 1 1 0 0 2 1 1 1 0 0 0	42 18 16 16 31 14 14 9 2 2 2 2 2 0 0 0 0 0	18.0 16.0 15.5 14.0 14.0 9.0 8.0 4.5 1.0 2.0 1.0 0.0 0.0 0.0	12

Utah

Utah

Utah

5 GAMES

Chicago

01/05/02

02/06/06

11/25/13

02/01/16

TOTALS

111-113

107-109

83-87

96-105

Ĺ

L

L

0-5 (.000)

RunWithIIs	1	@Chicannhulls	/	165



Overall: 3-W Home: 1-W Road: 4-W

CHICAGO VS. WASHINGTON 2020-21 SERIES: 3 GAMES, 3-0

DATE	SITE	BULLS	WIZARDS	BULLS HI-SCORER	WIZARDS HI-SCORER	BULLS HI-REBOUND	WIZARDS HI-REBOUND	
01/01/22	WAS	120	119	Kuzma – 29	Beal – 29	Vučević – 12	Kuzma – 12	
01/07/22	CHI	130	122	LaVine – 27	Beal – 26	Vučević – 14	Kuzma – 11	
03/29/22	WAS	107	94	DeRozan – 32	Hachimura – 21	DeRozan/Williams – 7	Porzipije – 10	
TOTALS AVERAGE	WAS 3	357 119	335 111.7	Dekozan - 32	Hacnimura – 21	Dekozan/Williams – /	Porziņģis – 10	

BULLS ALL-TIME VS. WIZARDS: 129-107 (.547)

SEASON	HOME W-L	ROAD W-L	NEUTRAL W-L	SEASON	HOME W-L	ROAD NEU	TRAL '-L	SEASON	HOME W-L	ROAD I	NEUTRAL W-L
(Baltimore)				1982-83	0-3	1-2		2002-03	1-1	0-2	
1966-67	4-0	1-2	1-1	1983-84	2-1	0-3		2003-04	1-1	0-2	
1967-68	2-1	3-1		1984-85	2-0	1-2		2004-05	1-0	0-2	
1968-69	0-3	0-2	0-1	1985-86	1-2	0-2		2005-06	2-0	1-1	
1969-70	0-2	0-2	1-1	1986-87	3-0	0-3		2006-07	2-0	1-1	
1970-71	2-0	1-2		1987-88	2-1	1-2		2007-08	0-2	1-0	
1971-72	2-1	2-0	1.0	1988-89	2-0	1-1		2008-09	2-0	1-1	
1972-73	2-0	1-0	1-0	1989-90	2-0	1-1		2009-10	1-0	1-1	
(Danital)				1990-91	2-0	1-1		2010-11	2-0	2-0	
(Capital)	0.0	11		1991-92	2-0	2-0		2011-12	1-1	1-0	
1973-74	2-0	1-1		1992-93	2-0	2-0		2012-13	2-0	0-2	
(Washington)			1993-94	2-0	2-0		2013-14	0-1	1-1	
1974-75	1-1	0-2		1994-95	1-1	1-1		2014-15	1-1	1-1	
975-76	0-2	0-2		1995-96	2-0	2-0		2015-16	1-1	0-1	
1976-77	0-1	1-1		1996-97	1-0	1-1		2016-17	1-1	0-2	
1977-78	2-0	0-1		1997-98	1-1	2-0		2017-18	1-1	0-1	
1978-79	1-1	0-2		1998-99	1-0	0-2		2018-19	1-1	2-0	
1979-80	0-1	0-1		1999-00	1-1	1-1		2019-20	2-0	1-1	
1980-81	3-0	2-1		2000-01	1-1	1-0		2020-21	0-1	2-0	
1981-82	2-1	0-3		2001-02	1-1	0-2		2021-22	1-0	2-0	
1001 02	- 1	5 0						TOTALS	77-38	49-66	3-3

Biggest Win (WAS)	OFF 1 0 4 6 2 1 0 6 2		DATE 03/29/22 02/08/21 AST PF-U 7 6-0 17 9-0 12 6-0 6 1-0 13 8-0 2 6-0 0 1-0 11 8-0 11 8-0	1 1 11 1 2 9 1 5 6 2 1 1 1 4 1 1 1	SCORE 1 107-94 101-105
Biggest Win (BAL)	OFF A 0 4 6 1 0 6 2 0 1 1 1 1 0 0 0 0 1 1 0 0 0 0 0 0 0 0	DEF TOT 10 10 17 21 25 31 4 5 8 8 7 13 1 3 2 2 10 11 3 4 4 7	7 6-0 17 9-0 12 6-0 6 1-0 13 8-0 2 6-0 2 1-0 0 1-0 11 8-0	1 1 11 1 2 9 1 5 6 2 1 1 1 4 1 1 1	0 76 25.3 1 75 25.0 1 65 21.7 0 18 18.0
Norst Loss (BAL)	OFF A 0 4 6 1 0 6 2 0 1 1 1 1 0 0 0 0 1 1 0 0 0 0 0 0 0 0	DEF TOT 10 10 17 21 25 31 4 5 8 8 7 13 1 3 2 2 10 11 3 4 4 7	7 6-0 17 9-0 12 6-0 6 1-0 13 8-0 2 6-0 2 1-0 0 1-0 11 8-0	1 1 11 1 2 9 1 5 6 2 1 1 1 4 1 1 1	0 76 25.3 1 75 25.0 1 65 21.7 0 18 18.0
PLAYER	OFF A 0 4 6 1 0 6 2 0 1 1 1 1 0 0 0 0 1 1 0 0 0 0 0 0 0 0	DEF TOT 10 10 17 21 25 31 4 5 8 8 7 13 1 3 2 2 10 11 3 4 4 7	7 6-0 17 9-0 12 6-0 6 1-0 13 8-0 2 6-0 2 1-0 0 1-0 11 8-0	1 1 11 1 2 9 1 5 6 2 1 1 1 4 1 1 1	0 76 25.3 1 75 25.0 1 65 21.7 0 18 18.0
aVine 33 105 24-50 480 10-23 435 18-20 900 leftozan 33 103 27-65 AIS 244 500 19-23 826 leftozan 33 103 27-65 AIS 244 500 19-23 826 loeftozan 33 100 29-63 547 6-16 AIS 244 500 19-23 826 loeftozan 33 100 29-63 547 6-16 AIS 313 2-2 1000 loeftozan 34 19-9 18-31 545 6-11 545 6-11 545 6-10	0 4 6 1 0 6 2 0 1 1 3 1	10 10 17 21 25 31 4 5 8 8 7 13 1 3 2 2 10 11 3 4 4 7	7 6-0 17 9-0 12 6-0 6 1-0 13 8-0 2 6-0 2 1-0 0 1-0 11 8-0	1 1 11 1 2 9 1 5 6 2 1 1 1 4 1 1 1	0 76 25.3 1 75 25.0 1 65 21.7 0 18 18.0
Deficial 10 10 10 10 10 10 10 1	4 6 1 0 6 2 0 1 1 3 1 1	17 21 25 31 4 5 8 8 7 13 1 3 2 2 10 11 3 4 4 7	17 9-0 12 6-0 6 1-0 13 8-0 2 6-0 2 1-0 0 1-0 11 8-0	2 9 5 6 2 1 1 1 4 1 1 0	1 75 25.0 1 65 21.7 0 18 18.0
Aucevic 3-3 100 29-53 5.47 5-16 .313 2-2 1000 Ball 11 35 6-11 .545 6-11 .545 6-0 — White 31 99 18-31 .581 9-15 .600 5-5 1.000 Incompson (CHI) 10 17 2-3 .667 0-0 — 4-6 .667 Obsummu 3-1 79 10-17 .588 3-5 .600 3-4 .750 Oracley 10 11 4-5 .800 0-0 — -1-1 1000 Obsummu 3-1 79 10-17 .588 3-5 .600 3-4 .750 Oracley 10 11 4-5 .800 0-0 0-0 0-0 Williams 1-0 25 2-5 .400 1-1 .000 2-3 .667 -5 .683 Orecley <td>6 : 1 0 6 2 0 1 1 1 3 1 1 0 0</td> <td>25 31 4 5 8 8 7 13 1 3 2 2 10 11 3 4 4 7</td> <td>12 6-0 6 1-0 13 8-0 2 6-0 2 1-0 0 1-0 11 8-0</td> <td>5 6 2 1 1 1 4 1 1 1 0 0</td> <td>1 65 21.7 0 18 18.0</td>	6 : 1 0 6 2 0 1 1 1 3 1 1 0 0	25 31 4 5 8 8 7 13 1 3 2 2 10 11 3 4 4 7	12 6-0 6 1-0 13 8-0 2 6-0 2 1-0 0 1-0 11 8-0	5 6 2 1 1 1 4 1 1 1 0 0	1 65 21.7 0 18 18.0
Ball 1-1 35 6-11 .545 6-11 .545 0-0 — While 31 99 18-31 .581 9-15 .600 5-5 1000 Incompon (101) 10 77 2-3 .667 0-0 — 4-6 .667 Incompon (101) 10 77 2-3 .667 0-0 — 1-1 1000 Josumu 3-1 79 10-17 .588 3-5 .600 3-4 .750 Jaradley 10 11 4-5 .800 0-0 — 0-0 — Williams 10 25 2-5 .400 0-1 .000 2-3 .667 Jarasso 11 28 1-3 .333 0-1 .000 0-0 — Jebell 1-0 2 0-0 — 0-0 — 0-0 — Jebell 1-0 1 0-0 — 0-0	1 0 6 2 0 1 1 3 1	4 5 8 8 7 13 1 3 2 2 10 11 3 4 4 7	6 1-0 13 8-0 2 6-0 2 1-0 0 1-0 11 8-0	2 1 1 1 4 1 1 1 0 0	0 18 18.0
White 3-1 99 18-31 .581 9-15 .600 5-5 1000 hompson (TOT) 3-0 59 16-19 .842 0-0 4-6 .667 hompson (TOT) 3-0 59 16-19 .842 0-0 4-6 .667 deep form of the property of the	0 6 2 0 1 1 3 1	8 8 7 13 1 3 2 2 10 11 3 4 4 7	13 8-0 2 6-0 2 1-0 0 1-0 11 8-0	1 1 4 1 1 1 0 0	
thompson (TOT) 3-0 59 16-19 8-42 0-0 4-6 6-667 hompson (CHO 1-0 17 2-3 8-667 0-0 0-0 0 0-0 hompson (CHO 1-0 17 2-3 8-667 0-0 0-0 0 0-0 hompson (CHO 1-0 13 4-4 1,000 0-0 0 1-1 1,000 busummu 3-1 79 10-17 5-88 3-5 6.00 3-4 750 stradley 1-0 11 4-5 800 0-0 0 0-0 0 0-0 0 0-0 hompson (CHO 1-0 11 4-5 8.00 0-0 0 0 0-0 0 0 0-0 0 0 0-0 0 0 0-0 0 0 0-0 0	6 2 0 1 1 3 1 1	7 13 1 3 2 2 10 11 3 4 4 7	2 6-0 2 1-0 0 1-0 11 8-0	1 1 0 0	u au in/
Thompson (CHI) 1-0	0 1 1 3 1 1	2 2 10 11 3 4 4 7	0 1-0 11 8-0		2 36 12.0
Docummu	1 1 3 1 1	10 11 3 4 4 7	11 8-0	g n	1 4 4.0
Bradley 1-0 11 4-5 8.00 0-0 0-0 0 Williams 1-0 25 2-5 4.00 0-1 0.00 2-3 .667 lones 2-2 44 2-4 5.00 1-2 5.00 0-0 3.667 lones 2-2 44 2-4 5.00 1-2 5.00 0-0 3.667 lones 2-2 44 2-4 5.00 1-2 5.00 0-0 0 3.667 lones 1-0 2-0 43 3-5 6.00 1-2 5.00 0-0 0 3.669 lone 1-0 2 0-0 0-0 0 0 0-0 0 0 0-0 0 0 0-0 0	1 3 1 1	3 4 4 7		2 0	0 9 9.0
Williams	3 1 1 0	4 7	1 1-11		1 26 8.7
Source Color Col	1 1 0			0 0	2 8 8.0
Brown	1 0	/	0 1-0 3 7-0	1 0 1 3	0 6 6.0 2 11 5.5
Caruso 11 28 1.3 .333 0.1 .000 0-0 — Bell 140 28 1.3 .333 0.1 .000 0-0 — Jocal 1-0 3 0-0 — 0-0 — 0-0 — McKinnie 10 1 0-0 — 0-0 — 0-0 — Mickinnie 10 12 0-4 .000 0-4 .000 0-0 — Homons 10 12 0-4 .000 0-4 .000 0-0 — BBULS 3 720 129-254 .508 38-85 .447 55-64 .859 MIZARDS 3 720 129-254 .508 19-77 .247 58-69 .841 ZOZ21-2022 SEASON SERIES (0-3) WASHINGTON WIZARDS 2 .859 .841 ZOZ21-2022 SEASON SERIES (0-3) .867 .84 .250 .248 .25	0	6 7	3 /-U 1 4-0		2 II 5.5 0 7 3.5
Seel		3 3	4 1-0	3 1	0 / 3.5
Cook		0 1	0 2-0		0 0 0.0
Simonovic 10	1	0 1	0 1-0	1 0	0 0 0.0
Thomas	0	0 0	0 0-0	0 0	0 0 0.0
BULLS 3 720 132-260 5.08 19-77 247 55-64 8.59	0	0 0	0 1-0	0 1	0 0 0.0
NUTABRON 18 1720 129-254 508 19-71 247 50-69 8.41	0	0 0	0 1-0	0 0	0 0 0.0
PLAYER G-GS MIN FG-FGA PCT 3FG-FGA PCT FT-FTA PCT PC		99 121 98 121	77 59 79 54		8 357 119.0 1 15 335 111.7 1
Beal 2-2 77 17-34 5.00 2-8 250 17-19 8.95 Muzma 2-2 75 19-35 5.43 2-9 222 10-13 769 Dinwiddie 1-1 31 8-10 800 2-3 .867 3-4 750 Dinwiddie 1-1 31 4-9 .444 1-3 .333 9-9 1000 Porzingis (MAS)H 2-9 6-14 .429 0-3 .000 2-2 1000 Pozingis (WAS)H 2-9 6-14 .429 0-3 .000 2-2 1000 Pozingis (WAS)H 2-9 6-14 .429 0-3 .000 2-2 1000 Pozingis (WAS)H 2-9 6-14 .429 0-3 .000 2-2 1000 Salford 3-2 6-6 7-24 .708 0-1 .000 1-4 .250 Avdija 3-2 86 11-28 .393 2-14 .14	VS. CHIC	CAGO			
Kuzma 2-2 75 19-35 .543 2-9 .222 10-13 .769 Hachimura 11 31 8-10 .800 2-3 .667 3-4 .750 Dimiwiddie 11 31 4-9 .444 1-3 .333 9-9 1,000 Drozingis (TUDT) 2-2 61 15-30 .500 2-6 .333 4-4 1,000 Porzingis (WAS)1-1 29 6-14 .429 0-3 .000 2-2 1,000 Salford 3-2 66 17-24 .708 0-1 .000 1-4 .250 Avrija 3-0 82 13-26 .500 3-13 .231 3-3 1,000 Kispert 3-2 86 11-28 .393 .244 .143 .55 1,000 Morrore 10 14 4-7 .571 0-0 .000 Silil 2-0 42	OFF I	DEF TOT 5 5	AST PF-D 23 5-0		BLK PTS AVG 0 53 26.5
Hachimura 1-1 31 8-10 .800 2-3 .667 3-4 .750 Dimwiddie 1-1 31 4-9 .444 1-3 .333 9-9 1.000 Porzingis (TOT) 2-2 61 15-30 .500 2-6 .333 4-4 1.000 Porzingis (WAS)1-1 29 6-14 .429 0-3 .000 2-2 1.000 Caldwell-Pope 3-3 97 19-38 .500 6-16 .375 3-4 .750 Caldwell-Pope 3-3 97 19-38 .500 6-16 .375 3-4 .750 Caldwell-Pope 3-3 97 19-38 .500 3-13 .231 3-3 1.000 Kispert 3-2 86 17-24 .708 0-1 .000 1-4 .250 Kispert 3-2 86 11-28 .393 2-14 .143 5-5 1.000 Monroe 1-0 14 4-7 .571 0-0 0-0 Cili 2-0 42 3-7 .429 1-3 .333 3-4 1.000 Smith (TOT) 2-0 37 5-14 .357 0-2 .000 0-0 Smith (WAS) 1-0 23 4-10 .400 0-2 .000 0-0 Holiday 1-0 13 1-4 .250 0-0 0-0 Warsemaker (TOT) 2-0 15 0-1 .000 0-0 0 4-4 1.000		22 23	5 6-0		1 50 25.0
Porzingis (TOT) 2-2 61 15-30 .500 2-6 .333 4-4 1000 Porzingis (WAS)H-1 29 6+4 .429 0-3 .000 2-2 1000 Caldwell-Pope 3-3 97 19-38 .500 6-16 .375 3-4 .750 Bafford 3-2 66 17-24 .708 0-1 .000 1-4 .250 Avdija 3-0 82 13-26 .500 3-13 .231 .33 1,000 Kispert 3-2 86 11-28 .393 .244 .143 .55 1,000 Monroe 1-0 14 4.7 .571 0-0 -0 Smith (TOT) 2-0 37 5-14 .357 0-2 .000 0-0 Smith (WAS) 1-0 23 4-10 .400 0-2 .000 0-0 Foliday 1-0 4 1-1	1	3 4	0 1-0		0 21 21.0
Porzingis (WAS)1-1 29 6-14 4.29 0-3 .000 2-2 1000 Caldwell-Pope -33 97 19-38 .500 6-16 .375 3-4 .750 Gafford 3-2 66 17-24 .708 0-1 .000 1-4 .250 Avdija 3-0 82 13-26 .500 3-13 .231 .33 .1000 Kispert 3-2 86 11-28 .393 .244 .143 .5-5 1,000 Monroe 1-0 14 4-7 .571 0-0 -0-0 Smith (TOT) 2-0 37 5-14 .357 0-2 .000 0-0 Holiday 1-0 23 4-10 .400 0-2 .000 0-0 Todd 1-0 4 1-1 1,000 0-0 0-0 Warramasker (TOT) 2-0 15 0-1 .000	1	2 3	4 1-0	2 2	0 18 18.0
Caldwell-Pope 3-3 97 19-38 5.00 6-16 3.75 3-4 7.50 Salfrord 3-2 66 7-24 708 0-1 0.00 1-4 250 Avdija 3-0 82 13-26 5.00 3-13 231 3-3 1000 Kispert 3-2 86 11-28 393 2-14 1.43 5-5 1000 Monroe 1-0 14 4-7 .571 0-0 0-0 Smith (T0T) 2-0 42 3-7 429 1-3 3.33 44 1000 Smith (WAS) 1-0 23 410 400 0-2 .000 0-0 Holiday 1-0 13 1-4 250 0-0 0-0 Wareamasker (T0T) 2-0 15 0-1 .000 0-0 4-4 1000		18 22	6 6-0		3 36 18.0
Bafford 3-2 66 17-24 7.08 0-1 .000 1-4 250 Vedija 3-0 82 13-26 .500 3-13 .231 .33 1000 Kispert 3-2 86 11-28 .393 .214 .143 .55-5 10.00 Monroe 1-0 14 4-7 .571 0-0 0-0 Sill 2-0 42 3-7 .429 1-3 .333 .44 1.000 Smith (TOT) 2-0 37 5-14 .357 0-2 .000 0-0 Holiday 1-0 13 1-4 .250 .0-0 0-0 Hodd 1-0 4 1-1 1,000 0-0 0-0 Arrow 1-0 4 1-1 1,000 0-0 0-0 Holiday 1-0 4 1-1 1,000	1	9 10	5 2-0		3 14 14.0
Avdija 3-0 82 13-26 .5.00 3-13 .231 3-3 1.000 (kispetr 3-2 86 11-28 .393 2-14 .143 5-5 1.000 Monroe 1-0 14 4-7 .571 0-0 00 1.000 Monroe 1-0 3-7 .571 0-0 0 00 1.000 Monroe 1-0 3-7 .544 3-57 0-2 .000 0-0 0 1.000 Monroe 1-0 3-7 .544 3-57 0-2 .000 0-0 0 1.000 Monroe 1-0 3-7 .544 3-57 0-2 .000 0-0 0 1.000 0-0 0-0 0 1.000 0-0 0-0 0 1.000 0-0 0-0 0 1.000 0-0 0-0 0 1.000 0-0 0-0 0 1.000 0-0 0-0 0 1.000 0-0 0-0 0 0-0 0 1.000 0-0 0-0 0 0-0 0 1.000 0-0 0-0 0 0-0 0 1.000 0-0 0-0 0 0 0-0 0	1	11 12	5 3-0		1 47 15.7
Kispiert 3-2 86 11-28 3.93 2-14 1.43 5-5 1.000 Monroe 1-0 14 4-7 .571 0-0		10 20 14 15	3 6-0 5 12-1		3 35 11.7 1 32 10.7
Monroe 1-0 14 4-7 .571 0-0 0-0 Sill 2-0 42 3-7 .429 1-3 .333 4-4 1.000 Smith (TOT) 2-0 37 5-14 .357 0-2 .000 0-0 Holiday 1-0 13 1-4 .250 0-0 0-0 Horidad 1-0 4 1-1 1000 0-0 0-0 Wareamaker (TOT) 2-0 15 0-1 .000 0-0 4-4 1.000	1	5 6	2 4-0		2 29 9.7
Gill 2-0 42 3-7 429 1-3 333 4-4 1000 Smith (T0T) 2-0 37 5-14 357 0-2 .000 0-0 Holiday 1-0 13 1-4 .250 0-0 0-0 Iodd 1-0 4 1-1 1,000 0-0 0-0 Wareamaker (T0T) 2-0 15 0-1 .000 0-0 0-0 4-4 1,000	4	3 7	1 1-0		1 8 8.0
Smith (TOT) 2-0 37 5-14 357 0-2 .000 0-0	1	4 5	3 7-0		0 11 5.5
Holiday 1-0 13 1-4 .250 0-0 0-0 Todd 1-0 4 1-1 1.000 0-0 0-0 Wanamaker (TOT) 2-0 15 0-1 .000 0-0 4-4 1.000	1	3 4	8 0-0	1 3	2 10 5.0
Fodd 1-0 4 1-1 1.000 0-0 0-0 Wanamaker (TOT) 2-0 15 0-1 .000 0-0 4-4 1.000	0	2 2	4 0-0		2 8 8.0
Wanamaker (TOT) 2-0 15 0-1 .000 0-0 4-4 1.000	0	1 1	5 0-0		0 2 2.0
	0	2 2	0 0-0		0 2 2.0
	0	2 2 0 0	0 1-0 0 2-0		0 4 2.0 0 2 2.0
Vaters (TOT) 1-0 8 1-2 500 0-0	0	0 0	0 2-0		0 2 2.0
Satoransky (TOT) 2-1 33 1-6 .167 0-1 .000 1-2 .500	0	3 3	10 3-0		1 3 1.5
Satoransky (WAS) 1-1 25 1-4 .250 0-1 .000 1-2 .500	Ö	3 3	10 3-0		1 3 3.0
lohnson 1-0 3 0-0 0-0 0-0	0	0 0	0 0-0	0 0	0 0 0.0
Neto 2:0 13 0:1 .000 0:1 .000 0:0 Nizards 3 720 129-254 .508 19-77 .247 58-69 .841	1	2 3 98 121	4 1-0 79 54 -		0 0 0.0 15 335 111.7 1
NICARUS 3 720 129°294 .506 19°77 .247 56°65 .641 NULLS 3 720 132°260 .508 38°85 .447 55°64 .859		98 121 99 121		-1 23 41 -0 24 39	15 335 111.7 1 8 357 119.0 1
BULLS VS. WIZARDS IN OVERTIME:					
			LOCATION	SCORE	W-L
	DATE		Chicago	99-100	L
	11/05/95		Washington		W
1/11/83 (20T) Washington 124-125 L	11/05/95 12/30/99	IT)	Chicago	121-119	W
	11/05/95 12/30/99 01/15/10 (20		Chicago	126-120	W
01/06/84 Washington 89-96 L	11/05/95 12/30/99		Washington		W

LEADER

AUTOMOTIVE GROUP

TOGETHER WE LEAD


























TRANSPARENT PRICING.
NO DEALER ADD-ONS.
LOWEST PRICES.

LeaderAuto.com



musi fu	เมเจ		
Game (4 OT)	168	at ATL	03/01/19
Game	155	vs. PHX	12/04/90
Half	86	vs. PHX (2nd)	12/04/90
Qtr.	49	vs. TOR (4th)	12/22/14
ŌΤ	20*	vs. PHX	02/24/17

MOST FIFI D GOALS MADE

111001	ILLD GOIL	LO IIIIIDE		
Game	67	vs. PHX	12/04/90	
Half	35	vs. PHX (2nd)	12/04/90	
Qtr.	21	vs. DET (4th)	02/08/68	
OT	7*	vs. KC	01/25/80	

MOST FIELD GOALS ATTEMPTED

0	101	DAI	00/40/07	
Game	131	vs. BAL	03/10/67	
Half	71	at DET (2nd)	03/23/69	
ПИП	/1			
Otr.	38*	at DET (3rd)	03/23/69	
OT	14	at HOU (1st)	02/03/17	

HIGHEST FIELD GOAL PERCENTAGE

Game	.705(43 61)	at GS	12/02/81	
Half	.785(33 42)	vs. GS (2nd)	02/23/85	
Otr.	.895 (17 19)*	at LAC (3rd)	11/26/91	
OT	1.000 (5 5)	vs. POR	02/26/10	

MOST FRFF THROWS MADE

Game	56	vs. PHX	01/08/70
Half	36	vs. PHX (2nd)	01/08/70
Qtr.	22	vs. DEN (4th)	12/29/78
OT	14	at ORL	04/17/06

MOST FREE THROWS ATTEMPTED

Game	71	vs. PHX	01/08/70	_
Half	48	vs. PHX (2nd)	01/08/70	
Qtr.	27	vs. PHX (4th)	01/08/70	
ÕT	16	at ORL	04/17/06	

HIGHEST FREE THROW PERCENTAGE

Pct.	1.000 (25-25)	at CHA	02/02/19
	1.000 (25-25)	at HOU	02/09/77

MOST 3 POINT FIELD GOALS MADE

Game Half	25 14	vs. NOP vs. NOP (1st)	02/10/21 02/10/21	
Qtr.	10*	vs. NOP (1st)	02/10/21	
OT	3	vs. WAS (1st)	03/20/19	

MOST 3 POINT FIELD GOALS ATTEMPTED

	·		
Game (4 OT)	48	at ATL	03/01/19
Game	47*	vs. NOP	02/10/21
Half	27*	vs. POR (1st)	01/30/21
Otr.	17*	at WAS (2nd)	02/11/20
ÔT	7	vs. MIN	11/07/15

HIGHEST 3-POINT FIFI D GOAL PERCENTAGE

mune	0 1 01111 1	ILLD GOIL I	LIIULIIIIUL
Pr.t	.824 (14-17)	vs RNS	12/17/05

MINOT REROUNDS

mooi i	ILDUUIIDU			
Game	82	vs. LAL	02/12/71	
Half	49	at LAL (2nd)	03/02/73	
Otr.	27*	vs. PHX (4th)	01/08/70	
ŇΤ	10*	vs DFT (2nd)	12/18/15	

MOST OFFENSIVE REBOUNDS

Game	33*	vs. LAC	12/23/97
Half	21	vs. LAC (2nd)	12/23/97
Qtr.	13*	vs. LAC (3rd)	12/23/97
OT	6	vs. DET (2nd)	12/18/15

MOST DEFENSIVE REBOUNDS

- (,			
Game (4 OT)	51	at ATL	03/01/19
Game (OT)	51	vs. GSW	02/28/04
Game	49	vs. GSW	02/23/94
Half	28*	at BKN (1st)	01/29/19
Qtr.	18*	at BKN (1st)	01/29/19
OT	8*	at PHX	11/24/10

MOST ASSISTS

וווטטוו	טוטוטטו			
Game	52	vs. ATL	03/20/71	
Half	29	vs. ATL (2nd)	03/20/71	
Qtr.	16	vs. ATL (4th)	03/20/71	
OT	5*	vs. IND (1st OT)	01/04/19	

MOST PERSONAL FOLLS

IIIOUI I	LIIUUIIN	L I UULU		
Game (OT)	44	vs. DET	11/21/87	
Game	41	at LAL	11/19/99	
Half	24*	at NY (2nd)	11/30/05	
Otr.	16	at PHI (4th)	02/25/83	
	16	at SA (4th)	03/14/02	
OT	9*	vs. CLE	10/31/14	

MOST DISCULAL IFICATIONS

moor brogorizarionio				
Game (40T)	5	at POR	03/16/84	

MOST STEALS

Game	21	at KC	10/10/73	
Half	12*	vs. MIL (2nd)	12/19/80	
Qtr.	8*	vs. DEN (4th)	03/26/01	
OT	3	vs. CLE	03/31/05	

MOST TURNOVERS

Game (OT)	38	vs. PHX	10/27/78	
Game	34	Multiple		
Half	23	vs. NJ (1st)	03/13/79	
Qtr.	16	vs. NJ (1st)	03/13/79	
OT	6	vs. PHI	12/12/81	

MOST RI OCKED SHOTS

III U U I	DEGOINED C	,,,,,,,,,,,,,,,,,,,,,,,,,,,,,,,,,,,,,,,		
Game	18*	vs. DEN	01/01/15	
Half	13	at CLE (2nd)	01/20/12	
Qtr.	9	at CLE (4th)	01/20/12	
OT	3*	at ORL (3rd)	01/15/14	

MOST TECHNICALS

Game	6	at BOS	02/02/72	

MOST CONSECUTIVE POINTS

Game	26 (2-28)	vs. CLE	12/15/90
Start of Game	20 (20-0)	at CHA	04/05/96
ΠT	15 (124-139)	vs DFT	02/12/85

MOST CONSECUTIVE FREE THROWS

0 Compo			TE THEE THINGH		
vs. DET (6) 03/05/68	2 Games	38	at DET (32) vs. DET (6)	03/03/68 03/05/68	

12/10/77 2nd Qtr. (7 7); 3rd Qtr. (8 8); 4th Qtr. (18 18)

MOST CONSECUTIVE WINS

Year	18	12/29/95 vs. IND – 02/02/96 at LAL
Home	37	11/03/95 vs. CHA – 04/04/96 vs. MIA
Road	9	01/04/96 at CHA – 02/02/96 at LAL

MOST CONSECUTIVE LOSSES

01/08/01 vs. DAL - 02/06/01 at PHX

MOST OT GAMES WON

MOST CONSECUTIVE 3 POINT FIELD GOALS

8 vs. NOP (1st qtr.) 02/10/21 11:29 PATRICK WILLIAMS, 10:21 COBY WHITE. 8:41 GARRETT TEMPLE, 7:19 GARRETT TEMPLE, 5:07 ZACH LAVINE, 4:33 DENZEL VALENTINE,

3:51 ZACH LAVINE, 2:57 ZACH LAVINE

MOST PERSONAL FOULS BOTH TEAMS

Game (40T)	87	CHI (43) at POR (44)	03/16/84

BIGGEST WIN			
130-74 (56 points)	vs. POR	02/20/76	

REGULAR SEASON RECORDS (FEWEST)

FFWFST POINTS SCORED

ILIILU	יוווט ו ו	JUUIILD		
Game	49	vs. MIA	04/10/99	
Half	23*	vs. MIA (1st)	04/10/99	
Qtr.	6*	at NJ (3rd)	11/27/01	
ΠT	Π	vs. MIN	11/07/15	

FEWEST FIELD GOALS MADE

Game	18	vs. MIA	04/10/99	
Half	6	vs. HOU (2nd)	11/03/18	
Otr.	O	vs. KC (at PHI) (2nd)	12/28/77	
ÑΤ	N*	vs MIN	11/07/15	

FEWEST FIELD GOALS ATTEMPTED

Game	58*	at MIA	03/30/00	-
Half	27*	at MIL (1st)	01/10/14	
Qtr.	10*	vs. NJ (4th)	11/07/81	
OT	4*	vs. WAS (1st)	03/20/19	

LOWEST FIELD GOAL PERCENTAGE

Game	.234 (18-77)	vs. MIA	04/10/99	_
Half	.167 (7-42)	vs. WAS (1st)	01/19/02	
Qtr.	.000 (0 15)	at KC (2nd)	01/10/80	
OT	.000 (0 6)	at PHI	12/26/77	

FEWEST FREE THROWS MADE

Game	2	vs. SEA	03/13/73	Π
Half	0*	at IND (2nd)	12/04/18	
Qtr.	0*	vs. BOS (3rd)	01/25/21	
ΠT	Π	Multiple		

FEWEST FREE THROWS ATTEMPTED

Game	4	at MIL	02/04/12
Half	0*	at IND (2nd)	12/04/18
Qtr.	0*	vs. BOS (3rd)	01/25/21
ΠT	Π	Multinle	

LOWEST FREE THROW PERCENTAGE

Game	.316 (6-19)	at MIL	12/10/94
OT	286 (6-21)	at MII	01/10/03

FEWEST REBOUNDS

Game	21	vs. ORL	12/01/10	
Half	8	at SAC (2nd)	02/03/14	
Qtr.	1	vs. PHI (3rd)	02/10/83	
ŇΤ	1*	at MIL (1st OT)	N3/N3/N1	

FEWEST OFFENSIVE REBOUNDS

Game	1	at ORL (in Mexico)	12/13/18	
Half	0*	at DET (2nd)	03/09/22	
Qtr.	0*	vs. CHA (4th)	04/08/22	
ĤΤ	Π	Multinle		

FEWEST DEFENSIVE REBOUNDS

Game	14*	vs. ORL	12/01/10
Half	4	vs. NY (2nd)	11/03/99
Qtr.	0*	at PHO (1st)	01/29/02
OT	0	Multiple	

FFWFST ASSISTS

ILIILU	ו הוטטוטו ו	,		
Game	8*	at UTA	11/17/16	
Half	2	Multiple		
Qtr.	0	Multiple		
OT	0*	at TOR	02/03/22	

FEWEST PERSONAL FOULS

Game	7*	at NO	02/07/15		
Half	1	vs. ATL (2nd)	02/11/14		
Qtr.	0*	at POR (1st)	01/09/19		
OT	0*	at NYK (2nd)	11/05/18		

FEWEST STEALS

0	at BOS	03/24/76	
0	Multiple		
0*	at MIN (1st)	04/10/22	
0	Multiple		
	0	O Multiple O* at MIN (1st)	0 at BOS 03/24/76 0 Multiple 0* at MIN (1st) 04/10/22

FEWEST TURNOVERS

Game	3*	vs. NY	03/02/14	
Half	0*	vs. NYK (1st)	03/23/16	
Qtr.	0*	vs. MIA (1st)	04/02/22	
OT	0	Multiple		

FEWEST BLOCKED SHOTS

Game	0*	at PHX	03/18/22	
Half	0*	vs. CHA (1st)	04/08/22	
Qtr.	0*	at MIN (1st)	04/10/22	
ΠT	Π	Multinle		

FEWEST FIELD GOAL ATTEMPTS BOTH TEAMS

Game 132 CHI (65) vs. NY (67) 12/27/83

MOST CONSECUTIVE LOSSES

Year	16	01/08/01 - 02/06/01
Home	11	12/26/18 - 02/11/19
Road	25	12/21/00 - 04/10/01

BIGGEST LOSS

56 points (77-133) vs BOS 12/08/18

^{*} most recently

INDIVIDUAL REGULAR-SEASON RECORDS

	<u>Points</u>		- 015	00/00/22			AL FOULS		
me (OT)		Michael Jordan	at CLE	03/28/90	Game	6	Multiple	. DET (0 . A)	00/00#5
ne	61	Michael Jordan	vs. ATL	04/16/87	Half	6*	Joakim Noah	at DET (2nd)	02/20/15
	40	Jimmy Butler	at TOR (2nd)	01/03/16	Qtr.	6	Michael Jordan	vs. DET (4th)	01/31/89
	30	Michael Jordan	at DEN (4th)	11/26/89	OT	3	Multiple		
	13	Jimmy Butler	vs. DET (4th)	12/18/15	млет	STEALS			
OST I	MINUTE:	S			Game	10	Michael Jordan	vs. NJ	01/29/88
ne (3 01	T) 60	Jimmy Butler	at ORL	01/15/14	Half	8	Michael Jordan	at BOS (1st)	11/09/88
ост і	EIEI D C				Qtr.	6	Michael Jordan	vs. NJ (3rd)	01/29/88
e (OT)		DALS MADE Michael Jordan	vs. ORL	01/16/93	OT	2	Multiple		
B (UI)	24	Michael Jordan	vs. PHI	11/16/88	MOST	TURNOV	ERS		
	15	Michael Jordan	vs. ORL (1st)	01/16/93	Game	12*	Scottie Pippen	at HOU	01/30/96
f	11*	Michael Jordan	vs. ORL (1st)	01/16/93	Half	7	Multiple		
	5	Jimmy Butler	vs. DET (4th)	12/18/15	Qtr.	5*	Pau Gasol	vs. HOU (1st)	03/05/16
net i	FIFI N GI	DALS ATTEMPTE	:n		OT	3	Jamal Crawford	at DET	04/09/0
ne (OT)		Michael Jordan	vs. ORL	01/16/93	MOST	RI NCKF	D SHOTS		
ne	43*	Michael Jordan	vs. HOU	01/15/87	Game (OT)		Nate Thurmond	vs. ATL	10/18/74
lf	24*	Michael Jordan	vs. ORL (2nd)	01/16/93		11*	Joakim Noah	VS. ATL VS. PHI	
	16*	Bob Love	at BOS (3rd)	12/29/72	Game				02/28/13
	8	Michael Jordan	vs. SEA	02/23/88	Half	9	Artis Gilmore	vs. ATL (2nd)	12/20/77
	U	MIPHIGELYNINGII	vo. ULA	02/20/00	Qtr.	6*	Artis Gilmore	vs. DET (3rd)	02/07/81
GHES	ST FIELD	GOAL PERCENT	TAGE (MIN. 1	5 FGA)	OT	3*	Taj Gibson	vs. NO (1st)	12/02/13
е	.941 (16-1		vs. CHA	02/23/91	MOST	TECHNIC	CALS		
OST I	FREE TH	ROWS MADE			Game	3	Dick Motta	vs. BOS (at NY)	10/29/68
16	26	Michael Jordan	vs. NJ	02/26/87		3	Dick Motta	vs. SEA	02/02/71
	20	Michael Jordan	at MIA (2nd)	12/30/92					
f	14*	Michael Jordan	at MIA (4th)	12/30/92	MOST	CONSEC	UTIVE POINTS		
	8				Game	23	Michael Jordan	vs. ATL	04/16/87
	Ö	Kirk Hinrich	at ORL	04/17/06	Qtr.	18	Michael Jordan	vs. NY (4th)	11/21/86
петі	EDEE TU	DOWE ATTEMEN	ren		QII. OT	9	Chet Walker	VS. INT (4111) VS. LAL	01/10/70
1 31 I e	P KEE IMI 27	ROWS ATTEMP1 Michael Jordan	vs. NJ	02/26/87		_			31110170
5	23	Michael Jordan	vs. NJ at MIA (2nd)	12/30/92	MOST		UTIVE FIELD GOA		
	16	Michael Jordan	at MIA (4th)	12/30/92	Game	14	Elton Brand	vs. WAS	04/13/00
	10	Kirk Hinrich	at ORL	04/17/06					, 10, 00
				0 1/11/00			UTIVE FREE THR		
	3 POINT	FIELD GOALS M	ADE		MOST 49		bers at HOU (last 2)	01/14/81	
10	3 POINT 13	FIELD GOALS M Zach Lavine	ADE at CHA	11/23/19			bers at HOU (last 2) vs. POR (2 2)	01/14/81 01/16/81	
ne	3 POINT 13 9	FIELD GOALS IM Zach Lavine Zach Lavine	ADE	11/23/19 11/23/19			bers at HOU (last 2) vs. POR (2 2) vs. CLE (2 2)	01/14/81 01/16/81 01/17/81	
OST 3 me If	3 POINT 13 9	FIELD GOALS IM Zach Lavine Zach Lavine	ADE at CHA at CHA (2nd)	11/23/19 11/23/19			bers at HOU (last 2) vs. POR (2 2)	01/14/81 01/16/81	
ne f	3 POINT 13 9 7	FIELD GOALS M Zach Lavine Zach Lavine Zach Lavine	ADE at CHA at CHA (2nd) at CHA (4th)	11/23/19 11/23/19 11/23/19			bers at HOU (last 2) vs. POR (2 2) vs. CLE (2 2)	01/14/81 01/16/81 01/17/81 01/20/81	
ne f	3 POINT 13 9	FIELD GOALS IM Zach Lavine Zach Lavine	ADE at CHA at CHA (2nd)	11/23/19 11/23/19			bers at HOU (last 2) vs. POR (2 2) vs. CLE (2 2) vs. IND (0 0) at DET (2 2)	01/14/81 01/16/81 01/17/81 01/20/81 01/22/81	
ne f	13 9 7 2*	FIELD GOALS M ZACH LAVINE ZACH LAVINE ZACH LAVINE Kris Dunn	at CHA at CHA (2nd) at CHA (4th) vs. WAS	11/23/19 11/23/19 11/23/19			bers at HOU (last 2) vs. POR (2 2) vs. CLE (2 2) vs. IND (0 0) at DET (2 2) vs. DAL (6 6)	01/14/81 01/16/81 01/17/81 01/20/81 01/22/81 01/23/81	
ne f	3 POINT 13 9 7 2*	FIELD GOALS M ZACH LAVINE ZACH LAVINE ZACH LAVINE Kris Dunn	at CHA at CHA (2nd) at CHA (4th) vs. WAS	11/23/19 11/23/19 11/23/19 03/20/19			bers at HOU (last 2) vs. POR (2 2) vs. CLE (2 2) vs. IND (0 0) at DET (2 2) vs. DAL (6 6) at ATL (4 4)	01/14/81 01/16/81 01/17/81 01/20/81 01/22/81 01/23/81 01/24/81	
ne f OST 3	13 9 7 2*	FIELD GOALS M ZACH LAVINE ZACH LAVINE ZACH LAVINE Kris Dunn FIELD GOALS A COBY WHITE	at CHA at CHA (2nd) at CHA (4th) vs. WAS	11/23/19 11/23/19 11/23/19 11/23/19 03/20/19			bers at HOU (last 2) vs. POR (2 2) vs. CLE (2 2) vs. IND (0 0) at DET (2 2) vs. DAL (6 6) at ATL (4 4) vs. GS (2 2)	01/14/81 01/16/81 01/17/81 01/20/81 01/22/81 01/23/81 01/24/81 01/27/81	
ne f	3 POINT 13 9 7 2*	FIELD GOALS M ZACH LAVINE ZACH LAVINE ZACH LAVINE Kris Dunn	at CHA at CHA (2nd) at CHA (4th) vs. WAS	11/23/19 11/23/19 11/23/19 11/23/19 03/20/19			bers at HOU (last 2) vs. POR (2 2) vs. CLE (2 2) vs. IND (0 0) at DET (2 2) vs. DAL (6 6) at ATL (4 4) vs. GS (2 2) vs. BOS (4 4)	01/14/81 01/16/81 01/17/81 01/20/81 01/22/81 01/23/81 01/24/81 01/27/81 01/29/81	
ne OST 3 ne	3 POINT 13 9 7 2* 3 POINT 17* 13	FIELD GOALS M ZACH LAVINE ZACH LAVINE ZACH LAVINE Kris Dunn FIELD GOALS A GOBY WHITE ZACH LAVINE	at CHA at CHA (2nd) at CHA (4th) vs. WAS TTEMPTED vs. NOP at CHA (2nd)	11/23/19 11/23/19 11/23/19 03/20/19 02/10/21 11/23/19			bers at HOU (last 2) vs. POR (2 2) vs. CLE (2 2) vs. IND (0 0) at DET (2 2) vs. DAL (6 6) at ATL (4 4) vs. GS (2 2) vs. GS (2 2) vs. DG (4 4) at CLE (5 5)	01/14/81 01/16/81 01/17/81 01/20/81 01/22/81 01/23/81 01/24/81 01/27/81 01/29/81 02/04/81	
ne f OST 3 ne f	3 POINT 13 9 7 2* 3 POINT 17* 13 9	FIELD GOALS M ZACH LAVINE ZACH LAVINE ZACH LAVINE Kris Dunn FIELD GOALS A COBY WHITE ZACH LAVINE ZACH LAVINE ZACH LAVINE	at CHA (2nd) at CHA (4th) vs. WAS TEMPTED vs. NOP at CHA (2nd) at CHA (2th) at CHA (2th) at CHA (2th)	11/23/19 11/23/19 11/23/19 03/20/19 02/10/21 11/23/19 11/23/19			bers at HOU (last 2) vs. POR (2 2) vs. CLE (2 2) vs. INO (0 0) at DET (2 2) vs. DAL (6 6) at ATI (4 4) vs. GS (2 2) vs. BOS (4 4) at CLE (5 5) vs. NY (4 4)	01/14/81 01/16/81 01/17/81 01/20/81 01/22/81 01/23/81 01/23/81 01/27/81 01/29/81 02/04/81 02/06/81	
ne OST 3 ne	3 POINT 13 9 7 2* 3 POINT 17* 13	FIELD GOALS M ZACH LAVINE ZACH LAVINE ZACH LAVINE Kris Dunn FIELD GOALS A GOBY WHITE ZACH LAVINE	at CHA at CHA (2nd) at CHA (4th) vs. WAS TTEMPTED vs. NOP at CHA (2nd)	11/23/19 11/23/19 11/23/19 03/20/19 02/10/21 11/23/19			bers at HOU (last 2) vs. POR (2 2) vs. CLE (2 2) vs. INO (0 0) at DET (2 2) vs. DAL (6 6) at ATL (4 4) vs. GS (2 2) vs. BOS (4 4) at CLE (5 5) vs. NY (4 4) vs. DET (2 2)	01/14/81 01/16/81 01/17/81 01/20/81 01/22/81 01/23/81 01/24/81 01/29/81 02/06/81 02/06/81	
0 57 3 1e	3 POINT 13 9 7 2* 3 POINT 17* 13 9 4	FIELD GOALS M ZACH LAVINE ZACH LAVINE ZACH LAVINE Kris Dunn FIELD GOALS A COBY WHITE ZACH LAVINE BEN GORDON	at CHA (2nd) at CHA (4th) vs. WAS TEMPTED vs. NOP at CHA (2nd) at CHA (2th) at CHA (2th) at CHA (2th)	11/23/19 11/23/19 11/23/19 03/20/19 02/10/21 11/23/19 11/23/19			bers at HOU (last 2) vs. POR (2 2) vs. CLE (2 2) vs. LLE (2 2) vs. IND (0 0) at DET (2 2) vs. DAL (6 6) at ATL (4 4) vs. GS (2 2) vs. BOS (4 4) at CLE (5 5) vs. NY (4 4) vs. DET (2 2) at MIL (11)	01/14/81 01/16/81 01/17/81 01/20/81 01/22/81 01/23/81 01/24/81 01/29/81 02/06/81 02/06/81 02/06/81 02/06/81	
ne f OST 3 ne f	3 POINT 13 9 7 2* 3 POINT 17* 13 9 4	FIELD GOALS M ZACH LAVINE ZACH LAVINE ZACH LAVINE Kris Dunn FIELD GOALS A COBY WHITE ZACH LAVINE ZACH LAVINE BEN GORDON	at CHA at CHA (2nd) at CHA (4th) vs. WAS TTEMPTED vs. NDP at CHA (2nd) at CHA (4th) at GSW	11/23/19 11/23/19 11/23/19 11/23/19 03/20/19 02/10/21 11/23/19 11/23/19 02/09/07			bers at HOU (last 2) vs. POR (2 2) vs. CLE (2 2) vs. UNO (0 0) at DET (2 2) vs. DAL (6 6) at ATL (4 4) vs. GS (2 2) vs. BOS (4 4) at CLE (5 5) vs. NY (4 4) vs. DET (2 2) at MIL (11) vs. KC (12 12)	01/14/81 01/16/81 01/17/81 01/20/81 01/22/81 01/23/81 01/24/81 01/27/81 02/04/81 02/06/81 02/06/81 02/06/81 02/06/81	
ne f OST 3 ne f OST 1	3 POINT 13 9 7 2* 3 POINT 17* 13 9 4 REBOUN 37	FIELD GOALS M ZACH LAVINE ZACH LAVINE ZACH LAVINE KRIS DUNN FIELD GOALS A COBY WHITE ZACH LAVINE ZACH LAVINE BEN GORDON TOM BOERWINKIE	ADE at CHA (2nd) at CHA (2nd) at CHA (4th) vs. WAS TTEMPTED vs. NOP at CHA (2nd) at CHA (4th) at GSW vs. PHO	11/23/19 11/23/19 11/23/19 11/23/19 03/20/19 02/10/21 11/23/19 11/23/19 02/109/107			bers at HOU (last 2) vs. POR (2 2) vs. CLE (2 2) vs. LLE (2 2) vs. IND (0 0) at DET (2 2) vs. DAL (6 6) at ATL (4 4) vs. GS (2 2) vs. BOS (4 4) at CLE (5 5) vs. NY (4 4) vs. DET (2 2) at MIL (11)	01/14/81 01/16/81 01/17/81 01/20/81 01/22/81 01/23/81 01/24/81 01/29/81 02/06/81 02/06/81 02/06/81 02/06/81	
ne f OST 3 ne f OST 1	3 POINT 13 9 7 2* 3 POINT 17* 13 9 4 REBOUN 37 21*	ZACH LAVINE ZACH LAVINE ZACH LAVINE ZACH LAVINE Kris Dunn FIELD GOALS AI COBY WHITE ZACH LAVINE Ben Gordon Tom Boerwinkle Charles Dakley	at CHA (2nd) at CHA (4th) vs. WAS TTEMPTED vs. NOP at CHA (2nd) at CHA (2nd) at CHA (2nd) at CHA (2nd) at CHA (4th) at GSW	11/23/19 11/23/19 11/23/19 11/23/19 03/20/19 02/10/21 11/23/19 11/23/19 02/09/07	49	Ricky So	bers at HOU (last 2) vs. POR (2 2) vs. CLE (2 2) vs. CLE (2 2) vs. LLE (2 2) vs. IND (0 0) at DET (2 2) vs. DAL (6 6) at ATL (4 4) vs. GS (2 2) vs. BOS (4 4) at CLE (5 5) vs. NY (4 4) vs. DET (2 2) at MIL (11) vs. KC (12 12) at NJ (missed 2nd)	01/14/81 01/16/81 01/17/81 01/20/81 01/22/81 01/23/81 01/23/81 01/27/81 02/04/81 02/06/81 02/07/81 02/10/81 02/10/81	
ne f OST 3 ne f OST 1 ne f	3 POINT 13 9 7 2* 3 POINT 17* 13 9 4 REBOUN 37 21* 14*	FIELD GOALS M ZACH LAVINE ZACH LAVINE ZACH LAVINE KRIS DUNN FIELD GOALS A COBY WHITE ZACH LAVINE ZACH LAVINE BEN GORDON TOM BOERWINKIE	ADE at CHA (2nd) at CHA (2nd) at CHA (4th) vs. WAS TTEMPTED vs. NOP at CHA (2nd) at CHA (4th) at GSW vs. PHO	11/23/19 11/23/19 11/23/19 11/23/19 03/20/19 02/10/21 11/23/19 11/23/19 02/109/107	49	Ricky So	bers at HOU (last 2) vs. POR (2 2) vs. CLE (2 2) vs. CLE (2 2) vs. LLE (2 2) vs. IND (0 0) at DET (2 2) vs. DAL (6 6) at ATL (4 4) vs. GS (2 2) vs. BOS (4 4) at CLE (5 5) vs. NY (4 4) vs. DET (2 2) at MIL (11) vs. KC (12 12) at NJ (missed 2nd)	01/14/81 01/16/81 01/17/81 01/20/81 01/22/81 01/23/81 01/23/81 01/27/81 02/04/81 02/06/81 02/07/81 02/10/81 02/10/81	• MANF
ne f OST 3 ne f OST 1	3 POINT 13 9 7 2* 3 POINT 17* 13 9 4 REBOUN 37 21*	ZACH LAVINE ZACH LAVINE ZACH LAVINE ZACH LAVINE Kris Dunn FIELD GOALS AI COBY WHITE ZACH LAVINE Ben Gordon Tom Boerwinkle Charles Dakley	at CHA (2nd) at CHA (4th) vs. WAS TTEMPTED vs. NOP at CHA (2nd) at CHA (2nd) at CHA (2nd) at CHA (2nd) at CHA (4th) at GSW	11/23/19 11/23/19 11/23/19 11/23/19 03/20/19 02/10/21 11/23/19 11/23/19 02/09/07	49 MOST 1	Ricky So	vs. POR (22) vs. POR (22) vs. CLE (22) vs. CLE (22) vs. CLE (22) vs. IND (0 0) at DET (2 2) vs. DAL (6 6) at ATL (4 4) vs. GS (2 2) vs. BOS (4 4) at CLE (5 5) vs. NY (4 4) vs. BET (2 2) at MIL (11) vs. KC (12 12) at NJ (missed 2nd)	01/14/81 01/16/81 01/12/81 01/20/81 01/22/81 01/23/81 01/24/81 01/27/81 01/29/81 02/06/81 02/06/81 02/06/81 02/06/81 02/06/81 02/06/81 02/06/81	
OST 3	3 POINT 13 9 7 2* 3 POINT 17* 13 9 4 REBOUN 21* 14* 6	TIELD GOALS M ZACH LAVINE ZACH LAVINE ZACH LAVINE Kris Dunn FIELD GOALS AI COBY WHITE ZACH LAVINE BEN GORDON TOM BOERWINKIE Charles Qakley Dennis Rodman Pau Gasol	ar CHA (2nd) at CHA (2nd) at CHA (4th) vs. WAS TTEMPTED Vs. NOP vs. NOP ar CHA (2nd) at CHA (4th) at CHA (4th) at GSW Vs. PHO vs. CLE (2nd) vs. ORL ((str))	11/23/19 11/23/19 11/23/19 11/23/19 03/20/19 02/10/21 11/23/19 02/109/07 01/08/70 04/22/88 01/03/97	49	Ricky So CONSEC	bers at HOU (last 2) vs. POR (2 2) vs. CLE (2 2) vs. CLE (2 2) vs. IND (0 0) at DET (2 2) vs. DAL (6 6) at ATL (4 4) vs. GS (2 2) vs. BOS (4 4) at CLE (5 5) vs. NY (4 4) vs. DET (2 2) at MIL (11) vs. KC (12 12) at NJ (missed 2nd)	01/14/81 01/16/81 01/17/81 01/22/81 01/22/81 01/22/81 01/23/81 01/27/81 01/27/81 02/104/81 02/104/81 02/10/81 02/10/81 02/10/81 02/10/81 02/10/81 02/10/81	6/06
9	3 POINT 13 9 7 2* 3 POINT 17* 13 9 4 REBOUN 37 21* 14* 6	FIELD GOALS M ZAGH LAVINE ZACH LAVINE ZACH LAVINE KRIS DUNN FIELD GOALS AN COBY WHITE ZACH LAVINE BEN GORDON TOM BOERWINKIE Charles Oakley Dennis Rodman Pau Gasol WE REBOUNDS	ar CHA (2nd) at CHA (2nd) at CHA (4th) vs. WAS TTEMPTED Vs. NOP vs. CHA (2nd) at CHA (4th) at CHA (2nd) at CHA (4th) at GSW Vs. PHO vs. CLE (2nd) vs. ORL (1st) vs. DET (2nd)	11/23/19 11/23/19 11/23/19 11/23/19 03/20/19 02/10/21 11/23/19 11/23/19 02/109/07 01/08/70 04/22/88 01/03/97 12/18/15	MOST (Season	Ricky So CONSEC 10 10	bers at HOU (last 2) vs. POR (2 2) vs. DEL (2 2) vs. DEL (2 2) vs. IND (0 0) at DET (2 2) vs. DAL (6 6) at ATL (4 4) vs. GS (2 2) vs. BOS (4 4) at CLE (5 5) vs. NY (4 4) vs. DET (2 2) at MIL (1 1) vs. KC (12 12) at NJ (missed 2nd) UTIVE 3 POINT F Ben Gordon Ben Gordon	01/14/81 01/16/81 01/17/81 01/20/81 01/22/81 01/23/81 01/24/81 01/24/81 01/29/81 02/104/81 02/106/81 02/10/81 02/10/81 02/10/81 02/10/81 04/14/06 - 04/14 01/10/07 - 01/11/	6/06 07
<u>OST 1</u> e	3 POINT 13 9 7 2* 3 POINT 17* 13 9 4 REBOUN 37 21* 14* 6	ACH LAVINE ZACH LAVINE ZACH LAVINE ZACH LAVINE KRIS DUNN FIELD GOALS AT COBY WHITE ZACH LAVINE ZACH LAVINE BEN GORDON TOM BOERWINKIE Charles Dakley Dennis Rodman Pau Gasol VE REBOUNDS Charles Dakley	at CHA (2nd) at CHA (2nd) at CHA (4th) vs. WAS TTEMPTED Vs. NDP at CHA (2nd) at CHA (2nd) at CHA (4th) at GSW Vs. PHO Vs. CLE (2nd) vs. DET (2nd) Vs. MIL	11/23/19 11/23/19 11/23/19 11/23/19 03/20/19 02/10/21 11/23/19 11/23/19 02/09/07 01/08/70 04/22/18 01/03/19 11/23/19	MOST Season	Ricky So CONSEC 10 10 9-9	bers at HOU (last 2) vs. POR (2 2) vs. CLE (2 2) vs. CLE (2 2) vs. IND (0 0) at DET (2 2) vs. DAL (6 6) at ATL (4 4) vs. GS (2 2) vs. BOS (4 4) at CLE (5 5) vs. NY (4 4) vs. DET (2 2) at MIL (11) vs. KC (12 12) at NJ (missed 2nd) UTIVE 3 POINT F Ben Gordon Ben Gordon Ben Gordon	01/14/81 01/16/81 01/17/81 01/22/81 01/22/81 01/22/81 01/23/81 01/27/81 01/29/81 02/104/81 02/104/81 02/10/81 02/10/81 02/10/81 02/10/81 02/10/81 02/10/81 02/10/81 02/10/81 02/10/81 02/10/81 02/10/81	3/06 07 04/14/06
ost (3 POINT 13 9 7 2* 3 POINT 17* 13 9 4 4 REBOUN 37 21* 14* 6 DFFENSI 18 10*	FIELD GOALS M ZACH LAVINE ZACH LAVINE ZACH LAVINE ACH LAVINE Kris Dunn FIELD GOALS A COBY WHITE ZACH LAVINE Ben Gordon Tom Boerwinkle Charles Oakley Dennis Rodman Pau Gasol Charles Oakley Dennis Rodman Pau Gasol Charles Oakley Dennis Rodman	at CHA (2nd) at CHA (2nd) at CHA (4th) vs. WAS TTEMPTED Vs. NOP at CHA (2nd) at CHA (4th) at GSW Vs. PHO Vs. CLE (2nd) vs. ORL (1st) vs. DET (2nd) Vs. MIL Vs. LAG (2nd)	11/23/19 11/23/19 11/23/19 11/23/19 03/20/19 02/10/21 11/23/19 11/23/19 02/109/107 04/22/88 01/03/97 12/18/15	MOST Season	Ricky So CONSEC 10 10 9-9	bers at HOU (last 2) vs. POR (2 2) vs. CLE (2 2) vs. CLE (2 2) vs. IND (0 0) at DET (2 2) vs. DAL (6 6) at ATL (4 4) vs. GS (2 2) vs. BOS (4 4) at CLE (5 5) vs. NY (4 4) vs. DET (2 2) at MIL (11) vs. KC (12 12) at NJ (missed 2nd) UTIVE 3 POINT F Ben Gordon Ben Gordon Ben Gordon	01/14/81 01/16/81 01/17/81 01/22/81 01/22/81 01/22/81 01/23/81 01/27/81 01/29/81 02/104/81 02/104/81 02/10/81 02/10/81 02/10/81 02/10/81 02/10/81 02/10/81 02/10/81 02/10/81 02/10/81 02/10/81 02/10/81	6/06 07 04/14/06
me f f GOST (CONT) The following states of the followi	3 POINT 13 9 7 2* 3 POINT 17* 13 9 4 4 REBOUN 37 21* 14* 6 0FFENSI 18 10* 7	FIELD GOALS M ZACH LAVINE ZACH LAVINE ZACH LAVINE XACH LAVINE Kris Dunn FIELD GOALS AI COBY WHITE ZACH LAVINE BEN GORDON TOM BOERWINKIE Charles Oakley Dennis Rodman Pau Gasol IVE REBOUNDS Charles Dakley Dennis Rodman Elton Brand	ar CHA (2nd) at CHA (2nd) at CHA (4th) vs. WAS TTEMPTED Vs. NOP vs. NOP vs. NOP vs. NOP vs. CLE (2nd) vs. DET (2nd) vs. DET (2nd) vs. MIL vs. LAC (2nd) at PHI (4th) at CHA (4th) at PHI (4th)	11/23/19 11/23/19 11/23/19 11/23/19 03/20/19 02/10/21 11/23/19 11/23/19 02/109/07 01/08/70 04/22/88 01/03/97 12/18/15	MOST Season Game CONSE	Ricky So CONSEC 10 10 9-9	bers at HOU (last 2) vs. POR (2 2) vs. DEL (2 2) vs. DEL (2 2) vs. IND (0 0) at DET (2 2) vs. DAL (6 6) at ATL (4 4) vs. GS (2 2) vs. BAUS (4 4) at CLE (5 5) vs. NY (4 4) vs. DET (2 2) at MIL (11) vs. KC (12 12) at NJ (missed 2nd) UTIVE 3 POINT F Ben Gordon Ben Gordon Ben Gordon Ben Gordon	01/14/81 01/16/81 01/16/81 01/20/81 01/20/81 01/22/81 01/24/81 01/24/81 01/24/81 02/104/81 02/104/81 02/104/81 02/10/81 02/10/81 02/10/81 02/10/81 02/10/81 02/10/81 02/10/81 02/10/81 02/10/81 02/10/81 02/10/81 02/10/81 02/10/81 02/10/81 02/10/81 02/10/81 02/10/81	6/06 07 04/14/06 107
<u> </u>	3 POINT 13 9 7 2* 3 POINT 17* 13 9 4 4 REBOUN 37 21* 14* 6 DFFENSI 18 10*	FIELD GOALS M ZACH LAVINE ZACH LAVINE ZACH LAVINE ACH LAVINE Kris Dunn FIELD GOALS A COBY WHITE ZACH LAVINE Ben Gordon Tom Boerwinkle Charles Oakley Dennis Rodman Pau Gasol Charles Oakley Dennis Rodman Pau Gasol Charles Oakley Dennis Rodman	at CHA (2nd) at CHA (2nd) at CHA (4th) vs. WAS TTEMPTED Vs. NOP at CHA (2nd) at CHA (4th) at GSW Vs. PHO Vs. CLE (2nd) vs. ORL (1st) vs. DET (2nd) Vs. MIL Vs. LAG (2nd)	11/23/19 11/23/19 11/23/19 11/23/19 03/20/19 02/10/21 11/23/19 11/23/19 02/109/107 04/22/88 01/03/97 12/18/15	MOST Season Game CONSE	Ricky So CONSEC 10 10 9-9 COUTIVE 29	bers at HOU (last 2) vs. POR (22) vs. CLE (22) vs. CLE (22) vs. CLE (22) vs. IND (0 0) at DET (22) vs. DAL (6 6) at ATL (44) vs. GS (22) vs. BOS (44) vs. GS (22) vs. BOS (44) at CLE (5 5) vs. NY (44) vs. DET (22) at ML (11) vs. KC (12 12) at NJ (missed 2nd) **UTIVE 3 POINT F** Ben Gordon Ben Gordon Ben Gordon Ben Gordon **Tyrus Thomas	01/14/81 01/16/81 01/17/81 01/20/81 01/22/81 01/22/81 01/23/81 01/24/81 01/27/81 02/10/81 02/10/81 02/10/81 02/10/81 02/10/81 02/10/81 02/10/81 02/10/81 02/10/81 02/10/81 02/10/81 02/10/81 02/10/81 02/10/81 02/10/81 02/10/81 02/10/81 02/10/81 03/10/07 - 01/11/ vs. WAS	6/06 07 04/14/06 107 7/09
957 (e 957 (e	3 POINT 13 9 7 2* 3 POINT 17* 13 9 4 REBOUN 37 21* 14* 6 0FFENSI 18 10* 7 4	FIELD GOALS M ZACH LAVINE ZACH LAVINE ZACH LAVINE XACH LAVINE Kris Dunn FIELD GOALS AI COBY WHITE ZACH LAVINE BEN GORDON TOM BOERWINKIE Charles Oakley Dennis Rodman Pau Gasol IVE REBOUNDS Charles Dakley Dennis Rodman Elton Brand	ar CHA (2nd) at CHA (2nd) at CHA (4th) vs. WAS TTEMPTED Vs. NOP vs. NOP vs. NOP vs. NOP vs. CLE (2nd) vs. DET (2nd) vs. DET (2nd) vs. MIL vs. LAC (2nd) at PHI (4th) at CHA (4th) at PHI (4th)	11/23/19 11/23/19 11/23/19 11/23/19 03/20/19 02/10/21 11/23/19 11/23/19 02/109/07 01/08/70 04/22/88 01/03/97 12/18/15	MOST Season Game CONSE Season CONSE	Ricky So CONSEC 10 10 9-9 COUTIVE 29 COUTIVE	bers at HOU (last 2) vs. POR (22) vs. CLE (22) vs. CLE (22) vs. UNO (0 0) at DET (22) vs. DAL (6 6) at ATL (4 4) vs. GS (22) vs. BOS (44) at CLE (5 5) vs. NY (4 4) vs. DET (22) at ML (11) vs. KC (12 12) at NJ (missed 2nd) UTIVE 3 POINT F Ben Gordon	01/14/81 01/16/81 01/16/81 01/17/81 01/20/81 01/22/81 01/22/81 01/23/81 01/24/81 01/27/81 02/10/81 02/10/81 02/10/81 02/10/81 02/10/81 02/10/81 02/10/81 02/10/81 02/10/81 02/10/81 02/10/81 02/10/81 02/10/81 02/10/81 02/10/81 02/10/81 01/10/07 - 01/11/ vs. WAS BLOCKED SH 01/15/09 - 03/11 OR MORE RI	6/06 07 04/14/06 10T 7/09 EBOUNL
OST (3 POINT 13 9 7 2* 3 POINT 17* 13 9 4 REBOUN 37 21* 14* 6 OFFENSI 18 10* 7 4 DEFENSI	FIELD GOALS M ZACH LAVINE ZACH LAVINE ZACH LAVINE KRIS DUNN FIELD GOALS AR COBY WHITE ZACH LAVINE ZACH LAVINE BEN GORDON TOM BOERWINKIE CHARLES DAKINE DENNIS RODMAN PAU GASOI VE REBOUNDS CHARLES DAKIEY DENNIS RODMAN EITOM BRAND LIVE REBOUNDS ARIS GIIIMORE VE REBOUNDS ARIS GIIIMORE	at CHA (2nd) at CHA (2nd) at CHA (4th) vs. WAS TTEMPTED Vs. NDP at CHA (2nd) at CHA (2nd) at CHA (2nd) at CHA (4th) at GSW Vs. PHO vs. CLE (2nd) vs. DET (2nd) Vs. MIL vs. LAC (2nd) at PHI (4th) at DET Vs. SA	11/23/19 11/23/19 11/23/19 11/23/19 03/20/19 02/10/21 11/23/19 11/23/19 02/09/07 01/08/70 04/22/18 01/08/15 12/18/15	MOST Season Game CONSE	Ricky So CONSEC 10 10 9-9 COUTIVE 29	bers at HOU (last 2) vs. POR (22) vs. CLE (22) vs. CLE (22) vs. CLE (22) vs. IND (0 0) at DET (22) vs. DAL (6 6) at ATL (44) vs. GS (22) vs. BOS (44) vs. GS (22) vs. BOS (44) at CLE (5 5) vs. NY (44) vs. DET (22) at ML (11) vs. KC (12 12) at NJ (missed 2nd) **UTIVE 3 POINT F** Ben Gordon Ben Gordon Ben Gordon Ben Gordon **Tyrus Thomas	01/14/81 01/16/81 01/17/81 01/20/81 01/22/81 01/22/81 01/23/81 01/24/81 01/27/81 02/10/81 02/10/81 02/10/81 02/10/81 02/10/81 02/10/81 02/10/81 02/10/81 02/10/81 02/10/81 02/10/81 02/10/81 02/10/81 02/10/81 02/10/81 02/10/81 02/10/81 02/10/81 03/10/07 - 01/11/ vs. WAS	6/06 07 04/14/06 10T 7/09 EBOUNL
OST I	3 POINT 13 9 7 2* 3 POINT 17* 13 9 4 4 REBOUN 37 21* 14* 6 DFFENSI 18 10* 7 4 DEFENSI	FIELD GOALS M ZACH LAVINE ZACH LAVINE ZACH LAVINE Kris Dunn FIELD GOALS AI COBY WHITE ZACH LAVINE BEN GORDON TOM BOERWINKLE Charles Oakley Dennis Rodman Pau Gasol IVE REBOUNDS Charles Dakley Dennis Rodman Litton Brand Joakim Noah	ar CHA (2nd) at CHA (4th) vs. WAS TTEMPTED Vs. NOP vs. CHA (2nd) at CHA (4th) at CHA (2nd) at CHA (2nd) at CHA (4th) at GSW Vs. PHO Vs. CLE (2nd) vs. ORL (1st) vs. DET (2nd) vs. MIL vs. LAC (2nd) at PHI (4th) at DET	11/23/19 11/23/19 11/23/19 11/23/19 03/20/19 02/10/21 11/23/19 11/23/19 02/09/07 01/08/70 04/22/18 01/08/15 12/18/15	MOST Season Game CONSE Season CONSE Season	CONSEC 10 10 9-9 CUTIVE 29	vs. POR (22) vs. POR (22) vs. CEE (22) vs. CEE (22) vs. CEE (22) vs. CEE (22) vs. IND (0 0) at DET (2 2) vs. DAL (6 6) at ATL (4 4) vs. GS (2 2) vs. BOS (4 4) at CEE (5 5) vs. NY (4 4) vs. DET (2 2) at MIL (11) vs. KC (12 12) at NJ (missed 2nd) UTIVE 3 POINT F Ben Gordon Ben Gordon Ben Gordon GAMES WITH A L Tyrus Thomas GAMES WITH 10 Dennis Rodman	01/14/81 01/16/81 01/16/81 01/17/81 01/20/81 01/22/81 01/22/81 01/23/81 01/24/81 01/27/81 02/10/81 02/10/81 02/10/81 02/10/81 02/10/81 02/10/81 02/10/81 02/10/81 02/10/81 02/10/81 02/10/81 02/10/81 02/10/81 02/10/81 02/10/81 02/10/81 01/10/07 - 01/11/ vs. WAS BLOCKED SH 01/15/09 - 03/11 OR MORE RI	6/06 07 04/14/06 10T 7/09 EBOUNL
ost i	3 POINT 13 9 7 2* 3 POINT 17* 13 9 4 REBOUN 37 21* 14* 6 OFFENSI 18 10* 7 4 DEFENSI	FIELD GOALS M ZACH LAVINE ZACH LAVINE ZACH LAVINE KRIS DUNN FIELD GOALS AR COBY WHITE ZACH LAVINE ZACH LAVINE BEN GORDON TOM BOERWINKIE CHARLES DAKINE DENNIS RODMAN PAU GASOI VE REBOUNDS CHARLES DAKIEY DENNIS RODMAN EITOM BRAND LIVE REBOUNDS ARIS GIIIMORE VE REBOUNDS ARIS GIIIMORE	ADE at CHA (2nd) at CHA (2nd) at CHA (4th) vs. WAS TTEMPTED vs. NOP at CHA (2nd) at CHA (2nd) at CHA (4th) at GSW vs. PHO vs. CLE (2nd) vs. ORL (1st) vs. DET (2nd) vs. MIL vs. LAC (2nd) at PHI (4th) at DET	11/23/19 11/23/19 11/23/19 11/23/19 11/23/19 02/10/21 11/23/19 11/23/19 11/23/19 02/09/07 01/08/70 04/22/88 01/03/97 12/18/15 03/15/86 12/23/97 01/17/01 04/15/12	MOST Season Game CONSE Season CONSE Season LONGE	CONSEC 10 10 9-9 CUTIVE 29 CUTIVE 43	vs. POR (22) vs. POR (22) vs. CEE (22) vs. CEE (22) vs. CEE (22) vs. CEE (22) vs. IND (0 0) at DET (2 2) vs. DAL (6 6) at ATL (4 4) vs. GS (2 2) vs. BOS (4 4) at CEE (5 5) vs. NY (4 4) vs. DET (2 2) at MIL (11) vs. KC (12 12) at NJ (missed 2nd) UTIVE 3 POINT F Ben Gordon Ben Gordon Ben Gordon Ben Gordon Ben Gordon Tyrus Thomas GAMES WITH 10 Dennis Rodman	01/14/81 01/16/81 01/16/81 01/17/81 01/20/81 01/22/81 01/23/81 01/23/81 01/24/81 01/27/81 02/04/81 02/04/81 02/06/81 02/10/81 02/10/81 02/10/81 02/10/81 02/10/81 02/10/81 02/10/81 02/10/81 02/10/81 02/10/81 02/10/81 02/10/81 02/10/80 01/10/07 - 01/11/ vs. WAS 8LOCKED SH 01/15/09 - 03/12 0R MORE RI 11/23/96 - 03/2	6/06 07 04/14/06 10T 7/09 EBOUNL
057 (057 (057 (057 (07)	3 POINT 13 9 7 2* 3 POINT 17* 13 9 4 REBOUN 37 21* 14* 6 DEFENSI 18 10* 7 4	FIELD GOALS M ZACH LAVINE ZACH LAVINE ZACH LAVINE ZACH LAVINE Kris Dunn FIELD GOALS A COBY WHITE ZACH LAVINE Ben Gordon Tom Boerwinkle Charles Dakley Dennis Rodman Pau Gasol WE REBOUNDS Charles Dakley Dennis Rodman Elton Brand Josakim Noah WE REBOUNDS Artis Gilmore Lauri Markkanen	at CHA (2nd) at CHA (2nd) at CHA (4th) vs. WAS TTEMPTED Vs. NDP at CHA (2nd) at CHA (2nd) at CHA (2nd) at CHA (4th) at GSW Vs. PHO vs. CLE (2nd) vs. DET (2nd) Vs. MIL vs. LAC (2nd) at PHI (4th) at DET Vs. SA	11/23/19 11/23/19 11/23/19 11/23/19 03/20/19 02/10/21 11/23/19 11/23/19 02/09/07 01/08/70 04/22/18 01/08/15 12/18/15	MOST Season Game CONSE Season CONSE Season	CONSEC 10 10 9-9 CUTIVE 29 CUTIVE 43	vs. POR (22) vs. POR (22) vs. CEE (22) vs. CEE (22) vs. CEE (22) vs. CEE (22) vs. IND (0 0) at DET (2 2) vs. DAL (6 6) at ATL (4 4) vs. GS (2 2) vs. BOS (4 4) at CEE (5 5) vs. NY (4 4) vs. DET (2 2) at MIL (11) vs. KC (12 12) at NJ (missed 2nd) UTIVE 3 POINT F Ben Gordon Ben Gordon Ben Gordon GAMES WITH A L Tyrus Thomas GAMES WITH 10 Dennis Rodman	01/14/81 01/16/81 01/16/81 01/17/81 01/20/81 01/22/81 01/22/81 01/23/81 01/24/81 01/27/81 02/10/81 02/10/81 02/10/81 02/10/81 02/10/81 02/10/81 02/10/81 02/10/81 02/10/81 02/10/81 02/10/81 02/10/81 02/10/81 02/10/81 02/10/81 02/10/81 01/10/07 - 01/11/ vs. WAS BLOCKED SH 01/15/09 - 03/11 OR MORE RI	6/06 07 04/14/06 10T 7/09 EBOUNL
OST I	3 POINT 13 9 7 2* 3 POINT 17* 13 9 4 REBOUN 21* 14* 6 DEFENSI 18 10* 7 4 DEFENSI 18 10 5	FIELD GOALS M ZACH LAVINE ZACH LAVINE ZACH LAVINE ZACH LAVINE Kris Dunn FIELD GOALS A COBY WHITE ZACH LAVINE Ben Gordon Tom Boerwinkle Charles Dakley Dennis Rodman Pau Gasol IVE REBOUNDS Charles Dakley Dennis Rodman Elton Brand Joakim Noah IVE REBOUNDS Artis Gilmore Lauri Markkanen T. Boerwinkle Chet Walker	ar CHA (2nd) at CHA (2nd) at CHA (4th) vs. WAS TTEMPTED Vs. NOP vs. NOP vs. CLE (2nd) vs. DET (2nd) vs. DET (2nd) vs. DET (2nd) vs. LAC (2nd) at PHI (4th) at DET vs. SA at BKN (1st) at MIL (1st)	11/23/19 11/23/19 11/23/19 11/23/19 11/23/19 03/20/19 02/10/21 11/23/19 11/23/19 02/109/07 01/08/70 01/08/70 01/08/70 03/15/186 01/23/197 12/18/15 12/22/78 01/29/19 01/29/19 01/29/19 01/17/16	MOST Season Game CONSE Season CONSE Season LONGE	CONSEC 10 10 9-9 CUTIVE 29 CUTIVE 43	vs. POR (22) vs. POR (22) vs. CEE (22) vs. CEE (22) vs. CEE (22) vs. CEE (22) vs. IND (0 0) at DET (2 2) vs. DAL (6 6) at ATL (4 4) vs. GS (2 2) vs. BOS (4 4) at CEE (5 5) vs. NY (4 4) vs. DET (2 2) at MIL (11) vs. KC (12 12) at NJ (missed 2nd) UTIVE 3 POINT F Ben Gordon Ben Gordon Ben Gordon Ben Gordon Ben Gordon Tyrus Thomas GAMES WITH 10 Dennis Rodman	01/14/81 01/16/81 01/16/81 01/17/81 01/20/81 01/22/81 01/23/81 01/23/81 01/24/81 01/27/81 02/04/81 02/04/81 02/06/81 02/10/81 02/10/81 02/10/81 02/10/81 02/10/81 02/10/81 02/10/81 02/10/81 02/10/81 02/10/81 02/10/81 02/10/81 02/10/80 01/10/07 - 01/11/ vs. WAS 8LOCKED SH 01/15/09 - 03/12 0R MORE RI 11/23/96 - 03/2	6/06 07 04/14/06 10T 7/09 EBOUNL
ST 1	3 POINT 13 9 7 2* 3 POINT 17* 13 9 4 4 REBOUN 37 21* 14* 6 DEFENSI 18 10* 7 4 DEFENSI 15 4 SSISTS	FIELD GOALS M ZACH LAVINE ZACH LAVINE ZACH LAVINE ZACH LAVINE Kris Dunn FIELD GOALS A COBY WHITE ZACH LAVINE Ben Gordon Tom Boerwinkle Charles Oakley Dennis Rodman Pau Gasol VE REBOUNDS Charles Oakley Dennis Rodman Elton Brand Joakim Noah VE REBOUNDS Arits Gilmore Laurif Markkanen T. Boerwinkle Chet Walker	ar CHA (2nd) at CHA (4th) vs. WAS TTEMPTED Vs. NOP vs. NOP vs. NOP vs. CLE (2nd) vs. DET (2nd) vs. DET (2nd) vs. DET (2nd) vs. LAC (2nd) at BKN (1st) vs. SA at BKN (1st) vs. LAL	11/23/19 11/23/19 11/23/19 11/23/19 11/23/19 03/20/19 02/102/11 11/23/19 11/23/19 02/109/07 01/08/70 01/08/70 04/22/88 01/03/97 12/18/15 03/15/86 12/23/97 01/17/01 04/15/12	MOST (Season Game CONSE Season LONGE 84 feet	CONSEC 10 9-9 CUTIVE 29 CUTIVE 43 ST SHOW	vs. POR (22) vs. POR (22) vs. CEE (22) vs. CEE (22) vs. CEE (22) vs. CEE (22) vs. IND (0 0) at DET (2 2) vs. DAL (6 6) at ATL (4 4) vs. GS (2 2) vs. BOS (4 4) at CEE (5 5) vs. NY (4 4) vs. DET (2 2) at MIL (11) vs. KC (12 12) at NJ (missed 2nd) UTIVE 3 POINT F Ben Gordon Ben Gordon Ben Gordon Ben Gordon Ben Gordon Tyrus Thomas GAMES WITH 10 Dennis Rodman	01/14/81 01/16/81 01/16/81 01/17/81 01/20/81 01/22/81 01/23/81 01/23/81 01/24/81 01/27/81 02/04/81 02/04/81 02/06/81 02/10/81 02/10/81 02/10/81 02/10/81 02/10/81 02/10/81 02/10/81 02/10/81 02/10/81 02/10/81 02/10/81 02/10/81 02/10/80 01/10/07 - 01/11/ vs. WAS 8LOCKED SH 01/15/09 - 03/12 0R MORE RI 11/23/96 - 03/2	6/06 07 04/14/06 10T 7/09 EBOUN
ST 1 ST 1 ST 1 ST 1 ST 1	3 POINT 13 9 7 2* 3 POINT 17* 13 9 4 REBOUN 37 21* 6 DEFENSI 18 10* 7 4 DEFENSI 25 14* 11 5	FIELD GOALS M ZAGH LAVINE ZACH LAVINE ZACH LAVINE ZACH LAVINE KRIS DUNN FIELD GOALS AT COBY WHITE ZACH LAVINE BEN GORDON TOM BOERWINKIE CHARLES DAKIE DENNIS RODMAN PAU GASOI VE REBOUNDS Charles Dakley Dennis Rodman Pau Gasol VE REBOUNDS ARTIS Gilmore Lauf Markkannel T. Boerwinkel Cher Walker	at CHA at CHA (2nd) at CHA (4th) vs. WAS TTEMPTED Vs. NOP at CHA (2nd) at CHA (4th) vs. WAS TTEMPTED Vs. NOP at CHA (2nd) at CHA (4th) at GSW Vs. PHO Vs. CLE (2nd) vs. UBL (ist) vs. DET (2nd) Vs. MIL vs. LAC (2nd) at PHI (4th) at DET Vs. SA at BKN (ist) at MIL (1st) vs. LAL Vs. LAL	11/23/19 11/23/19 11/23/19 11/23/19 11/23/19 02/10/21 11/23/19 11/23/19 11/23/19 02/09/07 01/08/70 04/22/88 01/03/97 12/18/15 03/15/86 12/23/87 01/17/01 04/15/12	MOST Season Game CONSE Season CONSE Season LONGE	CONSEC 10 9-9 CUTIVE 29 CUTIVE 43 ST SHOW	vs. POR (22) vs. POR (22) vs. CEE (22) vs. CEE (22) vs. CEE (22) vs. CEE (22) vs. IND (0 0) at DET (2 2) vs. DAL (6 6) at ATL (4 4) vs. GS (2 2) vs. BOS (4 4) at CEE (5 5) vs. NY (4 4) vs. DET (2 2) at MIL (11) vs. KC (12 12) at NJ (missed 2nd) UTIVE 3 POINT F Ben Gordon Ben Gordon Ben Gordon Ben Gordon Ben Gordon Tyrus Thomas GAMES WITH 10 Dennis Rodman	01/14/81 01/16/81 01/16/81 01/17/81 01/20/81 01/22/81 01/23/81 01/23/81 01/24/81 01/27/81 02/04/81 02/04/81 02/06/81 02/10/81 02/10/81 02/10/81 02/10/81 02/10/81 02/10/81 02/10/81 02/10/81 02/10/81 02/10/81 02/10/81 02/10/81 02/10/80 01/10/07 - 01/11/ vs. WAS 8LOCKED SH 01/15/09 - 03/12 0R MORE RI 11/23/96 - 03/2	6/06 07 04/14/06 10T 7/09 EBOUN
OST (3 POINT 13 9 7 2* 3 POINT 17* 13 9 4 4 REBOUN 37 21* 14* 6 DEFENSI 18 10* 7 4 DEFENSI 15 4 SSISTS	FIELD GOALS M ZACH LAVINE ZACH LAVINE ZACH LAVINE ZACH LAVINE Kris Dunn FIELD GOALS A COBY WHITE ZACH LAVINE Ben Gordon Tom Boerwinkle Charles Oakley Dennis Rodman Pau Gasol VE REBOUNDS Charles Oakley Dennis Rodman Elton Brand Joakim Noah VE REBOUNDS Arits Gilmore Laurif Markkanen T. Boerwinkle Chet Walker	ar CHA (2nd) at CHA (4th) vs. WAS TTEMPTED Vs. NOP vs. NOP vs. PHO vs. CLE (2nd) vs. DET (2nd) vs. DET (2nd) vs. LAC (2nd) at PHI (4th) at OET vs. SA at BKN (1st) vs. LAL	11/23/19 11/23/19 11/23/19 11/23/19 11/23/19 03/20/19 02/102/11 11/23/19 11/23/19 02/109/07 01/08/70 01/08/70 04/22/88 01/03/97 12/18/15 03/15/86 12/23/97 01/17/01 04/15/12	MOST (Season Game CONSE Season LONGE 84 feet	CONSEC 10 9-9 CUTIVE 29 CUTIVE 43 ST SHOW	vs. POR (22) vs. POR (22) vs. CEE (22) vs. CEE (22) vs. CEE (22) vs. CEE (22) vs. IND (0 0) at DET (2 2) vs. DAL (6 6) at ATL (4 4) vs. GS (2 2) vs. BOS (4 4) at CEE (5 5) vs. NY (4 4) vs. DET (2 2) at MIL (11) vs. KC (12 12) at NJ (missed 2nd) UTIVE 3 POINT F Ben Gordon Ben Gordon Ben Gordon Ben Gordon Ben Gordon Tyrus Thomas GAMES WITH 10 Dennis Rodman	01/14/81 01/16/81 01/16/81 01/17/81 01/20/81 01/22/81 01/23/81 01/23/81 01/24/81 01/27/81 02/04/81 02/04/81 02/06/81 02/10/81 02/10/81 02/10/81 02/10/81 02/10/81 02/10/81 02/10/81 02/10/81 02/10/81 02/10/81 02/10/81 02/10/81 02/10/80 01/10/07 - 01/11/ vs. WAS 8LOCKED SH 01/15/09 - 03/12 0R MORE RI 11/23/96 - 03/2	6/06 07 04/14/06 10T 7/09 EBOUNL

OPPONENT TEAM AGAINST BULLS (MOST)

8.0	n	17	n	n		TO
IVI	U3	1	r	Ш	Ш	13

Game (4 OT)	161	at ATL	03/01/19
Game	158	at DET	03/23/69
Half	92	vs. GSW (1st)	10/29/18
Qtr.	50	vs. DET (4th)	01/22/80
OT	22	vs. DET (1st)	11/21/87

MOST FIELD GOALS MADE

Game	6/	at DET	03/23/69	
Half	36	vs. LAL (2nd)	01/29/67 (Int. Amph.)	
Otr.	22*	at DET (4th)	03/23/69	
OT	7*	vs. DET (4th)	12/18/15	

MOST FIELD GOALS ATTEMPTED

Game (4 OT)	124	vs. DET	12/18/15
Game	124*	vs. PHO	01/08/70
Half	76	vs. PHO (2nd)	01/08/70
Qtr.	43	vs. PHO (4th)	01/08/70
OT	16	vs. MIL	04/05/03

HIGHEST FIELD GOAL PERCENTAGE

Game	.675 (52-77)	at MIA	03/01/16
Half	.732 (30-41)	at MIN (1st)	11/08/01
Qtr.	.929 (13-14)	vs. MIA (4th)	01/19/19
OT	.857 (6-7)*	vs. PHO	10/27/78

MOST FREE THROWS MADE

Game	48	at DET	11/07/66	
Half	30	vs. BAL (1st)	12/21/67	
Qtr.	21	at LAL (3rd)	11/25/66	
OT	11*	at TOR	11/04/02	

MOST FREE THROWS ATTEMPTED

Game	65	vs. PHI	01/04/67	
Half	39	vs. BAL (1st)	12/21/67	
Qtr.	27*	at LAL (3rd)	11/26/66	
OT	13*	at CHA	12/16/08	

HIGHEST FREE THROW PERCENTAGE

Game	1.000* (25-25)	at MIN	04/11/21

MOST 3 POINT FIELD GOALS MADE

Game	24*	vs. GSW	10/29/18	
Half	17	vs. GSW (1st)	10/29/18	
Qtr.	9*	vs. MIA (1st)	12/11/21	
OT	3*	at TOR	02/03/22	

MOST 3 POINT FIELD GOALS ATTEMPTED

Game (4 OT)	60	at ATL	03/01/19
Game	57	at HOU	03/27/18
Half	32	at HOU (1st)	03/27/18
Qtr.	19	at HOU (2nd)	03/27/18
OT	6*	at ATL (3rd)	03/01/19

HIGHEST 3-POINT FIELD GOAL PERCENTAGE

(MIN. 10 ATTEMPTS)

Game .800 (8-10)* vs. NJN 04/14/89

MOST REBOUNDS

Game	81	at SFW (in Fresno)	02/16/67
Half	42	vs. BAL (2nd)	01/21/69
Qtr.	26	vs. DET (1st)	01/24/67
OT	10	vs. MIL	03/16/73

^{*} most recently

NFFFNSI	

III U J I U	IILIIJIVE	. IILDUUIIDJ	
Game (OT)	32	at DAL	11/21/96
Game	29	vs. NJN	12/12/92
Half	17	vs. IND (1st)	03/01/77
Qtr.	12	at DET (4th)	01/14/16
OT	7	vs. MIL	04/05/03

MOST DEFENSIVE REBOUNDS

Game	51	at ORL	03/02/16		
Half	28	vs. NYK (1st)	04/09/19		
Qtr.	18	vs. PHX (2nd)	11/28/17		
OT	8*	at TOR	03/21/17		

MOST ASSISTS

moor	nooioid	,	
Game	47*	at ATL	04/08/83
Half	27*	vs. SA (1st)	02/17/84
Qtr.	16*	at DET (1st)	04/01/99
ΠT	6*	at PHN	03/09/80

MOST PERSONAL FOULS

Game (40T)	44	at POR	03/16/84
Game	44	vs. PHO	01/08/70
Half	29	vs. PHO (2nd)	01/08/70
Qtr.	20	at KC (2nd)	12/01/82
OT	9*	at ORL	04/17/06

MOST DISQUALIFICATIONS

	IOQUII	Ell lollilollo		
Game (OT)	4	vs. SFA	10/18/69	
	/*			
Game	4	vs. SEA	10/28/75	

MOST STEALS

Game (OT)	22	vs. PHO	10/27/78
Game	21	vs. BOS	03/26/83
Half	14	vs. NJ (1st)	03/13/79
Qtr.	9	Multiple	
OT	5	at DET	04/09/03

MOST TURNOVERS

Game	40	at ATL	10/23/68
Half	21	at LAL (1st)	11/20/77
Qtr.	13	vs. IND (3rd)	12/19/83
OT	5	at PHO	12/23/71

MOST BLOCKED SHOTS

Game	20*	at NFT	11/03/82
Uallic	20	al DL1	11/00/02
Half	14	at DET (1st)	11/03/82
Hall	14	ai DL1 (181)	11/00/02
Otr.	11	at I A I	03/12/82
ŲII.	11	di LAL	00/12/02
ΠT	Λ	at TOR	11/04/02
UI	4	ai iun	11/04/02

MOST TECHNICALS

IIIUJI	ILGIIIII	UIIIIUNLO		
Team	6	at NY	12/21/12	

MOST CONSECUTIVE POINTS

Game 23 at INO 02/12/78 Score was Bulls 22, Indiana 19 (3:35 left in the 1st Qtr.) Bulls 22, Indiana 29 (end of 1st Qtr.) Bulls 24, Indiana 42 (Bulls scored) OT 10 vs. WAS (96 105) 01/02/76

MOST CONSCIUTIUS DOINTS AT STADT OF SAME

เทบจา	CONSECO	IIVE PUIN	IS AI SIANI UF	UHIVIE
Game	15 (15-0)	vs. MIA	04/10/99	

OPPONENT TEAM AGAINST BULLS (FEWEST)

FFWFST POINTS

ILIILU	,, , ,,,,,,			
Game	58	vs. ATL	01/14/13	
Half	20	vs. ATL (1st)	01/14/13	
Qtr.	5*	vs. ATL (2nd)	01/14/13	
ΩT	2*	vs. MIA	03/09/14	

FEWEST FIELD GOALS MADE

Game	19	vs. NYK	03/12/99	
Half	7*	at OKC (2nd)	11/15/17	
Qtr.	0	at ATL (3rd)	02/20/07	
OT	0*	vs. WAS (1st)	03/20/19	

FEWEST FIELD GOALS ATTEMPTED FEWEST ASSISTS

Game	59*	at ORL	11/01/06	
Half	22	at ORL (2nd)	11/01/06	
Qtr.	9	vs. POR (4th)	01/23/01	
OT	5	Multiple		

LOWEST FIELD GOAL PERCENTAGE

Game	.273 (27-99)	vs. GS	02/28/04	
Half	.205 (8-39)	vs. ATL (1st)	01/14/13	
Qtr.	.000 (0-16)	at ATL (3rd)	02/20/07	
OT	.000	Multiple		

FEWEST FREE THROWS MADE

Game	1	vs. TOR	01/14/12	
Half	0	Multiple		
Qtr.	0*	vs. CLE (4th)	04/17/21	
OT	0	Multiple		

FEWEST FREE THROWS ATTEMPTED

Game	4*	at BOS	03/12/17	
Half	0	Multiple		
Qtr.	0*	vs. CLE (4th)	04/17/21	
OT	0	Multiple		

I NWEST FREE THROW PERCENTAGE

Game	1/13 (1-7)	vs TNR	N1/1//12

FEWEST REBOUNDS

21	vs. IND	12/11/06
8*	at NO (2nd)	02/12/11
2*	at MIL (3rd)	03/26/17
0	vs. CLE	03/31/05
	8* 2*	8* at NO (2nd) 2* at MIL (3rd)

^{*} most recently

FEWEST NEFFNSIVE RERAINING

ILIIL	,, oi i Ei		,,	
Game	1*	vs. MIA	03/12/21	
Half	0*	at MIN (2nd)	04/11/21	
Qtr.	0*	at BOS (3rd)	04/19/21	
OT	0	Multiple		

FEWEST DEFENSIVE REBOUNDS

Game	13	vs. PHI	03/20/81	
Half	4	vs. WAS (2nd)	01/04/01	
Otr.	1*	vs. WAS (4th)	01/04/01	
ŌT	0	Multiple		

Game	3	vs. CIN (Evansville) 12/06/67	
Half	0	vs. CIN (Evansville – 1st) 12/06/67	
Qtr.	0	Multiple	
OT	0	Multiple	

rewe) i persi	JNAL TUULƏ		
Game	8*	vs. SAS	03/17/21	
Half	1	at HOU (1st)	03/27/18	
Qtr.	0*	at NYK (1st)	04/01/19	
OT	0	Multiple		

FFWFST STFALS

Game	0*	vs. NYK	04/09/19	
Half	0	Multiple		
Qtr.	0	Multiple		
OT	0	Multiple		

FEWEST TURNOVERS

Game	4*	at NYK	04/28/21	
Half	0	Multiple		
Qtr.	0	Multiple		
DT	Π	Multinle		

FEWEST BLOCKED SHOTS

LIILUI	DECOMED	UIIUIU
Game	0	Multiple
Half	0	Multiple
Qtr.	0	Multiple
OT	0	Multiple

OPPONENT PLAYER AGAINST BULLS (MOST)

Game	68	Wilt Chamberlain	vs. PHI	12/16/67	Game	21*	Andre Drummond	vs. DET	03/08/19
alf	39	Wilt Chamberlain	vs. PHI (2nd)	12/16/67	Half	16	Andre Drummond	vs. DET	03/08/19
r.	28	C.J. McCollum	at POR (1st)	01/31/18	Qtr.	9*	Ben Simmons	at PHI (1st)	01/24/18
	14	Dirk Nowitzki	at DAL	02/07/09	OT	6	Walt Bellamy	vs. ATL	12/07/72
OST	FIELD G	DALS MADE			MOST	ASSISTS			
ime	30	Wilt Chamberlain	vs. PHI	12/16/67	Game	24	Ramon Sessions	at MIL	04/14/08
alf	17	Wilt Chamberlain	vs. PHI (2nd)	12/16/67	Half	14*	Kevin Porter	vs. DET (1st)	02/27/79
т.	11	C.J. McCollum	at POR (1st)	01/31/18	Qtr.	12	John Lucas	vs. GSW (1st)	11/17/78
	5	Dirk Nowitzki	at DAL	02/07/09	OT	3*	Reggie Jackson	vs. LAC	03/31/22
IOST	FIELD G	DALS ATTEMPTE)		MOST	PERSON	AL FOULS		
ame	50	Rick Barry	vs. SFW	02/06/67	Game	6*	Moses Brown	vs. OKC	03/16/21
alf	27	Rick Barry	vs. SFW (1st)	02/06/67	Half	6*	Sam Cassell	vs. MIL (2nd)	02/12/02
T.	16	J.R. Smith	vs. DEN (4th)	02/22/08	Qtr.	6	Paul Mokeski	at DET (1st)	01/22/81
ſ	7*	DeMar DeRozan	at TOR	03/21/17	OT	4	Jameer Nelson	at ORL	04/17/06
10ST		ROWS MADE			MOST	STEALS			
ame	23	Dominique Wilkins	at ATL	12/08/92	Game	9	Mike Richardson	vs. NYK	12/23/80
alf	13*	Bradley Beal	vs. WAS (2nd)	02/08/21	Half	7	Clyde Drexler	vs. POR (1st)	02/26/88
tr.	11*	Julius Erving	at PHI (1st)	03/26/79	Qtr.	5*	Danuel House Jr.	vs. HOU (3rd)	11/09/19
T	6	Kevin Durant	vs. OKC	01/10/09	OT	2	several		
		ROWS ATTEMPT	ED .		MOST	TURNOV			
Game	31	Shaquille O'Neal	at LAL	11/19/99	Game	12	Damon Stoudamire	vs. TOR	01/25/97
alf	17	Shaquille O'Neal	at LAL (2nd)	11/19/99	Half	7*	Russell Westbrook	vs. OKC	12/07/18
ltr.	16	Pete Maravich	vs. ATL (2nd)	01/02/73	Qtr.	5*	LeBron James	vs. CLE (4th)	12/02/16
T	6*	Dwight Howard	at CHA	12/08/17	OT	3*	Tayshaun Prince	at DET	12/26/10
NOST	3 POINT	FIELD GOALS MA	<i>IDE</i>		MOST		D SHOTS		
lame	14	Klay Thompson	vs. GSW	10/29/18	Game	13	Ralph Sampson	vs. HOU	12/09/83
alf	10	Klay Thompson	vs. GSW (1st)	10/29/18	Half	9	Dikembe Mutombo	vs. PHI (2nd)	12/01/01
tr.	7	J.R. Smith	vs. DEN (4th)	02/22/08	Qtr.	8	Dikembe Mutombo	vs. PHI (3rd)	12/01/01
T	2*	Victor Oladipo	vs. IND	01/04/19	OT	3	Mamadou N'diaye	at TOR	11/04/02
NOST		FIELD GOALS AT			MOST	CONSEC	UTIVE FIELD GOA		
ame	24	Klay Thompson	vs. GSW	10/29/18	Game	14	Greg Ballard	at WAS (2 OT)	04/09/83
lalf	14	Klay Thompson	vs. GSW (1st)	10/29/18			(16-20)		
tr.	12	J.R. Smith	vs. DEN (4th)	02/22/08					
T	5	Brad Miller	vs. HOU	12/04/10			UTIVE POINTS		
<i>NOST</i>	REBOUN	IDS .			Game	18	David Wesley (83 101) (4th Otr.)	vs. BOS	04/01/97
ame	34*	Jerry Lucas	vs. CIN (at CLE)	02/12/68		18	Gilbert Arenas	vs. WAS	02/23/07
alf	21	Wilt Chamberlain	vs. PHI (2nd)	12/16/67		10	(62-79) (3rd & 4th 0t		02/20/0/
tr.	15	Wilt Chamberlain	vs. PHI (4th)	12/16/67			(UL 70) (UIU X 4III QI	10./	
ii. T	7	Walt Bellamy	vs. ATI	12/07/72					
			· · · · -	,	* most red	and the			

MOST OFFENSIVE REBOUNDS

10

Half

Qtr.

Dennis Rodman

Deandre Ayton

Deandre Ayton Tristan Thompson vs. CLE (1st)

vs. SAS

vs. PHX (2nd)

vs. PHX (4th)

01/24/95

02/22/20

02/22/20

10/31/14

ALL-TIME SINGLE-SEASON LEADERBOARD

IIIIIIUILU			
PLAYER	YR	MINUTES	
Bob Love	1970-71	3,482	
Jalen Rose	2002-03	3,351	
Michael Jordan	1987-88	3,311	
Bob Love	1973-74	3,292	
Michael Jordan	1986-87	3,281	
Artis Gilmore	1978-79	3,265	
Michael Jordan	1988-89	3,255	
Clem Haskins	1969-70	3,214	
Luol Deng	2010-11	3,208	
Michael Jordan	1989-90	3,197	

POINTS PER GAME

PLAYER	YR	PPG	
Michael Jordan	1986-87	37.1	
Michael Jordan	1987-88	35.0	
Michael Jordan	1989-90	33.6	
Michael Jordan	1992-93	32.6	
Michael Jordan	1988-89	32.5	
Michael Jordan	1990-91	31.5	
Michael Jordan	1995-96	30.4	
Michael Jordan	1991-92	30.1	
Michael Jordan	1996-97	29.6	
Michael Jordan	1997-98	28.7	

TOTAL POINTS

PLAYER	YR	POINTS	
Michael Jordan	1986-87	3,041	
Michael Jordan	1987-88	2,868	
Michael Jordan	1989-90	2,753	
Michael Jordan	1988-89	2,633	
Michael Jordan	1990-91	2,580	
Michael Jordan	1992-93	2,541	
Michael Jordan	1995-96	2,491	
Michael Jordan	1996-97	2,431	
Michael Jordan	1991-92	2,404	
Michael Jordan	1997-98	2,357	

FRFF THROWS MADE

I IILL I IIIIUN JIIINUL					
PLAYER	YR	FTM			
Michael Jordan	1986-87	833			
Michael Jordan	1987-88	723			
Michael Jordan	1988-89	674			
Michael Jordan	1984-85	630			
Michael Jordan	1989-90	593			
Jimmy Butler	2016-17	585			
Michael Jordan	1990-91	571			
Michael Jordan	1997-98	565			
Michael Jordan	1995-96	548			
DEMAR DEROZAN	2021-22	520			

FREE THROW PERCENTAGE (MIN. 100 FTM)

PLAYER	YR	FT-FTA	PCT.
Ricky Sobers	1980-81	231-247	.935
Ben Gordon	2007-08	266-293	.908
COBY WHITE	2020-21	128-142	.901
Hersey Hawkins	1999-00	107-119	.899
B.J. Armstrong	1994-95	206-233	.884
D.J. Augustin	2013-14	195-221	.882
George Gervin	1985-86	283-322	.879
DEMAR DEROZAN	2021-22	520-593	.877
Tomas Satoransky	2019-20	106-121	.876
Chet Walker	1973-74	439-502	.875

3-PT FIFI D GOALS MADE

O I I I I I LEED WO	IIEO IIIIIDE		
PLAYER	YR	3FGM	
ZACH LAVINE	2020-21	200	
ZACH LAVINE	2021-22	185	
ZACH LAVINE	2019-20	184	
Ben Gordon	2008-09	173	
Ben Gordon	2005-06	166	
Jamal Crawford	2003-04	165	
COBY WHITE	2020-21	163	
Justin Holiday	2017-18	161	
Scottie Pippen	1996-97	156	
Ben Gordon	2006-07	155	

3-PT FIFI D GOAL PERCENTAGE (MIN 25 3-FGM)

J-LI'LLN AC	OTTI. FIELD AUAL PENGENTAGE (MIN. 20 OTAM)							
PLAYER	YEAR	FG-FGA	PCT.					
Steve Kerr	1994-95	89-170	.524					
Steve Kerr	1995-96	122-237	.515					
Otto Porter Jr.	2018-19	39-80	.488					
Craig Hodges	1989-90	87-181	.481					
Steve Kerr	1996-97	110-237	.464					
B.J. Armstrong	1992-93	63-139	.453					
E'Twaun Moore	2015-16	47-104	.452					
Jamal Crawford	2001-02	26-58	.448					
B.J. Armstrong	1993-94	60-135	.444					
Jud Buechler	1995-96	40-90	.444					

KERUUNDS			
PLAYER	YR	REBOUNDS	
Dennis Rodman	1997-98	1,201	
Tom Boerwinkle	1970-71	1,133	
Charles Oakley	1986-87	1,074	
Artis Gilmore	1977-78	1,071	
Artis Gilmore	1976-77	1,070	
Charles Oakley	1987-88	1,066	
Artis Gilmore	1978-79	1,043	
Tom Boerwinkle	1969-70	1,016	
Clifford Ray	1973-74	977	
Dennis Rodman	1995-98	952	

Kebuunus Pe	KEDUUNUS PEK GAME						
PLAYER	YR	RPG					
Dennis Rodman	1996-97	16.1					
Dennis Rodman	1997-98	15.0					
Dennis Rodman	1995-96	14.9					
Tom Boerwinkle	1970-71	13.8					
Artis Gilmore	1977-78	13.1					
Charles Oakley	1986-87	13.1					
Artis Gilmore	1976-77	13.0					
Charles Oakley	1987-88	13.0					
Artis Gilmore	1978-79	12.7					
Tom Boerwinkle	1969-70	12.5					

OFFENSIVE REBOUNDS

PLAYER	YR	OFF. REB.	
Dennis Rodman	1997-98	421	
Dennis Rodman	1995-96	356	
Elton Brand	1999-2000	348	
Horace Grant	1991-92	344	
Horace Grant	1992-93	341	
Charles Oakley	1987-88	326	
Dennis Rodman	1996-97	320	
Artis Gilmore	1977-78	318	
Artis Gilmore	1976-77	313	
Horace Grant	1993-94	306	

ALL-TIME SINGLE-SEASON LEADERBOARD

		Æ				

DEI ENGIVE HEDUUNDO						
PLAYER	YR	DEF. REB.				
Dennis Rodman	1997-98	780				
Charles Oakley	1986-87	775				
Artis Gilmore	1976-77	757				
Artis Gilmore	1977-78	753				
Artis Gilmore	1978-79	750				
Charles Oakley	1987-88	740				
Pau Gasol	2014-15	699				
Clifford Ray	1973-74	692				
NIKOLA VUČEVIĆ	2021-22	662				
Nate Thurmond	1974-75	645				

ASSISTS

PLAYER	YR	ASSISTS	
Guy Rodgers	1966-67	908	
Ennis Whatley	1983-84	662	
Michael Jordan	1988-89	650	
Norm Van Lier	1976-77	636	
Clem Haskins	1969-70	624	
Derrick Rose	2010-11	623	
Scottie Pippen	1991-92	572	
Norm Van Lier	1972-73	567	
Norm Van Lier	1973-74	548	
Norm Van Lier	1977-78	531	

STEALS

UILNEU			
PLAYER	YR	STLS	
Michael Jordan	1987-88	259	
Michael Jordan	1986-87	236	
Michael Jordan	1988-89	234	
Scottie Pippen	1994-95	232	
Michael Jordan	1989-90	227	
Michael Jordan	1990-91	223	
Michael Jordan	1992-93	221	
Scottie Pippen	1989-90	211	
Scottie Pippen	1993-94	211	
Michael Jordan	1984-85	196	

RINCKS

DECOMO			
PLAYER	YR	BLOCKS	
Artis Gilmore	1981-82	220	
Artis Gilmore	1976-77	203	
Artis Gilmore	1980-81	198	
Nate Thurmond	1974-75	195	
Artis Gilmore	1977-78	181	
Cliff Ray	1973-74	173	
Artis Gilmore	1978-79	156	
Ben Wallace	2006-07	156	
Tyrus Thomas	2008-09	151	
Pau Gasol	2014-15	147	

SEASONS PLAVED

OLNOUIS I LAI	LU	
PLAYER	SEASONS	
Michael Jordan	13	
Scottie Pippen	12	
Kirk Hinrich	11	
Tom Boerwinkle	10	
Luol Deng	10	
Jerry Sloan	10	
Bob Love	9	
Joakim Noah	9	
John Paxson	9	
Taj Gibson	8	
Will Perdue	8	

GAMES PLAYED

	_
PLAYER	GAMES
Michael Jordan	930
Scottie Pippen	856
Kirk Hinrich	748
Jerry Sloan	696
John Paxson	645
Luol Deng	637
Tom Boerwinkle	635
Bob Love	592
Joakim Noah	572
Taj Gibson	562

MINUTES

IIIIIIUILU	
PLAYER	MINUTES
Michael Jordan	35,887
Scottie Pippen	30,269
Jerry Sloan	24,798
Kirk Hinrich	23,545
Luol Deng	22,882
Bob Love	22,073
Norm Van Lier	19,122
Horace Grant	18,204
Joakim Noah	16,848
Artis Gilmore	16,777

POINTS

1 011110		
PLAYER	POINTS	
Michael Jordan	29,277	
Scottie Pippen	15,123	
Bob Love	12,623	
Luol Deng	10,286	
Jerry Sloan	10,233	
Chet Walker	9,788	
Artis Gilmore	9,288	
Kirk Hinrich	8,536	
Reggie Theus	8,279	
Derrick Rose	8,001	

SCORING AVERAGE (MIN. 100 GAMES)

PLAYER	G	PTS	PPG
Michael Jordan	930	29,277	31.5
ZACH LAVINE	272	6,649	24.4
Jalen Rose	128	2,742	21.4
Bob Love	578	12,623	21.3
Chet Walker	474	9,788	20.6
Bob Boozer	236	4,807	20.4
Elton Brand	155	3,117	20.1
Derrick Rose	406	8,001	19.7
Artis Gilmore	482	9,288	19.3
Reggie Theus	441	8,279	18.8

FIFI N GNAI S MANE

LIELD GONTS ININDE		
PLAYER	FGM	
Michael Jordan	10,962	
Scottie Pippen	5,991	
Bob Love	4,948	
Jerry Sloan	3,996	
Luol Deng	3,987	
Chet Walker	3,558	
Artis Gilmore	3,466	
Derrick Rose	3,102	
Kirk Hinrich	3,101	
Reggie Theus	3,047	

FIELD GOAL ATTEMPTS

PLAYER	FGA	
Michael Jordan	21,686	
Scottie Pippen	12,444	
Bob Love	11,497	
Jerry Sloan	9,357	
Luol Deng	8,675	
Kirk Hinrich	7,593	
Chet Walker	7,374	
Derrick Rose	6,920	
Reggie Theus	6,386	
Norm Van Lier	5,949	

FIELD GOAL % (MIN. 100 GAMES PLAYED)

PLAYER	FG-FGA	PCT.
Artis Gilmore	3,466-5,907	.587
Cristiano Felicio	431-754	.572
Steve Johnson	394-714	.552
Orlando Woolridge	2,352-4,417	.532
Horace Grant	2,844-5,371	.530
Eddy Curry	1,334-2,520	.529
Gene Banks	605-1,150	.526
Robin Lopez	1,028-1,955	.526
Omer Asik	159-303	.525
Tyson Chandler	842-1,648	.511

3-POINT FIELD GOALS MADE

PLAYER	3FGM	
Player	3FG	
Kirk Hinrich	1,049	
Ben Gordon	770	
ZACH LAVINE	731	
Scottie Pippen	664	
Michael Jordan	555	
Lauri Markkanen	493	
Nikola Mirotić	432	
COBY WHITE	432	
Steve Kerr	430	
Andrés Nocioni	403	

3-POINT FIELD GOALS

PLAYER	3FGA	
Kirk Hinrich	2,792	
Scottie Pippen	2,031	
ZACH LAVINE	1,880	
Ben Gordon	1,856	
Michael Jordan	1,670	
Lauri Markkanen	1,346	
Nikola Mirotić	1,197	
COBY WHITE	1,183	
Luol Deng	1,170	
Derrick Rose	1,158	

3-POINT FIELD GOAL % (MIN. 100 GAMES 75 35GM)

anmes, 13 sram)		
PLAYER	3FG-3FGA	PCT.
Steve Kerr	430-898	.479
B.J. Armstrong	297-679	.437
Craig Hodges	238-560	.425
Kyle Korver	238-560	.425
Ben Gordon	770-1,856	.415
Doug McDermott	179-449	.398
C.J. Watson	112-285	.393
Mike Dunleavy	269-686	.392
ZACH LAVINE	731-1880	.389
Jud Buechler	98-257	.381

FREE THROWS MADE

PLAYER	FT	
Michael Jordan	6,798	
Bob Love	2,727	
Chet Walker	2,672	
Scottie Pippen	2,477	
Artis Gilmore	2,355	
Jerry Sloan	2,241	
Reggie Theus	2,090	
Luol Deng	1,925	
Jimmy Butler	1,856	
Norm Van Lier	1,555	

FREE IHRUWS ATTEMPTED		
PLAYER	FTA	
Michael Jordan	8,115	
Scottie Pippen	3,576	
Bob Love	3,343	
Artis Gilmore	3,307	
Chet Walker	3,129	
Jerry Sloan	3,100	
Reggie Theus	2,593	
Luol Deng	2,490	
Jimmy Butler	2,241	
Norm Van Lier	2 በ11	

EDEE THROW % (MIN 100 CAM

LKEE I HKOM	% (MIN. 100 GAMES)	
PLAYER	FT-FTA	PCT.
Craig Hodges	117-130	.900
Tomas Satoransky	173-200	.865
Kyle Korver	132-153	.863
Fred Hoiberg	325-377	.862
B.J. Armstrong	822-954	.862
Ben Gordon	1,420-1,653	.859
Steve Kerr	323-378	.854
Chet Walker	2,672-3,129	.854
Jannero Pargo	99-116	.853
COBY WHITE	308-362	.851
lack Marin	165-194	851

OFFENSIVE REBOUNDS

PLAYER	OFF REB	
Joakim Noah	1,910	
Horace Grant	1,888	
Scottie Pippen	1,687	
Michael Jordan	1,547	
Artis Gilmore	1,491	
Taj Gibson	1,336	
David Greenwood	1,197	
Dave Corzine	1,135	
Luol Deng	1,109	
Dennis Rodman	1,097	

DEFENSIVE REBOUNDS

PLAYER	DEF REB	
Michael Jordan	4,289	
Scottie Pippen	4,039	
Artis Gilmore	3,851	
Joakim Noah	3,477	
David Greenwood	3,025	
Luol Deng	2,969	
Horace Grant	2,833	
Dave Corzine	2,394	
Taj Gibson	2,250	
Charles Oakley	2.195	

TOTAL REBOUNDS

PLAYER	REB	
Michael Jordan	5,836	
Tom Boerwinkle	5,745	
Scottie Pippen	5,726	
Joakim Noah	5,387	
Jerry Sloan	5,385	
Artis Gilmore	5,342	
Horace Grant	4,721	
David Greenwood	4,222	
Luol Deng	4,078	
Bob Love	3,998	

ASSISTS

HOOIOIO		
PLAYER	AST	
Michael Jordan	5,012	
Scottie Pippen	4,494	
Kirk Hinrich	3,811	
Norm Van Lier	3,676	
Derrick Rose	2,516	
Reggie Theus	2,472	
John Paxson	2,394	
Bob Weiss	2,008	
Tom Boerwinkle	2,007	
Toni Kukoč	1.840	

PERSONAL FOULS

2.534	
2,524	
2,493	
2,201	
1,849	
1,811	
1,741	
1,637	
1,610	
1,603	
	2,524 2,493 2,201 1,849 1,811 1,741 1,637 1,610

DISQUALIFICATIONS

PLAYER	DQS
Jerry Sloan	54
Norm Van Lier	39
Kirk Hinrich	37
Mickey Johnson	36
Scottie Pippen	32
Tom Boerwinkle	31
David Greenwood	29
Tyson Chandler	24
Luc Longley	23
Artis Gilmore	21
Taj Gibson	21

STEALS

0.1.1.10		
PLAYER	STL	
Michael Jordan	2,306	
Scottie Pippen	1,792	
Kirk Hinrich	857	
Norm Van Lier	724	
Luol Deng	639	
Horace Grant	587	
Jimmy Butler	583	
Reggie Theus	580	
Joakim Noah	481	
Toni Kukoč	476	

TURNOVERS

IUIIIUVLIIJ		
PLAYER	TO	
Michael Jordan	2,589	
Scottie Pippen	2,401	
Reggie Theus	1,567	
Kirk Hinrich	1,435	
Artis Gilmore	1,300	
Derrick Rose	1,186	
Luol Deng	1,157	
Joakim Noah	1,015	
Ben Gordon	965	
David Greenwood	948	

BLOCKED SHOTS

PLAYER	BLK
Artis Gilmore	1029
Michael Jordan	828
Joakim Noah	803
Scottie Pippen	774
Taj Gibson	695
Horace Grant	579
Dave Corzine	573
David Greenwood	526
Tyson Chandler	487
Lunt Dena	360

SCORING (APPEAR IN MIN. 70% OF TEAM GAMES)

MINUIE	3 PLAYEU				<u> </u>	(APPEAK IN MIN.	70% UF	· IEAM GAMES)	
SEASON	PLAYER	G	MIN	AVG	SEASON	PLAYER	G	PTS	AVG
1966-67	Guy Rodgers	81	3,063	37.8	1966-67	Guv Rodgers	81	1.459	18.0
1967-68	Bob Boozer	77	2.988	38.8	1967-68	Bob Boozer	77	1.655	21.5
1968-69	Jerry Sloan	78	2,939	37.7	1968-69	Bob Boozer	79	1,716	21.7
1969-70	Clem Haskins	82	3.214	39.2	1969-70	Bob Love	82	1,722	21.0
1970-71	Bob Love	81	3,482	43.0	1970-71	Bob Love	81	2,043	25.2
1971-72	Bob Love	79	3,108	39.3	1971-72	Bob Love	79	2,043	25.8
1972-73	Bob Love	73 82	3,033	37.0	1971-72		79 82	2,037 1.895	23.1
1973-74	Bob Love	82	3,292	40.1		Bob Love		,	
1974-75	Nate Thurmond	80	2,756	34.4	1973-74	Bob Love	82	1,785	21.8
1975-76	Norm Van Lier	76		34.4	1974-75	Bob Love	61	1,342	22.0
			3,026		1975-76	Bob Love	76	1,448	19.1
1976-77	Norm Van Lier	82	3,097	37.8	1976-77	Artis Gilmore	82	1,527	18.6
1977-78	Artis Gilmore	82	3,067	37.4	1977-78	Artis Gilmore	82	1,879	22.9
1978-79	Artis Gilmore	82	3,265	39.8	1978-79	Artis Gilmore	82	1,940	23.7
1979-80	Reggie Theus	82	3,029	36.9	1979-80	Reggie Theus	82	1,660	20.2
1980-81	Artis Gilmore	82	2,832	34.5	1980-81	Reggie Theus	82	1,549	18.9
1981-82	David Greenwood	82	2,914	35.5	1981-82	Artis Gilmore	82	1,517	18.5
1982-83	Reggie Theus	82	2,856	34.8	1982-83	Reggie Theus	82	1,953	23.8
1983-84	David Greenwood	78	2,718	34.8	1983-84	Orlando Woolridge	75	1,444	19.3
1984-85	Michael Jordan	82	3,144	38.3	1984-85	Michael Jordan	82	2,313	28.2
1985-86	Kyle Macy	82	2,426	29.6	1985-86	Orlando Woolridge	70	1.448	20.7
1986-87	Michael Jordan	82	3,281	40.0	1986-87	Michael Jordan	82	3,041	37.1*
1987-88	Michael Jordan	82	3,311	40.4	1987-88	Michael Jordan	82	2,868	35.0*
1988-89	Michael Jordan	81	3,255	40.2	1988-89	Michael Jordan	81	2.633	32.5*
1989-90	Michael Jordan	82	3,197	39.0	1989-90	Michael Jordan	82	2,753	33.6*
1990-91	Michael Jordan	82	3,034	37.0	1990-91	Michael Jordan	82	2,580	31.5*
1991-92	Scottie Pippen	82	3,164	38.6	1991-92	Michael Jordan	80	2,404	30.1*
1992-93	Scottie Pippen	81	3,123	38.6	1992-93	Michael Jordan	78	2,404	32.6*
1993 94	Scottie Pippen	72	2,759	38.3	1993-94	Scottie Pippen	70	1.587	22.0
1994-95	Scottie Pippen	79	3,014	38.2	1994-95	Scottie Pippen	79	1,692	21.4
1995-96	Michael Jordan	79 82	3,090	37.7	1994-95	Michael Jordan	79 82	2.491	21.4 30.4*
1996-97	Michael Jordan	82	3,106	37.9	1996-97	Michael Jordan	82 82	2,491	29.6*
1997-98	Michael Jordan	82	3,181	38.8				, .	
1998-99		44	3,181 1.654	38.8 37.6	1997-98	Michael Jordan	82	2,357	28.7*
	Toni Kukoc	44 81	2,999		1998-99	Toni Kukoc	44	828	18.8
1999-00	Elton Brand		,	37.0	1999-00	Elton Brand	81	1,627	20.1
2000-01	Elton Brand	74	2,906	39.3	2000-01	Elton Brand	74	1,490	20.1
2001-02	Trenton Hassell	78	2,237	28.7	2001-02	Marcus Fizer	76	938	12.3
2002-03	Jalen Rose	82	3,351	40.9	2002-03	Jalen Rose	82	1,816	22.1
2003-04	Jamal Crawford	80	2,811	35.1	2003-04	Jamal Crawford	80	1,383	17.3
2004-05	Kirk Hinrich	77	2,800	36.4	2004-05	Eddy Curry	63	1,012	16.1
2005-06	Kirk Hinrich	81	2,955	36.5	2005-06	Ben Gordon	80	1,349	16.9
2006-07	Luol Deng	82	3,071	37.5	2006-07	Ben Gordon	82	1,753	21.4
2007-08	Kirk Hinrich	75	2,380	31.7	2007-08	Ben Gordon	72	1,336	18.6
2008-09	Derrick Rose	81	3,000	37.0	2008-09	Ben Gordon	82	1,699	20.7
2009-10	Derrick Rose	78	2,871	36.8	2009-10	Derrick Rose	78	1,619	20.8
2010-11	Luol Deng	82	3,208	39.1	2010-11	Derrick Rose	81	2,026	25.0
2011-12	Luol Deng	54	2,129	39.4*	2011-12	Luol Deng	54	828	15.3
2012-13	Luol Deng	75	2,903	38.7*	2012-13	Luol Deng	75	1,237	16.5
2013-14	Jimmy Butler	67	2,591	38.7*	2013-14	Tai Gibson	82	1.069	13.0
2014-15	Jimmy Butler	65	2,513	38.7*	2014-15	Jimmy Butler	65	1.301	20.0
2015-16	Jimmy Butler	67	2,474	36.9	2015-16	Jimmy Butler	67	1.399	20.9
2016-17	Jimmy Butler	76	2,809	37.0	2016-17	Jimmy Butler	76	1.816	23.9
2017-18	Justin Holiday	72	2,265	31.5	2017-18	Lauri Markkanen	68	1,033	15.2
2018-19	ZACH LAVINE	63	2.171	34.5	2018-19	ZACH LAVINE	63	1,492	23.7
2019-20	ZACH LAVINE	60	2.085	34.6	2019-20	ZACH LAVINE	60	1,530	25.5
2020-21	ZACH LAVINE	58	2,003	35.1	2020-21	ZACH LAVINE ZACH LAVINE	58	1,550 1,591	27.4
2021-22	DEMAR DEROZAN	76	2,743	36.1	2020-21	DEMAR DEROZAN	76	2,118	27.9
LUL! LL	DEMINI DENOCALI	70	L,170	00.1	בטבו־בב	DEMIAN DENUZAN	70	2,110	21.0

^{*} league leader

SEASON	OAL %. (MIN. 20 PLAYER	FGM	FGA	PCT	SEASON	IROW %. (MIN. 8. Player	FTM	FTA	PCT
					1966-67	Guv Rodgers	383	475	.806
1966-67	Bob Boozer	538	1,104	.487					
1967-68	Bob Boozer	622	1,265	.492	1967-68	Flynn Robinson	285	344	.828
1968-69	Bob Boozer	661	1,375	.481	1968-69	Bob Boozer	394	489	.806
1969-70	Chet Walker	596	1,249	.477	1969-70	Chet Walker	483	568	.850
1970-71	Tom Boerwinkle	357	736	.485	1970-71	Chet Walker	480	559	.859
1971-72	Chet Walker	619	1,225	.505	1971-72	Chet Walker	481	568	.847
1972-73	Chet Walker	597	1,248	.478	1972-73	Bob Weiss	159	189	.841
1973-74	Cliff Ray	313	612	.511	1973-74	Chet Walker	439	502	.875
1974-75	Chet Walker	524	1.076	.487	1974-75	Chet Walker	413	480	.860
1975-76	Mickey Johnson	478	1.033	.463	1975-76	Bob Love	362	452	.801
1976-77	Artis Gilmore	570	1,091	.522	1976-77	Scott May	188	227	.828
1977-78	Artis Gilmore	704	1.260	.559	1977-78	Mickey Johnson	362	446	.812
1978-79	Artis Gilmore	753	1,310	.575	1978-79	Mickey Johnson	273	329	.830
1979-80	Artis Gilmore	305	513	.595	1979-80	Reggie Theus	500	597	.838
1980-81	Artis Gilmore	547	816	.670*	1980-81	Ricky Sobers	231	247	.935
	Artis Gilmore	546	837	.652*	1981-82	David Greenwood	240	291	.825
1981-82					1982-83	Reggie Theus	434	542	.801
1982-83	Orlando Woolridge	361	622	.580			231	275	
1983-84	Orlando Woolridge	570	1,086	.525	1983-84	Dave Corzine			.840
1984-85	Orlando Woolridge	679	1,225	.554	1984-85	Michael Jordan	630	746	.845
1985-86	Charles Oakley	281	541	.519	1985-86	George Gervin	283	322	.879
1986-87	Gene Banks	249	462	.539	1986-87	Michael Jordan	833	972	.857
1987-88	Michael Jordan	1,069	1,998	.535	1987-88	Michael Jordan	723	860	.841
1988-89	Michael Jordan	966	1,795	.538	1988-89	Michael Jordan	674	793	.850
1989-90	Michael Jordan	1,034	1,964	.526	1989-90	Michael Jordan	543	699	.848
1990-91	John Paxson	317	578	.548	1990-91	Michael Jordan	571	671	.851
1991-92	Horace Grant	457	790	.578	1991-92	Michael Jordan	491	590	.832
1992-93	Horace Grant	421	829	.508	1992-93	B. J. Armstrong	130	151	.861
1993-94	Horace Grant	460	878	.524	1993-94	B.J. Armstrong	194	227	.855
1994-95	Toni Kukoc	487	967	.504	1994-95	B.J. Armstrong	206	233	.884
1995-96	Michael Jordan	916	1,850	.495	1995-96	Michael Jordan	548	657	.834
1996-97	Michael Jordan	920	1.892	.486	1996-97	Michael Jordan	480	576	.833
1997-98	Michael Jordan	881	1,893	.465	1997-98	Michael Jordan	565	721	.784
					1998-99	Kornel David	90	111	.811
1998-99	Toni Kukoc	315	750	.420	1999-00	Hersey Hawkins	107	119	.899
1999-00	Elton Brand	630	1,306	.482					
2000-01	Elton Brand	578	1,215	.476	2000-01	Fred Hoiberg	136	157	.866
2001-02	Jalen Rose	276	587	.470	2001-02	Jalen Rose	125	149	.839
2002-03	Eddy Curry	335	573	.585*	2002-03	Jalen Rose	399	467	.854
2003-04	Eddy Curry	417	840	.496	2003-04	Jamal Crawford	200	240	.833
2004-05	Eddy Curry	393	730	.538	2004-05	Ben Gordon	233	270	.863
2005-06	Darius Songaila	236	491	.481	2005-06	Andrés Nocioni	204	242	.843
2006-07	Luol Deng	630	1,218	.517	2006-07	Ben Gordon	380	440	.864
2007-08	Luol Deng	429	896	.479	2007-08	Ben Gordon	266	293	.908
2008-09	Joakim Noah	207	372	.556	2008-09	Ben Gordon	330	382	.864
2009-10	Joakim Noah	262	520	.504	2009-10	Brad Miller	182	220	.827
2010-11	Joakim Noah	211	402	.525	2010-11	Derrick Rose	476	555	.858
2011-12	Carlos Boozer	448	842	.532	2011-12	Derrick Rose	194	239	.812
2012-13	Taj Gibson	214	441	.485	2012-13	Marco Belinelli	141	168	.839
2012-13 2013-14	Tai Gibson	429	896	.400	2013-14	D.J. Augustin	195	221	.882
2013-14 2014-15		429 254	896 506	.479 .502	2013-14	Jimmy Butler	386	463	.834
	Taj Gibson								
2015-16	Taj Gibson	263	500	.526	2015-16	Jimmy Butler	395	475	.832
2016-17	Taj Gibson	276	530	.521	2016-17	Jimmy Butler	585	676	.865
2017-18	Robin Lopez	342	645	.530	2017-18	Lauri Markkanen	140	166	.843
2018-19	Robin Lopez	304	535	.568	2018-19	Ryan Arcidiacono	89	102	.873
2019-20	ZACH LAVINE	539	1,199	.450	2019-20	Tomas Satoransky	106	121	.876
2020-21	Thaddeus Young	370	662	.559	2020-21	COBY WHITE	128	142	.901
2021-22	AYO DOSUNMU	278	535	.520	2021-22	DEMAR DEROZAN	520	593	.877

^{*} league leader

3-POINT FIELD GOAL %

	IT LEAST 50% OF TEAM G	AMES AND 1.0	3FGA/GAME)	
SEASON	PLAYER	3FGM	3FGA	PCT
1979-80	Reggie Theus	28	105	.267
1980-81	Reggie Theus	18	90	.200
1981-82	Reggie Theus	25	100	.250
1982-83	Reggie Theus	21	91	.231
1983-84	None qualified			
1984-85	None qualified			
1985-86	Kyle Macy	58	140	.414
1986-87	John Paxson	52	140	.371
1987-88	John Paxson	33	95	.347
1988-89	Craig Hodges	71	168	.423
1989-90	Craig Hodges	87	181	.481
1990-91	John Paxson	42	96	.438
1991-92	B.J. Armstrong	35	87	.402
1992-93	B.J. Armstrong	63	139	.453*
1993-94	B.J. Armstrong	60	135	.444
1994-95	Steve Kerr	89	170	.524*
1995-96	Steve Kerr	122	237	.515
1996-97	Steve Kerr	110	237	.440
1997-98	Steve Kerr	57	130	.438
1998-99	Rusty LaRue	30	89	.337
1999-00	Hersey Hawkins	55	141	.390
2000-01	Fred Hoiberg	103	250	.412
2001-02	A.J. Guyton	46	123	.374
2002-03	Donyell Marshall	33	87	.379
2003-04	Kirk Hinrich	144	369	.390
2004-05	Ben Gordon	134	331	.405
2005-06	Ben Gordon	166	382	.435
2006-07	Kirk Hinrich	140	337	.415
2007-08	Ben Gordon	142	346	.410
2008-09	Ben Gordon	173	422	.410
2009-10	Luol Deng	32	83	.386
2010-11	Kyle Korver	120	289	.415
2011-12	Kyle Korver	118	271	.435
2012-13	Nate Robinson	141	348	.405
2013-14	D.J. Augustin	132	321	.411
2014-15	Mike Dunleavy	107	263	.407
2015-16	Doug McDermott	110	259	.425
2016-17	Rajon Rondo	50	133	.376
2017-18	Denzel Valentine	143	370	.386
2018-19 2019-20	Antonio Blakeney Rvan Arcidiacono	36 54	91 138	.396 .391
2019-20 2020-21	ZACH LAVINE	200	477	.381 . 419
2020-21	ZACH LAVINE Zach Lavine	200 185	4// 475	.419
2021-22	LAUT LAVINE	100	4/0	.005

^{*} league leader

3-POINT	T FIELD GOALS MA	IDE	
SEASON	PLAYER	3FGM	
1979-80	Reggie Theus	28	
1980-81	Reggie Theus	18	
1981-82	Regale Theus	25	
1982-83	Reggie Theus	21	
1983-84	Mitchell Wiggins	7	
1984-85	Rod Higgins	10	
1985-86	Kyle Macy	58	
1986-87	John Paxson	52	
1987-88	John Paxson	33	
1988-89	Craig Hodges	71	
1989-90	Michael Jordan	92	
1990-91	Craig Hodges	44	
1991-92	Craig Hodges	36	
1992-93	Michael Jordan	81	
1993-94	Scottie Pippen	63	
1994-95	Scottie Pippen	109	
1995-96	Scottie Pippen	150	
1996-97	Scottie Pippen	156	
1997-98	Toni Kukoc	63	
1998-99	Brent Barry	52	
1999-00	Matt Maloney	62	
2000-01	Fred Hoiberg	103	
2001-02	Trenton Hassell	60	
2002-03	Jalen Rose	133	
2003-04	Jamal Crawford	165	
2004-05	Kirk Hinrich	144	
2005-06	Ben Gordon	166	
2006-07	Ben Gordon	155	
2007-08	Ben Gordon	142	
2008-09	Ben Gordon	173	
2009-10	Kirk Hinrich	104	
2010-11	Derrick Rose	128	
2011-12	Kyle Korver	118	
2012-13	Nate Robinson	141	
2013-14	D.J. Augustin	132	
2014-15	Aaron Brooks	121	
2015-16	Nikola Mirotić	135	
2016-17	Nikola Mirotić	129	
2017-18	Justin Holiday	161	
2018-19	ZACH LAVINE	120	
	Lauri Markkanen	120	
2019-20	ZACH LAVINE	184	
2020-21	ZACH LAVINE	200	
2021-22	ZACH LAVINE	185	

REBOUN Season	PLAYER	G	REB	AVG	SEASON	IVE REBOUNDS PLAYER	G	ORB	AVE
		-		9.1			80		
1966-67 1967-68	Jerry Sloan Jim Washington	80 82	726 825	9.1 10.1	1973-74 1974-75	Cliff Ray Nate Thurmond	80 80	285 259	3.6 3.2
1968-69	Tom Boerwinkle	80	889	11.1	1974-75		81	279	3.4
1969-70	Tom Boerwinkle	81	1.016	12.5	1975-76 1976-77	Mickey Johnson Artis Gilmore	82	313	3.4
	Tom Boerwinkle	82	,	12.5	1975-77	Artis Gilmore	82 82	318	3.9
1970-71			1,133						
1971-72	Tom Boerwinkle	80	897	11.2	1978-79	Artis Gilmore	82	293	3.6
1972-73	Clifford Ray	73	797	10.9	1979-80	David Greenwood	82	223	2.7
1973-74	Clifford Ray	80	977	12.2	1980-81	David Greenwood	82	243	3.0
1974-75	Nate Thurmond	80	904	11.3	1981-82	Artis Gilmore	82	224	2.7
1975-76	Tom Boerwinkle	74	792	10.7	1982-83	Dave Corzine	82	243	3.0
1976-77	Artis Gilmore	82	1,070	13.0	1983-84	David Greenwood	78	214	2.7
1977-78	Artis Gilmore	82	1,071	13.1	1984-85	Michael Jordan	78	214	2.7
1978-79	Artis Gilmore	82	1,043	12.7	1985-86	Charles Oakley	77	255	3.3
1979-80	David Greenwood	82	773	9.4	1986-87	Charles Oakley	82	299	3.6
1980-81	Artis Gilmore	82	828	10.1	1987-88	Charles Oakley	82	326	4.0
1981-82	Artis Gilmore	82	835	10.2	1988-89	Horace Grant	79	240	3.0
1982-83	David Greenwood	79	765	9.7	1989-90	Horace Grant	80	236	2.9
1983-84	David Greenwood	78	786	10.1	1990-91	Horace Grant	78	266	3.4
1984-85	Michael Jordan	82	534	6.5	1991-92	Horace Grant	81	344	4.2
1985-86	Charles Oakley	77	664	8.6	1992-93	Horace Grant	77	341	4.4
1986-87	Charles Oakley	82	1,074	13.1	1993-94	Horace Grant	70	306	4.4
1987-88	Charles Oakley	82	1,066	13.0	1994-95	Will Perdue	78	211	2.7
1988-89	Horace Grant	79	681	8.6	1995-96	Dennis Rodman	64	356	5.6*
989-90	Horace Grant	80	629	7.9	1996-97	Dennis Rodman	55	320	5.8*
990-91	Horace Grant	78	659	8.4	1997-98	Dennis Rodman	80	421	5.3*
1991-92	Horace Grant	81	807	10.0	1998-99	Dickey Simpkins	50	110	2.2
992-93	Horace Grant	77	729	9.5	1999-00	Elton Brand	81	348*	4.3*
1993-94	Horace Grant	70	769	10.9	2000-01	Elton Brand	74	285	3.9
994-95	Scottie Pippen	79	639	8.1	2001-02	Marcus Fizer	76	128	1.7
995-96	Dennis Rodman	64	952	14.9*	2002-03	Donyell Marshall	78	234*	3.0
996-97	Dennis Rodman	55	883	16.1*	2003-04	Antonio Davis	65	158	2.4
997-98	Dennis Rodman	80	1,201	15.0*	2004-05	Tyson Chandler	80	261	3.3
998-99	Toni Kukoc	44	310	7.0	2005-06	Tyson Chandler	79	265	3.4
1999-00	Elton Brand	81	810	10.0	2006-07	Ben Wallace	77	303	3.9
2000-01	Elton Brand	74	746	10.1	2007-08	Ben Wallace	50	175	3.5
2001-02	Marcus Fizer	76	427	5.6	2008-09	Joakim Noah	80	244	3.1
2002-03	Donvell Marshall	78	699	9.0	2009-10	Taj Gibson	82	226	2.8
2002-00	Antonio Davis	65	528	8.1	2010-11	Joakim Noah	48	182	3.8
2004-05	Tyson Chandler	80	775	9.7	2011-12	Joakim Noah	64	242	3.8
2005-06	Tyson Chandler	79	714	9.0	2012-13	Joakim Noah	66	260	3.9
2006-07	Ben Wallace	77	821	10.7	2013-14	Joakim Noah	80	282	3.5
2007-08	Ben Wallace	50	441	8.8	2014-15	Joakim Noah	67	219	3.3
2008-09	Joakim Noah	80	606	7.6	2015-16	Tai Gibson	73	206	2.8
2009-10	Joakim Noah	64	705	11.0	2016-17	Robin Lopez	81	244	3.0
2010-11	Carlos Boozer	59	565	9.6	2017-18	Bobby Portis	73	159	2.2
2011-12	Jnakim Noah	64	629	9.8	2018-19	Robin Lonez	74	140	1,9
2012-13	Joakim Noah	66	733	11.1	2019-20	Wendell Carter Jr.	43	139	3.2
2013-14	Joakim Noah	80	900	11.3	2020-21	Thaddeus Young	68	168	2.5
2013-14 2014-15	Pau Gasol	78	919	11.8	2020-21 2021-22	NIKOLA VUČEVIĆ	73	142	2.0 1.9
2014-15 2015-16	Pau Gasol	78 72	793	11.0	2021-22	MINULA VUCEVIO	10	142	1.3
2016-16 2016-17		72 55	793 384	7.0					
2016-17 2017-18	Taj Gibson Lauri Markkanen	55 68	384 508	7.U 7.5					
2018-19	Lauri Markkanen	52	470	9.0					
2019-20	Wendell Carter Jr.	43	405	9.4					
2020-21	NIKOLA VUČEVIĆ	26	300	11.5					
2021-22	NIKOLA VUČEVIĆ	73	804	11.0					

^{*} league leader

	IVE REBOUNDS			****	AS
SEASON	PLAYER	G	DRB	AVG	SEA
1973-74	Cliff Ray	80	692	8.7	196
1974-75	Nate Thurmond	80	645	8.1	1967
1975-76	Tom Boerwinkle	74	529	7.1	196
1976-77	Artis Gilmore	82	757	9.2	196
1977-78	Artis Gilmore	82	753	9.2	1970
1978-79	Artis Gilmore	82	750	9.1	1971
1979-80	David Greenwood	82	550	6.7	1972
1980-81	Artis Gilmore	82	608	7.4	1973
1981-82	Artis Gilmore	82	611	7.5	1974
1982-83	David Greenwood	79	548	6.9	1975
1983-84	David Greenwood	78	572	7.3	1976
1984-85	Michael Jordan	82	367	4.5	1977
1985-86	Sidney Green	80	450	5.6	1978
1986-87	Charles Oakley	82	775	9.5	1979
1987-88	Charles Oakley	82	740	9.0	198
1988-89	Michael Jordan	81	503	6.2	1981
1989-90	Michael Jordan	82	422	5.1	198
1990-91	Scottie Pippen	82	432	5.3	198
1991-92	Horace Grant	81	463	5.7	198
1992-93	Scottie Pippen	81	418	5.2	198
1993-94	Horace Grant	70	463	6.6	198
1994-95	Scottie Pippen	79	464	5.9	1987
1995-96	Dennis Rodman	64	596	9.3	198
1996-97	Dennis Rodman	55	563	10.2	198
1997-98	Dennis Rodman	80	780	9.8	199
1998-99	Toni Kukoc	44	245	5.6	1991
1999-00	Elton Brand	81	462	5.7	199
2000-01	Elton Brand	74	461	6.2	1993
2001-02	Marcus Fizer	76	299	3.9	1994
2002-03	Donyell Marshall	78	465	6.0	199
2003-04	Antonio Davis	65	370	5.7	199
2004-05	Tyson Chandler	80	514	6.4	1997
2005-06	Tyson Chandler	79	449	5.7	199
2006-07	Ben Wallace	77	518	6.7	199
2007-08	Ben Wallace	50	266	5,3	
2008-09	Joakim Noah	80	362	4.5	200
2009-10	Joakim Noah	64	485	7.6	200
2010-11	Carlos Boozer	59	435	7.4	200
2011-12	Carlos Boozer	66	450	6.8	200
2012-13	Carlos Boozer	79	596	7.5	200
2013-14	Joakim Noah	80	618	7.7	200
2014-15	Pau Gasol	78	699	9.0	200
2015-16	Pau Gasol	72	638	8.9	200
2016-17	Taj Gibson	55	263	4.8	200
2017-18	Lauri Markkanen	68	429	6.3	200
2018-19	Lauri Markkanen	52	396	7.6	201
2019-20	Wendell Carter Jr.	43	266	6.2	201
2020-21	NIKOLA VUČEVIĆ	26	241	9.3	201
2021-22	NIKOLA VUČEVIĆ	73	662	9.1	201
LOLI LL	MINORM ADDEASO	10	002	0.1	201

^{*} league leader

лесисте				
ASSISTS SEASON	PLAYER	G	AST	AVG
1966-67	Guy Rodgers	81	908	11.2*
1967-68	Keith Erickson	78	267	3.4
1968-69	Clem Haskins	79	306	3.9
1969-70	Clem Haskins	82	624	7.6
1970-71	Tom Boerwinkle	82	397	4.8
1971-72	Bob Weiss	82	377	4.6
1972-73	Norm Van Lier	80	567	7.1
1973-74	Norm Van Lier	80	548	6.9
1974-75	Norm Van Lier	70	403	5.8
1975-76	Norm Van Lier	76	500	6.6
1976-77	Norm Van Lier	82	636	7.8
1977-78	Norm Van Lier	78	531	6.8
1978-79	Reggie Theus	82	429	5.2
1979-80	Reggie Theus	82	515	6.3
1980-81	Reggie Theus	82	426	5.2
1981-82	Reggie Theus	82	476	5.8
1982-83	Reggie Theus	82	484	5.9
1983-84	Ennis Whatley	80	662	8.3
1984-85	Michael Jordan	82	481	5.9
1985-86	Kyle Macy	82	446	5.4
1986-87	John Paxson	82	467	5.7
1987-88	Michael Jordan	82	485	5.9
1988-89	Michael Jordan	81	650	8.0
1989-90	Michael Jordan	82	519	6.3
1990-91	Scottie Pippen	82	511	6.2
1991-92	Scottie Pippen	82	572	7.0
1992-93	Scottie Pippen	81	507	6.3
1993-94	Scottie Pippen	72	403	5.6
1994-95	Scottie Pippen	79	409	5.2
1995-96	Scottie Pippen	77	452	5.9
1996-97	Scottie Pippen	82	467	5.7
1997-98	Toni Kukoc	74 44	314	4.2
1998-99	Toni Kukoc		235	5.3
1999-00	Randy Brown	59	202	3.4
0000 01	Ron Artest	72	202	2.8
2000-01 2001-02	Fred Hoiberg	74 78	263 172	3.9 2.2
2001-02	Trenton Hassell Jalen Rose	78 82	395	2.2 4.8
2002-03	Kirk Hinrich	76	395 517	4.8 6.8
2003-04	Kirk Hinrich	77	494	6.4
2004-03	Kirk Hinrich	81	494 514	6.3
2005-00	Kirk Hinrich	80	500	6.3
2000-07	Kirk Hinrich	75	452	6.0
2007-00	Derrick Rose	81	512	6.3
2009-10	Derrick Rose	78	469	6.0
2010-11	Derrick Rose	81	623	7.7
2011-12	Derrick Rose	39	307	7.9
2012-13	Kirk Hinrich	60	314	5.2
2013-14	Joakim Noah	80	431	5.4
2014-15	Derrick Rose	51	251	4.9
2015-16	Jimmy Butler	67	321	4.8
2016-17	Raion Rondo	69	461	6.7
2017-18	Kris Dunn	52	310	6.0
2018-19	ZACH LAVINE	63	283	4.5
2019-20	Tomas Satoransky	65	354	5.4
2020-21	ZACH LAVINE	58	282	4.9
2021-22	DEMAR DEROZAN	76	374	4.9

STEALS						ED SHOTS			
SEASON	PLAYER	G	STL	AVG	SEASON	PLAYER	G	BLK	AVG
1973-74	Jerry Sloan	77	183	2.38	1973-74	Cliff Ray	80	173	2.16
1974-75	Jerry Sloan	78	171	2.19	1974-75	Nate Thurmond	80	195	2.44
1975-76	Norm Van Lier	76	150	1.97	1975-76	Mickey Johnson	81	66	0.81
1976-77	Wilbur Holland	79	169	2.14	1976-77	Artis Gilmore	82	203	2.48
1977-78	Wilbur Holland	82	164	2.00	1977-78	Artis Gilmore	82	181	2.21
1978-79	Wilbur Holland	82	122	1.49	1978-79	Artis Gilmore	82	156	1.90
1979-80	Ricky Sobers	82	136	1.66	1979-80	David Greenwood	82	129	1.57
1980-81	Reggie Theus	82	122	1.49	1980-81	Artis Gilmore	82	198	2.41
1981-82	Reggie Theus	82	87	1.06	1981-82	Artis Gilmore	82	221	2.70
1982-83	Reggie Theus	82	143	1.74	1982-83	Dave Corzine	82	109	1.33
1983-84	Ennis Whatley	80	119	1.49	1983-84	Dave Corzine	82	120	1.46
1984-85	Michael Jordan	82	196	2.39	1984-85	Jawann Oldham	63	127	2.02
1985-86	Gene Banks	82	81	0.99	1985-86	Jawann Oldham	52	134	2.58
1000 00	Kyle Macy	82	81	0.99	1986-87	Michael Jordan	82	125	1.52
1986-87	Michael Jordan	82	236	2.88	1987-88	Michael Jordan	82	131	1.60
1987-88	Michael Jordan	82	259	3.16*	1988-89	Brad Sellers	80	69	0.86
1988-89	Michael Jordan	81	234	2.89	1989-90	Michael Jordan	82	101	1.23
1989-90	Michael Jordan	82	227	2.03	1990-91	Scottie Pippen	82	93	1.13
1990-91	Michael Jordan	82	223	2.77	1991-92	Horace Grant	oz 81	93 131	1.62
1991-92	Michael Jordan	80	182	2.72	1992-93	Horace Grant	01 77	96	1.02
1992-93	Michael Jordan	78	221	2.28 2.83*	1992-93	Horace Grant	70	96 84	1.20 1.20
1993-94	Scottie Pippen	72	211	2.93	1994-95	Scottie Pippen	79	89	1.13
1994-95	Scottie Pippen	79	232	2.94	1995-96	Luc Longley	62	84	1.35
1995-96	Michael Jordan	82	180	2.20	1996-97	Luc Longley	59	66	1.12
1996-97	Scottie Pippen	82	154	1.88	1997-98	Luc Longley	58	62	1.07
1997-98	Michael Jordan	82	141	1.72	1998-99	Ron Harper	35	35	1.00
1998-99	Randy Brown	39	68	1.74	1999-00	Elton Brand	81	132	1.63
1999-00	Ron Artest	72	119	1.65	2000-01	Elton Brand	74	118	1.59
2000-01	Ron Artest	76	152	2.00	2001-02	Tyson Chandler	71	93	1.31
2001-02	Trenton Hassell	78	55	0.71	2002-03	Tyson Chandler	75	106	1.41
2002-03	Donyell Marshall	78	95	1.22	2003-04	Eddy Curry	73	83	1.14
2003-04	Jamal Crawford	80	111	1.39	2004-05	Tyson Chandler	80	141	1.76
2004-05	Kirk Hinrich	77	122	1.58	2005-06	Tyson Chandler	79	104	1.32
2005-06	Kirk Hinrich	81	94	1.16	2006-07	Ben Wallace	77	156	2.03
2006-07	Ben Wallace	77	111	1.44	2007-08	Ben Wallace	50	80	1.60
2007-08	Ben Wallace	50	69	1.38	2008-09	Tyrus Thomas	79	151	1.91
2008-09	Tyrus Thomas	79	91	1.15	2009-10	Taj Gibson	82	104	1.27
2009-10	Kirk Hinrich	74	85	1.15	2010-11	Taj Gibson	80	106	1.33
2010-11	Ronnie Brewer	81	106	1.31	2011-12	Joakim Noah	64	92	1.44
2011-12	Ronnie Brewer	66	72	1.09	2012-13	Joakim Noah	66	141	2.14
2012-13	Joakim Noah	66	78	1.18	2013-14	Joakim Noah	80	121	1.51
2013-14	Jimmy Butler	67	127	1.90	2014-15	Pau Gasol	78	114	1.88
2014-15	Jimmy Butler	65	114	1.75	2015-16	Pau Gasol	72	146	2.03
2015-16	Jimmy Butler	67	110	1.64	2016-17	Robin Lopez	81	117	1.44
2016-17	Jimmy Butler	76	143	1.88	2017-18	Robin Lopez	64	53	0.83
2017-18	Kris Dunn	46	104	2.00	2018-19	Robin Lopez	74	78	1.05
2017-16	Shaquille Harrison	40 73	104 89	1.22	2010-19	Daniel Gafford	43	76 56	1.30
2019-20	Kris Dunn	73 51	09 101	1.22	2020-21	Daniel Gafford	45 31	34	1.10
							73		
2020-21	Thaddeus Young	68	74	1.09	2021-22	NIKOLA VUČEVIĆ	13	71	1.00

^{*} league leader

ALEX CARUSO

41 71

1.70

2021-22

50-POINT CLUB (BULLS)

PTS.	PLAYER	OPP.	DATE	FG-FGA	FT-FTA
69*	Michael Jordan	03/28/90	at CLE	23-37	21-23
64*	Michael Jordan	01/16/93	vs. ORL	27-49	9-11
63**	Michael Jordan	04/20/86	at BOS (PO)	22-41	19-21
61*	Michael Jordan	03/04/87	at DET	22-39	17-18
61	Michael Jordan	04/16/87	vs. ATL	22-38	17-21
59	Michael Jordan	04/03/88	at DET	21-27	17-19
58	Michael Jordan	02/26/87	vs. NJ	16-25	26-27
57	Michael Jordan	12/23/92	vs. WAS	22-37	7-8
56	Chet Walker	02/06/72	vs. CIN	22-30	12-13
56	Michael Jordan	03/24/87	vs. PHI	22-32	12-15
56	Michael Jordan	04/29/92	at MIA (PO)	20-30	16-18
55	Michael Jordan	05/01/88	vs. CLE (PO)	24-45	7-7
55	Michael Jordan	06/16/93	vs. PHO (PO)	21-37	13-18
55	Michael Jordan	03/28/95	at NY	21-37	10-11
55	Michael Jordan	04/27/97	at WAS (PO)	22-35	10-10
54	Michael Jordan	11/03/89	vs. CLE	19-31	15-17
54*	Michael Jordan	11/20/92	at LAL	21-39	11-14
54	Michael Jordan	05/31/93	vs. NY (PO)	18-30	12-14
53	Michael Jordan	01/08/87	vs. POR	20-34	13-16
53	Michael Jordan	04/12/87	vs. IND	19-27	15-18
53	Michael Jordan	01/21/89	vs. PHO	20-28	13-15
53	Michael Jordan	03/07/96	vs. DET	21-28	9-10
53	Jimmy Butler	01/14/16	at PHI	15-30	21-25
52	Michael Jordan	12/17/87	vs. CLE	20-31	12-12
52	Michael Jordan	02/26/88	vs. POR	21-34	10-12
52	Michael Jordan	11/09/88	at BOS	18-33	14-16
52	Michael Jordan	11/16/88	at PHI	24-29	4-4
52	Michael Jordan	11/26/88	at DEN	19-27	11-14
52	Michael Jordan	12/20/89	at ORL	20-37	10-10
52	Michael Jordan	03/12/93	vs. CHA	21-35	8-9
52	Jimmy Butler	01/02/17	vs. CHA	15-24	21-22
51	Michael Jordan	03/19/92	at WAS	19-30	12-15
51	Michael Jordan	01/21/97	vs. NY	18-30	10-11
50	Michael Jordan	11/01/86	at NY	15-31	20-22
50	Michael Jordan	04/13/87	at MIL	16-31	18-22
50	Michael Jordan	03/18/88	vs. BOS	19-32	11-11
50	Michael Jordan	04/28/88	vs. CLE (PO)	19-35	12-12
50	Michael Jordan	02/16/89	vs. MIL	16-26	17-18
50	Michael Jordan	05/05/89	vs. CLE (PO)	14-28	22-27
50	Michael Jordan	03/24/92	vs. DEN	18-31	12-13
50	Michael Jordan	11/06/96	at MIA	18-33	13-14
50	Jamal Crawford	04/11/04	at TOR	18-34	8-11
50	ZACH LAVINE	04/09/21	AT ATL	18-31	7-12
50	DEMAR DEROZAN	03/31/22	VS. LAC	17-26	14-15

50-POINT CLUB (OPPONENTS)

PTS.	PLAYER	OPP.	DATE	FG-FGA	FT-FTA
68	Wilt Chamberlain	12/16/67	vs. PHI	30 40	8 2222
57	Lou Hudson	11/10/69	vs. ATL	25 34	78
			(at Auburn, Ala.)		
57	Adrian Dantley	12/04/82	at UT	20 27	17 22
57	Dominique Wilkins	12/10/86	at ATL	19 28	19 21
57	Jerry Stackhouse	04/03/01	vs. DET	21-36	11-13
56	Kelly Tripucka	01/29/83	at DET	18 26	20 22
54	Dave Bing	02/21/71	at DET	22 38	1010
54	Kyrie Irving	01/31/20	at BKN	19-23	9-10
53	Bradley Beal	02/23/20	vs. WAS	15-27	18-20
52	Rick Barry	02/16/67	vs. SF (at Fresno) 18 40	16 19
52	Tracy McGrady	02/21/03	at ORL	15-32	16-20
52	Michael Redd	03/04/07	at MIL	18-32	8-9
52	Klay Thompson	10/29/18	vs. GSW	18-29	2-2
51***	Ray Allen (PO)	04/30/09	vs. BOS	18-32	6-7
50*	Jamal Mashburn	11/12/94	vs. DAL	19 31	9 13
50	CJ McCollum	01/31/18	at POR	18-25	8-8
50	Joel Embiid	02/19/21	at PHI	17-26	15-17

^{*} OT Game ** 2 OT Game *** 3 OT Game

25-PLUS REBOUNDING GAMES

RBS.	PLAYER	DATE	OPPONENT
37	T. Boerwinkle	01/08/70	vs. PHO
35	C. Oakley	04/22/88	vs. CLE
33*	T. Boerwinkle	03/09/71	vs. MIL
29	M. Landsberger	01/28/79	at DEN
29	D. Rodman	12/27/97	vs. ATL
28	T. Boerwinkle	11/13/71	vs. HOU
28	A. Gilmore	12/22/78	vs. SAS
27	J. Washington	03/15/69	vs. SEA
27	D. Rodman	12/29/97	vs. DAL
27	B. Wallace	12/15/06	vs. MIL
26	A. Gilmore	11/11/77	at NJN
26	A. Gilmore	12/13/77	vs. DEN
26*	C. Oakley	03/15/86	vs. MIL
26	D. Rodman	01/10/97	at MIL
25	T. Boerwinkle	04/11/76	at MIL
25	A. Gilmore	02/11/78	vs. KCK
25*	A. Gilmore	12/12/81	vs. PHI
25	N Rodman	12/23/97	VS LAC

^{*} OT Game

ALL-TIME TRIPLE-DOUBLES

PLAYER	OPPONENT	DATE	PTS-REB-AST
G. Rodgers	vs. SFW	10/18/66	22-10-21
G. Rodgers	vs. BOS	01/17/67	13-10-10
J. Sloan	at PHI	11/25/67	22-16-13
J. Sloan	at PHX	12/05/69	21-13-11
T. Boerwinkle	vs. LAL	01/10/70	14-21-10
C.Haskins	vs. DET	03/14/70	24-10-15
T. Boerwinkle	at POR	01/21/71	10-16-10
T. Boerwinkle	vs. SEA	02/02/71	13-21-10
N. Van Lier	vs. NYK	02/17/72	21-11-14
C. Ray	at POR	12/22/72	10-12-10
N. Van Lier	vs. GSW	02/11/73	12-11-15
N. Van Lier	vs. BOS	12/08/73	26-13-11
N. Thurmond*	vs. ATL	10/18/74	22-14-13
N. Thurmond	at BUF	10/26/74	11-11-10
T. Boerwinkle	at BUF	04/01/75	12-11-11
T. Boerwinkle	vs. LAL	01/13/76	21-18-11
M. Johnson	vs. HOU	12/02/78	14-10-10
M. Johnson	vs. CLE	12/16/78	19-12-10
M. Johnson	vs. POR	02/20/79	13-12-12
M. Johnson	at NYK	03/24/79	33-13-10
W. Holland	at DET	04/08/79	18-11-11
R. Theus	vs. PHI	11/17/79	28-17-10
M. Jordan	vs. DEN	01/14/85	35-14-15
M. Jordan	vs. NYK	03/01/85	21-10-10
M. Jordan	vs. MIL	03/17/85	32-11-16
G. Banks	vs. HOU	02/01/86	18-10-10
C. Oakley	vs. PHI	02/10/87	20-12-11
C. Oakley	vs. NYK	03/29/87	15-14-10
M. Jordan	vs. NJN	01/02/88	25-10-10
M. Jordan	vs. DET	01/16/88	36-10-10
M. Jordan	vs. LAC	01/03/89	41-10-11
S. Pippen	vs. LAC	01/03/89	15-10-12
M. Jordan	vs. DEN	01/13/89	38-12-11
M. Jordan	vs. DET	01/31/89	21-12-10
M. Jordan	vs. IND	03/13/89	21-14-14
M. Jordan	at SEA	03/25/89	21-12-12
M. Jordan	vs. GSW	03/28/89	33-12-11
M. Jordan	at MIL	03/29/89	32-10-10
M. Jordan	vs. CLE	03/31/89	37-10-10
M. Jordan M. Jordan	VS. NJN	04/02/89	28-14-12
M. Jordan	vs. CHA	04/04/89	33-10-12
M. Jordan	at DET	04/06/89	31-13-10
M. Jordan M. Jordan	at ATL	04/09/89	40-10-12
M. Jordan	at IND	04/13/89	47-11-13
M. Jordan	at NJN	04/14/89	29-10-12
M. Jordan	VS. WAS	04/21/89	34-14-11
M. Jordan M. Jordan	at NYK (PO)	05/09/89	34-10-12
M. Jordan	VS. POR	02/23/90	35-10-10
S. Pippen	vs. MIL (PO)	04/27/90	17-10-13 13-13-12
S. Pippen	at LAC	11/23/90	
S. Pippen	vs. IND	12/22/90	18-10-11
3. Pippen	at NYK	04/04/91	20-10-12
S. Pippen M. Jordan	VS. CLE	12/04/91	28-15-10
M. Jordan M. Jordan	vs. CHA	12/06/91	19-11-10
M. Jordan	at ATL	02/21/92	33-10-14
S. Pippen	vs. CHA	04/01/92	18-10-12

PLAYER	OPPONENT	DATE	PTS-REB-AST
S. Pippen	vs. NYK (PO)	05/17/92	17-11-11
S. Pippen	at CLE	11/06/92	22-10-10
S. Pippen	vs. DET	11/11/92	16-12-10
M. Jordan	vs. CLE	12/09/92	28-11-10
M. Jordan	vs. PHI	12/19/92	23-10-10
M. Jordan	at CHA	12/29/92	28-12-11
S. Pippen	at ORL	01/12/93	13-10-10
S. Pippen	at SAS	03/05/93	39-13-10
M. Jordan	at NYK (PO)	06/02/93	29-10-14
S. Pippen	at PHX (PO)	06/11/93	15-12-12
S. Pippen	vs. CHA	12/20/93	22-11-10
S. Pippen	vs. DET	12/23/93	16-10-10
S. Pippen	vs. ORL	01/10/95	26-10-11
T. Kukoc	vs. BOS	03/30/95	14-10-11
S. Pippen	at CLE	11/09/95	18-13-12
S. Pippen	at SAS	11/22/95	15-10-13
D. Rodman	vs. PHI	01/16/96	10-21-10
S. Pippen	at MIA (PO)	05/01/96	22-18-10
M. Jordan+	All-Star Game (CLE)	02/09/97	14-11-11
M. Jordan	vs. TOR	04/14/97	30-11-10
J. Williams	vs. NJN	11/09/02	26-14-13
J. Rose	vs. PHX	02/24/03	21-14-11
K. Hinrich	vs. GSW	02/28/04	11-12-10
C. Duhon	vs. CHA	11/02/05	18-10-12
K. Hinrich	vs. NYK	12/14/07	15-12-14
D. Rose	at MEM	01/17/11	22-12-10
J. Noah	vs. MIL	02/22/12	13-13-10
J. Noah	vs. BOS	12/18/12	11-13-10
J. Noah	vs. PHI	02/28/13	23-21-11**
J. Noah	vs. ATL	02/11/14	19-16-11
J. Noah	vs. NYK	03/02/14	13-12-14
J. Noah	at DET	03/05/14	12-11-11
J. Noah	at MIN	04/09/14	15-13-10
P. Gasol	vs. POR	02/27/16	22-16-14
P. Gasol	vs. MIL	03/07/16	12-17-13
J. Butler	vs. DET	04/02/16	28-17-12
J. Butler	vs. PHI	04/13/16	10-12-10
R. Rondo	vs. CLE	12/02/16	15-10-12
J. Butler	at CLE	02/25/17	18-10-10
J. Butler	@ PHI	04/06/17	19-10-10
N. VUČEVIĆ	VS. BOS	05/07/21	18-14-10
L. BALL	VS. NOP	10/22/21	17-10-11

^{**} Noah recorded 11 blocks

^{*}Thurmond also had 12 blocks for the only quadruple double in Bulls history. + Jordan recorded first ever triple double in an NBA All Star Game.

NOTE: Jordan recorded seven consecutive triple doubles (03/25/89 04/6/89) and 10 in 11 games (03/25/89 04/14/89).

MINUTES

PLAYER	YR	MINUTES	
Michael Jordan	84-85	3,144	
Derrick Rose	08-09	3,000	
Elton Brand	99-00	2,999	
David Greenwood	79-80	2,791	
Reggie Theus	78-79	2,753	
Kirk Hinrich	03-04	2,706	
Scott May	76-77	2,369	
Tom Boerwinkle	68-69	2,365	
Ron Artest	99-00	2,238	
Trenton Hassell	01-02	2,237	

FIELD GOALS MADE

PLAYER	YR	FGM
Michael Jordan	84-85	837
Elton Brand	99-00	630
Derrick Rose	08-09	574
Reggie Theus	78-79	537
David Greenwood	79-80	498
Quintin Dailey	82-83	470
Ben Gordon	04-05	434
Scott May	76-77	431
Erwin Mueller	66-67	422
Mitchell Wiggins	83-84	399

FIFI N GNAIS ATTEMPTEN

I ILLU UUNLU NI ILIIII ILU			
PLAYER	YR	FGA	
Michael Jordan	84-85	1,625	
Elton Brand	99-00	1,306	
Derrick Rose	08-09	1,208	
Reggie Theus	78-79	1,119	
Ben Gordon	04-05	1,056	
David Greenwood	79-80	1,051	
Quintin Dailey	82-83	1,008	
Erwin Mueller	66-67	957	
Scott May	76-77	955	
Mitchell Wiggins	83-84	890	

FIELD GOAL % (MIN. 150 FGM)

YR	PCT.
21-22	.520 (278-535)
85-86	.519 (281-541)
84-85	.515 (837-1625)
81-82	.513 (202-394)
89-90	.504 (267-530)
87-88	.501 (254-507)
01-02	.501 (189-377)
71-72	.499 (222-445)
01-02	.497 (151-304)
09-10	.494 (311-629)
18-19	.485 (180-371)
89-90	.485 (190-392)
	21-22 85-86 84-85 81-82 89-90 87-88 01-02 71-72 01-02 09-10 18-19

3-PT FIFI D GOALS MADE

J I I I ILLU UUNLJ IIINUL			
YR	3FGM		
17-18	145		
03-04	144		
04-05	134		
19-20	133		
14-15	99		
04-05	94		
16-17	73		
21-22	70		
02-03	65		
99-00	60		
01-02	60		
	77.18 03-04 04-05 19-20 14-15 04-05 16-17 21-22 02-03 99-00		

3-PT FIELD GOALS ATTEMPTED FREE THROW % (MIN. 50 FTM)

J I I I ILLU UUNLU NI ILIIII ILU			
PLAYER	YR	3FGA	
Lauri Markkanen	17-18	401	
COBY WHITE	19-20	376	
Kirk Hinrich	03-04	369	
Ben Gordon	04-05	331	
Nikola Mirotić	14-15	313	
Chris Duhon	04-05	265	
Denzel Valentine	16-17	208	
Jay Williams	02-03	202	
Ron Artest	99-00	191	
AYO DOSUNMU	21-22	186	
Tony Snell	13-14	178	

3-PT FIELD GOAL % (MIN 25 3FGM)

O I I I I I LED GOILE /0 (mm 20 01 um)				
PLAYER	YR	PCT.		
Ben Gordon	04-05	.405 (134-331)		
A.J. Guyton	00-01	.391 (27-69)		
PATRICK WILLIAMS	20-21	.391 (54-138)		
Kirk Hinrich	03-04	.390 (144-369)		
AYO DOSUNMU	21-22	.376 (278-535)		
Trenton Hassell	01-02	.364 (60-165)		
Lauri Markkanen	17-18	.362 (145-401)		
Chris Duhon	04-05	.355 (94-265)		
COBY WHITE	19-20	.354 (133-376)		
Denzel Valentine	16-17	.351 (73-208)		

FREE I HKUW 3 MADE				
YR	FTM			
84-85	630			
99-00	367			
79-80	337			
78-79	264			
04-05	233 228			
	213			
82-83	209			
82-83	206			
08-09	197			
	99-00 79-80 78-79 04-05 14-15 83-84 82-83 82-83			

FRFF THROWS ATTFMPTED

TULL IIIUUMA HIILMITILU			
PLAYER	YR	FTA	
Michael Jordan	84-85	746	
Elton Brand	99-00	536	
David Greenwood	79-80	416	
Reggie Theus	78-79	347	
Mitchell Wiggins	83-84	287	
Nikola Mirotić	14-15	284	
Quintin Dailey	82-83	282	
Ron Artest	99-00	279	
Ben Gordon	04-05	270	
Charles Oakley	85-86	269	

70 (
PLAYER	YR	PCT.	
B.J. Armstrong	89-90	.885 (69-78)	
Ben Gordon	04-05	.863 (233-270)	
Michael Jordan	84-85	.845 (630-746)	
Lauri Markkanen	17-18	.843 (140-166)	
Scott May	76-77	.828 (188-227)	
Kornel David	98-99	.811 (90-111)	
David Greenwood	79-80	.810 (337-416)	
Kirk Hinrich	03-04	.804 (135-168)	
Nikola Mirotić	14-15	.803 (228-284)	
Wendell Carter Jr.	18-19	.795 (89-112)	

OFFENSIVE REROUNDS

ULL FINGLAF UFDOOMAG			
PLAYER	YR	0FF	
Elton Brand	99-00	348	
Charles Oakley	85-86	255	
Taj Gibson	09-10	226	
David Greenwood	79-80	223	
Joakim Noah	07-08	174	
Stacey King	89-90	169	
Michael Jordan	84-85	167	
Rod Higgins	82-83	159	
Brad Sellers	86-87	155	
Horace Grant	87-88	155	

DEEENGINE DEDOUNDS

NELENSINE KEROONDS			
PLAYER	YR	DEF	
David Greenwood	79-80	550	
Elton Brand	99-00	462	
Lauri Markkanen	17-18	429	
Charles Oakley	85-86	409	
Taj Gibson	09-10	385	
Michael Jordan	84-85	367	
Nikola Mirotić	14-15	341	
Andrés Nocioni	04-05	317	
Scott May	76-77	296	
Horace Grant	87-88	292	

ALL-TIME ROOKIE RECORDS

	REB	

I O I NE IIEDOUIDO				
YR	REB			
68-69	889			
71-72	869			
99-00	810			
79-80	773			
85-86	664			
09-10	611			
84-85	534			
17-18	508			
66-67	497			
87-88	447			
	7/8 68-69 71-72 99-00 79-80 85-86 09-10 84-85 17-18 66-67	YR REB 68-69 889 71-72 869 99-00 810 77-80 773 85-86 664 09-10 611 84-85 534 17-18 508 66-67 497		

ASSISTS

PLAYER	YR	<i>ASSISTS</i>
Ennis Whatley	83-84	662
Kirk Hinrich	03-04	517
Derrick Rose	08-09	512
Michael Jordan	84-85	481
Reggie Theus	78-79	429
Chris Duhon	04-05	398
Jay Williams	02-03	350
Quintin Dailey	82-83	280
AYO DOSUNMU	21-22	256

YR	STL
84-85	196
83-84	119
99-00	119
83-84	106
03-04	101
78-79	93
87-88	91
02-03	86
04-05	82
93-94	81
	84-85 83-84 99-00 83-84 03-04 78-79 87-88 02-03 04-05

DLUUNO		
PLAYER	YR	BLK
Elton Brand	99-00	132
David Greenwood	79-80	129
Taj Gibson	09-10	104
Tyson Chandler	01-02	93
Tyrus Thomas	06-07	76
Michael Jordan	84-85	69
Brad Sellers	86-87	68
Rod Higgins	82-83	65
Joakim Noah	07-08	64
Wendell Carter Jr.	18-19	58
Stacev Kinn	89-90	58

DOINTS

<i>PUINI</i> 3			
PLAYER	YR	PTS	
Michael Jordan	84-85	2,313	
Elton Brand	99-00	1,627	
Derrick Rose	08-09	1,361	
Reggie Theus	78-79	1,338	
David Greenwood	79-80	1,334	
Ben Gordon	04-05	1,235	
Quintin Dailey	82-83	1,151	
Scott May	76-77	1,050	
Lauri Markkanen	17-18	1,033	
Mitchell Winnins	83-84	1 018	

POINTS PER GAME

<i>FUINTS FLIT</i> (MIIIL		
PLAYER	YR	PPG	
Michael Jordan	84-85	28.2	
Elton Brand	99-00	20.1	
Derrick Rose	08-09	16.8	
Reggie Theus	78-69	16.3	
David Greenwood	79-80	16.3	
Lauri Markkanen	17-18	15.2	
Quintin Dailey	82-83	15.1	
Ben Gordon	04-05	15.1	
Scott May	76-77	14.6	
COBY WHITE	19-20	13.2	

		REGU	LAR SEA	ISON	PLAYO	FFS
YEAR	HEAD COACH	W-L	PCT.	FINISH	W-L	PCT.
966-67	John Kerr*	33-48	.407	4th	0-3	.000
967-68	John Kerr	29-53	.354	4th	1-4	.200
TOTALS		62-101	.380		1-7	.125
968-69	Dick Motta	33-49	.402	5th		
969-70	Dick Motta	39-43	.476	3rd	1-4	.200
970-71	Dick Motta*	51-31	.622	2nd	3-4	.429
1971-72	Dick Motta	57-25	.695	2nd	0-4	.000
1972-73	Dick Motta	51-31	.622	2nd	3-4	.429
1973-74	Dick Motta	54-28	.659	2nd	4-7	.364
1974-75	Dick Motta	47-35	.573	1st	4-7 7-6	.538
					/-O 	.000
1975-76	Dick Motta	24-58	.293	4th		
TOTALS		356-300	.543		18-29	.383
1976-77	Ed Badger	44-38	.537	2nd	1-2	.333
1977-78	Ed Badger	40-42	.488	3rd		
TOTALS		84-80	.512		1-2	.333
1978-79	Larry Costello	20-36	.357			
TOTALS	Lully Oddiolid	20-36	.357			
IUIALS		20-30	.33/			
1978-79	Scotty Robertson (Interim)	11-15	.423	5th		
TOTALS		11-15	.423			
1979-80	Jerry Sloan	30-52	.366	3rd		
1980-81	Jerry Sloan	45-37	.549	2nd	2-4	.333
1981-82	Jerry Sloan	19-32	.373			
TOTALS	2011 (0.0011	94-121	.437		2-4	.333
1981-82	Phil Johnson (Interim)	0-1	.000			
TOTALS	Thii Johnoon (intolin)	0-1	.000			
1981-82	Rod Thorn (Interim)	15-15	.500	5th		
TOTALS	nou mom (imemin)	15-15	.500	JIII		
1982-83	Paul Westhead	28-54	.341	4th		
	raui wediileau			4111		
TOTALS		28-54	.341			
1983-84	Kevin Loughery	27-55	.329	5th		
1984-85	Kevin Loughery	38-44	.463	3rd	1-3	.250
TOTALS		65-99	.396		1-3	.250
1985-86	Stan Albeck	30-52	.366	4th	0-3	.000
TOTALS		30-52	.366		0-3	.000
1986-87	Doug Collins	40-42	.488	5th	0-3	.000
1987-88	Doug Collins	50-32	.400 .610	2nd	4-6	.400
1988-89	Doug Collins	47-35	.573	5th	9-8	.529
TOTALS	פוווווס אחח	47-33 137-109	.557	JIII	ย-0 13-17	.028 . 433
IUIALS		197-109	.33/		13-17	.433

^{*} Named NBA Coach of the Year

ALL-TIME HEAD COACHES RECORDS

		REGULAR SEASON			PLAYO		
YEAR	HEAD COACH	W-L	PCT.	FINISH	W-L	PCT.	
1989-90	Phil Jackson	55-27	.671	2nd	10-6	.625	
1990-91	Phil Jackson	61-21	.744	1st	15-2	.882	
1991-92	Phil Jackson	67-15	.817	1st	15-7	.682	
1992-93	Phil Jackson	57-25	.695	1st	15-4	.789	
1993-94	Phil Jackson	55-27	.671	2nd	6-4	.600	
1994-95	Phil Jackson	47-35	.573	3rd	5-5	.500	
1995-96					15-3		
	Phil Jackson*	72-10	.878	1st		.833	
1996-97	Phil Jackson	69-13	.841	1st	15-4	.789	
1997-98	Phil Jackson	62-20	.756	1st	15-6	.714	
TOTALS		545-193	.738		111-41	.730	
1998-99	Tim Floyd	13-37	.260	8th			
1999-00	Tim Floyd	17-65	.207	8th			
2000-01	Tim Floyd	15-67	.183	8th			
2001-02	Tim Floyd	4-21	.160				
TOTALS		49-190	.205				
2001-02	Bill Berry (Interim)	0-2	.000				
TOTALS	DIII DGILY (IIIIGIIIII)	0-2	.000				
0001.00	Dill Cortural-la	17.00	nnn	O+b			
2001-02	Bill Cartwright	17-38	.309	8th			
2002-03	Bill Cartwright	30-52	.366	6th			
2003-04	Bill Cartwright	4-10	.286	-	-	-	
TOTALS		51-100	.338				
2003-04	Pete Myers (Interim)	0-2	.000	-	-		
TOTALS		0-2	.000				
2003-04	Scott Skiles	19-47	.288	8th	_		
2004-05	Scott Skiles	47-35	.572	2nd	2-4	.333	
	Scott Skiles			3rd			
2005-06		41-41	.500		2-4	.333	
2006-07	Scott Skiles	49-33	.598	3rd	6-4	.600	
2007-08	Scott Skiles	9-16	.360	-	-	-	
TOTALS		165-172	.490		10-12	.455	
2007-08	Pete Myers (Interim)	0-1	.000	-	-	-	
TOTALS		0-1	.000				
2007-08	Jim Boylan (Interim)	24-32	.429	-	-		
TOTALS		24-32	.429				
2008-09	Vinny Del Negro	41-41	.500	2nd	3-4	.429	
2009-10	Vinny Del Negro	41-41	.500	3rd	1-4	.200	
TOTALS		82-82	.500		4-8	.333	
2010-11	Tom Thibodeau*	62-20	.756	1st	9-7	.563	
2011-12	Tom Thibodeau	50-16	.758	1st	2-4	.333	
2012-13	Tom Thibodeau	45-37	.549	2nd	5-7	.417	
2013-14	Tom Thibodeau	48-34	.585	2nd	1-4	.200	
2014-15	Tom Thibodeau	50-32	.610	2nd	6-6	.500	
TOTALS	10111 11111000000	255-139	.647	LIIU	23-28	.451	
2015-16	Fred Hoiberg	42-40	.512	4th	- 0.4	-	
2016-17	Fred Hoiberg	41-41	.500	4th	2-4	.333	
2017-18	Fred Hoiberg	27-55	.329	5th	-	-	
2018-19 TOTALS	Fred Hoiberg	5-19 115-155	.208 .430	-	2-4	.333	
	Pos Don In			Aut			
2018-19 2019-20	Jim Boylen	17-41	.293	4th 2rd	-	-	
ZU19-ZU TOTALS	Jim Boylen	22-43 39-84	.338 .317	3rd	-	-	
2020-21 2021-22	Billy Donovan Billy Donovan	31-41 46-36	.431	3rd 2nd	- 1-4	- .200	
	וושעטווטע אוווט		.561	LIIU			
TOTALS		77-77	.500		1-4	.200	

^{*} Named NBA Coach of the Year

ALL-TIME NBA RECORD

	HOI	VIE .	ROAD			NEU	TRAL		TOI	TAL		
YEAR	W-L	PCT.	W-L	PCT.	1	W-L	PCT.	W-	L	PCT.	FINISH	GB
1966-67	17-19	.472	9-17	.346	7	7-12	.368	33	-48	.407	4th	11
1967-68	11-22	.333	12-23	.343	6	6-8	.429	29	-53	.354	4th	27
1968-69	19-21	.475	12-25	.324	2	2-3	.400	33	49	.402	5th	22
1969-70	23-10	.697	9-25	.265	7	7-8	.467	39	-43	.476	3rd	9
1970-71	30-11	.732	17-19	.472	L	4-1	.800	51-	31	.622	2nd	15
1971-72	29-12	.707	26-12	.684	2	2-1	.667	57-	25	.695	2nd	6
1972-73	29-12	.707	20-19	.513	2	2-0	1.000	51-	31	.622	2nd	9
1973-74	32-9	.780	21-19	.536	1	1-0	1.000	54	-28	.659	2nd	5
1974-75	29-12	.707	18-23	.439	(0-0	.000	47-	35	.573	1st	-
1975-76	15-26	.366	9-32	.220	(0-0	.000	24	-58	.293	4th	14
1976-77	31-10	.756	13-28	.317	(0-0	.000	44	38	.537	2nd	6
1977-78	29-12	.707	11-30	.268	1	1-0	1.000	40	-42	.488	3rd	8
1978-79	19-22	.463	12-29	.293	ĺ	0-0	.000	31-	51	.378	5th	17
1979-80	21-20	.512	9-32	.220	(0-0	.000	30	-52	.366	3rd*	19
1980-81	26-15	.604	19-22	.463	(0-0	.000	45	-37	.549	2nd	15
1981-82	22-19	.537	12-29	.243	(0-0	.000	34	-48	.415	5th	21
1982-83	18-23	.440	10-31	.240		0-0	.000	28		.341	4th	23
1983-84	18-23	.440	9-32	.214		0-0	.000	27-		.329	5th	23
1984-85	26-15	.634	12-29	.293		0-0	.000	38		.463	3rd	21
1985-86	22-19	.537	8-33	.195		0-0	.000		-52	.366	4th	27
1986-87	29-12	.707	11-30	.268	(0-0	.000	40		.488	5th	17
1987-88	30-11	.732	20-21	.488	(0-0	.000	50	-32	.610	2nd	4
1988-89	30-11	.732	17-24	.415	(0-0	.000	47-	35	.573	5th	16
1989-90	36-5	.878	19-22	.463	(0-0	.000	55	-27	.671	2nd	4
1990-91	35-6	.854	26-15	.634	(0-0	.000	61-	21	.744	1st	-
1991-92	36-5	.878	31-10	.756	(0-0	.000	67-	15	.817	1st	-
1992-93	31-10	.756	26-15	.534	(0-0	.000	57-	25	.695	1st	-
1993-94	31-10	.756	24-17	.585	(0-0	.000	55		.671	2nd	2
1994-95	28-13	.683	19-22	.463	(0-0	.000	47-	35	.573	3rd	5
1995-96	39-2	.951	33-8	.805	(0-0	.000	72-	10	.878	1st	-
1996-97	39-2	.951	30-11	.732	(0-0	.000	69		.841	1st	-
1997-98	37-4	.902	25-16	.610	(0-0	.000	62	-20	.756	1st	-
1998-99	8-17	.320	5-20	.200		0-0	.000	13-		.260	7th	20
1999-00	12-29	.293	5-36	.122		0-0	.000	17-		.207	8th	39
2000-01	10-31	.244	5-36	.122		0-0	.000	15-		.183	8th	37
2001-02	14-27	.341	7-34	.171		0-0	.000	21-		.256	8th	29
2002-03	27-14	.659	3-38	.073		0-0	.000		-52	.366	6th	20
2003-04	14-27	.341	9-32	.220		0-0	.000		-59	.280	8th	38
2004-05	27-14	.659	20-21	.488		0-0	.000	47-		.573	2nd	7
2005-06	21-20	.512	20-21	.488		0-0	.000	41-		.500	3rd*	23
2006-07	31-10	.756	18-23	.439		0-0	.000		-33	.598	3rd	4
2007-08	20-21	.488	13-28	.317		0-0	.000		-49	.402	4th	26
2008-09	28-13	.683	13-28	.317		0-0	.000	41-		.500	2nd	25
2009-10	24-17	.585	17-24	.415		0-0	.000	41-		.500	3rd	20
2010-11	36-5	.878	26-15	.634		0-0	.000		-20	.756	1st	-
2011-12	26-7	.788	24-9 21-20	.727		0-0	.000	50	-16 -37	.758 .549	1st 2nd	- 4 E
2012-13	24-17	.585		.512		0-0	.000				2.10	4.5
2013-14 2014-15	27-14 27-14	.659 .659	21-20 23-18	.512 .561		0-0 0-0	.000 .000		-34 -32	.585 .610	2nd 2nd	8
			23-18 16-25	.390		u-u N-N	.000 .000		-32 -40		ZIIU 4th	3 15
2015-16 2016-17	26-15 25-16	.634 .610	16-25 16-25	.390		u-u N-N	.000 .000	42		.512 .500	4111 4th	10 10
2016-17	20-16 17-24	.010 .415	10-20 10-31	.244	,	u-u O-O	.000 .000		41 :55	.500 .329	4111 5th	10 23
2017-10	9-32	.220	13-27	.325		0-0 0-1	.000		.00 -60	.268	4th	38
2019-20	14-20	.412	8-23	.258		0-0	.000		-43	.338	3rd	30
2020-21	15-21	.417	16-20	.444		0-0	.000	31-		.431	3rd	15
2021-22	27-14	.659	19-22	.463		0-0	.000		-36	.561	2nd	5
					,							

31-33 .484

2,304-2,212 .510

TOTALS 1,376-862 .615 897-1,317 .405

BULLS VS. OPPONENTS I	N PRESEASON	<u>Bulls' Al</u> l-ti	ME PRESEASON RECORD
TEAM	W-L	YEAR	W-L
Atlanta	11-11	1966-67	6-3
Baltimore	2-3	1967-68	4-8
Boston	5-7	1968-69	3-4
Buffalo	2-0	1969-70	6-4
Charlotte Hornets	3-4	1970-71	6-4
Cleveland	8-8		
Cincinnati	4-2	1971-72	5-5
Dallas Chaparrals	1-0	1972-73	4-4
Dallas Mavericks	6-5	1973-74	5-3
Denver	11-5	1974-75	5-3
Detroit	14-14	1975-76	3-5
Houston	1-5	1976-77	5-3
Indiana	22-18	1977-78	2-6
Kansas Citv	5-4	1978-79	4-4
Kentucky	0-2	1979-80	1-7
Los Angeles Clippers	2-5	1980-81	1-7
Los Angeles Lakers	1-3	1981-82	4-4
Miami	4-0	1982-83	6-2
Memphis	5-4	1983-84	5-3
Milwaukee	23-31		5-3 5-2
Minnesota	9-9	1984-85	
New York Knicks	5-8	1985-86	0-8
New Jersev Nets	9-1	1986-87	3-5
New Orleans Hornets/Pelicans	5-5	1987-88	5-4
Seattle/Oklahoma City	17-13	1988-89	6-2
Orlando	0-2	1989-90	8-0
Philadelphia	5-1	1990-91	5-3
Phoenix	4-8	1991-92	8-1
Pittsburgh	0-1	1992-93	9-0
Portland	3-3	1993-94	4-4
Sacramento	7-3	1994-95	4-4
San Antonio	3-1	1995-96	5-3
St. Louis	1-2	1996-97	4-4
Toronto	7-4	1997-98	2-4*
Utah	6-3	1998-99	0-2
Virginia	0-1		
Washington	15-7	1999-00	2-6
TOTALS	228-199	2000-01	3-5
IUIALO	220-133	2001-02	3-5
		2002-03	3-5
		2003-04	4-4
		2004-05	3-5
* In 1997, the Bulls participated in an		2005-06	3-5
Championship in Paris, France. They	defeated PSG	2006-07	6-2
Racing (89-82 on 10/17/97) and Olyn	ipiakos (104-78 on	2007-08	4-3
10/18/97); these two games are not i or overall preseason records.	nciuueu in ine 1997-98	2008-09	4-4
ui uvoidii pieaedaviii legulus.		2009-10	6-2**
** In 2009, the Bulls participated in 1	the EA Snorts NRA	2010-11	4-4
Europe Live Tour. They defeated the		2011-12	2-0
the O ₂ Arena in London, England.		2012-13	5-2
L			0-2 8-0***
*** In 2013, the Bulls participated in		2013-14	
They defeated the Washington Wiza	rds 83-81, at HSBC	2014-15	4-4
Arena in Rio de Janeiro, Brazil.		2015-16	4-4
		2016-17	3-4
		2017-18	3-3
		2018-19	2-3
		2019-20	2-3
		0000.01	0.1
		2020-21	3-1
		2020-21 2021-22	ง-เ 4-0

STARTING LINEUPS IN OPENERS / 1966-1992

1966-1967		1975-1976		1984-1985	
Bob Boozer	F	Bob Love	F	Steve Johnson F	
Don Kojis	F	Cliff Pondexter	F	Orlando Woolridge F	
Len Chapell	C	Tom Boerwinkle	C	Caldwell Jones C	
Guy Rodgers	G	Jerry Sloan	G	Michael Jordan G	
Jerry Sloan	G	Norm Van Lier	G	Ennis Whatley G	
1967-1968		1976-1977		1985-1986	
Bob Boozer		Mickey Johnson	F	Orlando Woolridge F	
Barry Clemens	F	Bob Love	F	Sidney Green F	
Erwin Mueller	Ċ	Artis Gilmore	Ċ	Jawann Oldham C	
Guy Rodgers	G	John Laskowski	G	Kyle Macy G	
Jerry Sloan	G	Norm Van Lier	G	Michael Jordan G	
		1077-1070		1006-1007	
1968-1969		1977-1978		1986-1987	
Bob Boozer	F	Mickey Johnson	F	Earl Cureton F	
Jim Washington	F	Scott May	F	Charles Oakley F	
Tom Boerwinkle	C	Artis Gilmore	C	Granville Waiters C	
Flynn Robinson	G	Wilbur Holland	G	Steve Colter G	
Jerry Sloan	G	Norm Van Lier	G	Michael Jordan G	
1969-1970		1978-1979		1987-1988	
Bob Kauffman		Mickey Johnson	F	Brad Sellers F	
Chet Walker	F	Mark Landsberger	F	Charles Oakley F	
Tom Boerwinkle	C	Artis Gilmore	C	Artis Gilmore C	
Clem Haskins	G	Wilbur Holland	G	John Paxson G	
Jerry Sloan	G	Reggie Theus	G	Michael Jordan G	
1970-1971		1979-1980		1988-1989	
Bob Love		Scott May	F	Brad Sellers F	
Chet Walker	F	David Greenwood	r F	Horace Grant F	
Tom Boerwinkle	C	Artis Gilmore	r C	Bill Cartwright C	
Jerry Sloan	G	Ricky Sobers	G	Sam Vincent G	
Bob Weiss	G	Reggie Theus	G	Michael Jordan G	
	Ü		ū	-	
<i>1971-1972</i>		1980-1981		<u>1989-1990</u>	
Bob Love	F	David Greenwood	F	Horace Grant F	
Chet Walker	F	Larry Kenon	F	Scottie Pippen F	
Tom Boerwinkle	C	Artis Gilmore	C	Bill Cartwright C	
Jim King	G	Reggie Theus	G	John Paxson G	
Jerry Sloan	G	Sam Worthen	G	Michael Jordan G	
1972-1973		<i>1981-1982</i>		1990-1991	
Bob Love	F	David Greenwood	F	Horace Grant F	
Chet Walker	F	Dwight Jones	F	Scottie Pippen F	
Clifford Ray	C	Artis Gilmore	C	Bill Cartwright C	
Jerry Sloan	G	Ronnie Lester	G	John Paxson G	
Norm Van Lier	G	Reggie Theus	G	Michael Jordan G	
1973-1974		1982-1983		1991-1992	
Howard Porter		Tracy Jackson	F	Horace Grant F	
Chet Walker	F	Dwight Jones	F	Scottie Pippen F	
Tom Boerwinkle	C	Dave Corzine	C	Bill Cartwright C	
Jerry Sloan	G	Ronnie Lester	G	John Paxson G	
Norm Van Lier	G	Reggie Theus	G	Michael Jordan G	
1974-1975		1983-1984		1992-1993	
Matt Guokas		David Greenwood	F	Horace Grant F	_
Chet Walker	F	Orlando Woolridge	F	Scottie Pippen F	
Nate Thurmond	C	Dave Corzine	C	Bill Cartwright C	
Rick Adelman	G	Quintin Dailey	G	B.J. Armstrong G	
Jerry Sloan	G	Ennis Whatley	G	Michael Jordan G	
July Glouis	U	Linno Wilding	U		

STARTING LINEUPS IN OPENERS / 1993-2014

1993-1994		2000-2001		2007-2008	
Horace Grant	F	Ron Artest	F	Luol Deng	F
Scottie Pippen	F	Elton Brand	F	Tyrus Thomas	F
lill Cartwright	C	Michael Ruffin	C	Ben Wallace	C
J. Armstrong	G	Khalid El-Amin	G	Ben Gordon	G
ete Myers	G	Ron Mercer	G	Kirk Hinrich	G
994-1995		2001-2002		2008-2009	
cottie Pippen	F	Ron Mercer	F	Luol Deng	F
arry Krystkowiak	F	Charles Oakley	F	Tyrus Thomas	F
Vill Perdue	C	Brad Miller	C	Drew Gooden	C
J. Armstrong	G	Greg Anthony	G	Thabo Sefolosha	G
on Harper	G	Fred Hoiberg	G	Derrick Rose	G
995-1996		2002-2003		2009-2010	
cottie Pippen	F	Jalen Rose	F	Luol Dena	F
Dennis Rodman	F	Tyson Chandler	F	Tyrus Thomas	F
lill Wennington	C	Eddy Curry	C	Joakim Noah	Ċ
lon Harper	G	Jay Williams	G	John Salmons	G
lichael Jordan	G	Trenton Hassell	G	Derrick Rose	G
996-1997		2003-2004		2010-2011	
cottie Pippen	F	Scottie Pippen	F		
lennis Rodman	F	**	r F	Luol Deng	F
uc Longley	C	Lonny Baxter		Taj Gibson	F
lon Harper	G	Eddy Curry	C	Joakim Noah	C
Aichael Jordan	G	Jamal Crawford	G	Keith Bogans	G
IIGHACI JULUAN	U	Jalen Rose	G	Derrick Rose	G
997-1998		<i>2004-2005</i>		2011-2012	
oni Kukoc	F	Andrés Nocioni	F	Luol Deng	F
ason Caffey	F	Othella Harrington	F	Carlos Boozer	F
uc Longley	C	Tyson Chandler	C	Joakim Noah	C
lon Harper	G	Ben Gordon	G	Richard Hamilton	G
Michael Jordan	G	Kirk Hinrich	G	Derrick Rose	G
998-1999		2005-2006		2012-2013	
oni Kukoc	F	Andrés Nocioni	F	Luol Dena	F
Mark Bryant	F	Darius Songaila	F	Carlos Boozer	F
ndrew Lang	C	Tyson Chandler	C	Joakim Noah	G
lon Harper	G	Chris Duhon	G	Richard Hamilton	G
rent Barry	G	Kirk Hinrich	G	Kirk Hinrich	G
1999-2000		2006-2007		2013-2014	
oni Kukoc	F	Luol Dena	F	Luol Dena	F
Iton Brand	F	P.J. Brown	F		
lickey Simpkins	C	P.J. DIOWII Ben Wallace	r C	Carlos Boozer	F
landy Brown	G	Ben Gordon	G	Joakim Noah	C
Hersey Hawkins	G	Kirk Hinrich	l) ()	Jimmy Butler	G
				Daniel, Dane	

Kirk Hinrich

Derrick Rose

Hersey Hawkins

STARTING LINEUPS IN OPENERS / 2014-2022

2014-2015

2011 2010		
Mike Dunleavy	F	
Pau Gasol	F	
Joakim Noah	C	
Kirk Hinrich	G	
Derrick Rose	G	

2015-2016

ZU13-ZU10		
Tony Snell	F	
Nikola Mirotić	F	
Pau Gasol	C	
Jimmy Butler	G	
Derrick Rose	G	

2016-2017

2010-2017		
Jimmy Butler	F	
Taj Gibson	F	
Robin Lopez	C	
Dwyane Wade	G	
Rajon Rondo	G	

2017-2018

Paul Zipser	F
Lauri Markkanen	F
Robin Lopez	C
Justin Holiday	G
Jerian Grant	G

2018-2019

20.0 20.0		
Justin Holiday	F	
Bobby Portis	F	
Wendell Carter Jr.	C	
ZACH LAVINE	G	
Cameron Payne	G	

2019-2020

Otto Porter Jr.	F
Lauri Markkanen	F
Wendell Carter Jr.	C
ZACH LAVINE	G
Tomas Satoransky	G

2020-2021

LULU LULI		
PATRICK WILLIAMS	F	
Lauri Markkanen	F	
Wendell Carter Jr.	C	
ZACH LAVINE	G	
COBY WHITE	G	

2021-2022

ZUZI ZUZZ		
DEMAR DEROZAN	F	
PATRICK WILLIAMS	F	
NIKOLA VUČEVIĆ	C	
ZACH LAVINE	G	
LONZO BALL	G	

MOST STARTS

moor ormino		
Michael Jordan	12	
Jerry Sloan	10	
MOST STARTS IN A ROW		

Jerry Sloan 10

NAISMITH MEMORIAL HALL OF FAME

Michael Jordan, September 2009 Scottie Pinnen, August 2010 Dennis Rodman, August 2011 Artis Gilmore, August 2011 Tex Winter, August 2011 Chet Walker, September 2012 Jerry Reinsdorf, September 2016 Toni Kukoč, 2021

JOHN BUNN LIFETIME ACHEIVEMENT AWARD

Johnny "Red" Kerr, September 2009 Pat Williams, September 2012

NBA EXECUTIVE OF THE YEAR

Jerry Krause, 1987-88, 1995-96 Gar Forman, 2010-11

NBA COACH OF THE YEAR

John Kerr, 1966-67 Dick Motta, 1970-71 Phil Jackson, 1995-96 Tom Thibodeau, 2010-11

NBA MOST VALUABLE PLAYER

Michael Jordan, 1987-88, 1990-91, 1991-92, 1995-96, 1997-98 Derrick Rose, 2010-11

NBA FINALS MVP

Michael Jordan, 1991, 1992, 1993, 1996, 1997, 1998

NBA ALL-STAR GAME MVP

Michael Inrdan 1988 1996 1998 Scottie Pippen, 1994

NBA ROOKIE OF THE YEAR

Michael Jordan, 1984-85 Elton Brand, 1999-00 Derrick Rose, 2008-09

NBA DEFENSIVE PLAYER OF THE YEAR

Michael Jordan, 1987-88 Joakim Noah, 2013-14

NBA SIXTH MAN AWARD

Toni Kukoc. 1995-96 Ren Gordon 2004-05

NBA MOST IMPROVED PLAYER

Jimmy Butler, 2014-15

NBA SPORTSMANSHIP AWARD

Luol Deng, 2006-07

J. WALTER KENNEDY CITIZENSHIP AWARD

Joakim Noah, 2014-15

IBM AWARD

Michael Jordan, 1988-89

MAGIC JOHNSON AWARD

Pau Gasol, 2014-15

NBA HUSTLE AWARD

Thaddeus Young, 2020-21

ALL-NBA TEAM

Bob Love. 2nd: 1970-71. 1971-72 Norm Van Lier, 2nd: 1973-74 Michael Jordan, 1st: 1986-87, 1987-88, 1988-89, 1989-90 1990-91 1991-92 1992-93 1995-96 1996-97 1997-98: 2nd: 1984-85 Scottie Pippen, 1st: 1993-94, 1994-95, 1995-96: 2nd: 1991-92, 1996-97; 3rd: 1992-93, 1997-98 Derrick Rose, 1st: 2010-11 Joakim Noah, 1st: 2013-14 Pau Gasol, 2nd; 2014-15 DEMAR DEROZAN, 2ND; 2021-22

NBA ALL-STAR TEAM

Guv Rodgers, 1967 Jerry Sloan, 1967, 1969 Bob Boozer, 1968 Chet Walker, 1970, 1971, 1973, 1974 Roh Love, 1971, 1972, 1973 Norm Van Lier, 1974, 1976, 1977 Artis Gilmore, 1978, 1979, 1981, 1982 Reggie Theus, 1981, 1983 Michael Jordan, 1985, 1986, 1987, 1988*, 1989, 1990, 1991, 1992, 1993, 1996*, 1997, 1998* Scottie Pippen, 1990, 1992, 1993, 1994*, 1995. 1996, 1997 B.J. Armstrong, 1994 Horace Grant, 1994 Derrick Rose, 2010, 2011, 2012

Luol Deng, 2012, 2013 Joakim Noah, 2013, 2014 Pau Gasol, 2015, 2016 Jimmy Butler, 2015, 2016, 2017

ZACH LAVINE, 2021, 2022 DEMAR DEROZAN, 2022

* Named MVP of All-Star Game

NBA ALL-DEFENSIVE TEAM

Jerry Sloan, 1st: 1968-69, 1971-72, 1973-74, 1974-75: 2nd: 1969-70, 1970-71 Boh Love, 2nd: 1971-72, 1973-74, 1974-75 Norm Van Lier. 1st: 1973-74. 1975-76. 1976-77: 2nd: 1972-73, 1974-75, 1977-78 Artis Gilmore, 2nd: 1977-78 Michael Jordan, 1st: 1987-88, 1988-89, 1989-90, 1990-91, 1991-92, 1992-93, 1995-96, 1996-97, 1997-98 Scottie Pippen, 1st: 1991-92, 1992-93, 1993-94, 1994-95, 1995-96, 1996-97, 1997-98; 2nd; 1990-91 Horace Grant, 2nd: 1992-93, 1993-94 Dennis Rodman, 1st: 1995-96 Kirk Hinrich, 2nd; 2006-07 Ben Wallace, 2nd; 2006-07 Joakim Noah, 2nd; 2010-11, 1st; 2012-13, 2013-14 Luol Deng, 2nd: 2011-12

NRA AI I -ROOKIF TFAM

Jimmy Butler, 2nd: 2013-14

Jimmy Butler, 2nd; 2014-15

Jimmy Butler, 2nd; 2015-16

Erwin Mueller, 1966-67 (1st) Clifford Ray, 1971-72 (1st) Scott May, 1976-77 (1st) Regaie Theus, 1978-79 (1st) David Greenwood, 1979-80 (1st) Ouintin Dailey, 1982-83 (1st) Michael Jordan, 1984-85 (1st) Charles Oakley, 1985-86 (1st) Stacey King, 1989-90 (2nd) Toni Kukoc, 1993-94 (2nd) Elton Brand, 1999-00 (1st) Ron Artest, 1999-00 (2nd) Marcus Fizer, 2000-01 (2nd) Jay Williams, 2002-03 (2nd) Kirk Hinrich, 2003-04 (1st) Luol Deng, 2004-05 (1st) Ben Gordon, 2004-05 (1st) Tyrus Thomas, 2006-07 (2nd) Derrick Rose, 2008-09 (1st) Tai Gibson, 2009-10 (1st) Nikola Mirotić, 2014-15 (1st) Lauri Markkanen, 2017-18 (1st) COBY WHITE, 2019-20 (2ND) PATRICK WILLIAMS, 2020-21 (2ND) AYO DOSUNMU, 2021-22 (2ND)

COACH OF THE MONTH AWARD

CONON OF THE MONTH HUMIND		
SEASON	COACH	DATE AWARDED
1987-88	Doug Collins	November, 1987
1991-92	Phil Jackson	January, 1992
1993-94	Phil Jackson	January, 1994
1995-96	Phil Jackson	January, 1996
1995-96	Phil Jackson	April, 1996
2004-05	Scott Skiles	January, 2005
2005-06	Scott Skiles	April, 2006
2010-11	Tom Thibodeau	January, 2011
2010-11	Tom Thibodeau	March, 2011
2010-11	Tom Thibodeau	April, 2011
2011-12	Tom Thibodeau	Dec/Jan, 2012
2011-12	Tom Thibodeau	March, 2012
2012-13	Tom Thibodeau	January, 2013
2021-22	BILLY DONOVAN	OCTOBER/NOVEMBER, 2022

PLAYER OF THE MONTH AWARD

LATERIO	i iiil moniii ni	טווחו
SEASON	PLAYER	DATE AWARDED
1986-87	Michael Jordan	November, 1986
1986-87	Michael Jordan	February, 1987
1987-88	Michael Jordan	November, 1987
1987-88	Michael Jordan	January, 1988
1988-89	Michael Jordan	December, 1988
1988-89	Michael Jordan	March, 1989
1989-90	Michael Jordan	December, 1989
1989-90	Michael Jordan	March, 1990
1990-91	Michael Jordan	March, 1991
1990-91	Michael Jordan	April, 1991
1991-92	Michael Jordan	March, 1992
1992-93	Michael Jordan	November, 1992
1993-94	Scottie Pippen	April, 1994
1995-96	Scottie Pippen	December, 1995
1995-96	Michael Jordan	January, 1996
1996-97	Michael Jordan	November, 1996
1997-98	Michael Jordan	December, 1997
1997-98	Michael Jordan	March, 1998
2009-10	Derrick Rose	April, 2010
2010-11	Derrick Rose	March, 2011
2014-15	Jimmy Butler	October/November, 2014
2021-22	DEMAR DEROZAN	FEBRUARY, 2022

ROOKIF OF THE MONTH AWARD

NUUNIE UF I NE INIUN I N AWAND		
SEASON	PLAYER	DATE AWARDED
1984-85	Michael Jordan	November, 1984
1984-85	Michael Jordan	January, 1985
1984-85	Michael Jordan	March, 1985
1985-86	Charles Oakley	February, 1986
1999-2000	Elton Brand	January, 2000
1999-2000	Elton Brand	February, 2000
1999-2000	Elton Brand	April, 2000
2001-02	Trenton Hassell	February, 2002
2002-03	Jay Williams	December, 2002
2004-05	Ben Gordon	January, 2005
2004-05	Ben Gordon	February, 2005
2004-05	Ben Gordon	March, 2005
2008-09	Derrick Rose	November, 2008
2008-09	Derrick Rose	December, 2008
2008-09	Derrick Rose	March, 2009
2014-15	Nikola Mirotić	December, 2014
2014-15	Nikola Mirotić	March, 2014
2019-20	COBY WHITE	FEBRUARY, 2020

PLAYER OF THE WEEK AWARD

LATEN U	r ine ween awi	עחוי
SEASON	PLAYER	DATE AWARDED
1980-81	Artis Gilmore	Nov. 23, 1980
1981-82	Artis Gilmore	Dec. 13, 1981
1982-83	Reggie Theus	Nov. 7, 1982
1984-85	Orlando Woolridge	Dec. 9, 1984
1984-85	Michael Jordan	Jan. 20, 1985
1986-87	Michael Jordan	Nov. 9, 1986
1986-87	Michael Jordan	March 1, 1987
1986-87	Michael Jordan	April 12, 1987
1987-88	Michael Jordan	January 24, 1988
1987-88	Michael Jordan	March 27, 1988
1987-88	Michael Jordan	April 3, 1988
1988-89	Michael Jordan	Nov. 20, 1988
1988-89	Michael Jordan	Jan. 15, 1989
1988-89	Michael Jordan	March 26, 1989
1988-89	Michael Jordan	April 2, 1989
1989-90	Michael Jordan	Dec. 10, 1989
1989-90	Michael Jordan	April 1, 1990
1990-91	Michael Jordan	Dec. 2, 1990
1990-91	Michael Jordan	Dec. 25, 1990
1991-92	Scottie Pippen	Dec. 29, 1991
1991-92	Michael Jordan	Jan. 12, 1992
1992-93	Michael Jordan	Nov. 22, 1992
1993-94	Scottie Pippen	Dec. 26, 1993
1993-94	Scottie Pippen	April 17, 1994
1995-96	Scottie Pippen	Dec. 17, 1995
1995-96	Michael Jordan	Dec. 24, 1995
1995-96	Michael Jordan	Jan. 21, 1996
1995-96	Michael Jordan	March 10, 1996
1996-97	Scottie Pippen	Feb. 23, 1997
1997-98	Michael Jordan	Nov. 23, 1997
1997-98	Michael Jordan	Dec. 21, 1997
1997-98	Michael Jordan	April 5, 1998
2005-06	Ben Gordon	April 16, 2006
2006-07	Ben Gordon	Jan. 28, 2007
2006-07	Ben Gordon	April 15, 2007
2008-09	Ben Gordon	April 13, 2009
2009-10	Derrick Rose	Jan. 4, 2010
2010-11	Derrick Rose	Nov. 15, 2010
2010-11	Derrick Rose	Jan. 17, 2011
2011-12	Derrick Rose	Jan. 16, 2012
2011-12	Derrick Rose	Mar. 4, 2012
2012-13	Carlos Boozer	Jan. 21, 2013
2012-13	Nate Robinson	Feb. 4, 2013
2014-15	Jimmy Butler	Dec. 29, 2014
2016-17	Jimmy Butler	Nov. 21, 2016
2016-17	Jimmy Butler	Jan. 9, 2017
2016-17	Jimmy Butler	April 3, 2017
2021-22	DEMAR DEROZAN	DEC. 6, 2021
2021-22	DEMAR DEROZAN	JAN. 3, 2022
2021-22	DEMAR DEROZAN	FEB. 14, 2022

ATTENDANCE HISTORY / TOP HOME CROWDS

HOME ATTENDANCE TOTALS FOR THE BULLS' 55 YEARS IN THE NBA

YEAR	TOTAL Attendance	AVERAGE PER GAME
1966-67	171,793	4,772
1967-68	131,165	3,975
1968-69	151,608	3,790
1969-70	331,668	10,050
1970-71	414,857	10,118
1971-72	435,282	10,617
1972-73	424,944	10,365
1973-74	334,183	8,151
1974-75	438,860	10,704
1975-76	258,406	6,303
1976-77	476,636	11,625
1977-78	548,844	13,386
1978-79	368,968	8,999
1979-80	363,605	8,868
1980-81	389,718	9,505
1981-82	369,611	9,015
1982-83	301,050	7,343
1983-84	260,950	6,365
1984-85	487,370	11,887
1985-86	469,226	11,445
1986-87	650,718	15,871
1987-88	740,482	18,061
1988-89	736,964	17,975
1989-90	754,564	18,404
1990-91	757,745	18,482
1991-92	759,969	18,536
1992-93	759,656	18,528
1993-94	759,816	18,532
1994-95	926,278	22,592
1995-96	969,149	23,638
1996-97	978,453	23,865

IS IN THE NE	in .	
YEAR	TOTAL Attendance	AVERAGE PER GAME
1997-98	983,517	23,988*
1998-99	560,012	22,400*
1999-00	907,064	22,124*
2000-01	888,654	21,674
2001-02	776,311	18,934
2002-03	804,303	19,617
2003-04	809,177	19,736
2004-05	828,384	20,204
2005-06	868,720	21,188
2006-07	912,364	22,253*
2007-08	901,502	21,988
2008-09	868,667	21,187
2009-10	849,760	20,726*
2010-11	893,462	21,792*
2011-12	731,326	22,161*
2012-13	896,944	21,877*
2013-14	890,370	21,716*
2014-15	896,525	21,866*
2015-16	894,659	21,821*
2016-17	888,882	21,680*
2017-18	851,824	20,776*
2018-19	823,475	20,085
2019-20	639,352	18,804
2020-21	13,655	3,414**
2021-22	856,148	20,882*

TOTALS (56) 36,485,940

16,155

TOP HOME CROWDS IN BULLS' HISTORY

ATTENDANCE	TEAM	DATE
24,544	Utah (PO)	June 13, 1997
24,544	Utah (PO)	June 4, 1997
24,544	Utah (PO)	June 1, 1997
24,544	Miami (PO)	May 28, 1997
24,544	Miami (PO)	May 22, 1997
24,544	Miami (PO)	May 20, 1997
24,544	Atlanta (PO)	May 13, 1997
24,544	Atlanta (PO)	May 8, 1997
24,544	Seattle (PO)	June 16, 1996
24,544	Seattle (PO)	June 7, 1996
24,544	Seattle (PO)	June 5, 1996
24,411	Orlando (PO)	May 19, 1996
24,397	Atlanta (PO)	May 6, 1997
24,396	New York (PO)	May 14, 1996
24,395	Orlando (PO)	May 21, 1996
24,394	New York (PO)	May 5, 1996
24,361	Utah	Jan. 25, 1998
24,358	Orlando (PO)	May 14, 1995
24,328	New York (PO)	TMay 7, 1996
24,322	Orlando (PO)	May 18, 1995
24,281	Orlando (PO)	May 12, 1995
24,267	Washington (PO)	April 27, 1997
24,247	Orlando	March 24, 1995
24,221	Charlotte (PO)	May 4, 1995
24,209	Houston	Jan. 18, 1998

BULLS RECORD IN ALL-TIME HOME OPENERS

TOTAL	ATTENDANCE
30-26	893,913 (AVG. 15,963)*

^{*}No fans in attendance for 2020-21 opener due to COVID-19 pandemic

(PO) - Playoffs

^{*} Led the NBA in attendance

^{**}Fan attendance was severely limited due to COVID-19 pandemic restrictions

ATTENDANCE HIGHS & LOWS

(The following reflects the largest and smallest home crowds against each Bulls' opponent since the club was organized.
*2020-21 not include due to COVID-19 pandemic restrictions on fans in attendance.)

TEAM	LARGEST	DATE	SMALLEST	DATE	
Atlanta	24,207	02/13/98	1,105	12/17/68	
Baltimore	13,747	03/20/70	1,388	01/01/68	
Boston	23,944	03/23/98	2,742	01/02/68	
Brooklyn	23,916	03/29/97	5,116	02/02/82	
Buffalo	15,796	04/05/77	4,882	12/09/72	
Capital	5,201	01/30/74	3,124	10/19/73	
Charlotte Bobcats	22,074	04/02/05	19,251	11/02/05	
Charlotte Hornets	23,967	01/21/98	9,544	02/13/02	
Cincinnati	15,130	02/06/72	2,617	12/26/68	
Cleveland	23,955	04/04/97	3,518	03/20/84	
Dallas	23,854	03/25/97	7,836	01/23/81	
Denver	23,874	02/18/97	4,913	01/26/84	
Detroit	24,139	02/15/98	1,357	12/10/68	
Golden State	23,917	02/22/97	5,089	02/11/84	
Houston	24,209	01/18/98	3,617	10/26/73	
Indiana	24,131	02/17/98	4,132	02/15/83	
Kansas City	18,129	03/18/77	3,396	04/12/83	
L.A. Clippers	23,904	12/23/97	7,626	03/08/85	
L.A. Lakers	24,192	12/17/97	1,077	01/29/67	
Memphis	22,763	01/01/12	15,017	12/04/19	
Miami	24,182	12/25/97	15,058	01/22/02	
Milwaukee	24,041	12/05/97	1,006	12/19/68	
Minnesota	23,985	04/03/98	15,109	11/11/94	
N.O. Jazz	13,286	11/29/77	4,023	01/06/76	
N.O. Hornets	22,217	03/18/05	16,823	12/03/02	
N.O. Pelicans	21,615	12/02/13	18,116	02/06/19	
N.Y. Knicks	24,182	04/18/98	1,815	01/07/69	
N.Y. Nets	5,266	01/04/77	5,126	02/15/77	
Oklahoma City	22,261	03/17/14	16,911	02/25/20	
Orlando	24,247	03/24/95	13,023	12/05/01	
Philadelphia	24,196	11/01/97	1,412	12/05/68	
Phoenix	23,927	01/28/96	3,107	01/04/69	
Portland	23,841	02/24/97	4,815	01/20/74	
Sacramento	23,914	02/28/98	8,823	12/14/85	
San Antonio	23,868	11/03/97	5,193	02/08/77	
San Diego Rockets	16,282	11/28/69	1,157	12/03/68	
San Diego Clippers	12,412	10/20/78	4,748	02/14/84	
San Francisco	12,080	11/17/70	1,149	10/19/67	
Seattle	24,112	01/13/98	891	11/07/68	
St. Louis	4,389	01/25/86	1,926	03/14/67	
Washington	23,969	04/07/98	3,962	12/23/83	
Utah	24,361	01/25/98	4,322	02/21/84	
Toronto	23,913	01/25/97	14,775	12/09/19	

BULLS AS DIVISION WINNERS

BULLS AS NBA CHAMPIONS

SEASON	DIVISION	W	L	
1974-75	Midwest	47	35	
1990-91	Central	61	21	
1991-92	Central	67	15	
1992-93	Central	57	25	
1995-96	Central	72	10	
1996-97	Central	69	13	
1997-98	Central	62	20	
2010-11	Central	62	20	
2011-12	Central	50	16	

SEASON	COACH	LOSING TEAM	SERIES
1990-91	Phil Jackson	L.A. Lakers	4-1
1991-92	Phil Jackson	Portland	4-2
1992-93	Phil Jackson	Phoenix	4-2
1995-96	Phil Jackson	Seattle	4-2
1996-97	Phil Jackson	Utah	4-2
1997-98	Phil Jackson	Utah	4-2

SHORTEST GAME

CHI 105 vs. HOU 91

12/02/78

LONGEST GAME REGULATION

CHI 93 at NYK 97 2:48 CHI 107 vs. DET 102 2:41 CHI 93 at MIA 97

03/09/97 02/10/09 (Johnny "Red" Kerr Night) 01/29/12

CHI 116 at PHX 103

LONGEST GAME OVERTIME

CHI 168 at ATL 161 (40T) 3:24 CHI 156 at POR 155 (40T) 3:24 CHI 144 vs. DET 148 (40T)

03/01/19 03/16/84 12/18/15

02/11/07

GAMES WITH 3+ OVERTIMES

DATE	OPPONENT	BULLS-OPP
03/21/80 (30T)	DEN	128-134
03/16/84 (40T)	at POR	156-155
02/22/86 (30T)	SEA	129-125
02/03/92 (30T)	at UTA	123-126
06/13/93 (30T)	PHX (PO)	121-129
01/09/01 (30T)	at CHA	95-102
04/30/09 (30T)	BOS (PO)	128-127
12/02/13 (30T)	NOP	128-131
01/15/14 (30T)	at ORL	128-125
12/18/15 (40T)	DET	144-147
03/01/19 (40T)	at ATL	168-161

CHICAGO GAMES CANCELED

	OPPONENT	LOCATION	REASON	REPLAYED
01/26/67	DET	DET	Snow	03/15/67
01/20/78	CLE	CHI	Snow	02/20/67
01/27/78	WAS	CHI	Snow	03/16/78
01/16/79	PHI	CHI	Snow	02/01/79
02/20/86	POR	CHI	Fog	02/21/86
01/12/00	CHA	CHA	Death of Bobby Phills	03/05/00
12/26/12	IND	IND	Snow	02/04/13

MOST CONSECUTIVE FREE THROWS MADE BY A PLAYER IN A GAME

	020011121112			71 W/11111	
ATTEMPTS	MADE	PLAYER	GAME	LOCATION	DATE
23	23	Dominique Wilkins	CHI vs.ATL	ATL	12/08/92
22	21	Jimmy Butler	CHA vs. CHI	CHI	01/02/17
19	19	Adrian Dantley	CHI vs. DET	DET (OT)	12/15/87
17	17	Adrian Dantley	UTA vs. CHI	UTA	02/05/80
16	16	Chet Walker	DET vs. CHI	CHI (OT)	02/19/71
16	16	Reggie Theus	SDC vs. CHI	CHI	01/04/80
16	16	Moses Malone	PHI vs. CHI	CHI	02/25/86
15	15	Quintin Dailey	CHI vs. ATL	ATL	02/01/84
15	15	Michael Jordan	NJN vs. CHI	CHI	01/10/87

FIVE BULLS WITH 20 OR MORE POINTS IN A GAME

01/08/70 vs. PHX Bob Love (34)

Clem Haskins (24) Bob Weiss (24) Tom Boerwinkle (22) Chet Walker (21)

THREE BULLS WITH 30 OR MORE POINTS IN A GAME

12/12/96 vs. LAL Scottie Pippen (35)

Toni Kukoc (31) Michael Jordan (30)

12/18/15 vs. DET Jimmy Butler (43)

Derrick Rose (34) Pau Gasol (30)

TWO BULLS WITH 40 OR MORE POINTS IN A GAME

02/18/96 at IND Michael Jordan (44) Scottie Pippen (40)

MOST CONSECUTIVE GAMES IN CHICAGO UNIFORM

446 B.J. Armstrong 02/08/90 at DEN - 04/23/95 at MIL

LARGEST COMEBACKS TO WIN A GAME

02/23/73 vs. NYK 26 points Trailed 31-57 (0:33 in 2nd quarter) Won 84-83

11/02/05 vs. CHA 25 points Trailed 45-70 (8:38 in 3rd quarter) Won 109-105 (0T)

01/14/16 at PHI 24 points Trailed 26-50 (6:22 in 3rd quarter) Won 115-111 (OT)

04/13/16 vs. PHI 24 points Trailed 18-42 (9:27 in 2nd quarter) Won 115-105

LARGEST LEAD LOST

35 points vs. SAC 12/21/09 Led 79-44 (8:50 in 3rd quarter) Lost 98-102

CONTENTS



Proud Supporter of the Chicago Bulls.



Fletcher Jones Chicago










Fletcher Jones Mercedes-Benz 1520 W. North Avenue Chicago, IL 60642

Fletcher Jones Honda 1100 North Clark Street Chicago, IL 60610

Fletcher Jones Audi 1111 North Clark St. Chicago, IL 60610

Fletcher Jones Volkswagen 1111 N Clark St Chicago, IL 60610



<mark>1966-19</mark> 6 Western D	IVISION SEMIFINALS (0-3)			<u>1974-19</u> Western G	ONFERENCE SEMIFINALS (4-2)		
03/21/67	St. Louis 114 - Chicago 110	Α	4,704	04/09/75	Chicago 95 - KC-Omaha 89	Н	15,433
03/23/67	St. Louis 113 - Chicago 107	Ĥ	3,739	04/13/75	KC-Omaha 102 - Chicago 95	A	11,378
	(Coliseum)		.,	04/16/75	Chicago 93 - KC-Omaha 90	Н	18,347
03/25/67	St. Louis 119 - Chicago 106	Α	7,018	04/18/75	KC-Omaha 104 - Chicago 100 (OT)	Α	14,945
				04/20/75	Chicago 104 - KC-Omaha 77	Н	16,247
1967-196				04/23/75	Chicago 101 - KC-Omaha 89	Α	12,445
	IVISION SEMIFINALS (1-4)			WESTERN (ONFERENCE FINALS (3-4)		
03/24/68	L.A. Lakers 109 - Chicago 101	Α	7,352	04/27/75	Golden State 107 - Chicago 89	Λ	12,787
03/25/68	L.A. Lakers 111 - Chicago 106	A	8,158	04/27/75	Chicago 90 - Golden State 89		18,533
03/27/68	Chicago 104 - L.A. Lakers 98	Н	3,456	05/04/75	Chicago 108 - Golden State 101		19,128
03/29/68	L.A. Lakers 93 - Chicago 87	H	5,678	05/06/75	Golden State 111 - Chicago 106		12,787
03/31/68	L.A. Lakers 122 - Chicago 99	Α	12,108	05/08/75	Chicago 89 - Golden State 79		12,787
1969-19	70			05/11/75	Golden State 86 - Chicago 72	Н	19,594
	IVISION SEMIFINALS (1-4)			05/14/75	Golden State 83 - Chicago 79	A	12,787
03/25/70	Atlanta 129 - Chicago 111	Α	6,427	1976-19	77		
03/28/70	Atlanta 124 - Chicago 104	Α	7,195				
03/31/70	Atlanta 106 - Chicago 101	Н	8,898		ONFERENCE FIRST ROUND (1-2)		40.774
04/03/70	Chicago 131 - Atlanta 120	Н	7,584	04/12/77	Portland 96 - Chicago 83	A	12,774
04/05/70	Atlanta 113 - Chicago 107	Α	4,996	04/15/77	Chicago 107 - Portland 104	H	20,000
1070 10	71			04/17/77	Portland 106 - Chicago 98	А	12,520
1970-19 WESTERN P	7 I Conference Semifinals (3-4)			1980-19	81		
WEƏTEKN G 03/24/71	L.A. Lakers 100 - Chicago 99	Α	10,726		ONFERENCE FIRST ROUND (2-0)		
03/24//1 03/26/71	L.A. Lakers 100 - Gilicago 99 L.A. Lakers 105 - Chicago 95	A A	13,469	03/31/81	Chicago 90 - New York 80	Α	14,822
03/28/71	Chicago 106 - L.A. Lakers 98	Н	10,101	04/03/81	Chicago 115 - New York 114 (OT		19,901
03/30/71	Chicago 112 - L.A. Lakers 102	Н	18,650				
04/01/71	L.A. Lakers 115 - Chicago 89	A	13,935	EASTERN C	ONFERENCE SEMIFINALS (0-4)		
04/04/71	Chicago 113 - L.A. Lakers 99	Ĥ	14.211	04/05/81	Boston 121 - Chicago 109	Α	15,320
04/06/71	L.A. Lakers 109 - Chicago 98	Ä	17.505	04/07/81	Boston 106 - Chicago 97	Α	15,320
			,	04/10/81	Boston 113 - Chicago 107	Н	19,995
1971-197	<i>72</i>			04/12/81	Boston 109 - Chicago 103	Н	18,249
	ONFERENCE SEMIFINALS (0-4)			1984-19	Q.F.		
03/28/72	L.A. Lakers 95 - Chicago 80	Α	17,505		ONFERENCE FIRST ROUND (1-3)		
03/30/72	L.A. Lakers 131 - Chicago 124	Α	17,505				11 050
04/02/72	L.A. Lakers 108 - Chicago 101	Н	17,805	04/19/85	Milwaukee 109 - Chicago 100		11,052
04/04/72	L.A. Lakers 108 - Chicago 97	Н	18,847	04/21/85 04/24/85	Milwaukee 122 - Chicago 115 Chicago 109 - Milwaukee 107	A H	11,052 17,225
1079_10	79			04/24/65	Milwaukee 105 - Chicago 97	Н	17,787
1972-19 WEGTERN O	7 3 Conference Semifinals (3-4)			04/20/00	minuakoo loo oliloago o/		17,707
WE31ERN 6 03/30/73	L.A. Lakers 107 - Chicago 104	Α	16,341	1985-19	86		
04/01/73	L.A. Lakers 108 - Chicago 93	A	17,316	EASTERN C	ONFERENCE FIRST ROUND (0-3)		
04/06/73	Chicago 96 - L.A. Lakers 86	Ĥ	14.606	04/17/86	Boston 123 - Chicago 104	Α	14,890
04/08/73	Chicago 98 - L.A. Lakers 94	H	14,181	04/20/86	Boston 135 - Chicago 131 (2 OT		14,890
04/10/73	L.A. Lakers 123 - Chicago 102	A	17,505	04/22/86	Boston 122 - Chicago 104	Н	18,968
04/13/73	Chicago 101 - L.A. Lakers 93	Ĥ	18,096	,	0.7		
04/15/73	L.A. Lakers 95 - Chicago 92	Α	17,505	1986-19			
1072.10	7.4				ONFERENCE FIRST ROUND (0-3)		14.000
1973-19 WESTERN C	74 Conference Semifinals (4-3)			04/23/87 04/26/87	Boston 108 - Chicago 104 Boston 105 - Chicago 96	A A	14,890 14,890
WESTERN G 03/30/74	Detroit 97 - Chicago 88	Н	10,711	04/28/87	Boston 105 - Chicago 94	H	18,122
04/01/74	Chicago 108 - Detroit 103	A	11,499	3 1,20,01			,
04/01/74	Chicago 84 - Detroit 83	Н	17,634	1987-19	88		
04/03/74	Detroit 102 - Chicago 87	A	11,287		ONFERENCE FIRST ROUND (3-2)		
04/07/74	Chicago 98 - Detroit 94	Н	14,236	04/28/88	Chicago 104 - Cleveland 93	Н	18,676
04/11/74	Detroit 92 - Chicago 88	Ä	11.134	04/28/88 05/01/88	Chicago 106 - Cleveland 101	Н	18,645
04/13/74	Chicago 96 - Detroit 94	Ĥ	13,333	05/03/88	Cleveland 110 - Chicago 102	А	20,068
			-,	05/05/88	Cleveland 97 - Chicago 91	A	20,000
	ONFERENCE FINALS (0-4)			05/08/88	Chicago 107 - Cleveland 101	Ĥ	18,008
04/16/74	Milwaukee 101 - Chicago 85	Α	10,938				
04/18/74	Milwaukee 113 - Chicago 111	Н	17,787	EASTERN C	ONFERENCE SEMIFINALS (1-4)		
04/20/74	Milwaukee 113 - Chicago 90	Α	10,938	05/10/88	Detroit 93 - Chicago 82	Α	18,312
04/22/74	Milwaukee 115 - Chicago 99	Н	12,762	05/12/88	Chicago 105 - Detroit 95	A	20,281
				05/14/88	Detroit 101 - Chicago 79	Н	18,676
				05/15/88	Detroit 96 - Chicago 77	H	18,676
				05/18/88	Detroit 102 - Chicago 95	Α	21,371

	89			1991-199	16		
	NFERENCE FIRST ROUND (3-2)				ONFERENCE FIRST ROUND (3-0)		
14/28/89	Chicago 95 - Cleveland 88	Α	9,312	04/24/92	Chicago 113 - Miami 94	Н	18,676
14/30/89	Cleveland 96 - Chicago 88	A	20,273	04/26/92	Chicago 120 - Miami 90	Н	18,676
5/03/89	Chicago 101 - Cleveland 94	Н	7,721	04/29/92	Chicago 119 - Miami 114	Α	15,008
5/05/89	Cleveland 108 - Chicago 105 (OT)	H	8,264				
15/07/89	Chicago 101 - Cleveland 100	Α	20,273	EASTERN CO	INFERENCE SEMIFINALS (4-3)		
				05/05/92	New York 94 - Chicago 89	Н	18,676
ASTERN CO	NFERENGE SEMIFINALS (4-2)			05/07/92	Chicago 86 - New York 78	Н	18,676
05/09/89	Chicago 120 - New York 109 (OT)	Α	9.591	05/09/92	Chicago 94 - New York 86	Α	19,763
15/11/89	New York 114 - Chicago 97		9.591	05/10/92	New York 93 - Chicago 86	Α	19,763
15/13/89	Chicago 111 - New York 88		18,599	05/12/92	Chicago 96 - New York 88	Н	18,676
15/14/89	Chicago 106 - New York 93		18,637	05/14/92	New York 100 - Chicago 86	Α	19,763
15/16/89	New York 121 - Chicago 114		19,591	05/17/92	Chicago 110 - New York 81	Н	18,676
5/19/89	Chicago 113 - New York 111		18,676		NUTTOTUOT TIMALO (4.0)		.,.
0/10/00	omougo no non ronk m		10,010		INFERENCE FINALS (4-2)		
ASTERN CO	NFERENCE FINALS (2-4)			05/19/92	Chicago 103 - Cleveland 89	Н	18,676
15/21/89	Chicago 94 - Detroit 88	А	21,454	05/21/92	Cleveland 107 - Chicago 81	Н	18,676
15/23/89				05/23/92	Chicago 105 - Cleveland 96	Α	20,273
)5/23/89)5/27/89	Detroit 100 - Chicago 91		21,454	05/25/92	Cleveland 99 - Chicago 85	Α	20,273
	Chicago 99 - Detroit 97		18,676 10,676	05/27/92	Chicago 112 - Cleveland 89	Н	18,676
5/29/89	Detroit 86 - Chicago 80		18,676	05/29/92	Chicago 99 - Cleveland 94	Α	20,273
15/31/89	Detroit 94 - Chicago 85		21,454	ND4 FINA . O	(4.2)		
6/02/89	Detroit 103 - Chicago 94	Н	18,676	NBA FINALS			10.077
000 40	nn			06/03/92	Chicago 122 - Portland 89	H	18,676
<i>1989-19</i>				06/05/92	Portland 115 - Chicago 104 (OT)		18,676
ASTERN GO	NFERENCE FIRST ROUND (3-1)			06/07/92	Chicago 94 - Portland 84	A	12,888
14/27/90	Chicago 111 - Milwaukee 97	Н	18,676	06/10/92	Portland 93 - Chicago 88	A	12,888
14/29/90	Chicago 109 - Milwaukee 102		18.676	06/12/92	Chicago 119 - Portland 106	Α	12,888
15/01/90	Milwaukee 119 - Chicago 112		18,575	06/14/92	Chicago 97 - Portland 93	Н	18,676
5/03/90	Chicago 110 - Milwaukee 86		18,633				
5/00/00	omougo no miimaakoo UU	-1	,	1992-19	93		
ASTERN CO	NFERENCE SEMIFINALS (4-1)				INFERENCE FIRST ROUND (3-0)		
15/07/90	,	Н	18,676	04/30/93	Chicago 114 - Atlanta 90	Н	18,676
)5/07/90)5/09/90	Chicago 101 - Philadelphia 96		18,676	05/02/93	Chicago 117 - Atlanta 102	H	18,676
)5/11/90	Philadelphia 118 - Chicago 112		18,168	05/02/93	Chicago 98 - Atlanta 88	A	15.141
15/11/90 15/13/90			10,100 18,168	00/04/00	GIIIGAYO 30 - AIIAIIIA OO	А	10,141
15/16/90	Chicago 117 - Philadelphia 99		18,676	EASTERN CO	INFERENCE SEMIFINALS (4-0)		
10/10/50	Gilledyo II7 - Pillidueipilla 99	П	10,070	05/11/93	Chicago 91 - Cleveland 84	Н	18,676
	NEEDENOE EINALO (2.4)			05/13/93	Chicago 104 - Cleveland 85	H	18,676
	NFERENCE FINALS (3-4)			05/15/93	Chicago 96 - Cleveland 90	A	20,273
)5/20/90	Detroit 86 - Chicago 77		21,454	05/17/93	Chicago 103 - Cleveland 101	Ā	20,273
15/22/90	Detroit 102 - Chicago 93		21,454		-	н	20,210
15/26/90	Chicago 107 - Detroit 102		18,676	EASTERN CO	INFERENCE FINALS (4-2)		
15/28/90	Chicago 108 - Detroit 101	Н	18,676	05/23/93	New York 98 - Chicago 90	Α	19,763
05/30/90	Detroit 97 - Chicago 83	Α	21,454	05/25/93	New York 96 - Chicago 91	A	19,763
06/01/90	Chicago 109 - Detroit 91		18,676	05/29/93	Chicago 103 - New York 83	Ĥ	18,676
16/03/90	Detroit 93 - Chicago 74		21,454	05/31/93	Chicago 105 - New York 95	H	18,676
				06/02/93	Chicago 97 - New York 94	A	19,763
1990-19	91			06/04/93	Chicago 96 - New York 88	H	18,676
	NFERENCE FIRST ROUND (3-0)			00/04/00	owner on Heminik ng	11	10,010
			IN P7P	NBA FINALS	(4-2)		
14/25/91	Chicago 126 - New York 85		18,676	06/09/93	Chicago 100 - Phoenix 92	Α	19,023
14/28/91	Chicago 89 - New York 79		18,676	06/11/93	Chicago 111 - Phoenix 108	A	19,023
4/30/91	Chicago 103 - New York 94	Α	18,021	06/13/93	Phoenix 129 - Chicago 121 (3 OT)		18,676
407550	WEEDENGE OF WEEDENG /4 4			06/16/93	Chicago 111 - Phoenix 105	H	18,676
	NFERENCE SEMIFINALS (4-1)			06/18/93	Phoenix 108 - Chicago 98	H	18,676
15/04/91	Chicago 105 - Philadelphia 92		18,676	00/10/00	(Jordan's last game at Chicago		
15/06/91	Chicago 112 - Philadelphia 100		8,676	06/20/93	Chicago 99 - Phoenix 98	A A	
15/10/91	Philadelphia 99 - Chicago 97		8,168	UU/2U/93	omicayu aa - Millellix aa	н	19,023
5/12/91	Chicago 101 - Philadelphia 85	Α	7,514	1993-19	0.1		
5/14/91	Chicago 100 - Philadelphia 95	Н	18,676		·		
					INFERENCE FIRST ROUND (3-0)		
ASTERN GO	NFERENCE FINALS (4-0)			04/29/94	Chicago 104 - Cleveland 96	H	18,676
5/19/91	Chicago 94 - Detroit 83	Н	8,676	05/01/94	Chicago 105 - Cleveland 96	H	18,676
5/21/91	Chicago 105 - Detroit 97		18,676	05/03/94	Chicago 95 - Cleveland 92 (OT)	Α	17,778
5/25/91	Chicago 113 - Detroit 107		21,454	EA CTERN OF	NEEDENGE GENIEINALG (9.4)		
15/27/91	Chicago 115 - Detroit 94		21,454 21,454		INFERENCE SEMIFINALS (3-4)		10 700
10171101	univayu 119 - Dell'Uli 94	н	1,404	05/08/94	New York 90 - Chicago 86	A	19,763
IDA EINAI O	(A 1)			05/11/94	New York 96 - Chicago 91	A	19,763
IBA FINALS			0.070	05/13/94	Chicago 104 - New York 102	Н	18,676
6/02/91	L.A. Lakers 93 - Chicago 91		18,676	05/15/94	Chicago 95 - New York 83	Н	18,676
6/05/91	Chicago 107 - L.A. Lakers 86		18,676	05/18/94	New York 87 - Chicago 86	Α	19,763
6/07/91	Chicago 104 - L.A. Lakers 96 (OT)) A	7,505	05/20/94	Chicago 93 - New York 79	H	18,676
0.000.001	Chicago 97 - L.A. Lakers 82	Α	7,505	05/22/94	New York 87 - Chicago 77	A	19,763
16/09/91 16/12/91	Chicago 108 - L.A. Lakers 101		7,505				

<u> 1994-19</u>				<u>1997-19</u>			
	NFERENCE FIRST ROUND (3-1)				NFERENCE FIRST ROUND (3-0)		
04/28/95	Chicago 108 - Charlotte 100 (OT)		23,859	04/24/98	Chicago 96 - New Jersey 93 (OT)		23,84
04/30/95			23,859	04/26/98	Chicago 96 - New Jersey 91	Н	23,84
15/02/95			24,114	04/29/98	Chicago 116 - New Jersey 101	Α	19,88
15/04/95	Chicago 85 - Charlotte 84	Н	24,221				
				EASTERN GO	NFERENGE SEMIFINALS (4-1)		
ASTERN CO	NFERENGE SEMIFINALS (2-4)			05/03/98	Chicago 83 - Charlotte 70	Н	23,84
05/07/95	Orlando 94 - Chicago 91	A	16,010	05/06/98	Charlotte 78 - Chicago 76	Н	23,84
15/10/95	Chicago 104 - Orlando 94	A	16,010	05/08/98	Chicago 103 - Charlotte 89	Α	23,79
15/12/95	Orlando 110 - Chicago 101	Н	24,281	05/10/98	Chicago 94 - Charlotte 80	Α	23,79
)5/14/95	Chicago 106 - Orlando 95	Н	24,281	05/13/98	Chicago 93 - Charlotte 84	Н	23,84
15/16/95	Orlando 103 - Chicago 95	Α	16,010				
15/18/95	Orlando 108 - Chicago 102	Н	24,322	EASTERN CO	NFERENCE FINALS (4-3)		
				05/17/98	Chicago 85 - Indiana 79	Н	23,8
1995-199	76			05/19/98	Chicago 104 - Indiana 98	Н	23.8
	NFERENCE FIRST ROUND (3-0)			05/23/98	Indiana 107 - Chicago 105	Α	16,57
04/26/96		Н	24,104	05/25/98	Indiana 96 - Chicago 94	Α	16,56
04/28/96				05/27/98	Chicago 106 - Indiana 87	H	23,8
			24,202	05/29/98	Indiana 92 - Chicago 89	A	16.56
05/01/96	Chicago 112 - Miami 91	A	15,200	05/31/98	Chicago 88 - Indiana 83	H	23,8
ACTEDN OO	NEEDENGE GEMIEINAI G /A 4\			,, 00			_0,0
	NFERENCE SEMIFINALS (4-1)		04.004	NBA FINALS	(4-2)		
15/05/96			24,394	06/03/98	Utah 88 - Chicago 85 (OT)	Α	19,91
05/07/96			24,328	06/05/98	Chicago 93 - Utah 88	Ä	19,91
05/11/96	New York 102 - Chicago 99 (OT)		19,763	06/07/98	Chicago 96 - Utah 54	Ĥ	23,8
05/12/96			19,763	06/10/98	Chicago 86 - Utah 82	H	23,8
)5/14/96	Chicago 94 - New York 81	Н	24,396	06/12/98	Utah 83 - Chicago 81	H	23,8
	WEEDENGE EWAL 0 /4 0\			06/14/98	Chicago 87 - Utah 86	Ä	19,91
	NFERENCE FINALS (4-0)			00/14/00	omeago o/ - oran oo	н	10,01
15/19/96			24,411	2004-20	105		
15/21/96			24,395				
05/25/96			17,248		NFERENCE FIRST ROUND (2-4)		
05/27/96	Chicago 106 - Orlando 101	A	17,248	04/24/05	Chicago 103 - Washington 94		22,6
				04/27/05	Chicago 113 - Washington 103	Н	22,61
NBA FINALS				04/30/05	Washington 117 - Chicago 99	A	20,17
06/05/96	Chicago 107 - Seattle 90	Н	24,544	05/02/05	Washington 106 - Chicago 99		20,17
06/07/96	Chicago 92 - Seattle 88	Н	24,544	05/04/05	Washington 112 - Chicago 110	Н	22,2
06/09/96	Chicago 108 - Seattle 86	A	17,072	05/06/05	Washington 94 - Chicago 91	A	20,17
06/12/96	Seattle 107 - Chicago 86	A	17,072				
06/14/96			17,072	2005-20	106		
06/16/96	Chicago 87 - Seattle 75	Н	24,544	EASTERN CO	NFERENCE FIRST ROUND (2-4)		
				04/22/06	Miami 111 - Chicago 106	Α	20,2
1996-199	97			04/24/06	Miami 115 - Chicago 108	A	20,21
EASTERN CO	NFERENCE FIRST ROUND (3-0)			04/27/06	Chicago 109 - Miami 90	H	22,13
04/25/97		Н	24,122	04/30/06	Chicago 93 - Miami 87	H	22,31
04/27/97	Chicago 109 - Washington 104		24,267	05/02/06	Miami 92 - Chicago 78	Ä	20,28
04/30/97			18.756	05/04/06	Miami 116 - Chicago 96	Ĥ	22,51
וטוטטודינ	omougu ou - waamiiyiUll ad	-	10,100	2010-100			LL,U
ASTERN CO	NFERENGE SEMIFINALS (4-1)			2006-20	107		
05/06/97		Н	24,397		NFERENCE FIRST ROUND (4-0)		
)5/06/97)5/08/97			24,59 <i>1</i> 24,544				00.10
05/10/97			24,544 16,378	04/21/07	Chicago 96 - Miami 91	H	22,18
05/10/97 05/11/97			16.378	04/24/07	Chicago 107 - Miami 89	H	23,0
D5/11/97 D5/13/97			.,.	04/27/07	Chicago 104 - Miami 96	A	20,2
ומוסווטנ	Chicago 107 - Atlanta 92	11	24,544	04/29/07	Chicago 92 - Miami 79	A	20,28
FASTERN CO	NFERENGE FINALS (4-1)			EACTERN OF	MEEDENGE GEMIEINALG (G. 4)		
2 43120197 05/20/97		ш	0.4 5.4.4		NFERENCE SEMIFINALS (2-4)		
05/20/97 05/22/97			24,544 24,544	05/05/07	Detroit 95 - Chicago 69	A	22,0
				05/07/07	Detroit 108 - Chicago 87	A	22,0
05/24/97 ns/26/07			14,720 14.720	05/10/07	Detroit 81 - Chicago 74	Н	23,41
05/26/97			14,720	05/13/07	Chicago 102 - Detroit 87	H	23,0
05/28/97	Chicago 100 - Miami 87	Н	24,544	05/15/07	Chicago 108 - Detroit 92	A	22,0
NDV CINTI V	(4.9)			05/17/07	Detroit 95 - Chicago 85	Н	23,0
NBA FINALS							
			24,544				
	Chicago 97 - Utah 85		24,544				
06/04/97							
06/04/97 06/06/97			19,911				
06/04/97 06/06/97 06/08/97	Utah 78 - Chicago 73	A	19,911				
06/01/97 06/04/97 06/06/97 06/08/97 06/11/97 06/13/97	Utah 78 - Chicago 73 Chicago 90 - Utah 88	A A					

2008-2009

EASTERN CONFERENCE FIRST ROUND (3-4)

04/18/09	Chicago 105, Boston 103 (OT)	Α	18,624
04/20/09	Boston 118, Chicago 115	Α	18,624
04/23/09	Boston 107, Chicago 86	Н	23,072
04/26/09	Chicago 121, Boston 118 (2 OT)	Н	23,067
04/28/09	Boston 106, Chicago 104 (OT)	Α	18,624
04/30/09	Chicago 128, Boston 127 (3 OT)	Н	23,430
05/02/09	Boston 109, Chicago 99	A	18,624

2009-2010

EASTERN CONFERENCE FIRST ROUND (1-4)

04/17/10	Cleveland 96, Chicago 83	Α	20,562
04/19/10	Cleveland 112, Chicago 102	Α	20,562
04/22/10	Chicago 108, Cleveland 106	Н	22,991
04/25/10	Cleveland 121, Chicago 98	Н	23,058
04/27/10	Cleveland 96, Chicago 94	Α	20,562

2010-2011

EASTERN CONFERENCE FIRST ROUND (4-1)

04/16/11	Chicago 104, Indiana 99	Н	22,986
04/18/11	Chicago 96, Indiana 90	Н	22,480
04/21/11	Chicago 88, Indiana 84	Α	18,165
04/23/11	Indiana 89, Chicago 84	Α	18,165
NA/26/11	Chicano 116 Indiana 89	Н	22 822

EASTERN CONFERENCE SEMIFINALS (4-2)

05/02/11	Atlanta 103, Chicago 95	Н	22,890
05/04/11	Chicago 86, Atlanta 73	Н	22,872
05/06/11	Chicago 99, Atlanta 82	Α	19,521
05/08/11	Atlanta 100, Chicago 88	Α	19,263
05/10/11	Chicago 95, Atlanta 83	Н	22,980
NE/19/11	Phinago 02 Atlanta 72	Λ.	10 970

EASTERN CONFERENCE FINALS (1-4)

05/15/11	Chicago 103, Miami 82	Н	22,874
05/18/11	Miami 85, Chicago 75	Н	23,00
05/22/11	Miami 96, Chicago 85	Α	20,123
05/24/11	Miami 101, Chicago 93 (OT)	Α	20,125
05/26/11	Miami 83. Chicago 80	Н	23.05

2011-2012

FASTERN CONFERENCE FIRST ROUND (2-4)

LAGILIII OON	II LIILNOL I IIIO I IIOOND (6 7/		
04/28/12	Chicago 103, Philadelphia 91	Н	21,943
05/01/12	Philadelphia 109, Chicago 92	Н	22,067
05/04/12	Philadelphia 79, Chicago 74	Α	20,381
05/06/12	Philadelphia 89, Chicago 82	Α	20,412
05/08/12	Chicago 77, Philadelphia 69	Н	22,093
05/10/12	Philadelphia 79 Chicago 78	٨	20.362

2012-2013

EASTERN CONFERENCE FIRST ROUND (4-3)

04/20/13	Brooklyn 106, Chicago 89	Α	17,732
04/22/13	Chicago 90, Brooklyn 82	Α	17,732
04/25/13	Chicago 79, Brooklyn 76	Н	21,672
04/27/13	Chicago 142, Brooklyn 134 (3 OT) H	21,758
04/29/13	Brooklyn 110, Chicago 91	Α	17,732
05/02/13	Brooklyn 95, Chicago 92	Н	21,810
05/04/13	Chicago 99, Brooklyn 93	Α	17,732

EASTERN CONFERENCE SEMIFINALS (1-4)

05/06/13	Chicago 93, Miami 86	Α	19,685
05/08/13	Miami 115, Chicago 78	Α	19,817
05/10/13	Miami 104, Chicago 94	Н	22,675
05/13/13	Miami 88, Chicago 65	Н	21,990
05/15/13	Miami 94 Chicano 88	Δ	20 025

2013-2014

EASTERN CONFERENCE FIRST ROUND (1-4)

14/20/14	Washington 102, Chicago 93	Н	21,694
	Washington 101, Chicago 99 (OT)	Н	21,663
14/25/14	Chicago 100, Washington 97	A	23,356
14/27/14	Washington 98, Chicago 89	Α	20,356
14/29/14	Washington 75, Chicago 69	Н	21,752
	14/20/14 14/22/14 14/25/14 14/27/14 14/29/14	4/22/14 Washington 101, Chicago 99 (OT) 14/25/14 Chicago 100, Washington 97 14/27/14 Washington 98, Chicago 89	4/22/14 Washington 101, Chicago 99 (OT) H 14/25/14 Chicago 100, Washington 97 A 14/27/14 Washington 98, Chicago 89 A

2014-2015

EASTERN CONFERENCE FIRST ROUND (4-2)

0	4/18/15	Chicago 103, Milwaukee 91	Н	21,812
0	4/20/15	Chicago 91, Milwaukee 82	Н	21,661
0	4/23/15	Chicago 113, Milwaukee 106 (2 OT)	Α	18,717
0	4/25/15	Milwaukee 92, Chicago 90	Α	18,717
0	4/27/15	Milwaukee 94, Chicago 88	Н	21,814
0	4/30/15	Chicago 120, Milwaukee 66	Α	18,717

EASTERN CONFERENCE SEMIFINALS (2-4)

05/04/15	Chicago 99, Cleveland 92	Α	20,562
05/06/15	Cleveland 106, Chicago 91	Α	20,562
05/08/15	Chicago 99, Cleveland 96	Н	22,246
05/10/15	Cleveland 86, Chicago 84	Н	22,256
05/12/15	Cleveland 106, Chicago 101	Α	20,562
N5/14/15	Cleveland 94 Chicano 73	Н	22 695

2016-2017

EASTERN CONFERENCE FIRST ROUND (2-4)

04/16/17	Chicago 106, Boston 102	Α	18,624
04/18/17	Chicago 111, Boston 97	Α	18,624
04/21/17	Boston 104, Chicago 87	Н	21,293
04/23/17	Boston 104, Chicago 95	Н	21,863
04/26/17	Boston 108, Chicago 97	Α	18,624
1//20/17	Rooton 105 Phicago 83	Н	21 692

2021-22

EASTERN CONFERENCE FIRST ROUND (1-4)

04/17/22	Chicago 86, Milwaukee 93	Α	17,717
04/20/22	Chicago 114, Milwaukee 110	Α	17,688
04/22/22	Milwaukee 111, Chicago 81	Н	22,667
04/24/22	Milwaukee 119, Chicago 95	Н	22,020
04/27/22	Chicago 100. Milwaukee 116	Α	17.506

Game (3 OT)	142	vs. BKN	04/27/13
Game (2 OT)	131	at BOS	04/20/86
Game	131	vs. ATL	04/03/70
Half	74	vs. ATL (2nd)	04/03/70
Otr.	45	at PHL (4th)	05/11/90
OT	17	at NYK	05/09/89
MOST FIE	LD GOALS I	MADE	
Game (3 OT)	55	vs. PHX	06/13/93
Game (5 5 7)	53*	vs. ORL	05/19/96
Half	30	vs. ATL (2nd)	04/03/70
Otr.	18	vs. ATL (3rd)	04/03/70
OT	7	at NYK	05/09/89
MOST FIE	LD GOALS /	ATTEMPTED	
Game (3 OT)	130	vs. PHX	06/13/93
Game	109	vs. ATL	04/03/70
Half	60	vs. ATL (1st)	04/03/70
Qtr.	33	vs. ATL (1st)	04/03/70
ŌT	12*	vs. BKN (2nd)	04/27/13
HIGHEST	FIELD GOAL	. PERCENTAGE	
Game .617 ((50-81)	vs. LAL	06/05/91
.595 (50-84)	at LAL	03/30/72
.585 (48-82)	vs. PHL	05/16/90
.581 (43-74)	vs. NYK	05/17/92
MOST FRE	E THROW	S MADE	
Game	38	vs. NYK	05/14/89
Half	24*	vs. DET (2nd)	05/28/90
Qtr.	18*	vs. DET (4th)	05/28/90
OT	7	at BOS	04/28/09
MOST FRE	E THROW	SATTEMPTED	
Game	54	at MIL	05/03/90
Half	31	vs. DET (2nd)	05/28/90
Qtr.	22*	at MIA (4th)	04/27/07
OT	9	at BOS	04/28/09
HIGHEST I	REE THRO	W PERCENTAGE	
Game 1.000	,	vs. CLE	05/19/92
	(15-15)	vs. BOS	04/21/17
		GOALS MADE	04/30/15
Game Half	15 11	at MIL vs. IND	04/30/15 04/26/11
	11 6*		
Qtr. OT	2	vs. IND (3rd) vs. BOS (1st)	04/26/11 04/26/09
MNST 2.0	NINT EIEI N	GOALS ATTEM	PTEN
	UINT FIELD 52		N4/27/22
Game Unit		at MIL	
Half	28	at MIL	04/27/22
Qtr.	16	at MIL	04/27/22
OT	4	at NYK	05/11/96
HIGHEST :	3-POINT FIE .778 (7-9)	LD GOAL PERCE at CLF	NTAGE 04/28/89

MOST RE	BOUNDS		
Game	64	vs. MIL	04/20/15
Half	40	vs. ATL (1st)	04/03/70
Qtr.	23	vs. DET (4th)	05/10/07
DT	8	at NYK	05/09/89
MOST OF	FENSIVE I	REBOUNDS	
Game	27*	vs. PHX	06/13/93
Half	16	at BOS	04/16/17
Qtr.	11	vs. DET (4th)	05/10/07
DT	3*	vs. WAS (2nd)	04/22/14
MOST DE	FENSIVE I	REBOUNDS	
Game	50	vs. MIL	04/20/15
Half	26	vs. MIL (1st)	04/20/15
Qtr.	15	vs. BOS (2nd)	04/21/17
DT	15	vs. MIL (4th)	04/20/15
MOST AS	SSISTS		
Game	38	vs. POR	06/03/92
Half	22	vs. POR (2nd)	06/03/92
Qtr.	14	vs. POR (3rd)	06/03/92
DT	4*	vs. BKN (3rd)	04/27/13
MOST PE	RSONAL F	OULS	
Game	38	at WAS	04/30/05
Half	21	at WAS (2nd)	04/30/05
Qtr.	13*	at BOS (4th)	05/02/09
DT	7	at LAL	03/30/73
MOST DI	SQUALIFIC	ATIONS	
Game (3 OT)		vs. BKN	04/27/13
Game (OT)	3	at KC	04/18/75
Game	3	@ LAL	03/30/73
MOST ST	TEALS		
Game	19*	vs. IND	05/17/98
Half	13	at MIA (2nd)	05/24/97
Qtr.	9	at MIA (3rd)	05/24/97
DT	3	at KC	04/18/75
MOST TU	IRNOVERS		
Game	36	at POR	04/17/77
Half	20	vs. ATL (1st)	03/28/70
Qtr.	12	at POR (1st)	04/12/77
DT	4	at KC	04/18/75
MOST BL	OCKED SH	IOTS	
Game	14	at BOS	04/20/09
Half	9	at BOS (1st)	04/20/09
Qtr.	7	at BOS (1st)	04/20/09
MOST CO	ONSECUTII	/E POINTS	
Game	18	at LAL	04/15/73
	(26-36 to 44-	36) (2nd Qtr.)	
LARGES	T MARGIN (OF VICTORY	
54		at MIL	04/30/15
42		vs. UTA	06/07/98
41		vs. NYK	04/02/91

^{*} most recently

BULLS PLAYOFF RECORDS (FEWEST)

ILIILUI				
Game	65	vs. MIA	05/13/13	
Half	28*	vs. WAS (2nd)	04/29/14	
Qtr.	9	vs. MIA (3rd)	05/13/13	
OT (3 OT)	4	at PHX	06/13/93	

FEWEST FIELD GOALS MADE

FEWEST FIELD GOALS ATTEMPTED

59 05/31/89 at DET

LOWEST FIELD GOAL PERCENTAGE

Game	.257 (19-74)	vs. MIA	05/13/13
Game	.311 (28-90)	at DET	06/03/90
Game	.329 (23-70)	at DET	05/05/07

FEWEST FREE THROWS MADE

05/08/12

FEWEST FREE THROWS ATTEMPTED

06/05/91

LOWEST FREE THROW PERCENTAGE

Game	.545 (24-44)	at GSW	05/06/75
Game	.545 (12-22)	vs. BOS	04/10/81
Game	.556 (10-18)	vs. PHI	05/01/12

FEWEST REBOUNDS

Game	26	vs. NYK	06/04/93
FEWES 1	OFFENSI	/E REBOUNDS	
Game	3	vs. NYK	04/28/91

06/04/93

04/26/87

05/08/13

FEWEST DEFENSIVE REBOUNDS

05/08/13

FEWEST ASSISTS

03/29/69 Game vs. LAL

FEWEST PERSONAL FOULS

05/01/12

at BOS

FEWEST STEALS

FEWEST TURNOVERS 04/19/10 at CLE

FEWEST BLOCKED SHOTS

* most recently

Most Pol							E REBOUNDS		
Game (2 OT)	63	M. Jordan	at BOS	04/20/86	Game	16	T. Boerwinkle	at KC	04/18/75
Game	56	M. Jordan	at MIA	04/29/92	Half	12	J. Noah	vs. WAS (2nd)	04/29/14
lalf	37	M. Jordan	at MIA (2nd)	04/29/92	Qtr.	8*	J. Noah	vs. MIL (4th)	04/20/15
tr.	24	M. Jordan	at PHL (4th)	05/11/90	OT	2*	P. Gasol	at MIL (2nd)	04/23/15
IT	9	M. Jordan	at NYK	05/09/89	MOCTA	есісте			
MOST FIE	LD GOA	LS MADE			MOST AS Game (3 OT		K. Hinrich	vs. BKN	04/27/13
Game	24	M. Jordan	vs. CLE	05/01/88	Game	14*	R. Rondo	at BOS	04/18/17
lalf	14*	M. Jordan	vs. POR (1st)	06/03/92	Half	10*	D. Rose	at IND (2nd)	04/23/11
Qtr.	10	M. Jordan	at PHL (4th)	05/11/90	Qtr.	7	D. Rose	at IND (3rd)	04/23/11
IT	4	M. Jordan	at NYK	05/09/89	OT	2*	K. Hinrich	vs. BKN (3rd)	04/27/13
MNST FIF	I N AN	LS ATTEMP	TFN		OT	2*	C. Boozer	vs. BKN (3rd)	04/27/13
ame	45	M. Jordan	vs. CLF	05/01/88	MOST P	ERSONA	L FOULS		
alf	25	M. Jordan	vs. CLE (1st)	05/01/88	Game	6	several		
Qtr.	13	M. Jordan	vs. POR (1st)	06/03/92	Half (OT)	6	D. Rose	at BOS (2nd)	04/18/09
ĬΤ	5*	D. Rose	vs. BOS (3rd)	04/30/09	Half	6	J. Noah	vs. MIA (2nd)	05/10/13
					Otr.	5*	B. Wennington	vs. IND (4th)	05/27/98
		OAL PERCE	NTAGE		ŌT	3	M. Jordan	vs. CLE	05/05/8
ame 1.000		J. Paxson H. Grant	at LAL vs. GLF	06/05/91	FFWF\$1	MINIIT	ES PLAYED/ DI	ISOLIAL IFIFD	
1.000	(0-0)	H. DI AIII	VS. ULE	05/13/93	Game	7	W. Perdue	at NYK	05/14/92
10ST FRI		OWS MADE			HOOTO	TELLO			
ame	23	M. Jordan	vs. NYK	05/14/89	MOST S				
alf	14	M. Jordan	vs. DET (2nd)	05/28/90	Game	6*	M. Jordan	vs. NYK	05/13/89
tr.	13	M. Jordan	vs. DET (4th)	05/21/91	Half	5	H. Grant	at DET (1st)	05/10/88
T	5*	B. Gordon	at BOS	04/28/09	Qtr.	4*	S. Pippen	vs. MIL (3rd)	04/29/9
MOST FRI	EE THR	OWS ATTEM	PTED		MOST B	LOCKED	SHOTS		
ame	28	M. Jordan	vs. NYK	05/14/89	Game	7	A. Gilmore	at NYK	03/31/81
lalf	17	M. Jordan	vs. NYK (2nd)	05/14/89	Half	5	J. Noah	at BKN (2nd)	05/04/13
ltr.	14	M. Jordan	vs. DET (4th)	05/21/91	Qtr.	4	J. Noah	at BKN (3rd)	05/04/13
T	5*	B. Gordon	at BOS	04/28/09					
MOST 3-P	POINTF	TELD GOALS	MADE		MOSTM	INUTES	PLAYED		
ame	8	M. Dunleavy	at WAS	04/25/14	Game	60	J. Salmons	vs. BOS (3 OT)	04/30/0
łalf	6	M. Jordan	vs. POR (1st)	06/03/92		59	D. Rose	VS. BOS (3 OT)	04/30/0
ltr.	4	several				58	B. Armstrong	vs. PHX (3 OT)	06/13/93
T	1	S. Pippen	at NYK	05/11/96		57	M. Jordan	vs. PHX (3 OT)	06/13/93
	ONINT E	IEI D COAI C	ATTEMPTEN			56	S. Pippen	vs. PHX (3 OT)	06/13/93
INCT 2.D				04/27/22	MOST C	ONSECU	TIVE POINTS		
	13	C. White	at MII						
ame	13 q	C. White M. Jordan	at MIL vs. PNR (1st)			17	M Inrdan (79.0	at NVK	NR/N2/01
ame	9	M. Jordan	vs. POR (1st)	06/03/92		17	M. Jordan (73-9	O) at NYK	06/02/93
ame alf	9	M. Jordan J. Pargo	vs. POR (1st) at WAS (2nd)	06/03/92 05/02/05	CUNSEC			-,	06/02/9
ame alf tr.	9	M. Jordan	vs. POR (1st)	06/03/92	CONSEC		REE THROWS	-,	06/02/9
ame alf tr. T	9 8 3	M. Jordan J. Pargo J. Pargo S. Pippen	vs. POR (1st) at WAS (2nd) at WAS (4th)	06/03/92 05/02/05 05/02/05	CONSEC	 E UTIVE F 36 9-10 (n		MADE at MIA	04/29/0
ame alf tr. T	9 9 8 3	M. Jordan J. Pargo J. Pargo S. Pippen	vs. POR (1st) at WAS (2nd) at WAS (4th) at NYK	06/03/92 05/02/05 05/02/05 05/11/96	CONSEC	 2 UTIVE F 36 9-10 (n 2-2	REE THROWS Ben Gordon	MADE at MIA at DET	04/29/0 05/05/0
Bame Ialf Itr. IT MOST REL Bame	9 9 8 3 BOUND 24	M. Jordan J. Pargo J. Pargo S. Pippen S	vs. POR (1st) at WAS (2nd) at WAS (4th) at NYK	06/03/92 05/02/05 05/02/05 05/11/96	<u>CONSEC</u>	 UTIVE F 36 9-10 (n 2-2 5-5	REE THROWS Ben Gordon	MADE at MIA at DET at DET	04/29/07 05/05/07 05/07/07
ame lalf ttr. T M OST REL lame lalf	9 9 8 3 BOUND 24 15	M. Jordan J. Pargo J. Pargo S. Pippen T. Boerwinkle C. Ray	vs. POR (1st) at WAS (2nd) at WAS (4th) at NYK vs. KC vs. LAL (2nd)	06/03/92 05/02/05 05/02/05 05/11/96 04/16/75 04/02/72	<u>Consec</u>	.; UTIVE F 36 9-10 (п 2-2 5-5 8-8	REE THROWS Ben Gordon	MADE at MIA at DET at DET vs. DET	04/29/07 05/05/07/07 05/07/07 05/10/07
ame lalf tr. T M OST REI lame lalf	9 9 8 3 BOUND 24 15 10	M. Jordan J. Pargo J. Pargo S. Pippen T. Boerwinkle C. Ray D. Rodman	vs. POR (1st) at WAS (2nd) at WAS (4th) at NYK vs. KC vs. LAL (2nd) vs. SEA (3rd)	06/03/92 05/02/05 05/02/05 05/11/96 04/16/75 04/02/72 06/07/96	CONSEC	36 9-10 (n 2-2 5-5 8-8 9-9	REE THROWS Ben Gordon	MADE at MIA at DET at DET vs. DET vs. DET	04/29/07 05/05/07 05/07/07 05/10/07 05/13/07
ame lalf tr. T M OST REI lame lalf	9 9 8 3 BOUND 24 15	M. Jordan J. Pargo J. Pargo S. Pippen T. Boerwinkle C. Ray	vs. POR (1st) at WAS (2nd) at WAS (4th) at NYK vs. KC vs. LAL (2nd)	06/03/92 05/02/05 05/02/05 05/11/96 04/16/75 04/02/72	<u>CONSEC</u>	36 9-10 (n 2-2 5-5 8-8 9-9 3-3	REE THROWS Ben Gordon	MADE at MIA at DET at DET vs. DET vs. DET at DET	04/29/0 05/05/0 05/07/0 05/10/07 05/13/07 05/15/07
ame alf tr. T MOST REL ame alf tr.	9 9 8 3 3 BOUND 24 15 10 4*	M. Jordan J. Pargo J. Pargo S. Pippen T. Boerwinkle C. Ray D. Rodman	vs. POR (1st) at WAS (2nd) at WAS (2nd) at WAS (4th) at NYK vs. KC vs. LAL (2nd) vs. SEA (3rd) vs. BKN (2nd)	06/03/92 05/02/05 05/02/05 05/11/96 04/16/75 04/02/72 06/07/96	<u>CONSEC</u>	36 9-10 (n 2-2 5-5 8-8 9-9 3-3	REE THROWS Ben Gordon	MADE at MIA at DET at DET vs. DET vs. DET	04/29/0 05/05/0 05/07/0: 05/10/07 05/13/07 05/15/07
dame lalf ltr. DT MOST REL dame lalf ltr. DT	9 9 8 3 3 BOUND 24 15 10 4*	M. Jordan J. Pargo J. Pargo S. Pippen S T. Boerwinkle C. Ray D. Rodman J. Noah	vs. POR (1st) at WAS (2nd) at WAS (2nd) at WAS (4th) at NYK vs. KC vs. LAL (2nd) vs. SEA (3rd) vs. BKN (2nd)	06/03/92 05/02/05 05/02/05 05/11/96 04/16/75 04/02/72 06/07/96		36 9-10 (n 2-2 5-5 8-8 9-9 3-3 1-1 7-8 (ma	REE THROWS Ben Gordon nade last 5)	MADE at MIA at DET at DET vs. DET vs. DET at DET vs. DET at DET vs. DET at BOS	04/29/0: 05/05/0 05/07/0: 05/10/07 05/13/07 05/15/07 05/17/07
Game Half DT MOST REL Game Half DT DT MOST OFI Game	9 9 8 3 BOUND 24 15 10 4*	M. Jordan J. Pargo J. Pargo S. Pippen S. T. Boerwinkle C. Ray D. Rodman J. Noah	vs. POR (1st) at WAS (2nd) at WAS (2nd) at WAS (4th) at NYK vs. KC vs. LAL (2nd) vs. SEA (3nd) vs. BKN (2nd)	06/03/92 05/02/05 05/02/05 05/11/96 04/16/75 04/02/72 06/07/96 04/27/13	CONSEC Game	36 9-10 (m 2-2 5-5 8-8 9-9 3-3 1-1 7-8 (m:	REE THROWS Ben Gordon nade last 5) ade first 3) B. Love	MADE at MIA at DET vs. DET vs. DET vs. DET vs. DET at DET vs. DET at BOS at GSW	04/29/0: 05/05/0 05/05/0: 05/10/07 05/15/07 05/15/07 04/18/09
MOST 3-P Game Half Dir. Dir Game Half Dir. Dir MOST OFI Game	9 8 8 3 BOUND 24 15 10 4* FENSIV 11*	M. Jordan J. Pargo J. Pargo S. Pippen T. Boerwinkle C. Ray D. Rodman J. Noah E REBOUND D. Rodman	vs. POR (1st) at WAS (2nd) at WAS (4th) at NYK vs. KC vs. LAL (2nd) vs. SEA (3rd) vs. BKN (2nd)	06/03/92 05/02/05 05/02/05 05/11/96 04/16/75 04/02/72 06/07/96 04/27/13		36 9-10 (n 2-2 5-5 8-8 9-9 3-3 1-1 7-8 (ma	REE THROWS Ben Gordon nade last 5)	MADE at MIA at DET at DET vs. DET vs. DET at DET vs. DET at DET vs. DET at BOS	04/29/03 05/05/03 05/07/03 05/10/07

^{*} most recently

OPPONENT PLAYOFF RECORDS (MOST)

05/02/93 05/16/95 05/16/95 06/13/93

04/16/74 04/09/74 05/26/11 04/30/09

03/25/70 05/14/92 04/01/73 06/05/92

05/03/90 05/21/91 05/21/91 04/23/15

04/30/09 05/13/07

04/25/15 04/12/77 04/25/15 04/22/14

05/24/97 05/24/97 05/24/97 04/23/15

04/15/77 04/27/15 04/27/15 05/24/11

04/30/09

4/22/22

Most Poil	VTS			MOST OF	FENSIVE I	REBOUNDS
Game (2 OT)	135	at BOS	04/20/86	Game	25	vs. ATL
lame	129	at ATI	03/25/70	Half	17	at ORL (1st)
alf	68	at ATL (1st)	03/30/72	Otr.	11	at ORL (1st)
	68	at MIA (1st)	04/24/06	OT.	4	vs. PHX
tr.	40	at ATL (3rd)	03/28/70	01	7	10.1111
,,,,	40	at BOS (3rd)	04/05/81	мост п	EENCIVE I	REBOUNDS
IT	18	vs PNR	06/05/92			
)	10	va. run	00/00/02	Game	43	at MIL
unet fifi	n coat e	MADE		Half	25	vs. DET (2nd)
MOST FIEL				Qtr.	14	vs. MIA (3rd)
Game	59	at ATL	03/25/70	OT	6	vs. BOS (3rd)
łalf	30	vs. MIL (2nd)	04/22/74			
)tr.	17	at ATL (1st)	03/28/70	MOST AS	SISTS	
	17	vs. MIL (4th)	04/22/74	Game	40	at ATI
)T	7	vs. POR	06/05/92	Half	21	vs. NYK (1st)
				Otr .	15	at LAL (2nd)
MOST FIEL	D GOALS	ATTEMPTED		QII. OT	5	vs. POR
Game	113	vs. ATL	04/03/70		-	
Half	61	vs. ATL (2nd)	04/03/70	Most Pe	RSONAL F	OULS
tr.	33	vs. ATL (4th)	04/03/70	Game	39	at MIL
)T	10*	at MIL (1st)	04/23/15	Half	23	vs. DET (2nd)
				nan Otr.	23 15	vs. DET (2110) vs. DFT (4th)
HIGHFST F	IFI N GOA	L PERCENTAGE		yır. NT	15 5*	
	(52-85)	at MII	04/22/74	UI	Đ.	at MIL (2nd)
odille .bl2	(บ2-ชีบ)	di WIL	U4/22/14	MOST DI	SOUALIFIC	2ANITAS
MOST FRE	E THROW	S MADE		Game (OT)	3*	vs. BOS
lame	42	at STL	03/21/67	Game	3*	vs. DUS vs. DET
Half	27	at PHI (2nd)	05/11/90	ounio	U	VO. DET
IOII	27	vs. DET (2nd)	05/18/90	MOST ST	EAI C	
1++	19					
Qtr. OT	9	at BOS (4th)	04/28/87	Game	20	at MIL
JI	9	at LAL	03/30/73	Half	11	at POR (1st)
MOST FRE	E TUDOUI	S ATTEMPTED		Qtr.	7*	at MIL
nuo i rne. Game	58	at STL	03/21/67	OT	2*	vs. WAS
Half	37	at PHI (2nd)	05/11/90	MOST TI	IRNOVERS	1
on Otr.	25	vs. PHI (4th)	05/11/90			
				Game	32	at MIA
TC	9	at LAL	03/30/73	Half	18	at MIA (2nd)
IIIOUFOT I	DEE TUD		-	Qtr.	11	at MIA (3rd)
		<i>DW PERCENTAG</i>		OT	4*	at MIL (2nd)
Game 1.000 (2	3-23)	at BOS	04/26/17			
1.000 (2		at DET	05/18/88	MOST RI	OCKED SH	IOTS
1.000 (2		vs. POR	06/14/92	Game	13*	vs. POR
1.000 (1		vs. MIA	05/15/11			
1.000 (1		VS. MIL	04/27/15	Half	9*	vs. MIL (2nd)
1.000 (10-10)	V O. IVIIL	U4/ <i>L</i> //IU	Qtr.	8*	vs. MIL (2nd)
UNST 2.DI	NINT FIFI	D GOALS MADE		OT	3	at MIA
lame	JIITT T ILL I	VS. BOS	04/21/17	MOST CO	NSFCIITII	VE POINTS
lalf	9*	vs. BOS (2nd)	04/21/17			
iaii Otr.	6*	vs. BOS (1st)	04/21/17	Game	18	vs. BOS
ųII. NT	1		04/21/1/		(91-81 to 91-9)	J) (4th Utr.)
) I	I	several				
MOST 3-PI	DINT FIEL	D GOALS ATTEM	PTED	I ARREST	MARGIN I	OF VICTORY
Same	41	at MIL	04/22/22	Game	MANQIN (30	at MII
lalf	25	at BOS (1st)	04/26/17	Pallie	ðÜ	ai MIL
iaii Įtr.	25 15	vs. CLE (4th)	04/22/10			
Į11.]Ţ	5	vs. GLE (4111) vs. BOS (2nd)	04/22/10			
11	U	va. DUJ (ZIIU)	U4/JU/U8	* most recei	ntiy	
HIGHEST :	R-POINT F	IELD GOAL PERI	CENTAGE			
	.692 (9-13)	vs. PHX (3 OT)	06/13/93			
Most reb	OUNDS					
Game	71	at STL	03/25/67			
Half	39	at LAL (2nd)	04/10/73			

20

OT

at LAL (1st)

vs. BOS (3rd)

03/30/73 04/30/09

OPPONENT PLAYOFF RECORDS (FEWEST)

FEWE.	ST POINTS			
Game	54	vs. UTA	06/07/98	
Half	23	vs. UTA (2nd)	06/07/98	
Qtr.	9	vs. UTA (4th)	06/07/98	
OT	3	vs. NYK (3 OT)	04/03/81	
FEWE	ST FIELD GOAL	LS MADE		
Game	21*	vs. UTA	06/07/98	
FEWE.	ST FIELD GOAL	LS ATTEMPTED		
Game	55	at MIA	05/24/97	
LOWE	ST FIELD GOA	L PERCENTAGE		
Game	.300 (21-70)	vs. UTA	06/07/98	
FEWE.	ST FREE THRO	OWS MADE		
Game	5	vs. BOS	04/21/17	
FEWE.	ST FREE THRO	IWS ATTEMPTE	D	
Game	7	vs. BOS	04/21/17	
LOWE	ST FREE THRO	OW PERCENTAG	E	
Game	.333 (8-24)	vs. ORL	05/19/96	
FEWE	ST REBOUNDS	3		
Game	21	at NJN	04/29/98	_

FEWES1	OFFENSIV	E REBOUNDS		
Game	2	vs. GSW	04/30/75	
FEWES1	DEFENSIV	E REBOUNDS		
Game	14	at NJN	04/29/98	
FEWES1	ASSISTS			
Game	5	vs. DET	04/05/74	
FEWES1	PERSONA	L FOULS		
Game	12*	vs. BOS	04/21/17	
FEWES1	STEALS			
Game	1	vs. DET	03/30/74	
FEWES1	TURNOVE	RS		
Game	4	vs. MIL	04/20/15	
FEWES1	BLOCKED	SHOTS		
Game	0	vs. UTA	06/04/97	

^{*} most recently

OPPONENT INDIVIDUAL PLAYOFF LEADERS

Game (OT) 51 Game 44	Ray Allen							
Game AA		vs. BOS	04/30/09	Game (OT)	18	Ray Allen	vs. BOS	04/30,
	K. Abdul-Jabbar		04/18/74	Game	15	Mookie Blaylock	vs. ATL	05/08
Half 29	Ray Allen	vs. BOS (1st)	04/30/09	Half	11	Ray Allen	vs. BOS (2nd)	04/30
Qtr. 20	Ray Allen	vs. BOS (2nd)	04/30/09	Qtr.	7	Mo Williams	vs. CLE (4th)	04/22
DT 9	Danny Ainge	vs. POR	06/05/92	OT	2*	John Wall	vs. WAS	04/22
MOST FIELD GOA	LS MADE			MOST RE	BOUN	DS		
Game 20	K. Abdul-Jabbar		04/18/74	Game	33	Wilt Chamberlain	vs. LAL	04/04
Half 12	K. Abdul-Jabbar	vs. MIL (1st)	04/18/74	Half	19	Wilt Chamberlain	vs. LAL (1st)	04/04
Qtr. 8	Tim Hardaway	vs. MIA (2nd)	04/26/96	Qtr.	12	Wilt Chamberlain	vs. LAL (2nd)	04/04
DT 3*	Nene	vs. WAS	04/22/14	OT	4	Jayson Williams	vs. NJN	04/24
MOST FIELD GOA	LS ATTEMPT	ED		MOST OF	FENS	IVE REBOUNDS		
Game 40	Rick Barry	at GSW	05/06/75	Game	14	Shaquille O'Neal	at ORL	05/16
Half 25	Rick Barry	at GSW (2nd)	05/06/75	Half	13	Shaquille O'Neal	at ORL (1st)	05/16
Qtr. 15	Rick Barry	at GSW (4th)	05/06/75	Qtr.	8	Shaquille O'Neal	at ORL (1st)	05/16
DT 6	Joe Johnson	vs. BKN (2nd)	04/27/13	OT	2*	G. Antetokounmpo	at MIL (1st)	04/23
HIGHEST FIELD (GOAL PERCEN	TAGE		MOST DE	FENS	IVE REBOUNDS		
Game 1.000 (12-12)	Larry McNeill	vs. KC	04/09/75	Game	19	Sam Lacey	at KC	04/13
1,000 (6-6)	Larry McNeill	vs. KC	04/13/75	Half	14	Sam Lacev	at KC (1st)	04/13
1.000 (6-6)	Alonzo Mourning	at MIA	04/29/07	Otr.	9	Sam Lacey	at KC (1st)	04/13
MOOT FOFF TUD				OT	3*	Glen Davis	vs. BOS	04/26
MOST FREE THR Game 17	•	vs. I Al	03/28/71	MOST AS	21212	3		
allie 17 Half 13	Lenny Wilkens		03/28/71	Game	20	Magic Johnson	at I A I	06/12
нан із Qtr. 9	Chauncey Billups		03/21/67 05/13/07	Garrie Half	20 13*	Raion Rondo	vs. BOS (2nd)	04/30
					9	Mark Jackson		
DT 5	Jerry West	at LAL	03/30/73	Qtr. OT	9 2*	Mark Jackson Raion Rondo	at NYK (1st) vs. BOS (1st)	05/14/ 04/26
Most free thr	• •				_			- 1/20
Game 21	Charles Barkley		05/11/90			AL FOULS		
Half 17	Charles Barkley		05/11/90	Game	6	several		
Qtr. 13	Charles Barkley	at PHI (4th)	05/11/90	Half	5	several		
DT 5	Jerry West	at LAL	03/30/73	Qtr.	5*	Antonio McDyess	vs. DET (4th)	05/13
MOST O DOMT !	TIELD COAL OF	unr		OT	2*	John Henson	at MIL (2nd)	04/23
MOST 3-POINT F Game (OT) 9		VS. BOS	04/30/09					
	Ray Allen			FFWFQT	МІМІІ	TES PLAYED/ DI	CUINI IEIEN	
Game 8	Mookie Blaylock	VS. ATL	05/08/97					0.4/10
Half 6*	Ray Allen	at BOS (2nd)	04/20/09	Game	12	George Trapp	vs. DET	04/13/
Qtr. 4*	Ray Allen	vs. BOS (2nd)	04/30/09		15	Jim Davis	at ATL	03/25
OT 1	several							

OPPONENT INDIVIDUAL PLAYOFF LEADERS

MOST STEALS

Game	7	Rick Barry	vs. GSW	05/11/75
Half	5	Rick Barry	vs. GSW (1st)	05/11/75
Qtr.	4	Rick Barry	vs. GSW (2nd)	05/11/75
OT	1	several		

MOST TURNOVERS

Game	10	Larry Bird	at BOS	04/07/81
Half	6*	Dwyane Wade	vs. MIA (1st)	05/26/11
Qtr.	6	Larry Bird	at BOS (3rd)	04/07/81
OT	2*	G. Antetokounmpo	at MIL (2nd)	04/23/15

MOST BLOCKED SHOTS

Game (3 OT)	7	Brook Lopez	vs. BKN	04/27/13
Game (OT)	7	Kendrick Perkins	at BOS	04/28/09
Game	7	Alonzo Mourning	at CHA	04/28/95
Half	5*	Joel Anthony	at MIA (1st)	05/22/11
Qtr.	5	Alonzo Mourning	vs. MIA (1st)	05/20/97
ΠT	1	several		

MOST MINUTES PLAYED

Game (3 OT)	62	Kevin Johnson	vs. PHX	06/13/93
Game (3 OT)	59	Nan Maierle	vs. PHX	06/13/93

MOST CONSECUTIVE POINTS

Game	12	Terry Cummings (47-59)	vs. MIL	04/24/85
	12	Mark Price (51-63)	vs. CLF	05/05/89

CONSECUTIVE FREE THROWS MADE

Series	32	LeBron Jam	es, MIA	
		3-7 (made l	ast 2) vs. MIA	05/18/11
		9-9	at MIA	05/22/11
		13-13	at MIA	05/24/11
		0_11 (mada	firet Q)ve MIA	N5/26/11

^{*} most recently

ALL-TIME CAREER PLAYOFF LEADERS

GAMES

PLAYER	TOTAL	
Jordan	179	
Pippen	178	
Paxson	119	
Grant	111	
Cartwright	100	
Armstrong	94	
Kerr	78	
Kukoc	75	
Longley	75	
Perdue	74	

MINUTES

PLAYER	TOTAL
Jordan	7,474
Pippen	7,028
Grant	4,106
Cartwright	2,800
Paxson	2,504
Armstrong	2,215
Noah	2,101
Kukoc	2,065
Love	2,061
Rodman	1,877

POINTS

PLAYER	TOTAL	
Jordan	5,987	
Pippen	3,217	
Grant	1,320	
Love	1,076	
Rose	973	
Walker	822	
Kukoc	818	
Deng	800	
Armstrong	791	
Cartwright	775	

FIELD GOALS MADE

I ILLU GUNLU IIIN		
PLAYER	TOTAL	
Jordan	2,188	
Pippen	1,186	
Grant	537	
Love	441	
Rose	367	
Deng	315	
Cartwright	307	
Walker	299	
Armstrong	298	
Kukoc	293	

FIELD GOALS ATTEMPTED

LIEFO GOUFO ULLFUIL LED		
PLAYER	TOTAL	
Jordan	4,497	
Pippen	2,642	
Love	1,023	
Grant	990	
Rose	879	
Deng	697	
Sloan	677	
Kukoc	672	
Walker	665	
Cartwright	662	

FREE THROWS MADE

PLAYER	TOTAL
Jordan	1,463
Pippen	684
Grant	245
Walker	224
Love	194
Rose	186
Cartwright	161
Butler	160
Kukoc	155
Gordon	152

FRFF THROWS ATTEMPTED

LUEE I UUOAA	I I EMIT I EV
PLAYER	TOTAL
Jordan	1,766
Pippen	952
Grant	350
Walker	264
Love	250
Cartwright	238
Rose	222
Kukoc	217
Butler	197
Sloan	185

3-POINT FIELD GOALS MADE BLOCKED SHOTS

INEO IIINDE
TOTAL
161
148
77
77
67
66
63
55
53
49

J-PUINI FIELD	UUALƏ A I IEMP I EU
PLAYER	TOTAL
Pippen	531
Jordan	446
Kukoc	233
Hinrich	188
Rose	183
Hodges	177
Kerr	171
Gordon	164
Butler	152
Harper	129

RFROUNDS

IILUUUNUU	
PLAYER	TOTAL
Pippen	1,366
Jordan	1,152
Grant	958
Noah	659
Rodman	655
Cartwright	503
Sloan	396
Boozer	368
Love	352
Deng	335

A001010		
PLAYER	TOTAL	_
Jordan	1,022	
Pippen	920	
Rose	291	
Paxson	285	
Grant	265	
Kukoc	265	
Hinrich	252	
Van Lier	234	
Armstrong	233	
Noah	167	

STEALS		
PLAYER	TOTAL	
Jordan	376	
Pippen	344	
Grant	105	
Armstrong	76	
Harper	72	
Kukoc	68	
Hinrich	63	
Butler	60	
Paxson	60	
Noah	58	

RLUCKEN SUA	19	
PLAYER	TOTAL	
Pippen	171	
Jordan	158	
Grant	122	
Noah	106	
Longley	69	
Gibson	65	
S. Williams	41	
Harper	40	
Deng	37	
Cartwright	32	

HOME PLAYOFF ATTENDANCE

HOME PLAYOFF ATTENDANCE

YEAR	TOTAL Games	ATTENDANCE	AVERAGE	
1967	1	3,739	3,739	
1968	2	9,134	4,567	
1970	2	16,482	8,241	
1971	3	24,962	8,321	
1972	2	36,652	18,326	
1973	3	46,883	15,628	
1974	6	86,463	14,411	
1975	6	107,282	17,880	
1977	1	20,000	20,000	
1981	3	58,145	19,382	
1985	2	35,012	17,506	
1986	1	18,968	18,968	
1987	1	18,122	18,122	
1988	5	92,681	18,536	
1989	8	147,925	18,491	
1990	8	149,408	18,676	
1991	9	168,084	18,676	
1992	12	224,112	18,676	
1993	10	186,760	18,676	
1994	5	93,380	18,676	
1995	5	121,296	24,259	
1996	10	243,862	24,386	
1997	11	269,138	24,467	
1998	12	286,128	23,844	
2005	3	67,510	22,503	
2006	3	67,078	22,359	
2007	5	114,871	22,974	
2009	3	69,569	23,190	
2010	2	46,049	23,025	
2011	9	205,968	22,885	
2012	3	66,103	22,034	
2013	5	109,905	21,981	
2014	3	65,109	21,703	
2015	6	132,484	22,081	
2017	3	64,838	21,613	
2022	2	44,687	22,344	
Totals	175	3,518,789	20,107	



MERCEDES-BENZ | BMW | LAND ROVER | MINI | HYUNDAI | GENESIS | SPRINTER

Winning. At Home. And on the Road.



Knauz. Since 1934.

CONTENTS

RT. 41 & 176, LAKE BLUFF | 847.234.2800 | Knauz.com

McGRATH

And Here's Chicago's Winning Line-Up

McGRATH

OF WESTMONT



500 E. Ogden Ave., Westmont (630) 323-5600

McGRATH

OF CHICAGO



1250 W. Division St., Chicago (773) 342-6300

McGRATH

OF WESTMONT



400 East Ogden Ave., Westmont (630) 323-8200

MCGRATH CITY (HONDA


6720 W. Grand Ave., Chicago (888) 525-0545



6750 W. Grand Ave., Chicago (888) 318-4646

When You Do The Math...You'll Choose McGrath!

www.mcgrathimports.com



1966/67 CHICAGO BULLS

GAME	DAY	DATE	PLACE	TEAM	BULLS	OPP.	W-L	ATTEN.
1	Sat.	10-15-66	St. Louis	St. Louis	104	97	1-0	8,372
2	Tues.	10-18-66	Chicago	San Francisco	119	116	2-0	4,200
3	Wed.	10-19-66	Chicago	Los Angeles	134	124	3-0	5,500
4 5	Thur. Fri.	10-20-66 10-21-66	San Jose, Calif. Los Angeles	San Francisco Los Angeles	111 108	121 101	3-1 4-1	3,102 10,188
6	Sun.	10-23-66	Chicago	New York	105	124	4-1	8.472
7	Thur.	10-27-66	Providence, R.I.	Boston	100	123	4-3	5,901
8	Fri.	10-28-66	Ft. Wayne, Ind.	Detroit	117	129	4-4	1,743
9	Tues.	11-01-66	Chicago	San Francisco	121	137	4-5	3,668
10 11	Wed. Thur.	11-02-66 11-03-66	Chicago New York	Baltimore Boston	102 108	94 137	5-5 5-6	2,454 17,398
12	Sat.	11-05-66	Cincinnati	Cincinnati	113	99	6-6	4,260
13	Sun.	11-06-66	Chicago	St. Louis	134	102	7-6	3,546
14	Tues.	11-08-66	Chicago	Boston	101	112	7-7	7,011
15	Wed.	11-09-66	Chicago	New York	98	103	7-8	3,929
16 17	Fri. Sun.	11-11-66 11-13-66	Philadelphia Chicago	Philadelphia Philadelphia	113 126	126 132	7-9 7-10	8,561 7,950
18	Tues.	11-15-66	St. Louis	St. Louis	99	107	7-10	3,654
19	Thur.	11-17-66	Baltimore	Baltimore	102	120	7-12	4,075
20	Fri.	11-18-66	Boston	Philadelphia	120	145	7-13	11,734
21	Sat.	11-19-66	New York	New York	104	116	7-14	7,552
22 23	Wed. Fri.	11-23-66 11-25-66	Los Angeles Los Angeles	Los Angeles Los Angeles	130 121	154 117	7-15 8-15	8,712 9,312
24	Sat.	11-26-66	San Francisco	San Francisco	129	131	8-16	10,733
25	Tues.	11-29-66	Oakland	San Francisco	101	108	8-17	8,636
26	Sat.	12-03-66	Detroit	Detroit	98	104	8-18	9,597
27	Tues.	12-06-66	Philadelphia	Philadelphia Philadelphia	119	129	8-19	6,733
28 29	Wed. Thur.	12-07-66 12-08-66	Chicago Evansville, Ind.	Philadelphia Baltimore	103 132	117 120	8-20 9-20	5,888 4,017
30	Sat.	12-10-66	Boston	Boston	110	125	9-21	6,075
31	Tues.	12-13-66	New York	Baltimore	94	122	9-22	13,677
32	Wed.	12-14-66	Evansville, Ind.	Detroit	93	87	10-22	3,024
33	Fri.	12-16-66	Cleveland	Cincinnati	128	120	11-22	4,640
34 35	Sat. Mon.	12-17-66 12-19-66	Baltimore Memphis, Tenn.	Baltimore St. Louis	110 102	106 97	12-22 13-22	5,944 7,531
36	Wed.	12-21-66	Chicago	New York	110	107	14-22	4,430
37	Fri.	12-23-66	Chicago	Detroit	102	103	14-23	4,162
38	Sun.	12-25-66	New York	New York	132	133	14-24	10,002
39	Mon.	12-26-66	Chicago	Baltimore	108	96	15-24	5,017
40 41	Fri. Tues.	12-30-66 01-03-67	Chicago Chicago	Boston Cincinnati	106 116	110 111	15-25 16-25	9,136 3,037
42	Wed.	01-04-67	Philadelphia	Philadelphia	115	136	16-26	6,010
43	Fri.	01-06-67	Detroit	Detroit	135	126	17-26	5,967
44	Sat.	01-07-67	Cincinnati	Cincinnati	112	125	17-27	4,167
45	Sun.	01-08-67	Chicago	Philadelphia Cincinnati	108	117	17-28	7,353
46 47	Wed. Fri.	01-11-67 01-13-67	Chicago Boston	Cincinnati Boston	102 102	106 122	17-29 17-30	2,807 5.448
48	Sat.	01-14-67	Chicago	Los Angeles	122	121	18-30	7,257
49	Sun.	01-15-67	Chicago	New York	131	116	19-30	2,520
50	Tues.	01-17-67	Chicago	Boston	101	109	19-31	4,096
51 52	Wed. Thur.	01-18-67	Evansville, Ind.	San Francisco	111 102	107 127	20-31 20-32	3,253
52 53	Fri.	01-19-67 01-20-67	Pittsburgh Chicago	Philadelphia Detroit (OT)	125	124	21-32	7,543 4,217
54	Sun.	01-22-67	Chicago	Baltimore	118	114	22-32	3,596
55	Tues.	01-24-67	Chicago	Detroit	95	108	22-33	3,293
56	Wed.	01-25-67	Chicago	St. Louis	102	103	22-34	4,389
57 58	Sun. Fri.	01-29-67 02-03-67	Chicago Chicago	Los Angeles Cincinnati	122 118	142 113	22-35 23-35	1,077 4,175
59	rii. Sat.	02-04-67	St. Louis	St. Louis	110	119	23-36	4,175
60	Sun.	02-05-67	Chicago	San Francisco (OT)	141	142	23-37	4,262
61	Tues.	02-07-67	Chicago	Detroit	90	98	23-38	1,669
62	Wed.	02-08-67	Evansville, Ind.	New York	103	106	23-39	3,990
63 64	Fri. Sat.	02-10-67 02-11-67	Boston Chicago	New York St. Louis	121 98	122 104	23-40 23-41	11,066 3,156
65	Sun.	02-12-67	Los Angeles	Los Angeles	121	129	23-41	9,491
66	Thur.	02-16-67	Fresno, Calif.	San Francisco	124	125	23-43	4,113
67	Sun.	02-19-67	Los Angeles	Los Angeles	133	119	24-43	9,566
68	Wed.	02-22-67	Baltimore	New York	117	103	25-43	7,250
69 70	Sun. Wed.	02-26-67 03-01-67	Baltimore Evansville, Ind.	Baltimore Philadelphia	106 129	124 122	25-44 26-44	4,637 11,274
70 71	weu. Thur.	03-02-67	Philadelphia	Boston	108	114	26-44	11,274
72	Sat.	03-04-67	St. Louis	St. Louis	125	122	27-45	5,102
73	Sun.	03-05-67	Chicago	Cincinnati	113	106	28-45	6,513
74	Tues.	03-07-67	Chicago	Boston	117	114	29-45	7,014
75 76	Fri. Sat.	03-10-67 03-11-67	Chicago Cincinnati	Baltimore Cincinnati	132 119	115 147	30-45 30-46	6,056 4,665
70 77	oai. Mon.	03-13-67	Chicago	Cincinnati	117	133	30-46 30-47	4,000
78	Tues.	03-14-67	Chicago	St. Louis	98	111	30-48	1,926
79	Wed.	03-15-67	Detroit	Detroit	98	91	31-48	4,255
80	Fri.	03-17-67	Chicago	San Francisco	120	117	32-48	6,345
81	Sun.	03-19-67	Chicago	Los Angeles	122	109	33-48	7,647



LEFT TO RIGHT: (front row): Trainer Bob Biel, Barry Clemens, Bob Boozer, Len Chappell, Erwin Mueller, Nate Bowman, Jim Washington. (back row): Al Bianchi, Gerry Ward, Don Kojis, Keith Erickson, McCoy McLemore, Jerry Sloan, Dave Schellhase, Guy Rodgers, Head Coach Johnny "Red" Kerr.

DRAFT: First round, Dave Schellhase (Purdue); second round, Erwin Mueller (San Francisco).

RECORD: 33-48 (FOURTH PLACE)

REGULAR SEASON: Named Johnny "Red" Kerr head coach and Al Bianchi assistant coach ... opening day lineup: forwards Bob Boozer and Don Kojis, center Len Chappell, guards Guy Rodgers and Jerry Sloan ... Sloan's gamehigh 26 points led Bulls to 119-116 win over San Francisco in home opener before 4.200 fans at Amphitheatre (10/18/66) ... Rodgers' team-record 24 assists highlighted the 110-107 win over New York (12/21/66) ... Rodgers and Sloan named to West All-Star Team ... lost then-highest scoring game in team history, 142-141, to San Francisco in overtime (02/05/67) ... handed eventual NBA Champion Philadelphia one of its 13 losses, 129-122 at Evansville (03/01/67) ... Bulls' 33 wins are the most ever by an expansion team.

PLAYOFFS: Lost first playoff game 114-100 to St. Louis (03/21/67) ... eliminated 0-3 by St. Louis.

HONORS: Johnny "Red" Kerr named NBA Coach of the Year ... Mueller selected to NBA All-Rookie team ... Rodgers led NBA in assists (11.2) and Bulls in scoring (18.0) ... Sloan led Bulls in rebounding (9.1).

1967/68 CHICAGO BULLS

GAME	DAY	DATE	PLACE	TEAM	BULLS	OPP.	W-L	ATTEN.
1	Sat.	10-14-67	Boston	Boston	90	105	0-1	10,703
2	Tues.	10-17-67	Chicago	Los Angeles	105	107	0-2	2,234
3	Thur.	10-19-67	Chicago	San Francisco	106	116	0-3	1,149
4 5	Fri. Sat.	10-20-67 10-21-67	Chicago	St. Louis Cincinnati	99 107	126 109	0-4 0-5	2,248 4,858
6	Sai. Wed.	10-25-67	Cincinnati Detroit	Detroit	99	109	0-5 0-6	3,602
7	Fri.	10-27-67	Los Angeles	Los Angeles	117	125	0-7	6,301
8	Sun.	10-29-67	Oakland	San Francisco	105	125	0-8	2,132
9	Tues.	10-31-67	Seattle	Seattle	104	114	0-9	3,109
10	Thur.	11-02-67	Spokane, Wash.	Seattle	119	105	1-9	1,051
11	Tues.	11-07-67	Chicago	St. Louis	106	111	1-10	2,680
12 13	Thur. Sun.	11-09-67	Chicago Los Angeles	Boston Los Appoles	93 96	107 97	1-11 1-12	3,704
14	oun. Wed.	11-12-67 11-15-67	Los Angeles Los Angeles	Los Angeles Los Angeles	90 115	124	1-12	12,941 7.702
15	Weu. Thur.	11-16-67	San Diego	San Diego	91	99	1-14	3.162
16	Fri.	11-17-67	Oakland	San Francisco	109	111	1-15	3,189
17	Sat.	11-18-67	Chicago	Detroit	132	130	2-15	5,010
18	Tues.	11-21-67	New York	New York (20T)	123	125	2-16	8,734
19	Wed.	11-22-67	Baltimore	Baltimore	105	100	3-16	2,821
20	Thur.	11-23-67	Milwaukee	New York	106	96 122	4-16	5,048
21 22	Fri. Sat.	11-24-67 11-25-67	Chicago Philadelphia	Philadelphia Philadelphia	104 119	114	4-17 5-17	10,103 11,263
23	Tues.	11-28-67	Chicago	Seattle	108	111	5-18	1,659
24	Fri.	12-01-67	Chicago	New York	102	100	6-18	3,453
25	Sat.	12-02-67	Cincinnati	Cincinnati	126	110	7-18	2,311
26	Tues.	12-05-67	Evansville, Ind.	Cincinnati	105	104	8-18	2,670
27	Wed.	12-06-67	Detroit	Detroit	121	135	8-19	4,012
28	Thur.	12-07-67	Chicago	San Diego	108	118	8-20	1,800
29 30	Fri.	12-08-67	Seattle Con Francisco	Seattle Con Francisco	115 112	114 119	9-20 9-21	3,835
31	Sat. Tues.	12-09-67 12-12-67	San Francisco San Diego	San Francisco San Diego	104	118	9-21	3,189 2.652
32	Wed.	12-13-67	San Francisco	San Francisco	109	104	10-22	2,388
33	Thur.	12-14-67	Los Angeles	Los Angeles	106	101	11-22	6,866
34	Fri.	12-15-67	Chicago	Seattle	115	122	11-23	1,686
35	Sat.	12-16-67	Chicago	Philadelphia	123	143	11-24	4,394
36	Thur.	12-21-67	Chicago	Baltimore	108	116	11-25	2,103
37 38	Fri. Tues.	12-22-67 12-26-67	Baltimore	Baltimore Los Appoles	112 101	117 104	11-26 11-27	1,994 3,688
39	Fri.	12-29-67	Chicago Chicago	Los Angeles San Francisco	107	104	12-27	3,000
40	Mon.	01-01-68	Chicago	Baltimore	109	103	13-27	1,388
41	Tues.	01-02-68	Chicago	Boston	95	84	14-27	2,742
42	Wed.	01-03-68	Baltimore	Baltimore	113	94	15-27	1,706
43	Fri.	01-05-68	Philadelphia	New York	99	121	15-28	8,235
44	Sat.	01-06-68	Cincinnati	Cincinnati	114	109	16-28	2,602
45 46	Tues.	01-09-68	Evansville, Ind.	St. Louis	109 110	121 106	16-29	3,000
40 47	Sat. Sun.	01-13-68 01-14-68	Chicago St. Louis	Baltimore St. Louis	92	99	17-29 17-30	3,468 4,213
48	Tues.	01-16-68	Chicago	San Diego	123	110	18-30	2,622
49	Wed.	01-17-68	Baltimore	San Diego	104	110	18-31	4.419
50	Sat.	01-20-68	Chicago	Philadelphia	111	135	18-32	6,544
51	Sun.	01-21-68	St. Louis	St. Louis	90	98	18-33	8,106
52	Thur.	01-25-68	Chicago	New York	118	126	18-34	4,350
53 54	Tues. Wed.	01-30-68	Chicago	San Francisco Boston	119 109	123 118	18-35 18-36	3,383 6,069
55 55	weu. Thur.	01-31-68 02-01-68	Boston Evansville, Ind.	New York	103	112	18-37	2,733
56	Fri.	02-02-68	Chicago	Cincinnati	113	125	18-38	13,575
57	Tues.	02-06-68	Chicago	San Francisco (OT)	124	126	18-39	2,354
58	Thur.	02-08-68	Chicago	Detroit	131	110	19-39	2,895
59	Fri.	02-09-68	Philadelphia	Philadelphia	113	118	19-40	9,708
60	Sat.	02-10-68	St. Louis	St. Louis	107	108	19-41	8,408
61 62	Mon. Tues.	02-12-68 02-13-68	Cleveland Chicago	Cincinnati (OT) San Diego	112 114	104 102	20-41 21-41	2,425 3.066
63	Thur.	02-15-68	Milwaukee	Los Angeles	105	132	21-41	8,638
64	Fri.	02-16-68	Chicago	Boston	108	124	21-43	10.286
65	Sun.	02-18-68	St. Louis	St. Louis	113	107	22-43	5,852
66	Tues.	02-20-68	New York	Detroit (OT)	124	121	23-43	19,500
67	Wed.	02-21-68	Baltimore	Seattle	108	106	24-43	5,212
68	Sat.	02-24-68	New York	New York	101	109	24-44	14,989
69 70	Thur. Fri.	02-29-68 03-01-68	Evansville, Ind. Boston	Los Angeles Boston	107 87	117 94	24-45 24-46	2,950 8,050
70 71	Sun.	03-03-68	Detroit	Detroit	123	134	24-40	6,000 5,549
72	Tues.	03-05-68	Chicago	Detroit	119	121	24-47	2,345
73	Thur.	03-07-68	Chicago	Boston	118	112	25-48	3,618
74	Sat.	03-09-68	Chicago	St. Louis	109	115	25-49	3,840
75	Mon.	03-11-68	Chicago	Cincinnati	104	98	26-49	5,163
76	Tues.	03-12-68	New York	Philadelphia Baltimara	115	139	26-50	19,500
77 70	Wed.	03-13-68	Baltimore	Baltimore	100	96 119	27-50	3,993
78 79	Fri. Sat.	03-15-68 03-16-68	Chicago Chicago	Seattle Philadelphia	101 122	113 144	27-51 27-52	3,426 6,964
80	Sun.	03-17-68	San Diego	San Diego	129	121	28-52	3,111
81	Tues.	03-19-68	Portland	Seattle	104	122	28-53	10,429
82	Wed.	03-20-68	San Diego	San Diego	121	112	29-53	4,194



LEFT TO RIGHT: (front row): Flynn Robinson, Dave Schellhase, Barry Clemens, Keith Erickson, Clem Haskins. (back row): Joe Proski, Jerry Sloan, Jim Washington, McCoy McLemore, Bob Boozer, Erwin Mueller, Head Coach Johnny "Red" Kerr.

DRAFT: First round, Clem Haskins (Western Kentucky); second round, Byron Beck (Denver University).

RECORD: 29-53 (FOURTH PLACE)


REGULAR SEASON: Opening day lineup: forwards Bob Boozer and Barry Clemens, center Erwin Mueller, guards Guy Rodgers and Jerry Sloan ... opened season with one win in 16 games ... traded Rodgers to Cincinnati for Flynn Robinson, cash and two draft choices (10/20/67) ... Philadelphia's Wilt Chamberlain set Chicago Stadium record for field goals (30), points (68) and rebounds for one half (21) in 143-123 win over Bulls (12/16/67) ... obtained center Jim Barnes and a draft choice from Los Angeles for Mueller ... Boozer named to West All-Star Team.

PLAYOFFS: Robinson's team-record 41 points led Bulls to first-ever playoff win, 104-98 over Los Angeles (03/27/68) ... eliminated 1-4 by Los Angeles ... Head Coach Johnny "Red" Kerr resigned and Dick Motta was named his successor.

HONORS: Boozer led Bulls in scoring (21.5) ... Washington led Bulls in rebounding (10.1).

1968/69 CHICAGO BULLS

GAME	DAY	DATE	PLACE	TEAM	BULLS	OPP.	W-L	ATTEN.
1	Tues.	10-15-68	New York	New York	100	96	1-0	12,275
2	Wed.	10-16-68	Milwaukee	Milwaukee	89	84	2-0	8,467
3	Sat.	10-19-68	Chicago Atlanta	Boston	96 91	106 106	2-1 2-2	9,113 5.150
4 5	Wed. Sat.	10-23-68 10-26-68	Atlanta Philadelphia	Atlanta Philadelphia	118	122	2-2	10.081
6	Tues.	10-29-68	New York	Boston	103	97	3-3	18,044
7	Thur.	10-31-68	Phoenix	Phoenix	103	112	3-4	3,029
8	Fri.	11-01-68	Los Angeles	Los Angeles	114	101	4-4	9,764
9	Sat.	11-02-68	Seattle	Seattle	95	101	4-5	4.330
10 11	Sun. Tues.	11-03-68	San Diego	San Diego	107 109	121 112	4-6 4-7	8,764 5,749
12	Wed.	11-05-68 11-06-68	Chicago Cincinnati	Los Angeles (OT) Cincinnati	122	133	4-7 4-8	2,328
13	Thur.	11-07-68	Chicago	Seattle	120	105	5-8	891
14	Sat.	11-09-68	Chicago	Cincinnati	104	110	5-9	6,312
15	Tues.	11-12-68	Chicago	San Diego	115	108	6-9	1,652
16	Sat.	11-16-68	New York	New York	97	119	6-10	8,672
17 18	Tues. Thur.	11-19-68 11-21-68	Chicago Chicago	San Francisco Milwaukee	109 120	121 111	6-11 7-11	1,640 1,673
19	Fri.	11-22-68	Boston	New York	107	114	7-12	8,224
20	Sat.	11-23-68	Chicago	Atlanta	96	114	7-13	4,169
21	Sun.	11-24-68	Los Angeles	Los Angeles	100	103	7-14	7,445
22	Tues.	11-26-68	Seattle	Seattle	98	99	7-15	2,895
23	Wed.	11-27-68	San Francisco	San Francisco	119	106	8-15	3,217
24 25	Fri. Sat.	11-29-68 11-30-68	San Diego Chicago	San Diego Phoenix	110 100	89 96	9-15 10-15	5,763 3,246
26	Sun.	12-01-68	Baltimore	Baltimore	100	110	10-16	3.319
27	Tues.	12-03-68	Chicago	San Diego	103	108	10-17	1,157
28	Thur.	12-05-68	Chicago	Philadelphia	92	109	10-18	1,412
29	Sat.	12-07-68	Chicago	Los Angeles	90	81	11-18	5,237
30	Tues.	12-10-68 12-13-68	Chicago	Detroit New York	100 83	83 94	12-18 12-19	1,357 2.347
31 32	Fri. Tues.	12-13-68	Chicago Chicago	New York Atlanta	83	94 87	12-19	2,347 1.105
33	Thur.	12-19-68	Chicago	Milwaukee	113	111	13-20	1,006
34	Fri.	12-20-68	Milwaukee	Baltimore	102	125	13-21	5,303
35	Sat.	12-21-68	Chicago	Boston	94	102	13-22	3,323
36	Wed.	12-25-68	Cincinnati	Cincinnati	98	103	13-23	4,502
37 38	Thur.	12-26-68 12-28-68	Chicago	Cincinnati	104 93	96 86	14-23	2,617
39	Sat. Sun.	12-29-68	Chicago Milwaukee	Los Angeles Milwaukee	102	97	15-23 16-23	3,842 5,779
40	Mon.	12-30-68	Chicago	San Francisco	103	97	17-23	1,425
41	Thur.	01-02-69	Chicago	Atlanta	88	106	17-24	2,675
42	Sat.	01-04-69	Chicago	Phoenix	103	92	18-24	3,107
43	Mon.	01-06-69	Omaha, Neb.	Cincinnati	104	106	18-25	8,295
44 4E	Tues.	01-07-69	Chicago	New York Seattle	102 119	101 86	19-25 20-25	1,815
45 46	Sat. Thur.	01-11-69 01-16-69	Chicago Chicago	San Francisco	99	112	20-25	3,870 2,527
47	Sat.	01-18-69	Chicago	San Diego (OT)	107	102	21-26	5,275
48	Sun.	01-19-69	Detroit	Detroit	111	120	21-27	3,391
49	Tues.	01-21-69	Chicago	Baltimore	93	116	21-28	3,214
50	Wed.	01-22-69	Chicago	Boston	95	94	22-28	4,115
51	Fri.	01-24-69	Phoenix Con Diago	Phoenix Con Diago	106	117 111	22-29 22-30	6,275
52 53	Sun. Tues.	01-26-69 01-28-69	San Diego Los Angeles	San Diego Los Angeles	95 118	125	22-30	4,669 10,127
54	Thur.	01-30-69	San Francisco	San Francisco	111	101	23-31	4.921
55	Fri.	01-31-69	Chicago	Detroit	102	103	23-32	9,199
56	Sun.	02-02-69	Philadelphia	Philadelphia	104	112	23-33	10,966
57	Mon.	02-03-69	Baltimore	Baltimore	122	132	23-34	4,052
58 59	Tues. Wed.	02-04-69 02-05-69	Chicago Detroit	Milwaukee Detroit	98 120	107 108	23-35 24-35	1,971 2,240
60	rveu. Fri.	02-03-03	Chicago	New York	98	105	24-35	5,120
61	Sat.	02-08-69	Atlanta	Atlanta	97	106	24-37	4.065
62	Tues.	02-11-69	Chicago	Baltimore	116	124	24-38	4,220
63	Thur.	02-13-69	Chicago	Detroit	120	101	25-38	2,652
64	Sat.	02-15-69	Chicago	Cincinnati	101	111	25-39	7,117
65 66	Tues. Fri.	02-18-69 02-21-69	Seattle Phnenix	Seattle Phoenix	113 133	114 121	25-40 26-40	5,002 4,939
67	Mon.	02-24-69	San Francisco	San Francisco	119	108	27-40	1,942
68	Tues.	02-25-69	San Francisco	San Francisco	99	101	27-41	2,342
69	Wed.	02-26-69	Seattle	Seattle	124	122	28-41	4,138
70	Sun.	03-02-69	Boston	Boston	92	99	28-42	10,045
71 79	Tues.	03-04-69	Chicago Milwaukoo	Philadelphia Milwoukoo	114	113	29-42	3,150
72 73	Wed. Thur.	03-05-69 03-06-69	Milwaukee Carbondale, III.	Milwaukee Phoenix (OT)	124 125	108 117	30-42 31-42	3,766 3,125
73 74	Fri.	03-05-69	Carbonuale, III. Philadelphia	Philadelphia	125 113	131	31-42 31-43	3,125 15,244
75	Tues.	03-11-69	Chicago	Atlanta	102	90	32-43	11,250
76	Wed.	03-12-69	Atlanta	Atlanta	90	109	32-44	5,203
77	Thur.	03-13-69	Chicago	Philadelphia	106	113	32-45	3,635
78 70	Sat.	03-15-69	Chicago	Seattle	101 92	83	33-45	5,254
79 80	Tues. Wed.	03-18-69 03-19-69	Chicago Boston	Los Angeles Boston	92 92	93 104	33-46 33-47	7,921 7,578
81	rri.	03-21-69	Chicago	Baltimore	103	115	33-48	4,248
82	Sun.	03-23-69	Detroit	Detroit	114	158	33-49	4,601



LEFT TO RIGHT: (front row): Clem Haskins, Lov Petersen, Erwin Mueller, Flynn Robinson, Barry Clemens, Jerry Sloan, (back row): Head Coach Dick Motta, Trainer Jerry McCann, Jim Washington, Bob Boozer, Dave Newmark, Tom Boerwinkle, lim Barnes, Owner Dick Klein.

DRAFT: First round, Tom Boerwinkle (Tennessee); second round, Lov Petersen (Oregon State) and Ron Dunlag (Illinois).

RECORD: 33-49 (FIFTH PLACE)

REGULAR SEASON: Opening day lineup: forwards Bob Boozer and Jim Washington, center Tom Boerwinkle. guards Flynn Robinson and Jerry Sloan ... smallest home crowd (891) in team history watched Bulls play Seattle (11/07/68) ... set team record with 130 field goal attempts against San Francisco (11/19/68) ... traded Robinson to Milwaukee for Bob Love and Bobby Weiss (11/23/68) ... combined with San Diego to set Stadium record (150) for rebounds (01/18/69) ... Sloan named to West All-Star Team ... Sloan's career-high 43 points led Bulls over Milwaukee (03/05/69).

PLAYOFFS: Failed to qualify ... named Pat Williams General Manager.

HONORS: Sloan selected to NBA All-Defensive Team ... Boozer led Bulls in scoring (21.7) ... Boerwinkle led Bulls in rebounding (11.1).

1969/70 CHICAGO BULLS

GAME	DAY	DATE	PLACE	TEAM	BULLS	OPP.	W-L	ATTEN.
1	Wed.	10-15-69	Baltimore	Baltimore	93	98	0-1	6,581
2	Fri. Sat.	10-17-69 10-18-69	Chicago Chicago	New York Seattle (OT)	87 131	116 126	0-2 1-2	8,909 7,430
4	oai. Fri.	10-24-69	Phoenix	Phoenix (OT)	116	115	2-2	4,576
5	Sun.	10-26-69	Los Angeles	Los Angeles	125	129	2-3	11,651
6	Tues.	10-28-69	Seattle	Seattle	116	114	2-3	3,620
7	Wed.	10-29-69	San Francisco	San Francisco	101	87	4-3	4,406
8 9	Fri. Tues.	10-31-69 11-04-69	Boston Baltimore	Baltimore Philadelphia	118 109	109 113	5-3 5-4	7,396 5,091
10	Thur.	11-06-69	Chicago	Atlanta (OT)	137	142	5-5	9.087
			ontinued on Feb. 8, 1970.					
11	Sat.	11-08-69	Chicago Automo Ale	Boston	103	87	6-5	13,590
12 13	Mon. Tues.	11-10-69 11-11-69	Auburn, Ala. Chicago	Atlanta Seattle	132 106	133 100	6-6 7-6	5,163 8.149
14	Thur.	11-13-69	New York	New York	99	114	7-7	18,837
15	Fri.	11-14-69	Milwaukee	Milwaukee	100	122	7-8	9,072
16	Sat.	11-15-69	Chicago	San Francisco	124	105	8-8 9-8	7,068
17 18	Tues. Wed.	11-18-69 11-19-69	Chicago Boston	Philadelphia Roston	127 106	119 122	9-8	8,129 7,553
19	Fri.	11-21-69	Cincinnati	Cincinnati	119	133	9-10	3,450
20	Sat.	11-22-69	Chicago	Milwaukee	125	106	10-10	12,269
21	Tues.	11-25-69	Kansas City	Detroit	103	104	10-11	4,966
22 23	Wed. Fri.	11-26-69 11-28-69	Detroit Chicago	Detroit San Diego	129 126	109 119	11-11 12-11	2,714 16,282
24	Sun.	11-30-69	Los Angeles	Los Angeles (OT)	116	114	13-11	13,519
25	Tues.	12-02-69	Salt Lake City	Phoenix	110	121	13-12	3,220
26 27	Wed.	12-03-69	San Diego	San Diego	131 113	146 114	13-13	4,273
28	Fri. Sat.	12-05-69 12-06-69	Phoenix Chicago	Phoenix Roston (OT)	116	114	13-14 14-14	6,021 10.103
29	Mon.	12-08-69	Kansas City	Baltimore	122	125	14-15	4,211
30	Tues.	12-09-69	Chicago	Phoenix	109	102	15-15	10,833
31 32	Thur. Fri.	12-11-69 12-12-69	Kansas City Chicago	San Francisco Baltimore	110 108	104 123	16-15 16-16	3,382 8.952
33	Sun.	12-14-69	Philadelphia	Philadelphia	121	126	16-17	4,577
34	Tues.	12-16-69	Chicago	San Diego	101	110	16-18	10,299
35	Thur.	12-18-69	Kansas City	Atlanta	114	112	17-18	2,857
36 37	Fri. Sun.	12-19-69 12-21-69	Chicago Atlanta	New York Atlanta	99 111	108 118	17-19 17-20	14,072 6,025
38	Tues.	12-23-69	Boston	Boston	112	117	17-21	5,585
39	Tues.	12-30-69	New York	New York	96	116	17-22	19,500
40 41	Wed. Thur.	12-31-69 01-01-70	Philadelphia Seattle	Philadelphia Seattle	109 114	129 111	17-23 18-23	9,014 5,149
42	Sat.	01-03-70	San Francisco	San Francisco	102	116	18-24	3,841
43	Sun.	01-04-70	San Diego	San Diego	121	140	18-25	4,461
44	Tues.	01-06-70	Kansas City	Los Angeles	105	100	19-25	5,030
45 46	Thur. Sat.	01-08-70 01-10-70	Chicago Chicago	Phoenix Los Angeles (OT)	152 116	123 112	20-25 21-25	5,086 10,829
47	Mon.	01-12-70	Chicago	Philadelphia Philadelphia	117	113	22-25	6,404
48	Thur.	01-15-70	Chicago	Cincinnati	130	120	23-25	7,512
49 50	Fri. Sat.	01-16-70 01-17-70	Kansas City	Seattle Milwaukee (OT)	103 132	119 130	23-26 24-26	3,713 10,746
50 51	Sun.	01-18-70	Milwaukee Atlanta	Atlanta	107	125	24-20	5,062
52	Fri.	01-23-70	Chicago	New York	117	120	24-28	14,505
53	Sat.	01-24-70	Detroit	Detroit	122	128	24-29	2,680
54 55	Sun. Mon.	01-25-70 01-26-70	Chicago Kansas City	Detroit Cincinnati	120 115	111 116	25-29 25-30	7,063 6,125
56	Wed.	01-28-70	Baltimore	Baltimore	115	123	25-31	4,340
57	Fri.	01-30-70	Chicago	Milwaukee	105	121	25-32	12,111
58 59	Sat. Sun.	01-31-70 02-01-70	New York Chicago	New York Cincinnati	104 115	123 108	25-33 26-33	19,500 11,107
60	Tues.	02-03-70	Baltimore	Boston	85	93	26-34	4,418
61	Thur.	02-05-70	Chicago	San Francisco	105	127	26-35	9,213
62	Fri.	02-06-70	Atlanta	Atlanta	93	104	26-36	6,733
63 64	Sun. Thur.	02-08-70 02-12-70	Chicago Chicago	Atlanta Phoenix	117 122	107 121	27-36 28-36	9,569 11.190
65	Sat.	02-14-70	Chicago	Los Angeles	116	113	29-36	11,449
66	Sun.	02-15-70	Detroit	Detroit	119	126	29-37	3,616
67	Fri.	02-20-70	Chicago	Philadelphia Cippinnoti	126	119	30-37	12,102
68 69	Sat. Mon.	02-21-70 02-23-70	Cincinnati Kansas City	Cincinnati San Diego	119 127	127 125	30-38 31-38	9,551 3,857
70	Wed.	02-25-70	San Francisco	San Francisco	112	104	32-38 32-39	2,160
71	Fri.	02-27-70	Los Angeles	Los Angeles	101	111	32-39	15,374
72 73	Sat. Sun.	02-28-70 03-01-70	Seattle San Diego	Seattle San Diego	104 122	140 135	32-40 32-41	13,096 4,172
74	Tues.	03-01-70	Phoenix	Phoenix	123	111	33-41	9,699
75	Tues.	03-10-70	Chicago	San Diego	111	106	34-41	9,212
76	Fri.	03-13-70	Chicago	Boston	134	113	35-41	10,748
77 78	Sat. Sun.	03-14-70 03-15-70	Chicago Madison, Wis.	Detroit Milwaukee	111 130	96 107	36-41 37-41	4,106 9,272
76 79	Mon.	03-16-70	Omaha. Neb.	Cincinnati (OT)	142	140	38-41	3,652
80	Tues.	03-17-70	Chicago	Seattle	102	109	38-42	9,098
81 82	Fri. Sun.	03-20-70 03-22-70	Chicago Chicago	Baltimore Milwaukee	131 129	138 115	38-43 39-43	13,747 11,445
UL	oull.	UU-LL-/U	villoayU	wwwauktt	120	IIU	JJ-4J	11,440



LEFT TO RIGHT: (front row): Bob Kauffman, Shaler Halimon, Loy Petersen, Clem Haskins, Jerry Sloan, Bob Weiss. (back row): Trainer Jerry McCann, Bob Love, Walt Wesley, Tom Boerwinkle, Chet Walker, Ed Manning, Head Coach Dick Motta, General Manager Pat Williams.

DRAFT: First round, Larry Cannon (La Salle); second round, Simmie Hill (West Texas State), Ken Spain (Houston) and John Baum (Temple).

DRAFT: 39-43 (THIRD PLACE)

REGULAR SEASON: Traded Jim Washington and future considerations to Philadelphia for Shaler Halimon and Chet Walker (09/02/69) ... traded Dave Newmark and Norm Van Lier to Cincinnati for Walt Wesley and draft choice (10/12/69) ... opening day lineup: forwards Bob Kauffman and Chet Walker, center Tom Boerwinkle, guards Clem Haskins and Jerry Sloan ... Boerwinkle set team record for rebounds (37) and Bulls established their high for points in 152-123 win over Phoenix (01/08/70) ... Walker named to NBA West All-Star Team ... Haskins hit team-record 11 straight field goals in 127-119 loss to Detroit (02/15/70) ... reached 10,000 mark in average attendance for first time in team history.

PLAYOFFS: Haskins' team-record 13 assists lifted Bulls over Atlanta 131-120 (04/03/70) ... eliminated 1-4 by Atlanta.

HONORS: Sloan selected to NBA All-Defensive Team ... Chet Walker led Bulls in scoring (21.5) ... Boerwinkle led Bulls in rebounding (12.5).

1970/71 CHICAGO BULLS

GAME	DAY	DATE	PLACE	TEAM	BULLS	OPP.	W-L	ATTEN.
1	Tues.	10-13-70	Chicago	San Diego	111	96	1-0	7.304
2	Wed.	10-14-70	Philadelphia	Philadelphia	107	110	1-1	7,035
3	Fri.	10-16-70	Chicago	Los Angeles	102	106	1-2	10,766
4	Sat.	10-17-70	New York	New York	99	96	2-2	17,147
5	Sun.	10-25-70	Portland	Portland	131	116	3-2	3,352
6	Wed.	10-28-70	Phoenix	Phoenix	118	105	4-2	6,343
7	Fri.	10-30-70	San Francisco	San Francisco	101	98	5-2	2,281
8 9	Sat. Tues.	10-31-70 11-03-70	Seattle Chicago	Seattle Seattle	119 113	122 101	5-3 6-3	5,727 8,244
9 10	Fri.	11-06-70	Chicago	Phoenix	102	105	6-4	6,244 8.107
11	Sat.	11-07-70	Chicago	Detroit	125	99	7-4	10.011
12	Tues.	11-10-70	Chicago	Los Angeles	118	96	8-4	9,198
13	Fri.	11-13-70	Chicago	New York	98	106	8-5	10,269
14	Sat.	11-14-70	Atlanta	Atlanta	120	116	9-5	4,561
15	Tues.	11-17-70	Chicago	San Francisco	105	.111	9-6	12,080
16	Wed.	11-18-70	Cincinnati	Cincinnati	128	107	10-6	6,128
17 18	Sat. Tues.	11-21-70 11-24-70	Chicago Chicago	Boston Milwaukee	110 108	107 117	11-6 11-7	9,178 11.331
19	Fri.	11-27-70	Chicago	Buffalo	121	104	12-7	9,338
20	Sat.	11-28-70	Baltimore	Baltimore	91	99	12-8	5,359
21	Tues.	12-01-70	Chicago	Philadelphia	107	91	13-8	9,290
22	Thur.	12-03-70	Milwaukee	Milwaukee	100	107	13-9	9,759
23	Fri.	12-04-70	Detroit	Detroit	103	107	13-10	5,893
24	Sat.	12-05-70	Chicago	Boston	97	101	13-11	9,047
25	Tues.	12-08-70	Chicago	San Francisco	98	87	14-11	7,986
26	Thur.	12-10-70	Syracuse, N.Y.	Buffalo	138	120	15-11	2,149
27 28	Fri. Sat.	12-11-70 12-12-70	Chicago Chicago	Atlanta San Diego	87 103	86 98	16-11 17-11	7,127 9,010
29	Tues.	12-15-70	Chicago	Baltimore	115	97	18-11	9,581
30	Fri.	12-18-70	Chicago	Cincinnati	137	122	19-11	10,293
31	Sat.	12-19-70	New York	New York	87	98	19-12	18,499
32	Sun.	12-20-70	Cleveland	Cleveland	116	103	20-12	2,466
33	Tues.	12-22-70	Chicago	Cleveland	121	80	21-12	6,850
34	Wed.	12-23-70	Buffalo	Buffalo	104	103	22-12	3,182
35	Fri.	12-25-70	Baltimore	Baltimore	112	128	22-13	4,304
36 37	Sat. Sun.	12-26-70 12-27-70	Chicago Con Diogo	Detroit San Diego	114 110	117 101	22-14 23-14	12,117 7.357
37 38	oun. Tues.	12-29-70	San Diego Los Angeles	Los Angeles	117	126	23-14	14,653
39	Wed.	12-30-70	Seattle	Seattle	109	128	23-16	12,935
40	Sat.	01-02-71	Portland	Portland	136	113	24-16	5,101
41	Tues.	01-05-71	Chicago	San Diego	116	103	25-16	5,714
42	Wed.	01-06-71	Madison, Wis.	Milwaukee	106	119	25-17	6,093
43	Fri.	01-08-71	Chicago	Portland	105	113	25-18	5,116
44	Sun.	01-10-71	Chicago	Buffalo	141	113	26-18	7,019
45	Thur.	01-14-71	Chicago	Philadelphia Philadelphia	108	103	27-18	6,170
46 47	Fri. Sat.	01-15-71 01-16-71	Philadelphia Chicago	Philadelphia Milwaukee	96 90	99 110	27-19 27-20	5,658 14,013
48	Tues.	01-19-71	Chicago	Portland	123	111	28-20	7,511
49	Wed.	01-20-71	Chicago	New York	109	103	29-20	9,088
50	Sat.	01-23-71	San Francisco	San Francisco	87	83	30-20	3,213
51	Sun.	01-24-71	Phoenix	Phoenix	112	113	30-21	5,923
52	Tues.	01-26-71	Los Angeles	Los Angeles	111	136	30-22	10,383
53	Wed.	01-27-71	San Diego	San Diego	111	106	31-22	4,188
54 55	Sun.	01-31-71 02-02-71	Chicago	Cincinnati Seattle	131 118	99 101	32-22 33-22	10,096 8,813
56	Tues. Wed.	02-03-71	Chicago Baltimore	Baltimore	124	102	34-22	3,748
57	Fri.	02-05-71	Chicago	Philadelphia	114	102	35-22	10.918
58	Sat.	02-06-71	New York	New York	109	102	36-22	19,500
59	Sun.	02-07-71	Boston	Boston	96	104	36-23	6,088
60	Tues.	02-09-71	Chicago	Boston	88	90	36-24	10,633
61	Fri.	02-12-71	Chicago	Los Angeles	107	88	37-24	14,050
62	Sat.	02-13-71	Milwaukee	Milwaukee	96	103	37-25	10,746
63 64	Sun. Tues.	02-14-71 02-16-71	Chicago Chicago	Cleveland Atlanta	108 118	83 102	38-25 39-25	10,386 11,122
65	Wed.	02-10-71	Cleveland	Cleveland	109	104	40-25	8,429
66	Fri.	02-19-71	Chicago	Detroit (OT)	115	114	41-25	18.545*
67	Sun.	02-21-71	Detroit	Detroit	125	112	42-25	8,520
68	Sat.	02-27-71	Seattle	Seattle	129	114	43-25	10,801
69	Mon.	03-01-71	Las Cruces, N.M.	Cincinnati	98	94	44-25	9,097
70	Wed.	03-03-71	Phoenix	Phoenix	90	115	44-26	12,371
71	Fri.	03-05-71	San Diego	San Francisco	130	103	45-26	10,138
72 73	Sat.	03-06-71	Dakland Loc Angeloc	San Diego Los Angeles	105 108	99 117	46-26 46-27	10,388
73 74	Sun. Tues.	03-07-71 03-09-71	Los Angeles Chicago	LOS ANGEIES Milwaukee (DT)	108 110	103	46-27 47-27	13,825 16,277
74 75	Fri.	03-12-71	Chicago	Phoenix	116	92	48-27	14,703
76	Sat.	03-13-71	Chicago	Phoenix	111	99	49-27	17,505*
77	Sun.	03-14-71	Boston	Boston	104	117	49-28	5,084
78	Tues.	03-16-71	Chicago	Baltimore	113	99	50-28	8,854
79	Thur.	03-18-71	Chicago	San Francisco	85	91	50-29	10,303
80	Fri.	03-19-71	Atlanta	Atlanta (OT)	111	112	50-30	7,192
81 82	Sat. Sun.	03-20-71 03-21-71	Chicago Detroit	Atlanta Detroit	138 111	121 116	51-30 51-31	10,844 7,610
UL	oull.	UU-21-/1	DELION	DEIIUII	111	110	UI*UI	7,010



LEFT TO RIGHT: (front row): Matt Guokas, Jim King, Jimmy Collins, Jerry Sloan, John Baum, Bob Weiss. (back row): Head Coach Dick Motta, Bob Love, A.W. Holt, Tom Boerwinkle, Jim Fox, Paul Ruffner, Chet Walker, Trainer Bob Biel, General Manager Pat Williams.

DRAFT: First round, Jimmy Collins (New Mexico State); second round, Paul Ruffner (Brigham Young).

RECORD: 51-31 (SECOND PLACE)

REGULAR SEASON: Finished season with 50-plus wins for first time in club's history ... Boerwinkle's 33 rebounds led Bulls over Bucks 110-103, snapping Milwaukee's 20 straight wins (03/09/71) ... Bulls defeated Suns in back-to-back Stadium contests to gain playoff spot ... Love and Walker combined for 54 points in Bulls 116-92 win (03/12/71) ... the following night they combined for 59 points in Bulls 111-99 win ... set team-record 52 assists in 138-121 win over Atlanta (03/20/71).

PLAYOFFS: Weiss' 25 points and club's second-half rally enabled Bulls to tie the Los Angeles series 3-3 with a 113-99 win (04/04/71) ... eliminated 3-4 by L.A. Lakers.

HONORS: Motta named NBA Coach of the Year ... Love named to NBA West All-Star Team ... Love and Sloan also named to All-Defensive Second Team ... Walker led NBA in free throw percentage (.859) ... Love set club record in minutes (3,482) and points (2,043).

1971/72 CHICAGO BULLS

	0445	DAY	DATE	DIAGE	*****	D## 1 0	000		47774
Fig.									
3									
Sun. D2-5-71 Present Present	3	Wed.	10-20-71	Waco, Texas	Houston	125	110	2-1	750
Times									
Fig. 1025-71 Sandleage Golder State 83 85 52 A.125									
Negat									
The content of the									
1									
1. 1. 1. 1. 1. 1. 1. 1.									
March Marc	12	Tues.	11-09-71	Chicago	Los Angeles	109	122		9,082
18									
Fit									
18									
Part 1.7-7.7 New York New									
22 Sat. 12-7-7 Chicago Allana 86 85 15-6 7.077									
22 Wed 2-01-71 Chicaga Chi									
File 2-03-71 Discago New York 22 96 F-6 F-500									
24 Sat. 2-04-71 Chicago Milwaukee 105 108 17-7 7.551									
25									
22									
28									
Page									
Sun. 2-19-71 Chicago Houston 98 108 20-10 6,74									
22 Tues. 22-17 Chicago Defroit 127 92 22-10 8.108				Chicago	Houston				6,714
33 Thus									
Sat. 2-25-71 Portland Portland 109 88 24-10 6.448									
Tues.	34		12-25-71			109	88	24-10	6,446
Thur. 2-30-71 Chicago Portland 117 52 27-10 11.52 388 Tues 0-10-472 Chicago Phoenix 108 112 27-11 80.09 398 Wed. 0-15-72 Philadelphia Philadelphia 139 107 28-11 5.472 40 41 41 54 61 61 61 61 61 61 61 6									
38 Tues									
40									
Sat									
Age									
Tues. Ol-17-72 Chicago New York 116 91 31-12 13.010									
45 Fri. 01-14-72 Milwaukee Milwaukee 77 104 31-14 10,746 46 Sat. 01-15-72 Chicago Portland 120 100 32-14 6,212 47 Fri. 01-27-72 Buffalo	43	Tues.	01-11-72	Chicago		116	91	31-12	13,010
46 Sat. 01-15-72 Chicago Portland 120 100 32-14 5.238 47 Fri. 01-12-172 Buffalo Buffalo 113 93 33-14 5.638 48 Sat. 01-22-72 Chicago Houston 115 108 34-14 11.108 49 Mon. 01-24-72 Chicago Houston 115 108 34-14 11.108 50 Wed. 01-26-72 San Antonio Houston 117 108 36-14 5.746 51 Thur. 01-27-72 Oakland Golden State 110 10 105 35-14 11.496 52 Fri. 01-28-72 Phoenix 116 102 37-15 9.245 53 Sun. 01-30-72 Chicago Detroit 109 99 93-15 7.104 54 Tues. 02-01-72 Chicago Detroit 109 99 93-15 7.104 55 Wed. 02-01-72 Chicago Seattle 103 121 38-16 7.896 55 Wed. 02-02-72 Boston Boston Boston 100 124 38-17 5.081 56 Fri. 02-04-72 Baltimore Baltimore 110 108 39-17 5.081 57 Sat. 02-05-72 Chicago									
47 Fri. 01-21-72 Buffalo Buffalo 113 93 33-14 5,638 48 Sat. 01-22-72 Chicago Houston 115 108 34-14 11,008 49 Mon. 01-24-72 Chicago Golden State 110 105 35-14 11,496 50 Wed. 01-26-72 San Antonio Houston 117 108 36-14 5,746 51 Thu. 01-27-72 Obtain Phoenix Phoenix 116 102 37-15 9,245 53 Sun. 01-30-72 Chicago Detroit 109 99 38-15 7,104 54 Tues. 20-01-72 Boston Boston 100 124 38-17 5,081 55 Wed. 02-02-72 Boston Boston 100 108 39-17 6,648 57 Sat. 02-05-72 Chicago Buffalo 130 96 40-17 15,899									
Mon. Ol-24-72 Chicago Golden State 110 105 35-14 1,456	47	Fri.	01-21-72			113	93	33-14	5,638
Fig.									
51 Thur. 01-27-72 Oakland Golden State 107 108 36-15 6.531 52 Fri. 01-28-72 Phoenix Phoenix 116 102 37-15 9.245 53 Sun. 01-30-72 Chicago Detroit 109 99 36-15 7.104 54 Tues. 02-01-72 Chicago Seattle 103 121 38-16 7.886 55 Wed. 02-01-72 Chicago Seattle 103 121 38-16 7.886 55 Wed. 02-02-72 Boston Boston 100 124 38-17 5.081 56 Fri. 02-04-72 Baltimore Baltimore 110 108 39-17 5.081 56 Sat. 02-05-72 Chicago Chicag									
53 Sun. 01-30-72 Chicago Defroit 108 99 38-15 7,104 54 Tues. 02-01-72 Chicago Seattle 103 121 38-16 7,886 55 Wed. 02-02-72 Boston Boston 100 102 38-17 5,081 56 Fri. 02-04-72 Baltimore 110 108 39-17 6,648 57 Sat. 02-05-72 Chicago Buffalo 130 96 40-17 5,899 58 Sun. 02-08-72 Chicago Cincinnati 119 94 41-17 15,309 59 Tues. 02-08-72 Chicago Alfanta 102 91 42-17 8,618 60 Fri. Cel-17-72 Alfanta 110 99 42-17 8,618 61 Sat. 02-17-72 Alfanta Alfanta 117 106 44-17 6,318 62 Sun. 02-1									
54 Tues. 02-01-72 Chicago Seattle 103 121 38-16 7,886 55 Wed. 02-02-72 Boston Boston 100 124 38-17 5,081 56 Fri. 02-04-72 Baltimore Baltimore 110 108 39-17 6,648 57 Sat. 02-05-72 Chicago Cincinnati 119 94 41-17 15,130 58 Sun. 02-08-72 Chicago Cincinnati 119 94 41-17 15,130 59 Tues. 02-08-72 Chicago Cincinnati 119 94 41-17 15,130 60 Fri. 02-18-72 Chicago Cincago Alfanta 1102 91 43-77 11,116 61 Sat. 02-12-72 Alfanta Alfanta 1102 91 44-18 15,048 62 Sun. 02-13-72 Chicago Golden State 88 107 44-18									
55 Wed. 02-02-72 Boston Boston 100 124 38-17 5.081 56 Frl. 02-04-72 Balimore Balimore 110 108 39-17 6,648 57 Sat. 02-05-72 Chicago Buffalo 130 96 40-17 5,889 58 Sun. 02-06-72 Chicago Clicago Cleveland 114 90 42-17 8,618 60 Frl. 02-18-72 Chicago Alfanta 102 91 43-17 11,116 61 Sat. 02-18-72 Alfanta 117 106 44-17 6,318 62 Sun. 02-18-72 Chicago Glden State 88 107 44-18 11,895 63 Thur. 02-18-72 Chicago New York (0T) 98 102 44-19 11,895 64 Frl. 02-18-72 Chicago Miwaukee 104 97 45-19 11,895 <tr< td=""><td></td><td></td><td></td><td></td><td></td><td></td><td></td><td></td><td></td></tr<>									
56 Fri. 02-04-72 Baltimore Baltimore III 108 39-17 6,648 57 Sat. 02-05-72 Chicago Buffalo 130 96 40-17 5,989 58 Sun. 02-08-72 Chicago Cincinnati 119 94 41-17 15,330 59 Tues. 02-08-72 Chicago Alfanta 102 91 43-17 110-16 60 Fri. 02-17-72 Chicago Alfanta 102 91 43-17 110-6 61 Sat. 02-13-72 Chicago Malfanta 117 106 44-18 15,048 63 Thur. 02-13-72 Chicago New York (UT) 99 102 44-18 15,048 64 Fri. 02-18-72 Detroit Detroit 122 97 45-19 5,195 65 Sat. 02-18-72 Chicago Milwaukee 104 97 46-19 13,30°									
58 Sun. 02-06-72 Chicago Cincinnati 119 94 41-17 15.130 59 Tues. 02-08-72 Chicago Cleveland 114 90 42-17 8,618 60 Fri. 02-11-72 Chicago Alfanta 1102 91 43-17 11,116 61 Sat. 02-12-72 Alfanta Alfanta 117 106 44-17 6,318 62 Sun. 02-13-72 Chicago Golden State 88 107 44-18 15,048 63 Thur. 02-13-72 Chicago New York (017) 99 102 44-18 11,895 64 Fri. 02-18-72 Detroit 122 97 45-19 5,195 65 Sat. 02-19-72 Milwaukee 104 97 46-19 13,300 66 Sun. 02-20-72 Milwaukee Milwaukee 100 103 46-20 10,746 67 Tue	56								
Second									
60 Fri. 02-11-72 Chicago Atlanta 102 91 43-17 11,116 61 Sat. 02-12-72 Atlanta Atlanta 117 106 44-17 6,318 62 Sun. 02-13-72 Chicago Bodien State 88 107 44-18 15,048 63 Thur. 02-19-72 Chicago New York (01) 99 102 44-19 11,895 64 Fri. 02-18-72 Detroit Detroit 122 97 45-19 1,185 65 Sat. 02-19-72 Chicago Milwaukee 104 97 46-19 13,30° 66 Sun. 02-20-72 Milwaukee Milwaukee 100 103 46-20 10,746 67 Tues. 02-22-72 Chicago Phoenix 115 107 48-20 9,720 68 Fri. 02-25-72 Chicago Phoenix 115 107 106 49-20									
62 Sun. 02-13-72 Chicago Golden State 88 107 44-18 15.048 63 Thur. 02-13-72 Chicago New York (0T) 99 102 44-18 11.895 64 Fri. 02-18-72 Detroit Detroit 122 97 45-19 15.195 65 Sat. 02-19-72 Chicago Milwaukee 104 97 46-19 18.300* 67 Tues. 02-22-72 Milwaukee Milwaukee 100 103 46-20 10,746 67 Tues. 02-25-72 Chicago Philadelphia 119 88 47-20 10.186 68 Fri. 02-25-72 Chicago Phoenix 115 107 49-20 9,720 69 Sat. 02-25-72 Chicago Phoenix 115 107 49-20 9,20 70 Sun. 02-29-72 Darkland Golden State 107 106 49-20 9,20 <td>60</td> <td></td> <td>02-11-72</td> <td>Chicago</td> <td></td> <td></td> <td></td> <td></td> <td>11,116</td>	60		02-11-72	Chicago					11,116
63 Thur. 02-17-72 Chicago New York (0T) 98 102 44-18 11,895 64 Fri. 02-18-72 Detroit Detroit 122 97 45-18 5,195 65 Sat. 02-18-72 Chicago Milwaukee 100 103 46-20 10,746 66 Sun. 02-20-72 Milwaukee Milwaukee 100 103 46-20 10,746 67 Tues. 02-22-72 Chicago Philadelphia 119 88 47-20 10,186 68 Fri. 02-25-72 Chicago Phuenix 115 107 48-20 9,720 69 Sat. 02-26-72 Dakkand Golden State 107 106 49-20 8,207 70 Sun. 02-29-72 Dorland Porland 118 123 49-21 17,505* 71 Tues. 02-29-72 Porland Porland 116 92 50-21 5,076									
64 Fri. 02-18-72 Detroif Detroif 122 97 45-19 5.195 65 Sat. 02-18-72 Chicago Milwaukee 104 97 46-19 10,30° 66 Sun. 02-29-72 Chicago Philadelphia 119 88 47-20 10,186 67 Tues. 02-22-72 Chicago Philadelphia 119 88 47-20 10,186 68 Fri. 02-25-72 Chicago Phoenix 115 107 48-20 9,720 69 Sat. 02-26-72 Dakland Golden State 107 106 48-20 9,720 70 Sun. 02-27-72 Los Angeles Los Angeles (IT) 118 123 49-21 17,505* 71 Tues. 02-29-72 Portland Portland 116 92 50-21 5,076* 72 Fri. 03-09-372 Seattle Seattle 108 91 50-22 4,505									
66 Sun. 02-20-72 Milwaukee Milwaukee 100 103 48-20 10,746 67 Tues. 02-22-72 Chicago Philadelphia 119 88 47-20 10,186 68 Fri. 02-25-72 Chicago Phoenix 115 107 104-20 9,270 69 Sat. 02-26-72 Oakland Golden State 107 106 49-20 8,207 70 Sun. 02-29-72 Los Angeles Los Angeles (IT) 118 123 49-21 75,055* 71 Tues. 02-29-72 Portland Portland 116 92 50-21 5,076 72 Fri. 03-93-72 Seattle Seattle 103 112 50-22 13,006 73 Sun. 03-04-72 Atlanta Atlanta 98 96 52-22 5,786 75 Fri. 03-10-72 Atlanta Atlanta 98 96 52-22 5,786 <td>64</td> <td>Fri.</td> <td></td> <td></td> <td></td> <td>122</td> <td>97</td> <td>45-19</td> <td>5,195</td>	64	Fri.				122	97	45-19	5,195
67 Tues. 02 22-72 Chicago Philadelphia 119 88 47-20 10,186 68 Frl. 02 25-72 Chicago Phoenix 115 107 49-20 9,720 69 Sat. 02 25-72 Oakland Golden State 107 106 49-20 9,207 70 Sun. 02 29-72 Los Angeles Los Angeles (0T) 118 123 49-21 17,505* 71 Tues. 02 29-72 Portland Portland 116 92 50-21 5,076 72 Frl. 69-03-72 Seattle Seattle 103 112 50-22 13,006 73 Sun. 03-18-72 Houston Houston 128 97 51-22 4,525 74 Wed. 03-08-72 Alfanta Alfanta 98 96 52-22 5,796 75 Frl. 03-10-72 Cincinnati Cincinnati 100 104 52-23 4,847 <td></td> <td></td> <td></td> <td></td> <td></td> <td></td> <td></td> <td></td> <td></td>									
68 Fri. 02-25-72 Chicago Phoenix 115 107 48-20 9.720 69 Sat. 02-28-72 Oakkand Golden State 107 106 49-20 8.207 70 Sun. 02-27-72 Los Angeles Los Angeles 101 118 123 49-21 17.505* 71 Tues. 02-29-72 Portland Portland 118 92 50-21 5.006 72 Fri. 03-03-72 Seattle Seattle 103 112 50-22 13.006 73 Sun. 03-09-72 Houston 128 97 51-22 4.525 74 Wed. 03-09-72 Atlanta 98 96 52-22 5.786 75 Fri. 03-10-72 Clincinnati Clincinnati 100 104 52-23 8.487 76 Tues. 03-14-72 Chicago Seattle 111 115 52-24 11,910 77									
Sat.			02-25-72						
71 Tues. 02-29-72 Portland Portland III6 92 50-21 5,006 72 Fri. 03-03-72 Seattle Seattle 103 112 50-22 13,006 73 Sun. 03-09-72 Houston Houston 128 97 51-22 4,525 74 Wed. 03-09-72 Atlanta 98 96 52-22 5,786 75 Fri. 03-10-72 Clincinnati 100 104 52-23 8,487 76 Tues. 03-14-72 Chicago Seattle 111 115 52-24 11,910 77 Fri. 03-17-72 Chicago Seattle 111 115 52-24 6,316 78 Sat. 03-18-72 Cleveland Cleveland 109 9 9 4-24 5,561 79 Sun. 03-19-72 Detroit Detroit 115 107 55-24 5,015 80 T	69	Sat.	02-26-72	Oakland	Golden State	107	106	49-20	8,207
72 Fri. 03-03-72 Seattle Seattle 103 112 50-22 13,006 73 Sun. 03-05-72 Houston 128 97 51-22 4,525 74 Wed. 03-08-72 Atlanta Atlanta 98 96 52-22 5,796 75 Fri. 03-10-72 Cincinnati 100 104 52-23 8,487 76 Tues. 03-14-72 Chicago Seattle 111 115 52-24 11,910 77 Fri. 03-17-72 Chicago Buffalo 126 103 53-24 6,316 78 Sat. 03-18-72 Cleveland Cleveland 109 91 54-24 5,561 79 Sun. 03-19-72 Detroit Detroit 115 107 55-24 5,015 80 Tues. 03-21-72 Chicago Los Angeles 104 109 55-25 17,729 81 Fri.			02-27-72	Los Angeles				49-21	
73 Sun. 03-05-72 Houston 128 97 51-22 4,525 74 Wed. 03-08-72 Atlanta Atlanta 98 96 52-22 5,796 75 Fri. 03-10-72 Cincinnati Cincinnati 100 104 52-23 8,487 76 Tues. 03-14-72 Chicago Seattle 111 115 52-24 1,910 77 Fri. 03-17-72 Chicago Buffalo 126 103 53-24 6,316 78 Sat. 03-18-72 Cleveland Cleveland 109 91 54-24 5,561 79 Sun. 03-18-72 Detroit Detroit 115 107 55-24 5,015 80 Tues. 03-21-72 Chicago Los Angeles 104 109 55-25 17,729 81 Fri. 03-24-72 Philadelphia Philadelphia 116 99 56-25 15,304			03-03-72					50-21	
75 Fri. 03-10-72 Cincinnati Cincinnati 100 104 52-23 8,487 76 Tues. 03-14-72 Chicago Seattle 111 115 52-24 11,910 77 Fri. 03-17-72 Chicago Buffalo 126 103 53-24 6,316 78 Sat. 03-18-72 Cleveland 109 91 54-24 5,561 79 Sun. 03-18-72 Detroit Detroit 115 107 55-24 5,015 80 Tues. 03-21-72 Chicago Los Angeles 104 109 55-25 17,729 81 Fri. 03-24-72 Philadelphia Philadelphia 116 99 56-25 15,304	73	Sun.	03-05-72	Houston	Houston	128	97	51-22	4,525
76 Tues. 03-14-72 Chicago Seattle 111 115 52-24 1,910 77 Frl. 03-17-72 Chicago Buffalo 126 103 53-24 6,316 78 Sat. 03-18-72 Cleveland Cleveland 109 91 54-24 5,561 79 Sun. 03-19-72 Detroit Detroit 115 107 55-24 5,015 80 Tues. 03-21-72 Chicago Los Angeles 104 109 55-25 17,729 81 Fri. 03-24-72 Philatelphia Philatelphia 116 99 56-25 15,304	74			Atlanta		98		52-22	
77 Fri. 03-17-72 Chicago Buffalo 126 103 53-24 6,316 78 Sat. 03-18-72 Cleveland Cleveland 109 91 54-24 5,561 79 Sun. 03-19-72 Detroit Detroit 115 107 55-24 5,015 80 Tues. 03-21-72 Chicago Los Angeles 104 109 55-25 17,729 81 Fri. 03-24-72 Philadelphia Philadelphia 116 99 56-25 15,304	/b 76							52-23 52-24	
78 Sat. 03-18-72 Cleveland Cleveland 10.9 91 54-24 5.561 79 Sun. 03-19-72 Detroit Detroit 11.5 10.7 55-24 5.015 80 Tues. 03-21-72 Chicago Los Angeles 10.4 10.9 55-25 17,729 81 Frl. 03-24-72 Philadeiphia Philadeiphia 11.6 99 56-25 15,304	77	Fri.	03-17-72	Chicago	Buffalo	126	103	53-24	6,316
80 Tues. 03-21-72 Chicago Los Angeles 104 109 55-25 17,729 81 Fri. 03-24-72 Philadelphia Philadelphia 116 99 56-25 15,304	78	Sat.	03-18-72	Cleveland	Cleveland	109	91	54-24	5,561
81 Fri. 03-24-72 Philadelphia Philadelphia 116 99 56-25 15,304								55-24 55-25	



LEFT TO RIGHT: (front row): Jim King, Jackie Dinkins, Jerry Sloan, Trainer Bob Biel, Chet Walker, Bob Weiss, Howard Porter. (back row): Head Coach Dick Motta, Norm Van Lier, Bob Love, Tom Boerwinkle, Clifford Ray, Kennedy McIntosh, Assistant Goach Phil Johnson.

DRAFT: First round, Kennedy McIntosh (Eastern Michigan); second round, Willie Sojourner (Weber State) and Howard Porter (Villanova).

RECORD: 57-25 (SECOND PLACE)

REGULAR SEASON: Finished with a franchise-record 57 wins ... second consecutive (and only two) 50-plus win season ... Walker scored team-record 56 points in Bulls 119-94 win over Cincinnati (02/06/72) ... Boerwinkle suffered knee injury last week of regular season.

PLAYOFFS: Made playoffs for third consecutive season ... eliminated 0-4 by L.A. Lakers.

HONORS: Clifford Ray named to NBA All-Rookie Team ... Love named to NBA West All-Star Team, All-NBA Second Team and All-Defensive Second Team ... Sloan named All-Defensive First-Team ... Love led team in scoring (25.8) ... Boerwinkle led team in rebounding (11.2).

1972/73 CHICAGO BULLS

			21.505					
GAME 1	DAY	DATE 10-10-72	PLACE	TEAM Dhiladalphia	BULLS	<i>OPP.</i> 89	W-L 1-0	atten. 7.877
2	Tues. Fri.	10-13-72	Chicago Detroit	Philadelphia Detroit	95 91	100	1-0	4.001
3	Sat.	10-14-72	Chicago	Boston	88	96	1-2	8,143
4	Sat.	10-21-72	Houston	Houston	130	97	2-2	3,464
5 6	Sun. Tues.	10-22-72 10-24-72	Los Angeles Phoenix	Los Angeles Phoenix	99 107	104 106	2-3 3-3	15,328 9,039
7	Thur.	10-26-72	Oakland	Golden State	94	93	4-3	5,361
8	Fri.	10-27-72	Portland	Portland	118	95	5-3	6,020
9 10	Sun. Tues.	10-29-72 10-31-72	Seattle Chicago	Seattle KC-Omaha	95 104	94 95	6-3 7-3	8,022 6,844
11	Fri.	11-03-72	Chicago	Phoenix	115	100	8-3	11,089
12	Sat.	11-04-72	Buffalo	Buffalo	99	101	8-4	7,869
13 14	Sat. Tues.	11-11-72 11-14-72	Baltimore Chicaon	Baltimore Seattle	111 97	106 80	9-4 10-4	4,008 7,894
15	Fri.	11-17-72	Detroit	Detroit	96	109	10-4	4,408
16	Sat.	11-18-72	Chicago	Baltimore	95	79	11-5	10,409
17 18	Tues.	11-21-72 11-24-72	Chicago	Houston Colden State	113 100	105 96	12-5 13-5	6,022
19	Fri. Sat.	11-25-72	Chicago Atlanta	Golden State Atlanta	100	99	14-5	14,103 7.852
20	Tues.	11-28-72	Chicago	KC-Omaha	91	92	14-6	8,484
21	Wed.	11-29-72	Milwaukee	Milwaukee	97	105	14-7	10,598
22 23	Fri. Sat.	12-01-72 12-02-72	Kansas City Chicago	KC-Omaha (OT) Seattle	106 89	97 80	15-7 16-7	6,215 8.030
24	Tues.	12-05-72	Chicago	Detroit	130	108	17-7	6,011
25	Thur.	12-07-72	Chicago	Atlanta (OT)	89	94	17-8	8,292
26 27	Fri. Sat.	12-08-72 12-09-72	Philadelphia Chicago	Philadelphia Buffalo	118 105	102 94	18-8 19-8	2,591 4,882
28	Tues.	12-12-72	Chicago	Los Angeles (OT)	105	106	19-9	12,212
29	Fri.	12-15-72	Chicago	New York	90	86	20-9	11,329
30	Sat.	12-16-72 12-19-72	New York	New York	83	97	20-10	19,694
31 32	Tues. Fri.	12-19-72	Chicago Portland	Portland Portland	100 127	109 97	20-11 21-11	7,338 8,790
33	Sat.	12-23-72	Oakland	Golden State	109	127	21-12	4,111
34	Mon.	12-25-72	Phoenix	Phoenix	108	115	21-13	10,420
35 36	Tues. Fri.	12-26-72 12-29-72	Chicago Boston	KC-Omaha Boston	117 106	103 99	22-13 23-13	9,218 12,513
37	Sat.	12-30-72	Chicago	Milwaukee	99	92	24-13	19,500*
38	Tues.	01-02-73	Chicago	Atlanta	100	90	25-13	9,842
39 40	Thur. Fri.	01-04-73 01-05-73	Chicago Chicago	Houston Phoenix	111 115	97 126	26-13 26-14	6,331 9,091
41	Sun.	01-07-73	Chicago	Buffalo	119	96	27-14	6,325
42	Tues.	01-09-73	Chicago	Philadelphia	126	110	28-14	7,357
43 44	Wed. Fri.	01-10-73 01-12-73	Omaha, Neb. Chicago	KC-Omaha Los Angeles	100 97	102 109	28-15 28-16	3,473 15,743
45	Sun.	01-14-73	Milwaukee	Milwaukee	95	100	28-17	10,746
46	Tues.	01-16-73	Chicago	Portland	100	89	29-17	6,623
47 48	Fri. Sat.	01-19-73 01-20-73	Chicago Detroit	Golden State Detroit	80 92	115 112	29-18 29-19	12,108 4,853
49	oai. Fri.	01-26-73	Chicago	Baltimore	110	100	30-19	8,088
50	Sun.	01-28-73	Chicago	Detroit	110	105	31-19	12,124
51 52	Tues. Fri.	01-30-73 02-02-73	Los Angeles Seattle	Los Angeles Seattle	92 104	95 118	31-20 31-21	15,898 8,818
53	Sun.	02-04-73	Chicago	Milwaukee	121	99	32-21	13,528
54	Tues.	02-06-73	Chicago	KC-Omaha	114	107	33-21	12,091
55 56	Fri. Sat.	02-09-73	Cleveland Kansas City	Cleveland KC-Omaha	103 102	97 101	34-21 35-21	6,993 10,020
50 57	Sun.	02-10-73 02-11-73	Chicago	Golden State	96	101	35-22	13,151
58	Tues.	02-13-73	Chicago	Boston	101	105	35-23	15,079
59 60	Wed. Fri.	02-14-73	New York	New York	100 100	98	36-23	19,694
61	rii. Sun.	02-16-73 02-18-73	Chicago Houston	Cleveland Houston	110	92 99	37-23 38-23	7,334 3,287
62	Tues.	02-20-73	Chicago	Los Angeles	103	89	39-23	13,534
63 64	Fri. Sat.	02-23-73 02-24-73	Chicago	New York Phoenix	84 122	83 100	40-23 41-23	14,206 12,753
65	Sun.	02-25-73	Chicago Seattle	Seattle	88	85	41-23	10,103
66	Tues.	02-27-73	Portland	Portland	125	110	43-23	7,017
67	Fri.	03-02-73	Los Angeles	Los Angeles	88	108	43-24	17,505
68 69	Sat. Sun.	03-03-73 03-04-73	Oakland Phoenix	Golden State Phoenix (OT)	117 118	116 117	44-24 45-24	4,968 7,085
70	Tues.	03-06-73	Milwaukee	Milwaukee	88	96	45-25	10,746
71	Thur.	03-08-73	Buffalo	Buffalo	102	112	45-26	7,142
72 73	Fri. Sat.	03-09-73 03-10-73	Hershey, Pa. College Park, Md.	Philadelphia Baltimore	104 105	84 99	46-26 47-26	2,701 8,874
74	Tue.	03-13-73	Chicago	Seattle	104	89	48-26	9,270
75	Fri.	03-16-73	Chicago	Milwaukee (OT)	91	99	48-27	18,519*
76 77	Sat. Sun.	03-17-73 03-18-73	Chicago Detroit	Detroit Detroit	97 119	99 107	48-28 49-28	14,227 4,607
78	Tues.	03-20-73	Chicago	Portland	123	109	50-28	11,175
79	Wed.	03-21-73	Boston	Boston	105	106	50-29	8,505
80 81	Sat. Sun.	03-24-73 03-25-73	Atlanta Cleveland	Atlanta Cleveland	111 105	113 112	50-30 50-31	9,218 5,907
82	Tues.	03-27-73	Chicago	Cleveland	121	105	51-31	8,768



LEFT TO RIGHT: (front row): Norm Van Lier, Gar Heard, Howard Porter, Bob Weiss, Bob Love, Jerry Sloan, Frank Russell, Jim King. (back row): Trainer Bob Biel, Head Coach Dick Motta, General Manager Pat Williams, Rowland Garrett, Clifford Ray, Dennis Awtrey, Chet Walker, Tom Boerwinkle, Assistant Coach Phil Johnson,

DRAFT: First round, Ralph Simpson (Michigan State).

RECORD: 51-31 (SECOND PLACE)

REGULAR SEASON: Third consecutive 50-plus win season ... Bulls sold to new group which included Lester Crown, Lamar Hunt, Philip Klutznick, Jonathan Kovler, George Steinbrenner and Arthur Wirtz ... Love had back-to-back 49-point performances in wins over Milwaukee (02/04/73) and Kansas City-Omaha (02/06/73).

PLAYOFFS: Made playoffs for sixth time in seven years ... Bulls knocked out of playoffs 3-4 by L.A. Lakers ... Bulls blew 90-83 lead in seventh game with 2:58 left and were outscored 12-2 in final minutes ... Pat Williams left in the summer of 1973 for Atlanta.

HONORS: Love and Walker named to NBA West All-Star Team ... Love led team in scoring (23.1) ... Ray led team in rebounding (10.9).

1973/74 CHICAGO BULLS

GAME	DAY	DATE	PLACE	TEAM	BULLS	OPP.	W-L	ATTEN.
1	Tues.	10-09-73	Chicago	Los Angeles	97	117	0-1	6.013
2	Wed.	10-10-73	Kansas City	KC-Omaha	105	90	1-1	5,813
3	Fri.	10-12-73	Omaha, Neb.	KC-Omaha	84	88	1-2	4,036
4	Sat.	10-13-73	Chicago	Detroit	101	94	2-2	3,774
5 6	Fri. Sat.	10-19-73 10-20-73	Chicago New York	Capital New York	117 85	103 69	3-2 4-2	3,124 19,694
7	Sun.	10-21-73	College Park, Md.	Capital	107	99	5-2	7.641
8	Fri.	10-26-73	Chicago	Houston	121	113	6-2	3,617
9	Sat.	10-27-73	Houston	Houston	102	92 97	7-2 8-2	3,183
10 11	Fri. Sat.	11-02-73 11-03-73	Chicago Chicago	Buffalo Cleveland	107 105	94	8-2 9-2	7,718 5,733
12	Sun.	11-04-73	Toronto	Buffalo (OT)	101	95	10-2	6,075
13	Thur.	11-08-73	Oakland	Golden State	112	111	11-2	4,268
14 15	Sat.	11-10-73	Portland	Portland	106	104 98	12-2 13-2	12,004
16	Sun. Tues.	11-11-73 11-13-73	Seattle Phoenix	Seattle Phoenix	116 108	98 116	13-2	10,915 6,045
17	Fri.	11-16-73	Los Angeles	Los Angeles	102	118	13-4	14,185
18	Sun.	11-18-73	Detroit	Detroit	104	102	14-4	7,457
19	Tues.	11-20-73	Chicago	Portland	106	101	15-4	6,232
20 21	Fri. Sat.	11-23-73 11-24-73	Chicago Chicago	Phoenix Detroit (OT)	94 114	99 112	15-5 16-5	8,742 5,680
22	Tues.	11-27-73	Chicago	Golden State	123	117	17-5	5.840
23	Wed.	11-28-73	Philadelphia	Philadelphia	96	101	17-6	4,639
24	Fri.	11-30-73	Chicago	New York	115	97	18-6	11,846
25	Sat.	12-01-73	Boston	Boston	98	120	18-7	11,919
26 27	Tues. Thur.	12-04-73 12-06-73	Chicago Chicago	Seattle Philadelphia	130 103	107 98	19-7 20-7	5,104 5,158
28	Fri.	12-07-73	Cleveland	Cleveland	96	91	21-7	2,868
29	Sat.	12-08-73	Chicago	Boston	112	95	22-7	11,843
30	Tues.	12-11-73	Chicago	KC-Omaha	105	104	23-7	5,012
31	Thur.	12-13-73	Milwaukee	Milwaukee	97 97	94	24-7	10,938
32 33	Fri. Sat.	12-14-73 12-15-73	Chicago Chicago	Los Angeles Houston	97 104	100 100	24-8 25-8	9,213 7,011
34	Tues.	12-18-73	Chicago	Seattle	92	93	25-9	4,721
35	Wed.	12-19-73	Detroit	Detroit	87	89	25-10	3,733
36	Sat.	12-22-73	Chicago	Golden State	110	86	26-10	5,952
37 38	Wed. Fri.	12-26-73 12-28-73	Landover, Md.	Capital Atlanta	81 118	82 94	26-11 27-11	13,566 10.231
39	rii. Sat.	12-29-73	Chicago Chicago	Detroit	108	103	28-11	8.849
40	Sun.	12-30-73	Portland	Portland	92	99	28-12	8,666
41	Tues.	01-01-74	Oakland	Golden State	91	80	29-12	3,761
42	Fri.	01-04-74	Seattle	Seattle (OT)	101	103	29-13	12,042
43 44	Sun. Tues.	01-06-74 01-08-74	Chicago Chicago	Phoenix (OT) New York	120 80	116 108	30-13 30-14	6,013 7,202
45	Wed.	01-09-74	Boston	Boston	89	106	30-14	6,234
46	Thur.	01-10-74	Atlanta	Atlanta	116	104	31-15	9,194
47	Sat.	01-12-74	Chicago	Milwaukee	82	101	31-16	18,597*
48 49	Sun. Fri.	01-13-74 01-18-74	Milwaukee	Milwaukee Detroit	94 95	124 113	31-17 31-18	10,938 11,053
49 50	rii. Sun.	01-20-74	Detroit Chicago	Portland	99	97	32-18	4.815
51	Tues.	01-22-74	Chicago	Atlanta	102	89	33-18	7,118
52	Fri.	01-25-74	Chicago	Seattle	104	99	34-18	9,422
53	Sun.	01-27-74	Chicago	Detroit	109	91	35-18	8,733
54 55	Wed. Fri.	01-30-74 02-01-74	Chicago Chicago	Capital KC-Omaha	103 99	94 88	36-18 37-18	5,201 6,133
56	Sat.	02-02-74	Philadelphia	Philadelphia	105	89	38-18	3,838
57	Sun.	02-03-74	Cleveland	Cleveland	108	94	39-18	3,406
58	Tues.	02-05-74	Chicago	Boston	100	98	40-18	10,327
59 60	Wed. Fri.	02-06-74 02-08-74	Omaha, Neb. Buffalo	KC-Omaha Buffalo	112 101	95 106	41-18 41-19	5,392 13,667
61	Sun.	02-10-74	Chicago	Los Angeles	96	86	42-19	10,869
62	Tues.	02-12-74	Chicago	Milwaukee	93	81	43-19	16,487
63	Wed.	02-13-74	New York	New York	80	89	43-20	19,694
64 65	Fri. Sun.	02-15-74	Milwaukee	Milwaukee	92 105	90 108	44-20	10,938
66	oun. Tues.	02-17-74 02-19-74	Chicago Chicago	Golden State Phoenix	130	96	44-21 45-21	17,211 7,451
67	Fri.	02-22-74	Chicago	Portland	117	100	46-21	9,343
68	Sun.	02-24-74	Los Angeles	Los Angeles	90	100	46-22	15,642
69	Wed.	02-27-74	Phoenix	Phoenix	107	95	47-22	5,105
70 71	Fri. Sat.	03-01-74 03-02-74	Portland Oakland	Portland Golden State	91 88	95 103	47-23 47-24	5,291 11,017
72	oai. Tues.	03-05-74	Phoenix	Phoenix	00 111	91	47-24	6,156
73	Wed.	03-06-74	Houston	Houston	105	93	49-24	2,247
74	Sat.	03-09-74	Atlanta	Atlanta	99	106	49-25	8,018
75 70	Tues.	03-12-74 03-15-74	Chicago	KC-Omaha	91	93	49-26	6,103
76 77	Fri. Sun.	03-17-74	Chicago Chicago	Buffalo Milwaukee	114 82	97 107	50-26 50-27	12,762 18,542*
78	Tues.	03-19-74	Chicago	Philadelphia	103	94	51-27	5,114
79	Wed.	03-20-74	Kansas City	KC-Omaha	87	86	52-27	5,889
80	Fri.	03-22-74	Los Angeles	Los Angeles	93	99	52-28	17,078
81 82	Sun. Tues.	03-24-74 03-26-74	Seattle Chicago	Seattle Cleveland	122 104	113 98	53-28 54-28	12,430 5,327
02	rues.	UJ-20-74	ышьауд	DIEVEIDIU	104	J0	U4-C0	1,021



LEFT TO RIGHT: (front row): Howard Porter, Norm Van Lier, Bob Weiss, Jerry Sloan, Rowland Garrett, Rick Adelman. (back row): Head Coach Dick Motta, Chet Walker, Clifford Ray, Tom Boerwinkle, Dennis Awtrey, John Hummer, Bob Love, Trainer Roh Riel

DRAFT: First round, Kevin Kunnert (lowa). Kunnert traded to Buffalo before signing along with Garfield Heard for forward John Hummer and a draft choice.

RECORD: 54-28 (SECOND PLACE)


REGULAR SEASON: Fourth consecutive 50-plus win season ... best start in franchise history (13-2) ... won 12 straight between 10/13/73 and 11/13/73 ... streak halted at Phoenix (11/13/73) ... defeated Cleveland 104-98 for team-record 32nd home victory (03/26/74).

PLAYOFFS: Made playoffs for seventh time in eight years ... Sloan injured in sixth playoff game vs. Detroit and missed seventh game, but Bulls defeated Pistons for first playoff series win (4-3) ... eliminated 0-4 by Milwaukee.

HONORS: Van Lier and Walker named to NBA West All-Star Team ... Van Lier also named to All-Defensive First Team and All-NBA Second Team ... Sloan nicked to All-Defensive First Team ... Love named All-Defensive Second Team ... Love led team in scoring (21.8) ... Ray led team in rebounding (12.2).

1974/75 CHICAGO BULLS

GAME	DAY	DATE	PLACE	TEAM	BULLS	OPP.	W-L	ATTEN.
1	Fri.	10-18-74	Chicago	Atlanta (OT)	120	115	1-0	7,351
2	Sat.	10-19-74	Chicago	Milwaukee	87	70	2-0	9,031
3	Tues.	10-22-74	Milwaukee	Milwaukee	90	92	2-1	9,439
4 5	Wed. Fri.	10-23-74 10-25-74	Omaha, Neb. Chicago	KC-Omaha KC-Omaha	98 91	99 112	2-2 2-3	4,759 6,942
6	Sat.	10-26-74	Buffalo	Buffalo	104	105	2-4	12,767
7	Tues.	10-29-74	Chicago	Washington	80	96	2-5	4,413
8	Wed.	10-30-74	Boston	Boston	105	104	3-5	7,964
9 10	Sat.	11-02-74	New York	New York KC-Omaha	95 86	90 79	4-5 5-5	19,543 4,430
11	Sun. Wed.	11-03-74 11-06-74	Kansas City Philadelphia	Philadelphia	90	105	5-6	5,287
12	Sat.	11-09-74	Washington	Washington	89	96	5-7	8,083
13	Tues.	11-12-74	New Orleans	New Orleans	88	79	6-7	4,412
14 15	Thur.	11-14-74	Houston Phoenix	Houston	96 102	105 95	6-8 7-8	2,523
16	Fri. Sun.	11-15-74 11-17-74	Los Angeles	Phoenix Los Angeles	96	95 76	7-0 8-8	7,071 12.417
17	Tues.	11-19-74	Portland	Portland (OT)	92	98	8-9	10,897
18	Fri.	11-22-74	Seattle	Seattle	93	89	9-9	14,082
19 20	Sun. Tues.	11-24-74 11-26-74	Chicago	Buffalo KC-Omaha	91 90	89 93	10-9 10-10	13,346
20 21	Sat.	11-30-74	Chicago Milwaukee	Milwaukee (20T)	99	101	10-10	7,321 10,938
22	Tues.	12-03-74	Chicago	Portland	96	91	11-11	7,241
23	Fri.	12-06-74	Chicago	Milwaukee	96	99	11-12	17,107
24	Tues. Fri.	12-10-74	Chicago	Boston New Orleans	89	107 76	11-13 12-13	11,036
25 26	Tues.	12-13-74 12-17-74	Chicago Chicago	New Orleans Seattle	109 87	76 84	13-13	5,198 5,591
27	Thur.	12-19-74	Atlanta	Atlanta	88	80	14-13	3,043
28	Fri.	12-20-74	Chicago	KC-Omaha	96	73	15-13	5,021
29	Sat.	12-21-74	Cleveland	Cleveland	87	74	16-13	6,871
30 31	Mon. Thur.	12-23-74 12-26-74	Kansas City Chicago	KC-Omaha Philadelphia	87 92	97 91	16-14 17-14	6,454 9,224
32	Fri.	12-27-74	Chicago	Los Angeles	93	105	17-15	11.148
33	Sat.	12-28-74	Detroit	Detroit	70	79	17-16	11,015
34	Mon.	12-30-74	Chicago	Detroit	81	86	17-17	10,846
35 36	Fri. Sat.	01-03-75 01-04-75	Chicago Chicago	Phoenix KC-Omaha	126 100	99 88	18-17 19-17	6,047 8,771
37	Sun.	01-05-75	Milwaukee	Milwaukee	95	96	19-18	10,938
38	Tues.	01-07-75	Chicago	Houston	106	97	20-18	4,881
39	Fri.	01-10-75	Chicago	Atlanta	116	113	21-18	7,132
40 41	Sat. Sun.	01-11-75 01-12-75	Oakland Seattle	Golden State Seattle (2011)	114 127	105 123	22-18 23-18	12,787 14,082
42	Fri.	01-17-75	Chicago	Phoenix	105	115	23-19	7.174
43	Sat.	01-18-75	Chicago	New York	91	104	23-20	17,422*
44	Tues.	01-21-75	New York	New York	97	94	24-20	19,694
45 46	Fri. Sat.	01-24-75 01-25-75	Chicago Chicago	Seattle Detroit	86 116	81 96	25-20 26-20	7,107 18.720*
47	Sun.	01-26-75	Detroit	Detroit (OT)	93	102	26-21	10,210
48	Tues.	01-28-75	Chicago	Cleveland	125	97	27-21	5,210
49	Fri.	01-31-75	Chicago	Golden State	127	103	28-21	13,208
50 51	Sun. Tues.	02-02-75 02-04-75	Chicago Chicago	Washington Portland	97 102	80 90	29-21 30-21	10,885 8,014
52	Fri.	02-07-75	Chicago	Detroit	95	83	31-21	18,836*
53	Sun.	02-09-75	Philadelphia	Philadelphia	97	109	31-22	6,370
54	Tues. Wed.	02-11-75	Chicago	New York	101 103	84 93	32-22	12,317 10,706
55 56	weu. Fri.	02-12-75 02-14-75	Detroit Chicago	Detroit Golden State	105	87	33-22 34-22	10,706
57	Sun.	02-16-75	Chicago	Buffalo	114	109	35-22	15,972
58	Tues.	02-18-75	Chicago	Los Angeles	128	105	36-22	10,214
59 60	Fri.	02-21-75	Chicago Now Orleans	Milwaukee New Orleans	96 100	85	37-22	19,549*
61	Tues. Thur.	02-25-75 02-27-75	New Orleans Atlanta	New Orleans Atlanta	120 111	105 91	38-22 39-22	7,024 3,563
62	Fri.	02-28-75	Houston	Houston	87	102	39-23	8,475
63	Sat.	03-01-75	Detroit	Detroit	94	95	39-24	10,666
64 65	Tues.	03-04-75	Oakland	Golden State Phoenix	102 65	117 88	39-25 39-26	9,079
66	Thur. Fri.	03-06-75 03-07-75	Phoenix Los Angeles	Los Angeles	89	00 87	40-26	7,683 11.116
67	Sat.	03-08-75	Portland	Portland	82	88	40-27	11,744
68	Tues.	03-11-75	Chicago	Boston (OT)	115	121	40-28	19,121*
69	Fri.	03-14-75	Chicago	Detroit	97	94	41-28	14,377
70 71	Sun. Tues.	03-16-75 03-18-75	Chicago Chicago	Milwaukee Philadelphia	90 111	103 96	41-29 42-29	18,222* 8,741
72	Thur.	03-20-75	Cleveland	Cleveland	83	87	42-30	7,491
73	Fri.	03-21-75	Chicago	KC-Omaha	104	98	43-30	14,792
74	Sun.	03-23-75	Kansas City	KC-Omaha	101	103	43-31	16,805
75 76	Tues. Thur.	03-25-75 03-27-75	Chicago Chicago	Houston Cleveland	112 83	94 86	44-31 44-32	9,863 10,031
77	Fri.	03-28-75	Boston	Boston	92	97	44-33	15,320
78	Sun.	03-30-75	Washington	Washington	82	94	44-34	10,149
79 on	Tues.	04-01-75	Buffalo Dotroit	Buffalo	98 89	93 97	45-34 45-25	12,888
80 81	Wed. Fri.	04-02-75 04-04-75	Detroit Chicago	Detroit New Orleans	89 111	97 87	45-35 46-35	9,336 11,312
82	Sun.	04-06-75	Milwaukee	Milwaukee	112	100	47-35	10,938



LEFT TO RIGHT: (front row): Assistant Coach Ed Badger, Rowland Garrett, Jerry Sloan, Bob Wilson, Norm Van Lier, Leon Benbow, Matt Guokas, Head Coach Dick Motta. (back row): Trainer Bob Biel, Bob Love, Cliff Pondexter, Mickey Johnson, Nate Thurmond, Tom Boerwinkle, John Block, Chet Walker, Business Manager Johnny "Red" Kerr.

DRAFT: First round, Maurice Lucas (Marquette) and Cliff Pondexter (Long Beach State); second round, Leon Benhow (Jacksonville).

RECORD: 47-35 (FIRST PLACE)


REGULAR SEASON: Van Lier and Love held out in attempts to renegotiate existing contracts ... eventually rejoined club missing 11 and 20 games, respectively ... Mickey Johnson joined club ... picked up Nate Thurmond from Golden State for Clifford Ray, a number one draft pick and cash ... Thurmond blocked team-record 12 shots in his incredible Chicago debut as Bulls beat Atlanta 120-115 in season opener (10/18/74)... average attendance 10,074 ... led NBA defensively, yielding an average of 95.0 points per game ... Bulls won a then team-record 12 straight home games (01/24/75 through 03/11/75).

PLAYOFFS: Defeated Kansas City in six games (4-2) ... defeated by eventual NBA Champion Golden State in Western Conference Finals 3-4.

HONORS: Sloan named to All-Defensive First Team ... Love led team in scoring (22.0) ... Thurmond led team in rebounding (11.3).

1975/76 CHICAGO BULLS

GAME	DAY	DATE	PLACE	TEAM	BULLS	OPP.	W-L	ATTEN.
1	Fri.	10-24-75	Chicago	Philadelphia	103	110	0-1	8,949
2	Sat.	10-25-75	Milwaukee	Milwaukee	91	87	1-1	10,938
3 4	Tues. Thur.	10-28-75 10-30-75	Chicago Cleveland	Seattle	101 91	90 108	2-1 2-2	5,115 8,637
5	Sat.	11-01-75	Chicago	Cleveland Boston	84	82	2-2 3-2	0,03 <i>7</i> 11.855
6	Tues.	11-04-75	Chicago	Phoenix	80	96	3-3	5,216
7	Wed.	11-05-75	Philadelphia	Philadelphia	82	115	3-4	8,575
8 9	Fri. Thur.	11-07-75 11-13-75	Chicago Oakland	Detroit Golden State	122 87	124 98	3-5 3-6	8,503 8,585
10	Fri.	11-14-75	Portland	Portland	89	93	3-0 3-7	0,000 11,669
11	Sun.	11-16-75	Los Angeles	Los Angeles	93	110	3-8	12,218
12	Wed.	11-19-75	Seattle	Seattle	87	97	3-9	13,114
13 14	Fri. Tues.	11-21-75 11-25-75	Omaha, Neb. Chicago	KC-Omaha Cleveland	98 94	107 98	3-10 3-11	5,842 4,815
15	Fri.	11-28-75	Chicago	Milwaukee	89	69	4-11	7,575
16	Sat.	11-29-75	Milwaukee	Milwaukee	85	88	4-12	10,938
17	Tues.	12-02-75	Chicago	Houston	77	91	4-13	5,122
18 19	Wed. Sat.	12-03-75 12-06-75	Boston Chicago	Boston Portland	109 77	106 90	5-13 5-14	8,326 7,113
20	Sun.	12-07-75	Phoenix	Phoenix	97	114	5-15	4,383
21	Wed.	12-10-75	Seattle	Seattle	79	99	5-16	12,471
22	Fri.	12-12-75	Kansas City	KC-Omaha	99	109	5-17	7,138
23 24	Sat. Tues.	12-13-75 12-16-75	Chicago Chicago	Buffalo Golden State	101 87	103 91	5-18 5-19	6,519 6.673
25	Fri.	12-19-75	Chicago	Los Angeles	104	91	6-19	7,521
26	Sat.	12-20-75	New York	New York	89	96	6-20	14,387
27	Sun.	12-21-75	Atlanta	Atlanta (OT)	97	90	7-20	4,452
28 29	Tues. Fri.	12-23-75 12-26-75	Houston Detroit	Houston Detroit	94 87	103 101	7-21 7-22	6,150 6,547
30	Sat.	12-27-75	Chicago	Detroit	112	99	8-22	6,143
31	Mon.	12-29-75	Chicago	New York	93	94	8-23	5,527
32	Tues.	12-30-75	Washington	Washington (OT)	81	96	8-24	7,560
33 34	Fri. Mon.	01-02-76 01-05-76	Chicago Chicago	Washington (OT) Houston	99 98	107 97	8-25 9-25	7,068 4,217
35	Tues.	01-06-76	Chicago	New Orleans	98	104	9-26	4,023
36	Fri.	01-09-76	Buffalo	Buffalo	107	100	10-26	8,103
37	Sat. Tues.	01-10-76	Chicago	KC-Omaha	111 102	84 104	11-26 11-27	5,791
38 39	Fri.	01-13-76 01-16-76	Chicago Chicago	Los Angeles Buffalo	102	110	11-28	6,634 6,215
40	Sat.	01-17-76	Chicago	Boston	92	94	11-29	11,079
41	Tues.	01-20-76	Chicago	Atlanta	86	100	11-30	4,346
42 43	Wed. Sun.	01-21-76 01-25-76	New Orleans	New Orleans KC-Omaha	102 110	93 118	12-30 12-31	19,223 6,857
45 44	oun. Tues.	01-27-76	Kansas City Chicago	Golden State	110	103	13-31	7.576
45	Wed.	01-28-76	Detroit	Detroit	87	84	14-31	3,682
46	Fri.	01-30-76	Chicago	Cleveland	89	91	14-32	7,729
47 48	Sat. Sun.	01-31-76 02-01-76	Chicago Atlanta	KC-Omaha Atlanta	96 80	104 84	14-33 14-34	6,215 3,458
49	Fri.	02-06-76	Chicago	Los Angeles	112	106	15-34	7,946
50	Sat.	02-07-76	Houston	Houston	87	89	15-35	5,037
51	Sun.	02-08-76	New Orleans	New Orleans	96	92	16-35	24,382
52 53	Tues. Thur.	02-10-76 02-12-76	Chicago Cleveland	Philadelphia Cleveland	84 83	85 86	16-36 16-37	7,623 9,476
54	Sat.	02-14-76	Chicago	Milwaukee	89	95	16-38	6,023
55	Tues.	02-17-76	Chicago	Phoenix (OT)	114	111	17-38	4,313
56	Fri.	02-20-76	Chicago	Portland	130	74	18-38	6,121
57 58	Sun. Tues.	02-22-76 02-24-76	Milwaukee Chicago	Milwaukee Washington	112 83	115 92	18-39 18-40	10,938 7,166
59	Sat.	02-28-76	New York	New York	85	93	18-41	14,987
60	Tues.	03-02-76	Portland	Portland	105	116	18-42	8,207
61	Thur.	03-04-76	Oakland	Golden State	110	124	18-43	11,430
62 63	Fri. Sun.	03-05-76 03-07-76	Phoenix Los Angeles	Phoenix Los Angeles	97 91	99 88	18-44 19-44	5,346 10,568
64	Tues	03-09-76	Chicago	Seattle	102	101	20-44	4,614
65	Fri.	03-12-76	Chicago	KC-Omaha	73	95	20-45	5,019
66	Sat.	03-13-76	Chicago	New Orleans	111	117	20-46	6,821
67 68	Tues. Wed.	03-16-76 03-17-76	Chicago Philadelphia	Phoenix Philadelphia	120 101	87 108	21-46 21-47	3,392 12,892
69	weu. Fri.	03-17-76	Chicago	Atlanta	108	101	22-47	5,132
70	Sun.	03-21-76	Kansas City	KC-Omaha	101	112	22-48	7,256
71	Tues.	03-23-76	Buffalo	Buffalo	109	122	22-49	10,608
72 73	Wed. Fri.	03-24-76 03-26-76	Boston Chicago	Boston Detroit	87 77	94 85	22-50 22-51	10,005 4,516
74	Sat.	03-27-76	Washington	Washington	84	99	22-52	9,751
75	Tues.	03-30-76	Chicago	Golden State	84	94	22-52 22-53	6,115
76	Wed.	03-31-76	Detroit	Detroit New York	96	102	22-54	3,839
77 78	Fri. Sat.	04-02-76 04-03-76	Chicago Chicago	New York Detroit (OT)	95 97	110 93	22-55 23-55	6,227 4,161
79 79	Mon.	04-05-76	Chicago	Milwaukee	97	102	23-56	5,678
80	Wed.	04-07-76	Seattle	Seattle	114	115	23-57	14,096
81	Fri.	04-09-76	Portland	Portland Milwoulder	88	100	23-58	9,661
82	Sun.	04-11-76	Milwaukee	Milwaukee	111	77	24-58	9,275



LEFT TO RIGHT: (front row): Bob Love, Eric Fernsten, Steve Patterson, Tom Boerwinkle, John Block, Mickey Johnson, Jack Marin, Cliff Pondexter. (back row): Head Coach Dick Motta, Assistant Coach Ed Badger, Norm Van Lier, John Laskowski, Jerry Sloan, Bobby Wilson, Leon Benbow, Trainer Doug Atkinson.

DRAFT: Second round. Steve Green (Indiana) and John Laskowski (Indiana).

RECORD: 24-58 (FOURTH PLACE)

REGULAR SEASON: Failed to make playoffs for only second time in nine-year history (other time was in 1969) ... Motta resigned ... during season acquired Jack Marin ... traded Nate Thurmond ... led NBA defensively, yielding an average of 98.8 points per game ... Mickey Johnson scored a then team-record 14 consecutive points vs. Washington (02/24/76) ... beat New Orleans 96-92 in front of then-top NBA crowd ever at Superdome (24.382 on 02/08/76) ... Bulls defeated Portland by 56 points for biggest win margin in Bulls history 130-74 (02/20/76).

PLAYOFFS: Failed to qualify.

HONORS: Van Lier named to NBA West All-Star Team and All-Defensive First Team ... Love led team in scoring for seventh consecutive season (19.1) ... Boerwinkle led team in rebounding (10.7).

1976/77 CHICAGO BULLS

GAME	DAY	DATE	PLACE	TEAM	BULLS	OPP.	W-L	ATTEN.
1	Fri.	10-22-76	Cleveland	Cleveland	95	106	0-1	19,783
2	Sat.	10-23-76	Chicago	Indiana	102	97	1-1	10,136
3 4	Tues. Fri.	10-26-76 10-29-76	Chicago Chicago	Milwaukee Phoenix	90 82	88 95	2-1 2-2	7,106 9,318
5	Sat.	10-30-76	Milwaukee	Milwaukee	74	102	2-3	10,938
6	Thur.	11-04-76	Atlanta	Atlanta	87	97	2-4	4,559
7	Fri.	11-05-76	Chicago	Denver	85	99	2-5	13,543
8 9	Tues. Wed.	11-09-76 11-10-76	Chicago Philadelphia	Houston Philadelphia	92 88	111 103	2-6 2-7	5,582 13,847
10	Sat.	11-13-76	Chicago	Detroit	103	106	2-8	8.394
11	Sun.	11-21-76	Phoenix	Phoenix	96	101	2-9	7,589
12	Wed.	11-24-76	Portland	Portland (OT)	115 97	117	2-10	11,832
13 14	Fri. Sun.	11-26-76 11-28-76	Seattle Los Angeles	Seattle Los Angeles	97 84	101 103	2-11 2-12	14,098 9,890
15	Tues.	11-30-76	Chicago	Golden State	120	125	2-13	8,126
16	Fri.	12-03-76	Boston	Boston (OT)	109	115	2-14	11,173
17 18	Sat. Tues.	12-04-76 12-07-76	Chicago	New Orleans	107 89	99 81	3-14 4-14	9,214 8.533
10 19	Wed.	12-07-76	Chicago Detroit	Los Angeles Detroit	100	107	4-14 4-15	0,000 4,715
20	Fri.	12-10-76	New Orleans	New Orleans	92	78	5-15	10,054
21	Sat.	12-11-76	Chicago	Boston	84	76	6-15	11,855
22	Tues. Fri.	12-14-76 12-17-76	Chicago	Philadelphia Con Antonio	101	88 101	7-15 8-15	19,690*
23 24	Sat.	12-18-76	Chicago Denver	San Antonio Denver	103 106	111	8-16	7,148 17,301
25	Tues.	12-21-76	Chicago	Seattle (20T)	103	101	9-16	8,150
26	Thur.	12-23-76	Chicago	Atlanta	101	95	10-16	6,521
27 28	Sat.	12-25-76	Kansas City	KC-Omaha	96 79	91 84	11-16 11-17	9,576
20 29	Tues. Thur.	12-28-76 12-30-76	Chicago Oakland	Portland Golden State	106	124	11-17	19,889* 12,586
30	Sat.	01-01-77	Portland	Portland	82	89	11-19	11,548
31	Sun.	01-02-77	Seattle	Seattle	79	83	11-20	14,098
32 33	Tues.	01-04-77	Chicago	New York Nets	88	80 109	12-20	5,266 9,696
34	Wed. Fri.	01-05-77 01-07-77	Indianapolis Chicago	Indiana New York Knicks	94 108	88	12-21 13-21	9,090 17,177
35	Sat.	01-08-77	Denver	Denver	99	119	13-22	17,111
36	Tues.	01-11-77	Chicago	Phoenix	93	90	14-22	6,446
37 38	Wed. Fri.	01-12-77 01-14-77	Washington Chicago	Washington Washington	99 89	85 94	15-22 15-23	6,971 10,653
39	Sat.	01-15-77	Chicago	Milwaukee	96	93	16-23	7,723
40	Sun.	01-16-77	Milwaukee	Milwaukee	102	83	17-23	9,690
41	Tues.	01-18-77	Houston	Houston	85	103	17-24	5,451
42 43	Wed. Fri.	01-19-77 01-21-77	San Antonio Chicago	San Antonio Buffalo	107 110	115 89	17-25 18-25	7,568 7,828
44	Sun.	01-23-77	New York	New York Nets	86	95	18-26	5,508
45	Tues.	01-25-77	New York	New York Knicks	91	108	18-27	14,694
46	Wed.	01-26-77	Chicago	Cleveland	106	93	19-27	9,047
47 48	Fri. Sat.	01-28-77 01-29-77	Kansas City Chicago	KC-Omaha Detroit	94 109	105 101	19-28 20-28	6,329 8,425
49	Tues.	02-01-77	Chicago	KC-Omaha	86	97	20-29	5,723
50	Thur.	02-03-77	San Antonio	San Antonio	107	98	21-29	7,839
51 52	Sat. Sun.	02-05-77 02-06-77	Atlanta	Atlanta Indiana	96 99	99 111	21-30 21-31	7,528 13.784
52 53	oun. Tues.	02-08-77	Indianapolis Chicago	San Antonio	111	89	22-31	5,193
54	Wed.	02-09-77	Houston	Houston	103	108	22-32	4,123
55	Fri.	02-11-77	Chicago	New Orleans	110	92	23-32	10,224
56 57	Tues. Wed.	02-15-77 02-16-77	Chicago New York	New York Nets New York Knicks	114 103	106 123	24-32 24-33	5,116 14,565
58	Fri.	02-18-77	Chicago	Portland	87	90	24-33	9,214
59	Tues.	02-22-77	Chicago	Golden State	118	102	25-34	8,137
60	Fri.	02-25-77	Chicago	Atlanta	96	87 98	26-34	8,792
61 62	Sat. Tues.	02-26-77 03-01-77	Cleveland Chicago	Cleveland Indiana	104 102	96 85	27-34 28-34	17,774 7,183
63	Wed.	03-02-77	Phoenix	Phoenix (OT)	108	104	29-34	8,828
64	Fri.	03-04-77	Los Angeles	Los Angeles	114	99	30-34	10,357
65	Sun.	03-06-77 03-11-77	Oakland Duffelo	Golden State Ruffalo	94	86	31-34	11,126
66 67	Fri. Sun.	03-13-77	Buffalo Philadelphia	Philadelphia	90 106	95 102	31-35 32-35	7,473 13,642
68	Tues.	03-15-77	Chicago	Boston	107	96	33-35	17,397*
69	Wed.	03-16-77	Detroit	Detroit	104	97	34-35	5,944
70	Fri.	03-18-77	Chicago	KC-Omaha	114	112	35-35	18,129*
71 72	Sat. Tues.	03-19-77 03-22-77	Chicago Chicago	Seattle Los Angeles	104 102	92 86	36-35 37-35	18,674* 21.046*
73	Fri.	03-25-77	Chicago	New York Knicks	105	87	38-35	17,844*
74	Sun.	03-27-77	Chicago	Cleveland	95	90	39-35	19,757*
75	Tues.	03-29-77	Chicago	Philadelphia	113	119	39-36	20,578*
76 77	Wed. Fri.	03-30-77 04-01-77	Hartford, Conn. Chicago	Boston Denver	88 107	90 97	39-37 40-37	11,089 20,231*
78	Sun.	04-01-77	New Orleans	New Orleans	107	82	40-37	7,114
79	Tues.	04-05-77	Chicago	Buffalo	91	89	42-37	15,976
80	Wed.	04-06-77	Washington	Washington	96	97	42-38	14,259
81 82	Fri. Sun.	04-08-77 04-10-77	Chicago Buffalo	Houston Buffalo	113 120	109 99	43-38 44-38	21,652* 3,534
UL.	oun.	04 10 77	Dullulo	Junulo	ILU	uu	*** 00	0,004



LEFT TO RIGHT: (front row): John Mengelt, Wilbur Holland, Assistant Coach Gene Tormohlen, Managing Partner Jonathan Kovler, Chairman of Executive Committee Arthur M. Wirtz, Head Coach Ed Badger, Trainer Doug Atkinson, Tom Kropp. (back row): John Laskowski, Scott May, Phil Hicks, Mickey Johnson, Artis Gilmore, Tom Boerwinkle, Cliff Pondexter, Jack Marin, Keith Starr, (Inset) Capt. Norm Van Lier.

DRAFT: First round, Scott May (Indiana); second round, Willie Smith (Missouri) ... acquired Artis Gilmore for \$1,000,000 in ABA dispersal draft.

RECORD: 44-38 (THIRD PLACE)

REGULAR SEASON: Ed Badger named Head Coach ... May and Marin missed beginning of season due to injuries ... suffered a club-record 13-game losing streak (10/29/76 to 12/04/76) ... acquired Mengelt from Detroit for cash ... average attendance 11,625 ... nicknamed "Miracle on Madison Street" as Bulls won 20 of final 24 games ... during stretch from 02/18/77 through 04/10/77. Bulls sold out Stadium nine of last 10 games ... defeated L.A. Lakers 102-86 before largest Stadium crowd in Bulls history (21,046 on 03/22/77) ... led NBA defensively for third straight year, yielding an average of 98.0 points per game.

PLAYOFFS: Eliminated 1-2 by eventual NBA Champion Portland Trail Blazers.

HONORS: May named to All-Rookie Team ... Van Lier picked to NBA West All-Star Team ... Gilmore led team in scoring (18.6) and rebounding (13.0).

1977/78 CHICAGO BULLS

GAME	DAY	DATE	PLACE	TEAM	BULLS	OPP.	W-L	ATTEN.
1	Tues.	10-18-77	Cleveland	Cleveland	91	88	1-0	15.192
2	Wed.	10-19-77	Houston	Houston	107	103	2-0	8,420
3	Fri.	10-21-77	Chicago	Indiana	122	119	3-0	14,082
4	Sat.	10-22-77	Milwaukee	Milwaukee	95	113	3-1	10,938
5	Tues.	10-25-77	Chicago	Golden State	98	105	3-2	13,132
6	Sat.	10-29-77	Chicago	Seattle	101	97	4-2	12,871
7 8	Tues. Wed.	11-01-77 11-02-77	New Orleans Philadelphia	New Orleans Philadelohia	88 103	99 102	4-3 5-3	10,689 12.010
9	weu. Fri.	11-04-77	Chicago	Buffalo	92	102	5-4	10,214
10	Sat.	11-05-77	Chicago	Phoenix	111	94	6-4	13,424
11	Tues.	11-08-77	Chicago	Houston	117	104	7-4	12,417
12	Fri.	11-11-77	New Jersey	New Jersey	89	91	7-5	4,953
13	Sat.	11-12-77	Buffalo	Buffalo	103	106	7-6	6,178
14	Fri.	11-18-77	Phoenix	Phoenix	101	103	7-7	12,543
15	Sun.	11-20-77	Los Angeles	Los Angeles	102	80	8-7	10,258
16 17	Wed. Fri.	11-23-77 11-25-77	Portland Seattle	Portland Seattle	111 106	116 89	8-8 9-8	12,666 9,384
18	Tues.	11-29-77	Chicago	New Orleans	95	87	10-8	13,286
19	Wed.	11-30-77	Boston	Roston	92	98	10-9	8,169
20	Fri.	12-02-77	Indianapolis	Indiana	107	102	11-9	12,004
21	Sat.	12-03-77	Chicago	Cleveland	111	97	12-9	14,928
22	Tues.	12-06-77	Chicago	Washington	116	108	13-9	10,093
23	Thur.	12-08-77	Chicago	New Jersey	104	78	14-9	7,547
24	Sat.	12-10-77 12-13-77	Chicago	San Antonio	121	119 96	15-9 16-9	15,483
25 26	Tues. Wed.	12-14-77	Chicago San Antonio	Denver San Antonio	99 108	116	16-10	15,211 8,447
27	Fri.	12-16-77	Chicago	Philadelphia	115	110	17-10	19,998*
28	Sat.	12-17-77	New York	New York	103	112	17-11	14.079
29	Tues.	12-20-77	Chicago	Atlanta	94	86	18-11	7,784
30	Thur.	12-22-77	Kansas City	KC-Omaha	110	113	18-12	7,590
31	Fri.	12-23-77	Chicago	Detroit	107	108	18-13	11,578
32	Tues.	12-27-77	Chicago	Portland	115	106	19-13	19,999*
33 34	Wed. Fri.	12-28-77 12-30-77	Philadelphia Chicago	Philadelphia (OT) Boston	125 102	129 97	19-14 20-14	18,276 18,124*
35	Sun.	01-01-78	Seattle	Seattle	96	114	20-14	11,419
36	Tues.	01-03-78	Portland	Portland	90	92	20-16	12,666
37	Wed.	01-04-78	Oakland	Golden State	94	115	20-17	9,757
38	Fri.	01-06-78	Chicago	New York	97	99	20-18	12,619
39	Sun.	01-08-78	Denver	Denver	104	109	20-19	16,422
40	Tues.	01-10-78	Chicago	Los Angeles	110	106	21-19	16,843
41 42	Fri. Sun.	01-13-78 01-15-78	Chicago Detroit	Milwaukee Detroit	128 107	111 101	22-19 23-19	15,524 4,945
42	Tues.	01-13-76	Chicago	Indiana	107	104	24-19	4,545 8,619
44	Thur.	01-19-78	Louisville, Ky.	Atlanta	105	95	25-19	2,219
45	Sun.	01-22-78	Milwaukee	Milwaukee	90	112	25-20	10,938
46	Tues.	01-24-78	Chicago	Denver	131	114	26-20	15,538
47	Thur.	01-26-78	Washington	Washington	107	135	26-21	7,442
48	Sat.	01-28-78	New York	New York	96	108	26-22	18,263
49 50	Tues. Wed.	01-31-78 02-01-78	Chicago New Orleans	Atlanta (OT) New Orleans	106 111	103 117	27-22 27-23	12,239 10,214
51	Fri.	02-03-78	Chicago	San Antonio	110	107	28-23	14,119
52	Tues.	02-07-78	Chicago	Philadelphia	108	106	29-23	19,593*
53	Wed.	02-08-78	Houston	Houston	101	105	29-24	8,485
54	Fri.	02-10-78	Kansas City	KC-Omaha	93	106	29-25	8,460
55	Sat.	02-11-78	Chicago	KC-Omaha	90	95	29-26	12,209
56	Sun.	02-12-78	Indianapolis	Indiana	94	111	29-27	11,867
57 58	Tues. Fri.	02-14-78 02-17-78	Chicago Chicago	New Orleans Seattle	102 98	95 106	30-27 30-28	10,106 17,211
59	Sat.	02-17-76	San Antonio	San Antonio	103	124	30-20	9,000
60	Mon.	02-20-78	Chicago	Cleveland	106	95	31-29	9,479
61	Tues.	02-21-78	Chicago	Los Angeles	104	106	31-30	13,374
62	Fri.	02-24-78	Chicago	Milwaukee (OT)	109	112	31-31	16,254
63	Sun.	02-26-78	Chicago	Portland	99	100	31-32	18,751*
64	Tues.	02-28-78	Chicago	Phoenix	126	115	32-32	14,713
65 66	Sun. Thur.	03-05-78 03-09-78	Oakland Phoenix	Golden State Phoenix	96 103	95 112	33-32 33-33	10,849 11.748
67	Fri.	03-10-78	Los Angeles	Los Angeles	109	115	33-34	13.594
68	Sun.	03-12-78	Denver	Denver	95	98	33-35	17,053
69	Tues.	03-14-78	Chicago	Golden State	96	103	33-36	10,332
70	Thur.	03-16-78	Chicago	Washington	111	107	34-36	11,972
71	Fri.	03-17-78	Chicago	New York	129	117	35-36	17,424*
72	Sun.	03-19-78	Detroit	Detroit	92	112	35-37	4,546
73 74	Tues. Wed.	03-21-78 03-22-78	Chicago New Jersey	Houston Now Jareau	101 99	99 105	36-37 36-38	9,817 4,160
74 75	weu. Fri.	03-24-78	New Jersey Boston	New Jersey Boston	99 97	96	36-38 37-38	4,160 13,659
76	Sun.	03-26-78	Cleveland	Cleveland	78	95	37-39	9,086
77	Tues.	03-28-78	Chicago	KC-Omaha	105	128	37-40	9,186
78	Fri.	03-31-78	Chicago	Detroit	117	107	38-40	8,821
79	Sat.	04-01-78	Buffalo	Buffalo	110	102	39-40	4,486
80	Tues.	04-04-78	Chicago	Boston	116	104	40-40	11,732
81 82	Fri.	04-07-78	Chicago Atlanta	Buffalo Atlanta	103 85	113 99	40-41 40-42	12,153
02	Sun.	04-09-78	Alldilld	Atlanta	80	99	40-42	5,213



LEFT TO RIGHT: (front row): Tate Armstrong, Wilbur Holland, Trainer Doug Atkinson, Managing Partner Jonathan Kovler, Chairman of Executive Committee Arthur M. Wirtz, Head Coach Ed Badger, Assistant Coach Jerry Sloan, Co-Capt. Norm Van Lier, John Mengelt. (back row): Steve Sheppard, Scott May, Mark Landsberger, Jim Ard, Co-Capt. Artis Gilmore, Tom Boerwinkle, Cliff Pondexter, Mickey Johnson, Nick Weatherspoon,

DRAFT: First round, Tate Armstrong (Duke): second round, Mike Glenn (Southern Illinois), Steve Sheppard (Maryland) and Mark Landsberger (Arizona State).

RECORD: 40-42 (THIRD PLACE)

REGULAR SEASON: Second season under Head Coach Ed Badger ... biggest home opener in club's history (14,082) watched Bulls defeat Indiana 122-119 ... average attendance soared to record (13,386 average) ... a then team-record 19 straight points (19-0) vs. New Jersey in 104-78 win (12/08/77) ... at All-Star break Bulls owned 29-23 record (seventh best overall) ... May missed final 23 games of the season recovering from left knee surgery.

PLAYOFFS: Failed to qualify.

HONORS: Gilmore selected to NBA West All-Star Team ... Gilmore led club in scoring (22.9) and rebounding (13.1).

1978/79 CHICAGO BULLS

Fit	GAME	DAY	DATE	PLACE	TEAM	BULLS	OPP.	W-L	ATTEN.
2 Sint Di-3-78 Portfield Portfield 188 97 1-1 12858 1-1 12858 1-1									
The color of the									
State	3	Tues.	10-17-78	San Diego	San Diego				4,944
Times									
Fig. 10 27-76 Chicago Phonix (UI) 10 15 1-6 7.807	b								
St.									
Wed									
H	9		10-31-78	New Orleans		92			6,254
Sat.									
Tues. 1-10-78 Diricago Les Angeles 111 112 2-11 1.978 145									
Fri. 1-11-73 Deltonia Del									
Fig. Weld. 1-5-73	14		11-10-78	Detroit	Detroit				9,378
Fri.									
18					HOUSION Coldon State				
19									
22	19	Wed.			Seattle	96	98	4-15	13,253
22 Tues. 1-29-78 Chicago Phoenix 24 12 5-15 7,265									
23									
24 Tues. 12-15-78 Chicago Philadelphia 98 91 94-16 16372									
25									
22 Tues. 2-12-78 Chicago Golden State 99 94 11-16 8,837				Chicago					10,017
28									
29 Sat. 2-16-78 Chicago Cleveland 108 100 2-17 8,783 100 11 17 2-18 10,901 13 11 11 12 18 10,901 13 11 11 12 18 10,901 13 13 18 13 13 18 13 13									
Sun. 2-17-18									
September 1988 19									
33 Fri. 12.27-18 Chicagon San Autonion 92 III3 13-20 10.735 34 Tues. 12.57-18 San Diegop 199 II5 13-20 8.582 35 Thur. 12.29-18 Denver Denver III 107 14-21 14.514 36 Fri. 12.29-18 Chicago Denver 123 III 17 15-21 16.587 37 Tues. 04.27-19 Washington Washington 66 109 15-22 7.578 38 Wed. 01-137-19 Philadelphila Philadelphila 98 III 15-23 8.629 39 Fri. 01-15-79 Chicago Milwaukee 124 III 15-23 8.629 40 Tues. 01-09-79 Chicago Golden State 101 103 16-24 112.52 41 Wed. 01-10-78 New Jersey New Jersey 120 III 103 16-24 7.123 42 Fri. 01-12-79 Chicago Alfanta 93 100 17-25 9.124 43 Sun. 01-47-78 Chicago Alfanta 93 100 17-25 9.124 44 Wed. 01-10-78 New Jersey New Jersey 120 III 17-24 3.075 45 Sat. 01-97-79 Chicago Alfanta 93 100 17-25 9.124 46 Sun. 01-12-79 Chicago Washington 102 III 17-27 8.528 46 Sun. 01-27-79 Chicago Washington 102 III 17-27 8.524 47 Tues. 01-27-79 Chicago Seattle 101 II 17-27 8.524 48 Fri. 01-12-79 Chicago Seattle 101 II 17-72 8.524 48 Fri. 01-12-79 Chicago Seattle 101 II 17-72 8.524 49 Sun. 01-27-79 Chicago Seattle 101 II 17-72 8.524 49 Sun. 01-27-79 Chicago Seattle 101 II 17-72 8.524 49 Sun. 01-27-79 Chicago Seattle 101 II 17-72 8.524 49 Sun. 01-27-79 Chicago Bistin 100 90 II 18-29 8.645 50 Tues. 01-29-79 Chicago Bistin 100 90 II 18-29 8.645 51 Tues. 01-29-79 Chicago Bistin 100 90 II 18-29 8.645 52 Fri. 01-02-79 Chicago Philadelphila 105 II 18-30 8.523 51 Tues. 01-29-79 Chicago Philadelphila 105 II 18-30 8.523 52 Fri. 01-02-79 Chicago Philadelphila 105 II 18-30 8.523 53 Tues. 02-01-79 Chicago Philadelphila 105 II 18-30 8.523 54 Fri. 02-01-79 Chicago Philadelphila 105 II 17-7 20-33 6.391 55 Tues. 01-29-79 Chicago Philadelphila 105 II 18-30 8.523 52 Fri. 02-02-79 Chicago Philadelphila 105 II 18-30 8.523 53 Tues. 02-01-79 Chicago Philadelphila 105 II 18-30 8.523 54 Fri. 02-02-79 Chicago Philadelphila 105 II 18-30 8.525 55 Tues. 02-01-79 Chicago Philadelphila 105 II 18-30 8.525 56 Tues. 02-01-79 Chicago Philadelphila 105 II 18-22 8.586 57 Fri. 02-01-79 Chicago Philadelphila 105 II 18-22 8.586 58 Tues. 02-01-									
Tues. 12-28-78 San Diego San Diego 199 115 13-21 8.582									
195									
Tues.									
Section									
Fit									
Tues									
Med. OH-07-95 New Iersey New Iersey 120 116 T-24 3,075									
A3 Sun. 01-14-78 Milwaukee Milwaukee 99 104 17-26 10,338 A4 Fri. 01-19-79 Chicago Seartle 101 107 17-28 8,528 A5 Sat. 01-20-79 Chicago Seartle 101 107 17-28 8,945 A6 Sun. 01-21-79 Cleveland Cleveland 93 94 17-29 7,603 A7 Tues. 01-25-79 Chicago Boston 100 90 18-29 6,347 A8 Fri. 01-26-79 Chicago San Diego 91 107 18-30 8,523 A9 Sun. 01-28-79 Deriver Borner 87 98 18-31 14,165 50 Tues. 01-30-79 Chicago San Antonio (017) 108 112 18-32 7,589 51 Thur. 02-01-79 Chicago San Antonio (017) 108 112 18-32 7,589 52 Fri. 02-02-79 Chicago Philadelphia 105 128 18-33 12,982 53 Tues. 02-06-79 Chicago Indiana 110 107 20-33 6,391 54 Fri. 02-02-79 Chicago Indiana 110 107 20-33 6,391 55 Sun. 02-11-79 Chicago Indiana 110 107 20-33 6,391 55 Sun. 02-11-79 Chicago Deriver 94 104 20-36 7,483 55 Sun. 02-11-79 Chicago Deriver 94 104 20-36 7,483 55 Tues. 02-37-8 Chicago Deriver 94 104 20-36 7,483 56 Tues. 02-13-79 Chicago Deriver 94 104 20-36 7,441 56 Sun. 02-18-79 Chicago Deriver 94 104 20-36 7,441 58 Sun. 02-18-79 Chicago Deriver 94 104 20-36 7,441 58 Sun. 02-18-79 Chicago Deriver 94 104 20-36 7,441 57 Fri. 02-16-79 Chicago Deriver 94 104 20-36 7,441 58 Sun. 02-18-79 Chicago Deriver 99 97 22-37 7,051 59 Tues. 02-25-79 Chicago Deriver 99 97 22-37 7,051 60 Fri. 02-37 Shear Sh	41					120		17-24	3,075
44 Fri. 01-19-78 Chicago Seattle 101 107 17-28 8,845 45 Sat. 01-20-79 Chicago Seattle 101 107 17-28 8,845 46 Sun. 01-21-78 Chicago Seattle 101 107 17-28 8,845 47 Tues. 01-23-79 Chicago Boston 100 90 18-29 6,347 48 Fri. 01-28-79 Chicago San Diego 91 107 18-90 6,523 49 Sun. 01-28-79 Chicago San Diego 91 107 18-90 6,523 49 Sun. 01-28-79 Chicago San Antonio (07) 108 112 18-32 7,589 50 Tues. 01-30-73 Chicago Philadelphia 105 128 18-33 12,185 51 Thur. 02-01-79 Chicago Philadelphia 105 128 18-33 7,218 52 Fri. 02-02-79 Chicago New Orleans 116 10 10 19-33 7,218 53 Tues. 02-08-79 Chicago Indiana 110 107 20-33 6,391 54 Fri. 02-09-79 Chicago Deriver 94 104 20-36 7,463 57 Fri. 02-08-79 Chicago Deriver 94 104 20-36 7,463 57 Fri. 02-18-79 Chicago Deriver 94 104 20-36 7,463 57 Fri. 02-18-79 Chicago Deriver 94 104 20-36 7,463 57 Fri. 02-18-79 Chicago Deriver 94 104 20-36 7,463 57 Fri. 02-18-79 Chicago Deriver 94 104 20-36 7,463 57 Fri. 02-18-79 Chicago Deriver 94 104 20-36 7,463 58 Jun. 02-18-79 Chicago Deriver 94 104 20-36 7,463 59 Tues. 02-20-79 Chicago Deriver 94 104 20-36 7,463 50 Fri. 02-18-79 Chicago Deriver 94 104 20-36 7,463 50 Tues. 02-27-79 Chicago Deriver 94 104 20-36 7,463 51 Tues. 02-27-79 Chicago Deriver 94 104 20-36 7,463 51 Tues. 02-27-79 Chicago Deriver 94 107 107 104 21-36 7,141 58 Sun. 02-18-79 Chicago Civeland 99 97 22-37 7,051 50 Fri. 02-08-79 Chicago Civeland 108 117 22-39 6,724 51 Sun. 02-28-79 Chicago Civeland 108 117 22-39 6,724 52 Tues. 02-27-79 Chicago Civeland 108 117 22-39 6,724 53 Wed. 02-28-79 Chicago Civeland 108 117 22-39 6,724 54 Sat. 03-08-79 Phoenix 177 130 22-34 10,285 55 Sun. 03-18-79 Chicago Civeland 108 117 22-39 6,724 55 Sun. 03-18-79 Chicago Civeland 108 117 22-39 6,724 56 Tues. 02-28-79 Chicago Civeland 108 117 22-39 6,724 56 Tues. 02-28-79 Chicago Civeland 108 117 22-39 6,724 57 Sun. 03-18-79 Chicago New Orleans 105 114 28-46 8,559 58 Fri. 03-18-79 Chicago New Orleans 106 122 28-48 8,510 58 Fri. 03-18-79 Chicago New Orleans 106 122 28-48 8,510 59 Fri. 03-18-79 New Orleans 116 109 107									
46 Sun. 01-20-78 Chicago Seattle 101 107 17-28 8.945 46 Sun. 01-21-79 Chicago Boston 100 90 18-29 7.603 47 Tues. 01-23-79 Chicago Boston 100 90 18-29 6.347 48 Fri. 01-26-79 Chicago San Diego 91 07 18-30 8.523 49 Sun. 01-28-79 Chicago San Denver Denver 87 98 18-31 14,165 50 Tues. 01-30-79 Chicago San Antonio (0T) 108 112 18-32 7.588 51 Thur. 02-01-79 Chicago New Ordens 116 110 19-33 7.216 52 Fri. 02-02-79 Chicago New Ordens 116 110 19-33 7.216 53 Tues. 02-06-79 Chicago New Ordens 116 110 19-33 7.216 53 Tues. 02-06-79 Chicago Indiana 110 107 20-33 6.391 54 Fri. 02-03-79 Chicago Indiana 110 107 20-33 6.391 55 Sun. 02-11-78 Indianapolis Indiana 108 110 107 20-33 6.391 55 Sun. 02-11-79 Chicago Denver 94 104 20-36 7.465 55 Sun. 02-11-79 Chicago Denver 94 104 20-36 7.465 55 Sun. 02-11-79 Chicago New York 107 104 21-36 7.141 58 Sun. 02-18-79 Chicago Denver 94 104 20-36 7.465 7.765 57 Fri. 02-16-79 Chicago New York 107 104 21-36 7.141 58 Sun. 02-18-79 Chicago New York 107 104 21-36 7.141 58 Sun. 02-18-79 Chicago New York 107 104 21-36 7.141 58 Sun. 02-18-79 Chicago New York 107 104 21-36 7.141 58 Sun. 02-18-79 Chicago New York 107 104 21-36 7.141 58 Sun. 02-18-79 Chicago New York 107 104 21-36 7.141 58 Sun. 02-18-79 Chicago New York 107 104 21-36 7.141 58 Sun. 02-18-79 Chicago New York 107 104 21-36 7.141 58 Sun. 02-18-79 Chicago Denver 94 104 20-36 7.463 59 Tues. 02-20-79 Chicago Denver 104 21-36 7.141 58 Sun. 02-18-79 Chicago New Ordens 102 111 22-38 6.130 61 Sun. 02-28-79 Chicago Denver 104 21-36 7.141 52-39 6.724 52-30 52									
AB									
AB									
49 Sun. 01-28-73 Denver Denver 87 98 18-31 14,165 50 Tues. 01-30-79 Chicago San Antonio (0T) 108 112 18-32 7,588 51 Thur. 02-02-79 Chicago Philadelphia 105 128 18-33 12,892 52 Fri. 02-02-79 Chicago New Orleans 116 110 19-33 7,216 53 Tues. 02-08-79 Chicago Indiana 110 107 20-33 6,391 54 Fri. 02-09-79 Chicago Kansas Ciry 111 124 20-34 10,972 55 Sun. 02-14-78 Indianapolis Indiana 108 110 20-34 10,972 56 Tues. 02-18-79 Chicago Denver 94 104 20-34 10,972 56 Tues. 02-13-79 Chicago New York 107 104 21-36 7,141 <td></td> <td></td> <td></td> <td></td> <td></td> <td></td> <td></td> <td></td> <td></td>									
50 Tues. 01-30-78 Chicago San Antonio (0T) 108 112 18-32 7.588 51 Thur. 02-01-79 Chicago Philadelphia 105 128 18-33 12,892 52 Fri. 02-02-79 Chicago New Orleans 116 110 19-33 7.216 53 Tues. 02-06-79 Chicago Indiana 110 107 20-33 6.391 54 Fri. 02-09-79 Chicago Kansas City 111 124 20-34 10,972 55 Sun. 02-11-79 Indianapolis Indiana 108 110 20-35 10,448 56 Tues. 02-13-79 Chicago Deriver 9.4 104 20-36 7.465 7.765 7									
Signature Sign									
53 Tues. Q2-06-78 Chicago Indiana 110 107 20-33 6.391 54 Fri. Q2-09-79 Chicago Kansas City 111 124 20-34 10.972 55 Sun. Q2-13-79 Indianapolis Indiana 108 110 20-35 10.448 56 Tues. Q2-13-79 Chicago Denver 94 104 20-36 7.463 57 Fri. Q2-16-79 Chicago New York 107 104 21-36 7.141 58 Sun. Q2-18-79 Chicago New York 107 130 21-37 14.193 59 Tues. Q2-20-79 Chicago Purlland 99 97 22-37 7.051 60 Fri. Q2-23-79 New Orleans New Orleans 102 111 22-38 6.130 61 Sun. Q2-25-79 Chicago Cleveland 108 117 22-39 6.724 62 Tues. Q2-27-79 Chicago Detroit 124 117 23-39 7.77 63 Wed. Q2-26-79 Washington Washington 13 124 23-40 10.839 64 Sat. Q3-13-79 Affanta Affanta 101 119 23-41 12.671 65 Thur. Q3-09-79 Chicago Cheveland 109 107 23-23 23-42 65 Fri. Q3-09-79 Affanta Affanta 101 119 23-41 12.671 65 Thur. Q3-09-79 Chicago Cheveland 107 108 23-42 10.256 65 Fri. Q3-09-79 Chicago Cheveland 107 108 23-42 10.256 66 Fri. Q3-09-79 Chicago Cheveland 101 119 23-44 12.671 67 Sun. Q3-11-79 Dokkend Golden State 109 107 25-42 10.256 68 Tues. Q3-13-79 Chicago New Jersey 105 102 26-42 6.276 69 Fri. Q3-16-79 Houston 118 124 26-43 9.574 70 Sat. Q3-17-79 Chicago New Jersey 105 102 26-42 6.276 71 Sun. Q3-18-79 Chicago New Jersey 105 102 26-44 9.574 72 Wed. Q3-27-79 Indianapolis Indiana 105 114 26-45 9.298 73 Fri. Q3-28-79 Philadelphia Philadelphia 96 112 28-49 9.510 74 Sat. Q3-27-79 Chicago New Jersey 88 99 29-47 4.305 75 Sun. Q3-28-79 Philadelphia Philadelphia 96 112 28-49 9.510 76 Tues. Q3-27-79 Chicago Milwaukee 99 108 29-50 6.977									
54 Fri. 02-09-78 Chicago Kanasa City 111 124 20-34 10,372 55 Sun. 02-18-79 Indianapolis Indiana 108 110 20-35 10,448 56 Tues. 02-18-79 Chicago Deriver 94 104 20-36 7,463 57 Fri. 02-18-79 Chicago New York 107 104 21-36 7,463 58 Sun. 02-18-79 Kanasa City May 107 130 22-37 1,4133 59 Tues. 02-20-79 Chicago Purlland 99 97 22-37 7,051 60 Fri. 02-23-79 New Orleans 102 111 22-38 6,130 61 Sun. 02-25-79 Chicago Cleveland 108 117 22-33 7,727 62 Tues. 02-27-79 Washington 113 124 23-40 10,839 64 Sat.									
Description									
Fig. Color									
58 Sun. 02-18-79 Kansas City Kansas City 107 130 21-37 14/183 59 Tues. 02-20-79 Chicago Porfleand 99 97 22-37 7,051 60 Fri. 02-25-79 Chicago Cleveland 108 117 22-39 6,724 62 Tues. 02-25-79 Chicago Detroit 124 117 23-39 7,727 63 Wed. 02-28-79 Washington Washington 113 124 23-40 10,839 64 Sat. 03-03-79 Affanta 101 119 23-41 12,677 65 Thur. 03-08-79 Phoenix Phoenix 10 119 23-42 10,226 66 Fri. 03-09-79 Los Angeles Los Angeles 102 92 24-42 10,356 67 Sun. 03-11-79 Oakland Golden State 109 107 25-42 10,226						94			
Fig. Fig. Class									
60 Fri. 02-23-79 New Örleans New Orleans 102 111 22-38 6,130 61 Sun. 02-25-79 Chicago Cleveland 108 117 22-39 6,724 62 Tues. 02-27-79 Chicago Detroit 124 117 23-39 7,727 63 Wed. 02-28-79 Washington Washington 113 124 23-40 10.839 64 Sat. 03-03-79 Aflanta Aflanta 101 119 23-41 12,671 65 Thur. 03-09-79 Los Angeles 102 92 24-42 10,266 66 Fri. 03-09-79 Los Angeles Los Angeles 102 92 24-42 10,366 67 Sun. 03-13-79 Oakland Golden State 109 107 25-42 10,218 68 Tues. 03-13-79 Chicago New Jersey 105 102 26-42 6,276									
61 Sun. 02-25-78 Chicago Cleveland 108 117 22-39 6.724 62 Tues. 02-27-79 Chicago Detroit 124 117 23-39 7,727 63 Wed. 02-28-79 Washington Washington 113 124 23-40 10.839 64 Sat. 03-03-79 Affanta Affanta 101 119 23-41 12.671 65 Thur. 03-04-79 Phoenik Phoenik 117 132 23-42 10.28 66 Fri. 03-09-79 Los Angeles Los Angeles 102 92 24-42 10.28 67 Sun. 03-11-79 Oakhand Golden State 109 107 25-42 10.216 68 Tues. 03-13-79 Chicago New Jersey 105 102 26-42 26-76 69 Fri. 03-18-79 Houston Houston 118 124 26-43 9.574									
63 Wed. 02-28-78 Washington Washington 113 124 23-40 10.838 64 Sat. 03-03-79 Alfama Alfama 101 119 23-41 12.671 65 Thur. 03-08-79 Phoenix Phoenix 117 132 23-42 10.266 66 Fri. 03-09-79 Los Angeles Los Angeles 102 92 24-42 10.956 67 Sun. 03-18-79 Los Angeles Los Angeles 109 107 25-42 10.218 68 Tues. 03-18-79 Chicago New Jersey 105 102 26-42 62.76 69 Fri. 03-16-79 Houston Hill 118 124 26-42 52.76 70 Sat. 03-17-79 Chicago Seattle 88 106 26-44 9.574 71 Sun. 03-18-79 Kansas City 103 114 26-45 9.288									
64 Sat. 03-03-79 Atlanta Atlanta 101 119 23-41 12,671 65 Thur. 03-08-79 Phoenix Phoenix 117 132 23-42 10,126 66 Fri. 03-09-79 Los Angeles 102 92 24-42 10,950 67 Sun. 03-11-79 Oskland Golden State 109 107 25-42 10,216 68 Tues. 03-13-79 Chicago New Jersey 105 102 26-42 26-42 26-75 69 Fri. 03-18-79 Chicago New Jersey 105 102 26-42 26-43 9,74 70 Sat. 03-17-79 Chicago Seathe 88 106 26-44 8,974 71 Sun. 03-18-79 Kansas City Kansas City 103 114 26-45 9,289 72 Wed. 03-27-79 Indianapolis Indiana 105 114 26-45									
65 Thur. 03-08-79 Phoenix Phoenix 117 132 23-42 10,286 66 Fri. 03-09-79 Los Angeles Los Angeles 102 92 24-42 10,286 67 Sun. 03-13-79 Oakland Golden State 109 107 25-42 10,218 68 Tues. 03-13-79 Chicago New Jersey 105 102 26-42 6,276 69 Fri. 03-16-79 Houston Houston 118 124 26-43 9,574 70 Sat. 03-17-79 Chicago Seattle 88 106 26-44 8,974 71 Sun. 03-18-79 Kansas City Kansas City 103 114 26-45 9,298 72 Wed. 03-21-79 Chicago New Orleans 116 99 27-46 9,427 74 Sat. 03-24-79 New York New York (20T) 148 143 28-46 11									
66 Fri. 03-09-79 Los Angeles Los Angeles 102 92 24-42 10,950 67 Sun. 03-11-79 Oakland Golden State 109 107 25-42 10,218 68 Tues. 03-16-79 Chicago New Jersey 105 102 26-42 8,276 69 Fri. 03-16-79 Houston 118 124 26-43 9,574 70 Sat. 03-17-79 Chicago Seattle 88 106 26-44 9,574 71 Sun. 03-18-79 Kansas City 403 114 26-45 9,298 72 Wed. 03-27-79 Indianapolis Indiana 105 114 26-46 8,558 73 Fri. 03-28-79 New Ork New York 100 148 143 28-46 11,256 75 Sun. 03-25-79 New Jersey New Jersey 88 99 28-47 4,305									
68 Tues. 03-13-79 Chicago New Jersey 105 102 26-42 2.76 69 Fri. 03-16-79 Houston Houston 118 124 26-43 9.574 70 Sat. 03-17-79 Chicago Seattle 88 106 26-44 8.974 71 Sun. 03-18-79 Kansas City 103 114 26-45 9.298 72 Wed. 03-21-79 Indianapolis Indiana 105 114 26-45 9.58 73 Fri. 03-22-79 Chicago New Ork Cept 18 143 29-46 9.427 74 Sat. 03-24-79 New York New York Cept 148 143 29-46 11.256 75 Sun. 03-25-79 New Jersey New Jersey 88 99 29-47 4,305 76 Tues. 03-22-79 Philadelphia 96 112 28-48 6,320 77 <									
69 Fri. 03-16-79 Houston Houston 118 124 26-43 5.574 70 Sat. 03-17-78 Chicago Seattle 88 106 26-44 8.9.74 71 Sun. 03-18-79 Kansas City Kansas City 103 114 26-45 9.298 72 Wed. 03-27-79 Indianapolis Indiana 105 114 26-46 8.558 73 Fri. 03-24-79 Chicago New Oranas 116 99 27-46 9.427 74 Sat. 03-24-79 New York New York (2017) 148 143 28-46 11.256 75 Sun. 03-25-79 New Irstey New Versey 88 99 28-47 4,305 76 Tues. 03-27-79 Chicago Houston 116 122 28-48 6.320 77 Wed. 03-28-79 Philadelphia Philadelphia 96 112 28-48 6.320 78 Fri. 03-30-79 Boston Boston 121 055 29-49 9.151 79 Sat. 03-30-79 Chicago Milwaukee 99 108 29-50 6.977 80 Tues. 04-30-79 Chicago Milwaukee 99 108 29-50 6.977 81 Fri. 03-30-79 Chicago Milwaukee 99 108 29-50 6.977 80 Tues. 04-40-79 Chicago Washington 128 114 30-51 7.558									
70 Sat. 03-17-79 Chicago Seattle 88 106 26-44 9,374 71 Sun. 03-18-79 Kansas City 103 114 26-45 9,298 72 Wed. 03-27-79 Indianapolis 105 114 26-46 8,559 73 Fri. 03-23-79 Chicago New Orleans 116 99 27-46 9,427 74 Sat. 03-24-79 New York New Vork (20T) 148 143 28-46 11,256 75 Sun. 03-25-79 New Jersey New Jersey 88 99 28-47 4,305 76 Tues. 03-27-79 Chicago Houston 116 122 28-48 6,320 77 Wed. 03-28-79 Philadelphia Philadelphia 96 112 28-49 8,510 78 Fri. 03-30-79 Boston Boston 121 105 29-49 9,151 79									
71 Sun. 03-18-79 Kansas City Kansas City 103 114 26-45 9.289 72 Wed. 03-21-79 Indianapolis Indiana 105 114 26-45 9.289 173 Fri. 03-23-79 Chicago New Orleans 116 99 27-46 94-27 174 Sat. 03-24-79 New York New York (20T) 148 143 28-46 11.256 175 Sun. 03-25-79 Chicago Houston 116 122 28-48 6.320 176 Tues. 03-27-79 Chicago Houston 116 122 28-48 6.320 177 Wed. 03-28-79 Philadelphia Philadelphia 96 112 28-49 8.510 178 Fri. 03-30-79 Boston Boston 121 105 28-49 9.151 178 Fri. 03-30-79 Chicago Milwaukee 99 108 29-50 6.977 180 108: 04-03-79 Chicago Milwaukee 99 108 29-50 6.977 180 108: 04-03-79 Chicago Washington 128 114 30-51 7.558 1120 1120 1120 1120 1120 1120 1120 112									
72 Wed. 03-21-79 Indianapolis Indiana 105 114 26-46 8,558 73 Fri. 03-23-79 Chicago New Orlach 116 99 27-46 9,427 74 Sat. 03-24-79 New York New York (20T) 148 143 28-46 11256 75 Sun. 03-25-79 New Jersey New Jersey 88 99 28-47 4,305 76 Tues. 03-27-79 Chicago Houston 116 122 28-48 6,320 77 Wed. 03-28-79 Philadelphia Philadelphia 96 112 28-49 9,510 78 Fri. 03-30-79 Buston Boston 121 105 29-49 9,151 79 Sat. 03-31-79 Chicago Milwaukee 99 108 29-50 5,377 80 Tues. 04-06-79 Chicago Washington 128 114 30-51 7,558 <td>71</td> <td></td> <td></td> <td>Kansas City</td> <td></td> <td></td> <td></td> <td>26-45</td> <td></td>	71			Kansas City				26-45	
74 Sat. 03-24-78 New York New York (20T) 148 143 28-46 11.256 75 Sun. 03-25-79 New Jersey New Jersey 88 99 28-47 4,305 76 Tues. 03-27-79 Chicago Houston 116 122 28-48 6,320 77 Wed. 03-28-79 Philadelphia Philadelphia 96 112 28-49 8,510 78 Fri. 03-30-79 Boston Boston 121 105 29-49 9,151 79 Sat. 03-31-79 Chicago Milwaukee 99 108 29-50 6,977 80 Tues. 04-03-79 Chicago Los Angeles 95 97 29-51 8,120 81 Fri. 04-04-679 Chicago Washington 128 114 30-51 7,558	72	Wed.	03-21-79	Indianapolis	Indiana	105	114	26-46	8,558
75 Sun. 03-25-79 New Jersey New Jersey 88 99 28-47 4,305 76 Tues. 03-27-79 Chicago Houston 116 122 28-48 6,320 77 Wed. 03-28-79 Philadelphia Philadelphia 96 112 28-49 8,510 78 Fri. 03-30-79 Boston Boston 121 105 29-49 9,151 79 Sat. 03-31-79 Chicago Milwauke 99 108 29-50 5,377 80 Tues. 0-403-79 Chicago Los Angeles 95 97 29-51 8,120 81 Fri. 0-406-79 Chicago Washington 128 114 30-51 7,558									
76 Tues. 03-27-79 Chicago Houston 116 122 28-48 6.320 77 Wed. 03-28-79 Philadelphia Philadelphia 96 112 28-49 8,510 78 Fri. 03-30-79 Boston Boston 121 105 29-49 9,151 79 Sat. 03-31-79 Chicago Milwaukee 99 108 29-50 6,977 80 Tues. 04-03-79 Chicago Los Angeles 95 97 29-51 8,120 81 Fri. 04-06-79 Chicago Washington 128 114 30-51 7,558									
77 Wed. 03-26-79 Philadelphia Philadelphia 96 112 28-49 8,510 78 Fri. 03-30-79 Boston 121 105 29-49 9,510 79 Sat. 03-31-79 Chicago Milwaukee 99 108 29-50 6,977 80 Tues. 04-103-79 Chicago Los Angeles 95 97 29-51 8,120 81 Fri. 04-106-79 Chicago Washington 128 114 30-51 7,558									
79 Sat. 03-31-79 Chicago Milwaukee 99 108 29-50 6,977 80 Tues. 04-03-79 Chicago Los Angeles 95 97 29-51 8,120 81 Fri. 04-06-79 Chicago Washington 128 114 30-51 7,558	77	Wed.	03-28-79	Philadelphia	Philadelphia	96	112	28-49	8,510
80 Tues. 04-03-79 Chicago Los Angeles 95 97 29-51 8,120 81 Fri. 04-06-79 Chicago Washington 128 114 30-51 7,558									
81 Fri. 04-06-79 Chicago Washington 128 114 30-51 7,558			U3-31-/9 na en.					29-5U 20 E1	
								30-51	



LEFT TO RIGHT: (front row): Wilbur Holland, Assistant Coach Gene Tormohlen, General Manager Rod Thorn, Head Coach Scotty Robertson, Managing Partner Jonathan Kovler, Trainer Doug Atkinson, Tate Armstrong. (back row): Ollie Johnson, Reggie Theus. John Brown, Mickey Johnson, Artis Gilmore. Scott Llovd. Mark Landsberger. Scott May, John Mengelt.

DRAFT: First round, Reggie Theus (UNLV); second round, Marvin Johnson (New Mexico).

RECORD: 31-51 (FIFTH PLACE)

REGULAR SEASON: Opening day lineup: forwards Mickey Johnson and Mark Landsberger, center Artis Gilmore, guards Wilbur Holland and Reggie Theus ... Tom Boerwinkle unsuccessful in comeback from knee surgery ... Landsberger grabbed team-record 15 offensive rebounds vs. Detroit (11/10/78) ... New Jersey and Bulls set Stadium record for free throws (83) and attempts (104) on 11/11/78 ... defeated Houston 105-91 at Stadium in shortest game ever (1:42) on 12/02/78 ... Gilmore grabbed team-record 25 defensive rebounds vs. San Antonio (12/22/78) ... struggled to win 20 of first 56 games ... fired Head Coach Larry Costello and named Scotty Robertson Interim Coach (02/16/79).

PLAYOFFS: Failed to qualify for second straight year ... named Jerry Sloan Head Coach (04/28/79) ... named Phil Johnson Assistant Coach (06/28/79).

HONORS: Gilmore named to West All-Star Team ... Theus named to NBA All-Rookie Team ... Gilmore led Bulls in scoring (23.7) and rebounding (12.7).

1979/80 CHICAGO BULLS

				SCORE	TOTAL		BULLS	BULLS	OPPONENT	GAME
GAME	DATE	W-L	OPPONENT	BULLS-OPP.	RECORD	SK	HI. SCORER	HI. REBOUNDER	HI. SCORER	ATTEN.
1	Oct. 13	W	@Golden State	102-96 (OT)	1-0	1-W	Gilmore-26	Gilmore-10	Parker-20	7,780
2	Oct. 14	L	@Phoenix	102-112	1-1	1-L	Greenwood-19	Greenwood/Landsberger-13	Davis-20	10,039
3	Oct. 16	L	@Los Angeles	96-105	1-2	2-L	Gilmore-20	Gilmore-13	Abdul-Jabbar-21	15,073
4 5	Oct. 18 Oct. 20	L W	@San Diego	107-111 116-104	1-3 2-3	3-L 1-W	Theus-20 Theus-20	Landsberger-14 Greenwood-11	Free-32 Adams-32	6,844
3 6	Oct. 20 Oct. 21	L	PHOENIX	11 6-104 111-113	2-3 2-4	1-W 1-L	Theus-20 Theus-25	Greenwood-11 Greenwood-8	Auams-32 Rridoeman-26	12,117 10.185
7	Oct. 23	W	NEW JERSEY	108-103	3-4	1-W	Greenwood-20	Greenwood-15	Williamson-30	6,187
8	Oct. 25	ï	aUtah	105-103	3-5	1-1	Sobers-33	Greenwood-11	Dantley-35	5,627
9	Oct. 26	Ĺ	@Portland	93-95	3-6	2-L	Theus-23	Greenwood/Landsberger-9	Owens-25	12,666
10	Oct. 28	L	@Seattle	97-108	3-7	3-L	Sobers-19	Landsberger-9	Williams-26	12,947
11	Oct. 30	L	LOS ANGELES	105-111	3-8	4-L	Sobers-24	Greenwood-16	E. Johnson-24	16,132
12	Nov. 2	L	@Denver	99-113	3-9	5-L	Greenwood-26	Greenwood-12	Issel-24	13,822
13	Nov. 3	L	MILWAUKEE	134-136 (OT)	3-10	6-L	Greenwood-28	Greenwood-16	Johnson-30	13,882
14	Nov. 6	L W	SEATTLE	97-114	3-11	7-L 1-W	Theus-17	Greenwood-9	D. Johnson-30	9,632
15 16	Nov. 9 Nov. 10	L V	SAN DIEGO Portland	107-92 90-94	4-11 4-12	1-W 1-L	Greenwood-29 Theus-23	Greenwood-17 Landsberger-14	Williams-26 Owens-32	8,014 9,206
17	Nov. 13	Ĺ	HOUSTON	127-128	4-12	2-L	Theus-27	Landsberger-9	Malone-45	8,329
18	Nov. 14	ī	@Washington	105-118	4-14	3-L	Greenwood-29	Landsberger-12	Dandridge-30	7,380
19	Nov. 16	Ĺ	@Kansas City #	97-103	4-15	4-L	Theus-17	Landsberger-13	Wdmn/Rbnsn/Brdsng-21	7,865
20	Nov. 17	W	PHILADELPHIA	106-103 (OT)	5-15	1-W	Theus-28	Theus-17	Cheeks-20	19,927*
21	Nov. 20	L	DENVER	91-124	5-16	1-L	Theus-22	Greenwood/Landsberger-11		6,495
22	Nov. 23	W	ATLANTA	103-98	6-16	1-W	Theus-27	Greenwood-14	Drew-26	7,949
23	Nov. 24	L	GOLDEN STATE	101-106	6-17 6-18	1-L	Greenwood-31	Greenwood-13	Parish-22	7,927
24 25	Nov. 27 Nov. 30	L W	@San Diego @Los Angeles	103-128 107-100	6-18 7-18	2-L 1-W	Theus-26 Theus-32	Greenwood-10 Greenwood-10	Free-32 Nixon-30	8,075 11,897
26	Dec. 1	Ľ	@Phoenix	86-99	7-10	1-W	Theus/May-16	Landsberger-13	Robinson/Westphal-17	12,660
27	Dec. 5	Ĺ	aGolden State	90-97	7-20	2-1	Sobers-22	Greenwood/Landsberger-7	Parker-23	5.481
28	Dec. 7	W	@Portland	95-93	8-20	1-W	Theus-23	Greenwood-10	R. Brewer-23	12.666
29	Dec. 9	W	@Seattle	121-112	9-20	2-W	Theus-26	Greenwood/Landsberger-11	Williams-30	17,677
30	Dec. 11	W	PORTLAND	104-93	10-20	3-W	Theus-23	Landsberger-14	R. Brewer-21	6,205
31	Dec. 15	L	WASHINGTON	113-115 (OT)	10-21	1-L	Greenwood-24	Jones-11	Hayes/Ballard-21	9,217
32	Dec. 18	L	LOS ANGELES	118-129	10-22	2-L	Sobers-30	Landsberger-14	Abdul-Jabbar-39	11,049
33 34	Dec. 19	W	@Houston PHOENIX	108-102	11-22 11-23	1-W	Greenwood-27 Theus-29	Landsberger-10	Malone-34	7,503
34 35	Dec. 21 Dec. 22	L W	CLEVELAND	117-127 126-117	11-23 12-23	1-L 1-W	Theus-29 Theus-33	Jones-10 Landsberger-21	Robinson-27 Mitchell-26	5,706 6,274
36	Dec. 26	,,,,,,,,,,,,,,,,,,,,,,,,,,,,,,,,,,,,,,,	@Milwaukee	101-110	12-23	1-1	Theus-23	Greenwood-9	Bridgeman/Johnson-23	10.938
37	Dec. 28	Ĺ	NEW YORK	102-120	12-25	2-L	Theus-33	Greenwood-11	Richardson-26	13,755
38	Jan. 4	W	SAN DIEGO	121-118	13-25	1-W	Theus-26	Landsberger-12	Free-38	10,583
39	Jan. 5	L	@New York	117-124	13-26	1-L	Gilmore-27	Gilmore-11	Knight-34	11,732
40	Jan. 8	W	MILWAUKEE	110-102	14-26	1-W	Gilmore/Mengelt-18	Gilmore-12	Johnson-22	8,256
41	Jan. 10	L	@Kansas City	83-104	14-27	1-L	Greenwood-16	Greenwood-11	McKinney-26	7,189
42	Jan. 11	L	INDIANA	105-110	14-28	2-L	Sobers-26	Jones-14	M. Johnson-28	7,288
43 44	Jan. 13 Jan. 15	W.	@Detroit Kansas City	102-107 111-109	14-29 15-29	3-L <i>1-W</i>	Landsberger-25 Sobers-23	Landsberger-13 Gilmore-16	McAdoo/Money-26	5,138
44 45	Jan. 15 Jan. 16	L	aBoston	104-114	15-29 15-30	1-W	Theus-26	Gilmore/Greenwood-7	Birdsong-35 Archibald-22	5,176 13.032
40 46	Jan. 18	Ĺ	UTAH	104-114 102-107	15-30	2-L	Sobers-27	Greenwood-12	Dantley-33	7.678
47	Jan. 19	W	DENVER	117-108	16-31	1-W	Theus-27	Gilmore/Dietrick-10	Issel-31	8,778
48	Jan. 22	W	DETROIT	145-131	17-31	2-W	Sobers/Greenwood-26		McAdoo/Kelser-25	5,043
49	Jan. 25	W	KANSAS CITY	113-107 (OT)	18-31	3-W	Gilmore-26	Greenwood-16	Gerard-22	6,668
50	Jan. 26	L	@Atlanta	104-109	18-32	1-L	Gilmore-21	Landsberger-11	Johnson-25	15,463
51	Jan. 27	Ĺ	@New Jersey	127-128	18-33	2-L	Gilmore-29	Greenwood-13	Williamson-27	6,345
52	Jan. 29	L	BOSTON	99-103	18-34	3-L	Theus-30	Gilmore-11	Robey-23	18,508*
53 54	<i>Jan. 31</i> Feb. 5	L L	LOS ANGELES @Utah	97-107 106-116	18-35 18-36	4-L 5-L	Sobers-24 Sobers-24	Greenwood-9 Greenwood-11	Wilkes-28 Dantlev-47	14,535 6.450
55	Feh. G	Ĺ	@Denver	111-122	18-37	6-L	Theus-21	Gilmore/Greenwood-8	Issel-32	11,127
56	Feb. 8	Ĺ	PHOENIX	109-113	18-38	7-L	Gilmore-19	Greenwood-10	Bratz-20	10,403
57	Feb. 10	W	@Cleveland	123-117	19-38	1-W	Theus-23	Gilmore-8	K. Carr-32	6,920
58	Feb. 12	W	GOLDEN STATE	100-94	20-38	2-W	Greenwood-26	Gilmore-15	Parish-22	5,982
59	Feb. 13	L	@Milwaukee	101-111	20-39	1-L	Theus-21	Greenwood-9	Bridgeman-32	10,938
60	Feb. 15	L	SAN ANTONIO	124-131	20-40	2-L	Greenwood-30	Greenwood-13	Gervin-28	8,076
61	Feb. 16	L	@Philadelphia	92-100	20-41	3-L	Greenwood-20	Greenwood-10	Erving-24 Knight-26	10,015
62 63	Feb. 17 Feb. 19	L W	@Indiana SEATTLE	100-108 <i>115-106</i>	20-42 21-42	4-L 1-W	Theus-33 Gilmore-23	Greenwood-11 Greenwood-12	Williams-33	10,534 8,112
64	Feb. 20	ľ.	@San Antonio	117-125	21-42	1-L	Theus-24	Gilmore/Greenwood-13	Kenon-24	12,498
65	Feb. 24	W	SAN DIEGO	110-102	22-43	1-W	Greenwood-26	Greenwood-11	Free-35	7,257
66	Feb. 26	W	UTAH	105-85	23-43	2-W	Theus-25	Gilmore-12	Dantley-23	5,417
67	Feb. 29	L	@Seattle	101-108	23-44	1-L	Theus-21	Gilmore-11	Williams-27	24,195
68	Mar. 2	L	@Portland	107-110	23-45	2-L	Theus-25	Greenwood-11	Natt-31	12,666
69	Mar. 5	W	@Golden State	106-105	24-45	1-W	Gilmore-28	Greenwood-10	Parish-27	6,435
70 71	Mar. 7	L	@Los Angeles	99-101	24-46	1-L	Gilmore-20 Theus-26	Gilmore-10 Croopwood 15	Abdul-Jabbar-31	16,673
71 72	Mar. 9 <i>Mar. 11</i>	W.	@Phoenix KANSAS CITY	103-113 (OT) 100-98	24-47 25-47	2-L 1-W	Gilmore-20	Greenwood-15 Gilmore-13	Westphal-32 Wedman-23	11,210 5,542
73	mar. 11 Mar. 14	Ľ	SEATTLE	101-122	25-47 25-48	1-W 1-L	Greenwood-20	Greenwood-15	D. Johnson-25	3,342 8,695
74	Mar. 15	W	PORTLAND	110-122	26-48	1-L 1-W	Gilmore-32	Gilmore/Mav-6	Jeelani-28	5,816
75	Mar. 18	W	@San Diego	115-101	27-48	2-W	Greenwood-23	Gilmore-13	Nater-24	8,731
76	Mar. 19	L	@Utah	100-103	27-49	1-L	Gilmore-23	May-8	Boswell-20	6,220
77	Mar. 21	L	DENVER	128-134 (30T)	27-50	2-L	Greenwood-27	Jones-18	Issel-30	5,436
78	Mar. 23	W	GOLDEN STATE	129-115	28-50	1-W	Gilmore-29	Gilmore-12	Smith-24	7,314
79	Mar. 25 Mar. 26	L	MILWAUKEE aDenver	111-122 100 115	28-51	1-L	Greenwood-25	Greenwood-8	Bridgeman-22	6,536
80 81	Mar. 26 Mar. 29	W	aluenver UTAH	122-115 111-106	29-51 30-51	1-W 2-W	Sobers-21 Theus-21	Greenwood-10 Gilmore-15	lssel-21 Calvin-17	14,083 8,503
82	Mar. 29 Mar. 30	L	@Kansas City	111-10 6 110-114	3 0-51 30-52	2-W 1-L	Gilmore-27	Gilmore-13	Birdsong-28	12,143
UL	mui. UU	L	enunous ony	110 117	00 JL	1.6	Sallioto Er	Similara ta	Suddon's Ed	12,140



LEFT TO RIGHT: (front row): Delmer Beshore, Sam Smith, Reggie Theus, Ricky Sobers, John Mengelt. (middle row): Trainer Doug Atkinson, General Manager Rod Thorn, Managing Partner Jonathan Kovler, Chairman Executive Committee Arthur M. Wirtz, Head Coach Jerry Sloan, Assistant Coach Phil Johnson. (back row): Ollie Johnson, Mark Landsberger, David Greenwood, Coby Dietrick, Artis Gilmore, Dennis Awtrey, Dwight Jones, Scott May.

DRAFT: First round, David Greenwood (UCLA); second round, Larry Butler (Idaho State).

RECORD: 30-52 (FOURTH PLACE)

REGULAR SEASON: Acquired Ricky Sobers from Indiana as compensation for Mickey Johnson (08/28/79) ... opening day lineup: forwards David Greenwood and Scott May, center Artis Gilmore, guards Ricky Sobers and Reggie Theus ... after 670 consecutive games played, Gilmore injured knee in fourth contest and missed 34 games ... signed free agent Dwight Jones (12/05/79) ... set NBA record for field goal percentage (.699) in 145-131 win over Detroit (01/22/80) ... lost longest game in club history 134-128 to Denver in triple overtime at Stadium (03/21/80).

PLAYOFFS: Failed to qualify for third straight year.

HONORS: Greenwood named to NBA All-Rookie Team ... Theus led Bulls in scoring (20.2) ... Greenwood led Bulls in rebounding (9.4).

1980/81 CHICAGO BULLS

0.000	0475		ODDONENT	SCORE	TOTAL	01/	BULLS	BULLS	OPPONENT	GAME
GAME	DATE Oct. 11	W-L	OPPONENT aAtlanta	BULLS-OPP. 93-101	RECORD ∩-1	<i>SK</i> 1-1	HI. SCORER Gilmore-21	HI. REBOUNDER Gilmore-10	HI. SCORER Roundfield-20	ATTEN.
2	Oct. 15	W	@Anama @Indiana	108-97	U-1 1-1	1-L 1-W	Kenon-22	Jones-16	J. Davis-22	11,275 6,909
3	Oct. 17	w	CLEVELAND	98-79	2-1	2-W	Theus-19	Greenwood-19	Mitchell-17	8,336
4	Oct. 18	Ĺ	NEW JERSEY	90-107	2-2	1-L	Gilmore-18	Greenwood/Jones-11	Newlin-22	8,539
5	Oct. 21	L	@New York	97-105	2-3	2-L	Theus-19	Gilmore-12	R. Williams-27	15,756
6	Oct. 24	W	WASHINGTON	104-96	3-3	1-W	Wilkerson-18	Jones-11	Grevey-19	8,437
7 8	Oct. 25 Oct. 28	L L	@Milwaukee <i>MILWAUKEE</i>	93-109 99-106	3-4 3-5	1-L 2-L	Greenwood-21 Theus-25	Greenwood-11 Gilmore-13	Ma. Johnson-21 Ma. Johnson-18	11,052 7,828
9	Oct. 29	Ĺ	@Philadelphia	102-115	3-3 3-6	2-L 3-L	Gilmore-25	Gilmore-12	ma. Johnson-16 Dawkins-20	6,145
10	Oct. 31	Ĺ	INDIANA	114-121	3-7	4-L	Kenon-26	Greenwood-10	Knight-22	5,127
11	Nov. 1	W	DETROIT	122-100	4-7	1-W	Kenon-29	Gilmore-11	Long-28	5,717
12	Nov. 5	W	aNew Jersey	120-105	5-7	2-W	Theus-28	Gilmore/Greenwood-8	O'Koren-21	6,069
13	Nov. 7	W	ATLANTA	103-100	6-7	3-W	Kenon-27	Greenwood-15	J. Drew-25	6,312
14 15	<i>Nov. 8</i> Nov. 9	L L	DENVER @Boston	126-130 (207) 105-111	6-8 6-9	1-L 2-L	Theus-24 Theus-28	Gilmore-21 Gilmore-14	<i>English-31</i> Parish-22	9,683 8.627
16	Nov. 11	Ĺ	PHILADELPHIA	80-121	6-10	3-L	Gilmore-13	Greenwood-8	Erving-21	18.765*
17	Nov. 14	ī	@Detroit	99-106	6-11	4-L	Theus-23	Greenwood-9	Benson-20	6,158
18	Nov. 16	W	@Milwaukee	114-108	7-11	1-W	Gilmore-24	Greenwood-13	Winters-26	10,998
19	Nov. 18	L	BOSTON	112-113	7-12	1-L	Kenon-32	Kenon-10	Parish-22	11,241
20	Nov. 21 Nov. 22	W	NEW YORK	130-121	8-12 9-12	1-W 2-W	Gilmore-29 Kenon-26	Gilmore-19 Gilmore-15	R. Williams-36	7,234
21 22	Nov. 26	L	WASHINGTON @San Antonio	114-101 122-125	9-12 9-13	2-W 1-L	Sobers-27	Gilmore-15 Gilmore-10	<i>Grevey-19</i> Gervin-27	8,179 9,561
23	Nov. 28	Ĺ	@Phoenix	101-102	9-14	2-L	Theus-20	Greenwood-10	Johnson-23	12.660
24	Nov. 30	W	@Los Angeles	122-108	10-14	1-W	Gilmore-21	Gilmore-12	Abdul-Jabbar-28	13,605
25	Dec. 2	W	@Denver	129-124	11-14	2-W	Theus-26	Gilmore/Greenwood-11	Thompson-30	7,581
26	Dec. 3	L	@Seattle	105-113	11-15	1-L	Gilmore-26	Theus-10	Sikma-29	14,124
27	Dec. 5	Ļ	@Portland	115-116	11-16	2-L	Gilmore-23	Greenwood-10	Bates-27	12,666
28 29	<i>Dec. 9</i> Dec. 10	<i>L</i> L	PHOENIX @Philadelphia	108-123 100-113	11-17 11-18	3-L 4-l	Gilmore/Theus-19 Greenwood-28	Gilmore-7 Gilmore-14	T. Robinson-40 B. Jones-25	8,245 13,871
30	Dec. 12	W	UTAH	118-98	12-18	1-W	Gilmore-28	Gilmore-20	Dantley-26	11,479
31	Dec. 13	ï	BOSTON	95-106	12-19	1-L	Greenwood-22	Gilmore-12	Bird-35	11,518
32	Dec. 16	W	@Washington	96-94	13-19	1-W	Theus-23	Gilmore-9	Grevey-22	5,423
33	Dec. 17	L	@Boston	98-115	13-20	1-L	Wilkerson-28	Wilkes-8	Bird-25	14,302
34	Dec. 19	W	MILWAUKEE	129-106 133-109	14-20	1-W	Sobers-24	Gilmore-14 Jones-10	Ma. Johnson-24 Malone-26	6,194
35 36	Dec. 20 Dec. 23	W	HOUSTON New York	133-109 117-114	15-20 16-20	2-W 3-W	Theus-24 Kenon-26	Gilmore-13	maione-26 R. Williams-26	5,189 6,309
37	Dec. 26	W	@Cleveland	100-98	17-20	4-W	Kenon-26	Greenwood-11	Smith-23	4,481
38	Dec. 27	W	DETROIT	104-97	18-20	5-W	Gilmore-31	Gilmore-15	Benson-20	7,993
39	Dec. 30	W	NEW JERSEY	121-110	19-20	6-W	Theus-20	Greenwood-18	Lucas-30	7,707
40	Jan. 2	W	@Washington	92-82	20-20	7-W	Gilmore-25	Gilmore-13	Grevey-25	7,485
41 42	Jan. 3 Jan. 6	L W	SAN ANTONIO San Diego	111-119 108-93	20-21 21-21	1-L 1-W	Theus-32 Kenon-31	Kenon-13 Greenwood-15	Gervin-30 Williams-20	14,572 6,046
43	Jan. 9	L	aBoston	100-93 111-117 (OT)	21-21	1-W	Kenon-23	Greenwood-10	Archihald-25	15.320
44	Jan. 10	Ĺ	PHILADELPHIA	102-115	21-23	2-L	Gilmore-22	Gilmore-13	Mix-24	18,809*
45	Jan. 13	Ī	@Dallas	106-112	21-24	3-L	Greenwood-26	Gilmore-12	Robinzine-26	5,771
46	Jan. 14	L	@Houston	105-109	21-25	4-L	Theus-28	Greenwood-12	Malone-41	7,261
47	Jan. 16	L	PORTLAND	112-113	21-26	5-L	Kenon/Greenwood-22	Gilmore-18	Paxson-21	8,089
48 49	Jan. 17 Jan. 20	L W	CLEVELAND Indiana	98-110 121-105	21-27 22-27	6-L 1-W	Greenwood-17 Theus-31	Gilmore-9 Gilmore-14	Mitchell-28 Bantom-25	9,669 5,519
49	Jan. 22	W	aDetroit	121-103 125-92	23-27	2-W	Jones-20	Jones-11	Herron-20	3,303
51	Jan. 23	Ü	DALLAS	106-98	24-27	3-W	Theus-18	Greenwood-15	Mack-22	7,836
52	Jan. 24	W	@Atlanta	104-102	25-27	4-W	Greenwood-25	Greenwood-13	Johnson-25	9,662
53	Jan. 27	W	GOLDEN STATE	118-101	26-27	5-W	Jones-18	Greenwood-13	King-30	8,742
54	Jan. 29	W	BOSTON	108-85	27-27	6-W	Theus-22	Jones-12	Parish-17	15,163
55 56	Feb. 4 Feb. 6	L W	@Cleveland NEW YORK	109-96 94-112	28-27 28-28	7-W 1-L	Sobers-25 Theus-22	Greenwood-13 Jones-10	Phegley-19 Cartwright-24	4,573 10,247
57	Feb. 7	W	DETROIT	98-90	29-28	1-W	Theus-22	Gilmore-12	Hubbard-20	9,442
58	Feb. 8	Ĺ	@Milwaukee	109-128	29-29	1-L	Greenwood-20	Greenwood/Kenon-6	Bridgeman-27	11,052
59	Feb. 10	W	KANSAS CITY	116-115	30-29	1-W	Gilmore-24	Gilmore-15	Wedman-28	4,647
60	Feb. 11	L	a New Jersey	133-135 (OT)	30-30	1-L	Kenon-30	Gilmore-12	Newlin-35	6,934
61 62	Feb. 14 Feb. 15	W L	SEATTLE @Indiana	134-117 107-113	31-30 31-31	<i>1-W</i> 1-L	Gilmore-25 Theus-26	Dietrick-9 Gilmore-12	Sikma-20 McGinnis-27	8,350
63	Feb. 17	Ĺ	@San Diego	95-128	31-32	2-L	Gilmore-16	Greenwood-9	Bryant/Smith-22	10,513 6.384
64	Feb. 18	Ĺ	@Golden State	100-103	31-33	3-1	Theus-19	Gilmore-14	Short-29	10.317
65	Feb. 20	W	@Utah	92-84	32-33	1-W	Sobers-21	Greenwood-10	Dantley-30	7,282
66	Feb. 22	L	ATLANTA	116-121	32-34	1-L	Gilmore-26	Greenwood-12	Roundfield-29	7,109
67	Feb. 24	L	LOS ANGELES	97-107	32-35	2-L	Greenwood-19	Gilmore-15	Nixon-24	16,518
<i>68</i>	Feb. 27	W	WASHINGTON (Chlour Vorle	112-100	33-35	1-W 2-W	Greenwood-28	Gilmore-15 Gilmore-9	Hayes-22	11,512
69 70	Feb. 28 <i>Mar. 3</i>	W	@New York NEW JERSEY	101-97 128-102	34-35 35-35	2-W	Kenon-20 <i>Gilmore/Wilkes-21</i>	Gilmore-12	Richardson-20 Robinson-30	12,757 7,577
7 0 71	Mar. 4	W	@Philadelphia	111-100	36-35	3-W 4-W	Theus-26	Greenwood/Wilkes-9	Toney-18	11,134
72	Mar. 8	ï	@Washington	99-103	36-36	1-L	Gilmore-23	Greenwood-14	Porter-28	17,682
73	Mar. 10	W	@Atlanta	118-116	37-36	1-W	Gilmore-26	Dietrick-6	Johnson-30	11,327
74	Mar. 13	L	@New York	117-127	37-37	1-L	Sobers-23	Jones-7	R. Williams-27	9,790
75 76	Mar. 15	W	@Kansas City	97-87	38-37	1-W	Sobers-24	Gilmore-11	King-27	14,560
76 77	<i>Mar. 17</i> Mar. 19	W	MILWAUKEE @Cleveland	116-106 116-111	39-37 40-37	2-W 3-W	Gilmore-30 Gilmore-28	Greenwood-11 Theus-9	Ma. Johnson-20 Mitchell-24	10,832 6,173
78	Mar. 20	W	PHILADELPHIA	120-118	40-37 41-37	3-₩ 4-W	Sobers-29	Gilmore-15	MIICHEN-24 Erving-31	19.546*
79	Mar. 22	W	@Detroit	109-103	42-37	5-W	Greenwood-23	Jones-7	Tyler-20	6,478
80	Mar. 24	W	CLEVELAND	121-108	43-37	6-W	Gilmore/Jones-18	Gilmore-11	Bratz-22	8,292
81	Mar. 27	W	ATLANTA	108-83	44-37	7-W	Jones-29	Gilmore/Jones-12	Roundfield/Pellom-20	11,169
82	Mar. 29	W	@Indiana	101-97	45-37	8-W	Greenwood-22	Gilmore-13	Knight-25	11,663



LEFT TO RIGHT: (front row): Ronnie Lester, Bobby Wilkerson, Ricky Sobers, Sam Worthen. (middle row): Reggie Theus, Trainer Mark Pfeil, General Manager Rod Thorn, Head Coach Jerry Sloan, Managing Partner Jonathan Kovler, Assistant Coach Phil Johnson. (back row): Scott May, Larry Kenon, Coby Dietrick, Artis Gilmore, David Greenwood, Dwight Jones, James Wilkes.

DRAFT: First round, Kelvin Ransey (traded to Portland for Ronnie Lester of Iowa and a future draft choice); second round, Sam Worthen (Marquette).

RECORD: 45-37 (SECOND PLACE)

REGULAR SEASON: Bulls moved to Eastern Conference ... signed free agent Larry Kenon ... Lester missed 74 games due to knee injury ... hottest club down the stretch winning 13 of last 15 games - best turnaround in NBA ... most wins in last six years (45) ... defeated Pacers at Indiana (03/29/81) in season finale 101-97 to take sole possession of second place ... Gilmore became NBA's all-time field goal percentage leader (.577) ... Sobers broke Walker's team-record free throw streak with 49 straight (.935).

PLAYOFFS: Qualified for first time since 1977 ... eliminated New York in two games (2-0) ... lost 0-4 to eventual NBA Champion Boston Celtics.

HONORS: Gilmore and Theus selected as starters to NBA East All-Star Team ... Theus led club in scoring (18.9) ... Gilmore led team in rebounding (10.1).

GAME	DATE	W-L	OPPONENT	SCORE BULLS-OPP.	TOTAL RECORD	SK	BULLS HI. SCORER	BULLS HI. Rebounder	OPPONENT HI. SCORER	GAME Atten.
1	Oct. 30	L	@Indiana	94-96	0-1	1-L	Gilmore-25	Gilmore-9	B. Knight-20	8,492
2	Oct. 31	L	DETROIT	106-119	0-2	2-L	Gilmore-26	Jones-15	Thomas-28	18,633*
3	Nov. 3	W	ATLANTA	104-96	1-2	1-W	Jones-20	Greenwood-10	Roundfield-22	7,112
4	Nov. 4	L	@Boston	93-115	1-3	1-L	Theus-26	Gilmore-8	Bird-26	15,320
5	Nov. 6	W	SAN DIEGO New Jersey	114-93	2-3	1-W	Sobers-22	Greenwood-15	P. Smith-17	7,192
6 7	<i>Nov. 7</i> Nov. 9	W	a Cleveland	118-105 101-102	3-3 3-4	2-W 1-I	Theus-27 Theus/Wilkes-20	Gilmore-15 Gilmore/Greenwood-8	B. Williams-20 Edwards-22	7,817 10.514
8	Nov. 10	W	KANSAS CITY	119-107	3-4 4-4	1-W	Gilmore-28	Jones-13	Robinson-25	6,697
9	Nov. 11	ĩ	@Philadelphia	90-117	4-5	1-L	Woolridge-15	Jones-8	Erving-21	10.191
10	Nov. 14	Ĺ	@Washington	99-104	4-6	2-L	Theus-27	Jones-11	Mahorn-17	6,715
11	Nov. 17	L	BOSTON	95-98	4-7	3-L	Gilmore-27	Gilmore-14	Bird-29	17,418*
12	Nov. 20	L	UTAH	103-105	4-8	4-L	Gilmore-25	Gilmore-11	Dantley-33	9,210
13	Nov. 21	W	WASHINGTON	117-105	5-8	1-W	Gilmore-23	Jones-13	Ballard-28	7,377
14 15	Nov. 24 Nov. 27	W	@San Diego @Phoenix	109-102 107-111	6-8 6-9	2-W 1-I	Theus-25 Gilmore-26	Jones-12 Gilmore-10	Douglas/Williams-16	4,558 12,544
16	Nov. 27 Nov. 29	L	a Priveriix a Portland	107-111	6-10	1-L 2-L	Gilmore-20	Greenwood-11	Macy-23 Verhoeven-24	12,544
17	Dec.1	Ĺ	@Seattle	87-103	6-11	3-L	Theus-20	Gilmore-9	G. Williams-25	10.472
18	Dec. 2	i	@Golden State	119-120	6-12	4-L	Theus-30	Gilmore-8	King-29	8,202
19	Dec. 4	W	aUtah	105-101	7-12	1-W	Theus-31	Jones-10	Dantley-28	5,480
20	Dec. 8	W	INDIANA	118-116 (OT)	8-12	2-W	Theus-26	Gilmore/Greenwood-15	Davis-28	6,676
21	Dec. 11	W	HOUSTON	118-105	9-12	3-W	Gilmore-30	Gilmore-12	Malone-31	8,584
22 23	Dec. 12 Dec. 15	L W	PHILADELPHIA CLEVELAND	114-117 (OT) 98-89	9-13 10-13	1-L 1-W	Gilmore-28 Gilmore-26	Gilmore-25 Gilmore-17	Erving-26	18,849*
2 3 24	Dec. 15 Dec. 16	W	@New Jersey	98-97 (OT)	10-13 11-13	2-W	Sobers-22	Jones-13	Mitchell/Huston-20 Birdsong/R.Williams-19	5,887 11,221
25	Dec. 18	Ľ	aNew York	106-121	11-14	1-L	Gilmore/Greenwood-18	Greenwood-8	Cartwright/Russell-22	10.848
26	Dec. 19	Ĺ	@Houston	95-102	11-15	2-L	Theus-22	Greenwood-10	Malone-27	8,754
27	Dec. 22	W	WASHINGTON	92-90	12-15	1-W	Sobers-14	Gilmore-15	Ballard-32	8,784
28	Dec. 26	L	@Detroit	94-96	12-16	1-L	Gilmore-20	Gilmore-15	D. Jones-19	10,092
29	Dec. 27	L	@Milwaukee	96-108	12-17	2-L	Theus-21	Gilmore-9	Moncrief-28	11,052
30	Dec. 29	L	NEW YORK	108-111 121-128	12-18	3-L	Greenwood-19 Grnwd/Lstr/Theus-23	Greenwood-15	Russell-24	9,347
31 32	Jan. 2 Jan. 5	L W	MILWAUKEE Denver	121-128 134-128	12-19 13-19	4-L 1-W	Theus-20	Greenwood-9 Gilmore-12	Buckner-24 Issel-30	9,251 6,122
33	Jan. 6	W	aBoston	13 4-126 116-102	14-19	2-W	Theus-20 Theus-31	Gilmore-12	Archibald-20	15.320
34	Jan. 8	w	LOS ANGELES	119-113	15-19	3-W	Gilmore-31	Gilmore-12	Johnson-32	18,947*
35	Jan. 12	L	DETROIT	111-122	15-20	1-L	Theus-29	Greenwood-16	Long-28	9,612
36	Jan. 14	L	@New Jersey	104-130	15-21	2-L	Theus-26	Gilmore-8	Cook-29	11,861
37	Jan. 15	L	@Washington	90-93	15-22	3-L	Gilmore-20	Gilmore-13	Ballard-20	6,234
38 39	Jan. 17	L	@Indiana	103-116	15-23	4-L	Woolridge-19	Greenwood-12 Gilmore-12	J. Davis-20	8,289
39 40	Jan. 19 Jan. 22	W	INDIANA CLEVELAND	110-100 108-93	16-23 17-23	1-W 2-W	Gilmore-27 Gilmore-21	Greenwood-13	Bantom-18 Brewer-20	5,216 6,569
40	Jan. 23	W	aNew York	140-33 140-139 (OT)	18-23	2-W 3-W	Theus-36	Theus-7	Newlin-31	9.841
42	Jan. 26	ï	@Washington	84-94	18-24	1-L	Gilmore-26	Gilmore-14	Ballard-20	6.839
43	Jan. 28	Ĺ	GOLDEN STATE	110-111	18-25	2-L	Gilmore-29	Greenwood-13	King-32	9,117
44	Feb. 2	L	NEW JERSEY	112-116	18-26	3-L	Gilmore-31	Gilmore-14	Williams-31	5,116
45	Feb. 3	L	@Milwaukee	98-113	18-27	4-L	Woolridge-23	Greenwood-11	Winters-25	10,920
46	Feb. 5	L	DETROIT	103-110	18-28	5-L	Theus-21	Gilmore-11	Tripucka-32	14,126
47 48	Feb. 7 Feb. 9	L L	@Philadelphia @Detroit	107-123 123-128 (OT)	18-29 18-30	6-L 7-L	Greenwood-26 Kenon-22	Gilmore-10 Greenwood-8	B. Jones-23 Long-33	9,364 3,270
48 49	Feb. 10	W	ATLANTA	91-73	18-30 19-30	1-W	Theus-22	Greenwood-15	Rollins-18	5,210 5,916
50	Feb. 13	ï	MILWAUKEE	90-120	19-31	1-L	Theus-29	Greenwood-10	Buckner/Winters-18	8.722
51	Feb. 16	Ĺ	PHOENIX	86-91	19-32	2-L	Sobers-18	Gilmore/Greenwood-9	D. Johnson-18	5,871
52	Feb. 17	L	aNew Jersey	105-115	19-33	3-L	Greenwood-22	Gilmore-8	R. Williams-32	12,163
53	Feb. 21	L	DALLAS	97-113	19-34	4-L	Theus-22	Greenwood-18	Davis-32	10,687
54	Feb. 23	W	PORTLAND	123-122	20-34	1-W	Theus-28	Gilmore/Theus-10	Thompson-22	5,722
55 56	Feb. 26 Feb. 28	W	@Atlanta	116-110 (OT)	21-34 22-34	2-W 3-W	Theus-23 Sobers-28	Greenwood-21	Johnson-27	7,215
50 57	Mar. 2	W	SAN ANTONIO Philadelphia	118-104 112-109	22-34 23-34	3-W 4-W	Supers-28 Theus-22	Greenwood-15 Gilmore-13	Gervin-25 Toney-28	7,258 15.878
58	Mar. 4	ı"	aDetroit	97-122	23-35	1-L	Woolridge-21	Innes-10	Tripucka-24	3,439
59	Mar. 5	Ĺ	NEW JERSEY	90-107	23-36	2-L	Greenwood/Jones-14	Greenwood-11	R. Williams-20	10,572
60	Mar. 7	L	@Kansas City	122-124 (20T)	23-37	3-L	Gilmore-33	Gilmore-19	King-23	6,109
61	Mar. 9	W	SEATTLE	109-104	24-37	1-W	Gilmore-22	Greenwood-13	G. Williams-25	7,380
62	Mar. 10	W	@Milwaukee	101-98	25-37	2-W	Gilmore-23	Gilmore-16	Moncrief-24	10,819
63 64	Mar. 12	W	@Los Angeles	111-105	26-37	3-W	Gilmore-25	Theus-11	Johnson-30	17,505
65	Mar. 14 Mar. 17	L W	@San Antonio @Dallas	117-119 102-92	26-38 27-38	1-L 1-W	Gilmore-23 Lester-27	Gilmore-15 Greenwood-16	Gervin-37 Agrre/Davis/Vncnt-13	9,237 8,292
66	Mar. 19	ı"	@Denver	120-130	27-39	1-L	Greenwood-20	Greenwood-11	Issel-32	10,979
67	Mar. 21	W	@Cleveland	98-93	28-39	1-W	Gilmore-20	Jones-13	Robinson-22	4,172
68	Mar. 23	Ĺ	BOSTON	103-110	28-40	1-L	Lester-23	Gilmore/Greenwood-14	Maxwell-29	16,712
69	Mar. 26	W	NEW YORK	131-107	29-40	1-W	Theus-27	Gilmore-16	Bradley-17	6,302
70	Mar. 28	L	aIndiana	101-102	29-41	1-L	Gilmore-25	Gilmore-12	C. Johnson-20	6,450
71	Mar. 30	L	ATLANTA	92-107	29-42	2-L	Gilmore-20	Gilmore-12	McMillen-18	<i>6,079</i>
72 72	Mar. 31	L	@Philadelphia <i>MILWAUKEE</i>	98-99 105-114	29-43	3-L	Greenwood-20	Glmr/Grnwd/Jcksn-10	Erving-32	10,887
73 74	Apr. 2 Apr. 4	L L		105-114 112-114	29-44 29-45	4-L 5-L	Lester-17 Theus-26	Gilmore-13 D. Jones-11	Ma. Jnsn/Mi.Jnsn-24 Bird-29	7,112 15,320
75	Арг. 4 Арг. 6	Ĺ	@Boston PHILADELPHIA	112-114 104-117	29-46	0-L 6-L	Greenwood-21	Greenwood-12	Erving-23	9,956
76	Apr. 7	W	@Cleveland	122-105	30-46	1-W	Theus-22	Gilmore-12	Silas-30	4,167
77	Apr. 9	ï	WASHINGTON	98-114	30-47	1-L	Gilmore-17	Greenwood-10	Haywood-25	6,112
78	Apr. 11	Ī	@Atlanta	89-108	30-48	2-L	Greenwood-17	Greenwood-10	Roundfield-21	5,684
79	Apr. 13	W	BOSTON	120-115	31-48	1-W	Greenwood-25	Greenwood-15	Bird-35	8,746
80	Apr. 15	W	@New York	120-116	32-48	2-W	Theus-21	Greenwood-17	Lucas-22	6,917
81 82	Apr. 16 Apr. 18	W	CLEVELAND INDIANA	112-102 112-104	33-48 34-48	3-W 4-W	Gilmore-28 Gilmore/Kenon-20	Gilmore-19 Gilmore-16	Brewer-31 B. Knight-23	4,963 4,964
UŽ.	npr. 10		Munium	112-104	JT-10	7.11	GIIIIIOI 6/ NGIIUII-20	unilioi 6-10	J. ningiti 23	4,304



LEFT TO RIGHT: (first row): Reggie Theus, Chairman of Executive Committee Arthur M. Wirtz, Ricky Sobers, Ronnie Lester, General Manager Rod Thorn. (second row): Tracy Jackson, Trainer Mark Pfeil, Ray Blume, James Wilkes, Managing Partner Jonathan Kovler. (third row): Larry Kenon, Assistant Coach Phil Johnson, Orlando Woolridge. (fourth row): Mascot Benny the Bull, Artis Gilmore, David Greenwood, Dwight Jones, Assistant Coach Gene Tormohlen, Coby Dietrick.

DRAFT: First round, Orlando Woolridge (Notre Dame); second round, Mike Olliver (Lamar) and Ray Blume (Oregon

RECORD: 34-48 (FIFTH PLACE)

REGULAR SEASON: Lost free agent Bobby Wilkerson to Cleveland ... Woolridge remained unsigned through first week of regular season ... set NBA record for field goal percentage (.705) but lost at Golden State 120-119 (12/02/81) ... purchased Tracy Jackson from Boston ... Sloan fired as Head Coach following 91-86 loss to Phoenix (02/16/82) ... General Manager Rod Thorn finished season as Interim Coach.

PLAYOFFS: Failed to qualify.

HONORS: Gilmore named to East All-Star Team ... Gilmore led team in scoring (18.5), rebounding (10.2) and in field goal percentage (.652).

	0475		ODDONENT	SCORE	TOTAL	01/	BULLS	BULLS	OPPONENT	GAME
GAME		W-L	OPPONENT	BULLS-OPP.	RECORD 0-1	SK 1-L	HI. SCORER	HI. REBOUNDER	HI. SCORER	ATTEN.
1 2	Oct. 29 Oct. 30	L L	@New Jersey Washington	102-114 125-143	0-2	2-L	Theus-22 Theus-30	Woolridge-10 Woolridae-10	Birdsong-20 F. Johnson-36	11,042 9,218
3	Nov. 3	ī	@Detroit	144-152	0-3	3-L	Theus-41	Woolridge-8	Tripucka/Thomas-28	6,288
4	Nov. 4	W	CLEVELAND	118-111	1-3	1-W	Theus-40	Corzn/Grnwd/Jones-8	Robinson-26	4,520
5	Nov. 6	W	SAN DIEGO	129-124	2-3	2-W	Theus-30	Greenwood-14	Hollins-21	11,162
6	Nov. 9	L	SEATTLE @Dhiladalahia	111-112	2-4 2-5	1-L 2-L	Theus-25	Greenwood-11	Sikma-21	9,122
7 8	Nov. 10 <i>Nov. 12</i>	W.	@Philadelphia NEW JERSEY	108-145 <i>113-105</i>	2-5 3-5	2-L 1-W	Woolridge-21 Lester-21	Greenwood-12 Greenwood/Higgins-12	Malone-22 M. Johnson-20	13,056 5,828
9	Nov. 12	Ľ	aIndiana	115-119	3-6	1-L	Theus-25	Woolridge-7	G. Inhnson-23	3,420
10	Nov. 16	W	GOLDEN STATE	125-120	4-6	1-W	Theus-29	Jones-14	Free-21	5,706
11	Nov. 19	W	UTAH	127-111	5-6	2-W	Theus-42	Greenwood-18	Dantley-35	5,789
12	Nov. 20	W	DETROIT	131-128	6-6	3-W	Theus-40	Greenwood-9	V. Johnson/Thomas-29	12,178
13 14	Nov. 23 Nov. 24	L L	@Atlanta @Dallas	102-132 127-133	6-7 6-8	1-L 2-I	Theus-17 Woolridge-34	Greenwood-13 Greenwood-11	E. Johnson-25 Blackman-27	6,341 9.594
15	Nov. 24 Nov. 26	l	@San Antonio	120-133	6-9	2-L 3-L	Woolridge-21	Greenwood-12	Gervin-44	9,106
16	Nov. 27	Ĺ	@Houston	99-108	6-10	4-L	Theus-23	Greenwood-8	Teagle-20	8,257
17	Dec.1	L	@Kansas City	132-143	6-11	5-L	Woolridge-31	Greenwood-11	Woodson/Drew-24	5,425
18	Dec. 3	L	@Denver	124-132	6-12	6-L	Theus/Woolridge-26	Woolridge-11	English-29	10,993
19	Dec. 4	W.	aUtah	124-131	6-13	7-L 1-W	Theus-37	Greenwood-20	Dantley-57	7,709
20 21	Dec. 7 Dec. 8	W	NEW YORK Milwaukee	91-85 111-101	7-13 8-13	2-W	Theus-26 Theus-32	Greenwood-13 Woolridge-9	King-22 Moncrief-21	4,639 9.185
22	Dec. 11	ï	ATLANTA	107-117	8-14	1-L	Woolridge-19	Corzine-14	Sparrow-30	6,781
23	Dec. 14	Ĺ	WASHINGTON	102-108	8-15	2-L	Theus-19	Greenwood-9	Ballard-22	5,189
24	Dec. 17	L	@Milwaukee	93-115	8-16	3-L	Theus-23	Corzine-14	Bridgeman-30	9,206
25	Dec. 18	W	INDIANA	131-127	9-16	1-W	Theus-37	Greenwood-13	Kellogg-33	5,219
26 27	<i>Dec. 21</i> Dec. 22	<i>W</i> L	ATLANTA @Boston	124-116 (20T) 131-140	10-16 10-17	2-W 1-L	Theus-29 Theus-46	Greenwood-15 Greenwood-13	Wilkins-24 Bird-26	5,171 15,320
28	Dec. 27	Ĺ	@Washington	87-89	10-17	2-L	Corzine/Theus-18	Corzine-22	Grevey-22	5,821
29	Dec. 28	Ĺ	MILWAUKEE	103-113	10-19	3-L	Dailev-19	Greenwood-17	Moncrief-28	7,680
30	Dec. 30	L	SAN ANTONIO	102-105	10-20	4-L	Theus-27	Greenwood-14	Moore-22	7,280
31	Jan. 4	W	DETROIT	147-138 (20T)	11-20	1-W	Olberding-28	Greenwood-19	V. Johnson-33	6,472
<i>32</i>	Jan. 7	L	NEW JERSEY	98-111	11-21	1-L	Theus-18	Greenwood-11	M. Johnson-25	5,682
33 34	Jan. 8 Jan. 11	L L	@Atlanta Phoenix	89-109 96-109	11-22 11-23	2-L 3-L	Woolridge-16 Theus-21	Corzine-17 Greenwood-13	E. Johnson-27 M. Lucas-31	6,032 5,232
35	Jan. 12	W	@Cleveland	98-96	12-23	1-W	Theus-30	Corzine-8	Free-24	2,238
36	Jan. 14	W	@Indiana	126-123 (OT)	13-23	2-W	Theus-28	Corzine-15	H. Williams-31	7,249
37	Jan. 15	L	MILWAUKEE	126-128 (20T)	13-24	1-L	Corzine-27	Corzine-17	M. Johnson-34	7,247
38	Jan. 17	L	@New York	109-119	13-25	2-L	Theus-31	Corzine-11	Cartwright-28	7,193
39	Jan. 19	L	@Philadelphia	106-126	13-26	3-L	Woolridge-24	Corzine-9	Erving-26	17,013
40 41	Jan. 21 Jan. 22	L W	BOSTON @Washington	106-117 95-86	13-27 14-27	4-L 1-W	Corzine-30 Theus-31	Corzine-22 Dailev-10	Parish-26 Ballard-19	13,562 5.769
42	Jan. 25	ï	PHILADELPHIA	<i>99-116</i>	14-28	1-L	Theus-24	Greenwood-10	Toney-24	18.253*
43	Jan. 26	W	@Cleveland	124-119	15-28	1-W	Theus-27	Corzine-9	Huston-31	2,265
44	Jan. 28	L	NEW YORK	91-93	15-29	1-L	Theus-25	Greenwood-14	Cartwright-23	7,362
45	Jan. 29	Ļ	@Detroit	126-128	15-30	2-L	Corzine-19	Greenwood-15	Tripucka-56	15,384
46 47	Jan. 31 Feb. 1	L W	@Boston	104-110 129-76	15-31 16-31	3-L 1-W	Corzine-30	Corzine-12 Greenwood-11	Parish-30 <i>Leavell-14</i>	12,742 3,989
48	Feb. 4	L	#OUSTON @New Jersey	98-120	16-32	1-W	Jones-19 Theus/Woolridge-19	Corzine-7	Dawkins-18	14,548
49	Feb. 5	W	CLEVELAND	117-113	17-32	1-W	Theus-29	Corzine-13	Free-36	6.257
50	Feb. 8	L	PORTLAND	93-109	17-33	1-L	Woolridge-20	Woolridge-11	Paxson-34	5,136
51	Feb. 10	L	PHILADELPHIA	110-116	17-34	2-L	Theus-30	Corzine/Higgins-7	Erving-34	12,222
52	Feb. 15	L	INDIANA	110-113	17-35	3-L	Theus-27	Greenwood-12	H. Williams-20	4,132
53 54	Feb. 16 Feb. 20	W	@Indiana DALLAS	117-113 124-111	18-35 19-35	1-W 2-W	Theus-35 Theus-25	Corzine-9 Corzine-14	H. Williams-22 Aguirre-30	2,745 9.144
55	Feb. 22	w	DENVER	144-133	20-35	2-W 3-W	Woolridge-31	Corzine/Greenwood-12	Vandeweghe-37	5,754
56	Feb. 23	Ĩ.	@New Jersey	86-119	20-36	1-L	Woolridge-19	Greenwood-7	Cook-17	10,046
57	Feb. 25	L	@Philadelphia	111-116	20-37	2-L	Theus-26	Corzine-14	Malone-34	16,267
58	Feb. 26	L	aNew York	79-94	20-38	3-L	Dailey/Greenwood-13	Corzine-16	Cartwright-17	9,076
59	Mar. 1	L W	LOS ANGELES	111-114	20-39 21-39	4-L	Theus-27	Corzine-9	Abdul-Jabbar-31	15,307
60 61	Mar. 4 Mar. 6	W	NEW JERSEY Indiana	124-119 106-98	21-39 22-39	1-W 2-W	Dailey-29 Theus-28	Corzine/Greenwood-8 Greenwood-21	King-31 Kellogg-21	6,387 5.385
62	Mar. 9	ľ.	@Washington	92-110	22-33	-	Corzine-22	Corzine-12	Ruland-33	5,622
63	Mar. 11	Ĺ	@San Diego	123-130 (20T)	22-41	2-L	Corzine-35	Greenwood-12	Chambers-37	3,722
64	Mar. 12	L	@Los Angeles	116-123	22-42	3-L	Greenwood-27	Greenwood-10	Nixon-27	17,505
65	Mar. 15	L	@Phoenix	108-116	22-43	4-L	Theus-22	Corzine-17	Davis-28	10,307
66 67	Mar. 16	W	@Golden State	113-111	23-43 24-43	1-W 2-W	Theus-32	Greenwood-13	Carroll-28	8,150
68	Mar. 18 Mar. 20	L N	@Portland @Seattle	117-101 116-128	24-43	2-W 1-L	Theus-29 Dailey-30	Greenwood-11 Corzine/Greenwood-13	Paxson-31 D. Thompson-29	12,666 11,139
<i>69</i>	Mar. 22	Ĺ	DETROIT	116-134	24-45	2-L	Olberding-22	Greenwood-11	I. Thomas-33	6,264
70	Mar. 24	Ĺ	WASHINGTON	96-102	24-46	3-L	Higgins/Theus-18	Corzine-12	Collins-31	5,256
71	Mar. 26	W	BOSTON	118-108	25-46	1-W	Theus-25	Corzine-11	Bird-30	10,415
72	Mar. 29	W	PHILADELPHIA	97-95	26-46	2-W	Higgins-25	Greenwood-15	Toney-23	12,189
73 74	Apr. 1 Apr. 3	<i>L</i> L	ATLANTA @Detroit	107-108 107-122	26-47 26-48	1-L 2-L	Theus-26 Theus-26	Greenwood-12 Greenwood-9	Roundfield/Wilkins-25 I. Thomas-30	6,417 4,428
7 5	Apr. 5	L	CLEVELAND	91-101	26-48 26-49	2-L 3-L	Theus-28	Corzine-13	C. Robinson-24	4,428 4,612
76	Apr. 8	Ĺ	@Atlanta	101-138	26-50	4-L	Theus-17	Higgins-11	Wilkins-34	6,373
77	Apr. 9	L	MILWAUKEE	104-115	26-51	5-L	Corzine-23	Greenwood-11	Moncrief-27	4,924
78	Apr. 10	L	@Milwaukee	91-121	26-52	6-L	Higgins-17	Oldham-10	M. Johnson-28	10,185
79	Apr. 12	L	KANSAS CITY	102-112	26-53	7-L	Dailey-23	Olberling-13 Corzn/Haans/Oldhm-7	Woodson-34	3,936
80 81	Apr. 13 Apr. 15	W	@Cleveland @Boston	107-98 120-117	27-53 28-53	1-W 2-W	Dailey-20 Corzine-34	Corzn/Hggns/Ulanm-/ Corzine-12	Free-20 McHale-26	1,952 15,320
82	Apr. 17	Ľ	NEW YORK	103-110	28-54	1-L	Theus-21	Greenwood-8	T. Robinson-22	4,032
		-				•	* home collout			.,



LEFT TO RIGHT: (first row): Mike Bratz, Ronnie Lester, Quintin Dailey. (second row): Dudley Bradley, Reggie Theus, Rod Higgins, Head Coach Paul Westhead. (third row): David Greenwood, Vice President/Operating Officer Jonathon Kovler, Orlando Woolridge. (fourth row): Dave Corzine, Mark Olberding, Tracy Jackson, General Manager Rod Thorn. (fifth row): Assistant Coach Mike Thibault, Trainer Mark Pfeil, Larry Spriggs, Jawann Oldham, Assistant Coach Don Casey.

DRAFT: First round, Quintin Dailey (USF); second round, Ricky Frazier (Missouri), Wallace Bryant (USF) and Rod Higgins (Fresno State).

RECORD: 28-54 (FOURTH PLACE)

REGULAR SEASON: Named Paul Westhead Head Coach, Don Casey and Mike Thibault assistants ... traded Artis Gilmore to San Antonio for center Dave Corzine and forward Mark Olberding ... lost free agent Ricky Sobers to Washington ... lost all seven games during first extended road trip to fall out of contention ... beat Milwaukee for first road win after 11 straight losses (12/08/82) ... Reggie Theus scored career-high 46 points in 140-131 loss at Boston (12/22/82) ... lost Orlando Woolridge for final 25 games with torn knee ligaments ... Westhead fired following 28-54 season, what was then second worst in team history.

PLAYOFFS: Failed to qualify for second straight year. **HONORS:** Dailey and Higgins named to All-Rookie First Team.

				SCORE	TOTAL		BULLS	BULLS	OPPONENT	GAME
GAME		W-L	OPPONENT	BULLS-OPP.	RECORD	SK	HI. SCORER	HI. REBOUNDER	HI. SCORER	ATTEN.
1	Oct. 29	W	NEW JERSEY	104-97	1-0	1-W	Dailey-27	Wiggins-9	King-23	8,126
2	Nov. 1 Nov. 3	L L	@Philadelphia @New Jersey	91-99 107-112	1-1 1-2	1-L 2-L	Wiggins-16 Theus-22	Greenwood-10 Green-9	Toney-23 Williams-24	10,193 8.037
4	Nov. 4	Ĺ	@Atlanta	90-103	1-3	3-L	Wiggins-25	Green/Oldham-11	Wilkins-23	8,468
5	Nov. 8	W	KANSAS CITY	100-97	2-3	1-W	Woolridge-29	Greenwood-12	Knight-33	4,647
6	Nov. 11	L	@Washington	124-125 (20T)	2-4	1-L	Woolridge-33	Greenwood-19	Ruland-31	5,762
7	Nov. 12	L	BOSTON	101-116	2-5	2-L	Woolridge-26	Greenwood-7	McHale-24	11,942
8 9	Nov. 15 Nov. 17	W L	DETROIT SEATTLE	112-110 110-119	3-5 3-6	1-W 1-L	Woolridge-27 Woolridge-22	Greenwood-20 Corzine-11	Laimbeer-21 Sundvold-24	7,162 4,638
10	Nov. 17	W	INDIANA	110-119	3-0 4-6	1-L 1-W	Dailey-26	Corzine-8	Williams-21	4,030 4,837
11	Nov. 23	W	@Utah#	128-117	5-6	2-W	Corzine-23	Corzine/Greenwood-7	Dantley-24	13,186
12	Nov. 25	L	@Phoenix	94-120	5-7	1-L	Wiggins-23	Oldham-5	Nance-24	10,269
13	Nov. 27	L	@Los Angeles	100-103	5-8	2-L	Woolridge-19	Greenwood-15	Johnson-29	12,692
14 15	Nov. 29 Dec. 2	l L	@Houston @San Antonio	110-116 94-123	5-9 5-10	3-L 4-L	Woolridge-25 Woolridge-21	Greenwood-7 Wiggins-6	Leavell-28 Gervin-32	8,976 7,948
16	Dec. 2	Ĺ	@Dallas	100-110	5-11	5-L	Dailey/Theus-21	Corzine/Woolridge-10	Aguirre-32	15.206
17	Dec. 6	Ĺ	BOSTON	105-118	5-12	6-L	Woolridge-32	Woolridge-10	Bird-24	7,627
18	Dec. 9	L	HOUSTON	112-115 (OT)	5-13	7-L	Woolridge-19	Greenwood-13	Lloyd-31	11,237
19	Dec. 10	L	CLEVELAND	95-101	5-14	8-L	Woolridge-25	4 tied-6	Robinson-22	3,849
20 21	Dec. 13 Dec. 15	W	MILWAUKEE a New York	96-88 113-107	6-14 7-14	1-W 2-W	Dailey-25 Woolridge/Wiggins-25	Corzine-18 Corzine-8	Moncrief-22 King-36	4,822 8,018
22	Dec. 17	W	DALLAS	102-84	8-14	3-W	Dailey-20	Greenwood-12	Aguirre-20	8,912
23	Dec. 22	W	@Milwaukee	116-99	9-14	4-W	Dailey-26	Corzine/Greenwood-8	Monorief-29	10,182
24	Dec. 23	W	WASHINGTON	114-93	10-14	5-W	Corzine/Woolridge-19	Greenwood-10	Ruland-35	3,962
25	Dec. 27	W	NEW YORK	102-96	11-14	6-W	Whatley-21	Greenwood-12	Williams-24	6,422
26 27	Dec. 29 Dec. 30	L	PORTLAND @Detroit	100-99 96-103	12-14 12-15	<i>7-W</i> 1-L	Corzine-24 Dailey-23	Corzine-10 Greenwood-10	Cooper/Paxson-18 Laimbeer-28	8,274 10.253
28	Jan. 3	W	PHOENIX	102-97	13-15	1-W	Wiggins-22	Corzine-11	Davis-20	5.112
29	Jan. 4	Ĺ	@Indiana	89-102	13-16	1-L	Woolridge-22	Crzn/Grnwd/Wgns-9	Williams-24	6,028
30	Jan. 6	L	@Washington	88-96 (OT)	13-17	2-L	Woolridge-21	Greenwood-12	Ruland-26	8,152
31	Jan. 7	W	WASHINGTON	87-73 105-104	14-17	1-W	Wiggins-21	Greenwood-22	Johnson-15 Williams-23	6,128
32 33	Jan. 10 Ian. 11	W	INDIANA	105-104 105-120	15-17 15-18	2-W 1-L	Woolridge-26 Woolridge-21	Corzine-16 Corzine/Green-10	Williams-23 Birdsong-23	4,622 9,015
34	Jan. 13	Ĺ	aDetroit	104-115	15-19	2-L	Woolridge-21	Greenwood-11	Tripucka-23	15,112
35	Jan. 14	Ĺ	NEW YORK	111-113	15-20	3-L	Wiggins/Woolridge-28		King-42	8,514
36	Jan. 17	L	CLEVELAND	103-105	15-21	4-L	Woolridge-23	Greenwood-18	Free-23	3,877
37 38	Jan. 19 Jan. 21	L W	@New York	92-109	15-22 16-22	5-L 1-W	Woolridge-19	Oldham-7	King-31	8,444
39	Jan. 24	Ľ	@Cleveland ATLANTA	111-94 93-100	16-22 16-23	1-W	Dailey-36 Dailey-30	Greenwood-13 Greenwood-12	Robinson-14 <i>Davis-28</i>	3,957 4,327
40	Jan. 26	ī	DENVER	125-126	16-24	2-L	Greenwood-32	Oldham-11	Issel-37	4,913
41	Jan. 31	L	BOSTON	83-106	16-25	3-L	Theus-15	Greenwood-16	Bird-28	9,430
42	Feb.1	Ļ	@Atlanta	103-116	16-26	4-L	Dailey-27	Green-9	Roundfield-28	8,013
43 44	Feb. 3 <i>Feb. 4</i>	L L	@Cleveland NEW JERSEY	76-106 105-108	16-27 16-28	5-L 6-L	Green-11 Corzine-25	Oldham-7 Greenwood-9	Free-22 Dawkins-27	3,438 5.241
44	reu. 4 Feb. 7	W	PHILADELPHIA	103-106	10-20 17-28	0-L 1-W	Woolridge-26	Greenwood-18	Erving-21	12,976
46	Feb. 8	W	@New Jersey	114-110 (OT)	18-28	2-W	Dailey-34	Corzine-10	Williams-23	9,021
47	Feb. 10	W	@Philadelphia	100-91	19-28	3-W	Woolridge-25	Greenwood-17	Erving-21	12,202
48	Feb. 11	W	GOLDEN STATE	101-96	20-28	4-W	Dailey-28	Corzine-10	Short-36	5,089
49 50	Feb. 14 Feb. 17	W L	SAN DIEGO San Antonio	112-99 109-111	21-28 21-29	5-W 1-L	Woolridge-32 Woolridge-25	Greenwood-12 Greenwood-14	Pierce/Kelser-18 Gervin-32	4,748 5,894
51	Feb. 19	Ĺ	MILWAUKEE	103-111	21-23	2-L	Greenwood-20	Greenwood-18	Moncrief-26	4,684
52	Feb. 21	L	UTAH	95-117	21-31	3-L	Dailey-15	Greenwood-9	Dantley-28	4,322
53	Feb. 22	W	@Indiana	121-111	22-31	1-W	Woolridge-32	Corzine-8	Stipanovich-25	6,761
54 55	Feb. 24 Feb. 25	L	WASHINGTON	96-102 87-122	22-32 22-33	1-L 2-L	Dailey-21	Greenwood-12 Greenwood-7	Sobers-25 Roundfield-21	4,522 7.956
56	Feb. 28	L L	@Atlanta Los Angeles	108-124	22-33 22-34	2-L 3-L	Green-17 Greenwood-23	Greenwood-16	Wilkes-22	7,506 10,949
57	Feb. 29	ī	@Milwaukee	83-112	22-35	4-L	Dailey/Greenwood-14	Corzine/Greenwood-6	Bridgeman-25	9,021
58	Mar. 2	L	@Boston+	100-104	22-36	5-L	Woolridge-23	Corzine-10	Bird-28	14,529
59	Mar. 3	W	ATLANTA	102-98	23-36	1-W	Dailey-22	Greenwood-9	Wilkins-21	8,649
60 61	<i>Mar. 6</i> Mar. 8	L L	DETROIT @Kansas City	108-124 110-115	23-37 23-38	1-L 2-L	Dailey-27 Woolridge-28	Greenwood-12 Greenwood-12	Thomas-30 Olberding-22	6,036 6,396
62	Mar. 10	Ĺ	@San Diego	110-115	23-39	3-L	Dailey-30	Greenwood-9	Donaldson-22	4,530
63	Mar. 13	W	@Golden State	112-101	24-39	1-W	Greenwood-22	Greenwood-10	Short-24	8,080
64	Mar. 15	L	@Seattle	90-106	24-40	1-L	Dailey-30	Greenwood-13	Williams-23	10,189
65	Mar. 16	W	@Portland	156-155 (40T)	25-40	1-W	Dailey-33	Greenwood-12	Paxson-41	12,666
66 67	Mar. 18 <i>Mar. 20</i>	L W	@Denver CLEVELAND	104-107	25-41 26-41	1-L <i>1-W</i>	Dailey-19	Corzine-8 Greenwood-19	Vandeweghe-30 Free-26	11,099 3,518
68	Mar. 23	ľ	alndiana	108-104 (0T) 112-119	26-42	1-L	Dailey-36 Woolridge-28	Greenwood-13	Carter-20	7,424
69	Mar. 25	Ĺ	INDIANA	99-102	26-43	2-L	Woolridge-22	Greenwood/Wiggins-10	Kellogg-25	5,246
70	Mar. 27	L	DETROIT	83-111	26-44	3-L	Dailey-12	Greenwood-8	Laimbeer/Long-22	7,249
71	Mar. 28	L	@Detroit	101-108	26-45	4-L	Dailey-30	Oldham/Woolridge-9	Laimbeer/Long-18	16,368
72 73	Mar. 30 <i>Mar. 31</i>	L L	@Milwaukee PHILADELPHIA	86-119 104-111	26-46 26-47	5-L 6-L	Woolridge-20 Dailey-25	Johnson-8 Greenwood-16	Pressey-20 Malone-29	9,846 11,821
7 3 74	Apr. 2	Ĺ	aNew York	113-115	26-47 26-48	7-L	Dailey-44	Greenwood-9	Sparrow-24	7,301
<i>75</i>	Apr. 3	L	NEW YORK	96-113	26-49	8-L	Wiggins-20	Johnson-16	Tucker-20	3,329
76	Apr. 5	L	@Cleveland	99-114	26-50	9-L	Dailey-23	Corzine/Johnson-9	Shelton-21	2,804
77 78	Apr. 6	W L	ATLANTA @Boston	111-103 110 117	27-50 27-51	1-W 1-L	<i>Dailey-21</i> Dailey-31	Johnson-12 Johnson-11	<i>Wilkins-23</i> Bird-30	4,034 14,890
78 79	Apr. 8 Apr. 9	L	@Boston @Washington	110-117 134-136 (20T)	27-51	1-L 2-L	Dailey-32	Johnson-II Bryant-10	Ballard-33	14,890 5,268
80	Apr. 11	Ĺ	NEW JERSEY	112-129	27-53	3-L	Woolridge-22	Greenwood-13	Dawkins-18	5,221
81	Apr. 13	L	MILWAUKEE	<i>85-109</i>	27-54	4-L	Woolridge-20	Greenwood-12	Johnson-18	4,042
82	Apr. 15	L	@Philadelphia	115-129	27-55	5-L	Lester-16	Oldham-9	Erving-22	10,120



LEFT TO RIGHT: (first row): Ronnie Lester, Mitchell Wiggins, Quintin Dailey, Assistant Coach Bill Blair. (second row): Ennis Whatley, Assistant Coach/Scout Mike Thibault, Head Coach Kevin Loughery. (third row): Trainer Mark Pfeil, Orlando Woolridge, Dave Corzine, Rod Higgins, Assistant Coach Fred Carter, General Manager Rod Thorn. (fourth row): Wallace Bryant, Steve Johnson, Jawann Oldham, Sidney Green, David Greenwood.

DRAFT: First round, Sidney Green (Nevada-Las Vegas), Ennis Whatley (Alabama) and Mitchell Wiggins (Florida State); second round, Chris McNealy (San Jose State).

RECORD: 27-55 (FIFTH PLACE)


REGULAR SEASON: Named Kevin Loughery Head Coach (06/07/83) ... opening day lineup: forwards David Greenwood and Orlando Woolridge, center Dave Corzine, guards Quintin Dailey and Ennis Whatley ... seven-game winning streak snapped with 103-96 loss at Detroit (12/30/83) ... Whatley tied Stadium record with 22 assists in 113-111 loss to New York (01/14/84) ... traded Reggie Theus to Kansas City for Steve Johnson and a future draft pick (02/15/84) ... as youngest player in NBA, Whatley set team-assist record for rookies (662).

PLAYOFFS: Failed to qualify for third straight year.

HONORS: Woolridge led Bulls in scoring (19.3) ... Greenwood led Bulls in rebounding (10.1).

GAME	DATE	W-L	OPPONENT	SCORE BULLS-OPP.	TOTAL RECORD	SK	BULLS HI. Scorer	BULLS HI. REBOUNDER	OPPONENT HI. SCORER	GAME ATTEN.
1	Oct. 26	W	WASHINGTON	109-93	1-0	1-W	Woolridge-28	Johnson/Woolridge-9	Johnson/Williams-15	13,913
2	Oct. 27	L	a Milwaukee	106-108	1-1	1-L	Woolridge-29	Green-10	Cummings-34	11,052
3	Oct. 29	W	MILWAUKEE	116-110	2-1	1-W	Jordan-37	Woolridge-12	Moncrief-28	9,356
4	Oct. 30	W	@Kansas City	109-104	3-1	2-W	Jordan-25	Jones-8	E. Johnson-24	9,391
5	Nov. 1	L	@Denver	113-129	3-2	1-L	Dailey-26	Green-9	Natt-31	9,413
6	Nov. 7	W	@Detroit	122-118	4-2	1-W	Dailey-29	Jones-11	Thomas-35	15,542
7 8	Nov. 8 Nov. 10	W	@New York @Indiana	121-106 118-116	5-2 6-2	2-W 3-W	Jordan-33 Woolridge-31	Jordan-8 Corzine-13	King-34 Kellogg-31	19,252 16.920
9 9	Nov. 13	W	SAN ANTONIO	120-117	7-2	0-₩ 4-W	Jordan-45	Jordan-10	Gervin-28	9,866
10	Nov. 15	ï	BOSTON	105-125	7-2 7-3	1-L	Jordan-27	Jones-9	Maxwell-30	17,753*
11	Nov. 17	ī	PHILADELPHIA	100-109	7-4	2-L	Woolridge-33	Grnwd/Jrdn/Wirdg-5	Malone-39	18,116*
12	Nov. 19	ī	INDIANA	120-137	7-5	3-L	Jordan-34	Jones-9	Fleming-26	7,516
13	Nov. 21	L	@Milwaukee	98-108	7-6	4-L	Jordan-35	Johnson-14	Pressey-27	11,052
14	Nov. 23	W	@Seattle	114-94	8-6	1-W	Jordan-23	Greenwood-9	Wood-21	12,283
15	Nov. 24	L	@Portland	131-141	8-7	1-L	Jordan-30	Corzine/Johnson-10	Paxson-31	12,666
16	Nov. 27	L	@Golden State	103-109	8-8	2-L	Woolridge-20	Greenwood-8	Floyd-25	13,295
17	Nov. 29	L	@Phoenix	95-100	8-9	3-L	Jordan-22	Johnson-13	Nance-24	12,713
18	Nov. 30	W	@L.A. Clippers	104-100	9-9	1-W	Woolridge-23	Jones-10	Smith-33	14,366
19	Dec. 2	W	@L.A. Lakers	113-112	10-9	2-W	Dailey-28	Greenwood-13	Abdul-Jabbar-32	17,505
20	Dec. 4	W	NEW JERSEY	112-97	11-9	3-W	Woolridge-37	Johnson-10	Richardson-22	6,126
21 22	Dec. 7 Dec. 8	W	NEW YORK Dallas	95-93 99-97	12-9 13-9	4-W 5-W	Woolridge-23 Woolridge-30	Johnson-10 Johnson/Jones-9	Orr-23 Aguirre-24	8,022
23	Dec. 11	L	DETROIT	101-108	13-10	3-W 1-L	Jordan-27	Jones-11	Tyler-26	13,167 16.066
24	Dec. 12	Ī	@Detroit	95-102	13-10	2-L	Inrdan-21	Jones-7	Thomas-23	14,016
25	Dec. 14	Ĺ	@New Jersey	109-111	13-12	3-L	Jordan-34	Jordan-8	Birdsong-24	14,010
26	Dec. 15	Ĺ	PHILADELPHIA	102-114	13-13	4-L	Woolridge-30	Oldham-8	Malone-28	16,261
27	Dec. 18	ī	HOUSTON	96-104	13-14	5-L	Woolridge-28	Woolridge-12	Olajuwon-24	18,543*
28	Dec. 20	W	@Atlanta#	132-129 (20T)	14-14	1-W	Jordan-34	Johnson-16	Rivers-30	5,647
29	Dec. 22	W	BOSTON	110-85	15-14	2-W	Jordan-32	Jordan-12	Ainge-16	14,414
30	Dec. 27	W	CLEVELAND	112-108	16-14	3-W	Jordan-45	Greenwood-8	Free-30	10,551
31	Dec. 29	L	ATLANTA	101-104	16-15	1-L	Johnson-27	Jones-10	Rivers-20	12,695
32	Jan. 2	L	@Atlanta	107-121	16-16	2-L	Jordan/Woolridge-25	Greenwood-10	Wilkins-35	11,274
33	Jan. 4	W	MILWAUKEE	106-101	17-16	1-W	Dailey-26	Johnson-13	Moncrief-29	13,357
34	Jan. 5	L	@New York	113-119	17-17	1-L	Jordan-42	Corzine-12	King-34	17,865
35	Jan. 9	L	@Boston	108-111	17-18	2-L	Jordan-36	Corzine-9	Bird-28	14,890
36	Jan. 11	W	NEW YORK	113-97	18-18	1-W	Jordan-23 Iordan-24	Greenwood-8	Walker-16	11,556
37 38	Jan. 12 Jan. 14	W W	@Cleveland DENVER	98-101 122-113	18-19 19-19	1-L 1-W	Jordan-24 Jordan-35	Jordan-12 Jordan-14	Free-32 English-25	18,074
39	Jan. 14 Jan. 16	L	aNew Jersey	94-100	19-19 19-20	1-W	Inrdan-27	Jordan-7	Birdsong-20	8,922 12.787
40	Jan. 17	W	CLEVELAND	98-93	20-20	1-W	Jordan-25	Corzine-12	Hinson-19	7,199
41	Jan. 19	ĩ	alndiana	107-110	20-21	1-L	Jordan-38	Jordan-12	Williams-24	11,303
42	Jan. 22	W	PORTLAND	123-115	21-21	1-W	Jordan/Woolridge-29	Jordan-12	Thompson-25	6,321
43	Jan. 25	W	SEATTLE	93-76	22-21	2-W	Jordan-22	Johnson-11	Sikma-16	17,032
44	Jan. 26	W	ATLANTA	117-104	23-21	3-W	Jordan-45	Johnson-13	Wilkins-30	10,459
45	Jan. 29	W	KANSAS CITY	103-97	24-21	4-W	Jordan-26	Johnson-9	E.Johnson-26	7,216
46	Jan. 30	L	@Washington	95-106	24-22	1-L	Jordan-38	Green-10	Williams-29	18,484
47	Feb. 1	L	@Philadelphia	110-121	24-23	2-L	Jordan-31	Green-14	Malone-23	17,921
48	Feb. 5	L	BOSTON	106-110	24-24	3-L	Jordan-41	Jordan-12	McHale-29	18,061*
49	Feb. 7	L	@Cleveland	99-108	24-25	4-L	Jordan-23	Woolridge-11	Free-29	9,113
50	Feb. 12	W	DETROIT	139-126 (OT)	25-25	1-W	Jordan-49	Jordan/Green-15	Johnson-28	13,363
51 52	Feb. 15 Feb. 17	L L	<i>INDIANA</i> @Milwaukee	96-114 105-125	25-26 25-27	1-L 2-I	Woolridge-24 Jordan-26	Johnson-11 Crzne/Grnwd/Green-6	Williams-24 Monorief-21	7,782 11.052
53	Feb. 19	Ĺ	L.A. LAKERS	117-127	25-28	3-L	Woolridge-30	Woolridge-9	Abdul-Jabbar-27	19,052*
54	Feb. 22	Ĺ	aBoston +	105-115	25-29	4-L	Jordan-26	Johnson-9	Bird-34	15.685
55	Feb. 23	W	GOLDEN STATE	140-125	26-29	1-W	Jordan-38	Greenwood-10	Floyd-25	11,475
56	Feb. 26	ï	CLEVELAND	118-123 (OT)	26-30	1-L	Jordan-28	Greenwood-16	Hinson-25	6,965
57	Feb. 27	ī	@Detroit	99-108	26-31	2-L	Jordan-24	Johnson/Jordan-6	Laimbeer-28	20,114
58	Mar. 1	W	NEW YORK	109-104	27-31	1-W	Woolridge-28	Jordan-10	King-41	12,681
59	Mar. 3	L	NEW JERSEY	113-117	27-32	1-L	Jordan-37	Jordan-14	Birdsong-30	9,363
60	Mar. 5	W	WASHINGTON	104-99	28-32	1-W	Jordan-37	Jrdn/Oldhm/Wlrdg-9	Williams-18	5,629
61	Mar. 6	W	@Boston	107-104	29-32	2-W	Jordan-33	Greenwood-8	Parish-26	14,890
62	Mar. 8	W	L.A. CLIPPERS	117-101	30-32	3-W	Woolridge-28	Oldham/Woolridge-9	Smith-23	7,626
63	Mar. 9	L	UTAH	105-111	30-33	1-L	Woolridge-35	Woolridge-16	Griffith-40	12,288
64 65	Mar. 11 <i>Mar. 12</i>	L W	@Washington	112-119	30-34	2-L 1-W	Dailey-24 <i>Jordan-32</i>	Corzine-8 Greenwood-9	Malone-37	11,262
66	Mar. 12 Mar. 14	L	DETROIT aNew York	111-110 97-106	31-34 31-35	1-W	Dailev-23	Greenwood-8	Roundfield/Laimbeer-21 King-24	13,227 13.766
<i>67</i>	Mar. 15	w	PHOENIX	103-97	32-35	1-W	Jordan-27	Jordan-9	Adams-36	8.625
68	Mar. 17	w	MILWAUKEE	119-117 (OT)	33-35	2-W	Jordan-32	Jordan/Woolridge-11	Cummings/Moncrief-28	16,022
69	Mar. 19	ľ	@Houston	100-106	33-36	1-L	Jordan-31	Johnson/Oldham-8	Sampson-26	16,016
70	Mar. 20	Ĺ	@San Antonio	98-106	33-37	2-L	Jordan-38	Greenwood-9	Mitchell-31	10,018
71	Mar. 23	W	@Dallas	107-97	34-37	1-W	Johnson-31	Jordan-9	Aguirre-32	17,007
72	Mar. 24	Ĺ	@Utah	92-110	34-38	1-L	Jordan-26	Greenwood-10	Dantley-29	8,953
73	Mar. 26	W	INDIANA	120-119	35-38	1-W	Jordan-38	Woolridge-12	Sichting-23	7,268
74	Mar. 28	L	@Cleveland	114-122	35-39	1-L	Jordan-35	Greenwood-11	Free-32	9,104
75	Mar. 30	L	PHILADELPHIA	117-122	35-40	2-L	Jordan-38	Oldham-6	Malone-31	18,133*
76	Apr. 2	W	NEW JERSEY	108-94	36-40	1-W	Jordan-31	Green-12	Richardson-29	9,636
77	Apr. 3	W	@Washington	100-91	37-40	2-W	Jordan/Woolridge-25	Greenwood-9	Malone-22	11,201
78	Apr. 5	L	@Philadelphia	113-116	37-41	1-L	Jordan-40	Green-10	Malone-27	16,579
79 on	Apr. 6	W	@Atlanta	117-114	38-41	1-W	Jordan-33	Greenwood-11	Wilkins-30	10,888
80 81	Apr. 8	L L	@Indiana <i>ATLANTA</i>	103-107 108-119	38-42 38-43	1-L 2-L	Jordan-22 Jordan-28	Jordan/Wooldridge-8 Green-14	Kellogg-34 Wilkins-31	11,225 15,747
81 82	Apr. 12 Apr. 13	L	allania aNew Jersey	113-123	38-43 38-44	2-L 3-L	Jordan-28 Woolridge-33	Green-6	WIKINS-31 Richardson/King-20	1 5,747 18,758
UL	Apr. IU	L	Muou inian)	110 120	00 44	UL	*home collect # -+ N	Orlogo	mondidoni/king co	10,700

*home sellout #at New Orleans +at Hartford



LEFT TO RIGHT: (front row): Ronnie Lester. Ennis Whatley. Michael Jordan. Quintin Dailey. Wes Matthews. (middle row): Trainer Mark Pfeil, Assistant Coach Fred Carter, Head Coach Kevin Loughery, General Manager Rod Thorn, Assistant Coach Bill Blair. (back row): Orlando Woolridge, Charles Jones, Caldwell Jones, Dave Corzine, Jawann Oldham, Steve Johnson, Sidney Green, Rod Higgins. (not pictured) Assistant Coach/Scout Mike Thibault.

DRAFT: First round, Michael Jordan (North Carolina); second round, Ben Coleman (Maryland) and Greg Wiltjer (Victoria).

RECORD: 38-44 (THIRD PLACE)

REGULAR SEASON: Opening day lineup: forwards Steve Johnson and Orlando Woolridge, center Caldwell Jones, guards Michael Jordan and Ennis Whatley ... defeated Washington 109-83 as Jordan scored 16 points in debut (10/26/84) ... re-signed free agent David Greenwood (12/16/84) ... Jordan broke own rookie-scoring record with 49 points in 139-126 win over Detroit (02/12/85) ... released Rod Thorn as General Manager and named Jerry Krause Vice President of Basketball Operations (03/26/85) ... Jordan set club single-season record for points (2.313), field goals (837), free throws (630), free throw attempts (746) and steals (196).

PLAYOFFS: Qualified for first time since 1981 ... eliminated 3-1 by Milwaukee ... fired Kevin Loughery as Head Coach (05/28/85).

HONORS: Jordan selected as a starter to East All-Star Team ... Jordan led Bulls in scoring (28.2), rebounding (6.5), assists (5.9) and steals (2.39) ... Jordan named NBA Rookie of the Year, Sporting News Rookie of the Year, Schick Pivotal Player of the Year, Seagram's NBA Player of the Year.

GAME	NATE	W-L	OPPONENT	SCORE BULLS-OPP.	TOTAL RECORD	SK	BULLS HI. Scorer	BULLS HI. REBOUNDER	OPPONENT HI. SCORER	GAME ATTEN.
1	Oct. 25	W	CLEVELAND	116-115 (OT)	1-0	1-W	Woolridge-35	Woolridge-12	Free-27	11,124
2	Oct. 26	W	DETROIT	121-118	2-0	2-W	Jordan-33	Corzine-10	Thomas-36	15,137
3	Oct. 29	W	@Golden State	111-105	3-0	3-W	Woolridge-27	Green-11	Floyd-32	11,210
4	Oct. 31	L	@L.A. Clippers	112-120	3-1	1-L	Woolridge-28	Green-8	M. Johnson-33	7,809
5	Nov. 2	L	@Seattle	100-118	3-2	2-L	Woolridge-26	Oakley-10	Chambers-23	12,369
6	Nov. 6	L	@Detroit	105-122	3-3	3-L	Woolridge-37	Green-13	Thomas-23	12,156
7 8	Nov. 7 Nov. 9	L W	aNew Jersey aNew York	97-106 97-94	3-4 4-4	4-L 1-W	Woolridge-25	Wirge/Grn/Oakly-9	B. Williams-23	10,149 18,737
9	NOV. 9	Ľ	MILWAUKEE	97-94 103-132	4-4 4-5	1-V	Woolridge-28 Woolridge-31	Green-12 Corzine-10	Ewing-26 Cummings-26	10,737 10,312
10	Nov. 12	Ĺ	@Philadelphia	106-110	4-6	2-L	Woolridge-34	Green-16	Malone-21	10,312
11	Nov. 15	ì	@Milwaukee	103-118	4-7	3-L	Woolridge-21	Green-14	Cummings-22	11,052
12	Nov. 16	Ĺ	CLEVELAND	128-132 (OT)	4-8	4-L	Woolridge-35	Corzine-12	Free-28	9,133
13	Nov. 19	W	INDIANA	121-114	5-8	1-W	Woolridge-35	Green-13	H. Williams-27	10,433
14	Nov. 20	L	aAtlanta	101-116	5-9	1-L	Dailey-23	Oakley-10	Wilkins-28	7,179
15	Nov. 23	W	GOLDEN STATE	135-108	6-9	1-W	Gervin-32	Green-16	Short-30	10,377
16	Nov. 24	L	@Washington	106-115	6-10	1-L	Dailey-27	Green-9	Ruland-27	6,720
17	Nov. 26	W	@Denver	128-123	7-10	1-W	Gervin-27	Oldham-10	English-26	10,955
18	Nov. 27	L	@Utah	96-114	7-11	1-L	Woolridge-22	Woolridge/Oldham-8	Dantley-38	11,920
19 20	Nov. 29	L	@Portland	107-122 113-117	7-12 7-13	2-L 3-L	Gervin-21	Oakley-14	Vandeweghe-23	11,920 17,505
20	Dec. 1 Dec. 3	L L	@L.A. Lakers @Sacramento	118-131	7-13 7-14	0-L 4-L	Dailey-19 Woolridge-23	Oldham-7 Corzine-8	Worthy-33 E. Johnson-29	10,333
22	Dec. 4	Ĺ	@Phoenix	99-100	7-14	4-L 5-L	Woolridge-29	Green-10	Nance-29	10,369
23	Dec. G	W	@San Antonio	131-123	8-15	1-W	Dailey-27	Corzine-13	Robertson-23	13,960
24	Dec. 7	Ľ	@Houston	104-116	8-16	1-L	Woolridge-25	Corzine-7	Olajuwon-33	14,597
25	Dec. 10	Ĺ	SAN ANTONIO	107-109	8-17	2-L	Woolridge/Dailey-25	Corzine-12	Robertson-29	7,892
26	Dec. 12	W	PHILADELPHIA	106-102	9-17	1-W	Green-22	Green-14	Barkley-25	11.123
27	Dec. 14	L	SACRAMENTO	103-108	9-18	1-L	Green-21	Green-14	Theus-21	8,823
28	Dec. 15	L	@Boston	104-109	9-19	2-L	Woolridge-26	Green-16	Bird-34	14,890
29	Dec. 17	W	BOSTON	116-108	10-19	1-W	Woolridge-37	Oldham-12	D. Johnson-25	13,786
30	Dec. 19	L	WASHINGTON	92-98	10-20	1-L	Dailey-31	Woolridge-9	C. Robinson-27	9,279
31	Dec. 21	W	UTAH	117-104	11-20	1-W	Gervin-21	Green-15	Dantley-20	10,823
32	Dec. 26	L	NEW YORK	96-113	11-21	1-L	Gervin-30	Oakley-12	Cummings-22	12,362
33	Dec. 28	W	INDIANA	108-104	12-21	1-W	Woolridge-31	Green-15	Tisdale-26	7,124
34	Dec. 30	W	@Cleveland	121-117	13-21	2-W	Gervin-31	Green-11	Free-29	11,086
35	Jan. 2 Jan. 4	W	DETROIT	131-122 100-111	14-21 14-22	3-W	Dailey/Woolridge-26	Corzine-13	Thomas-29 Wilkins-27	13,247
36 37	Jan. 4 Jan. 7	L L	ATLANTA New Jersey	100-111 105-110	14-22 14-23	1-L 2-L	Woolridge-21 Gervin-28	Oldham-12 Green-18	Wiikins-27 Dawkins-24	8,826 7,716
38	Jan. 1	W	L.A. CLIPPERS	132-123	14-23 15-23	2-L 1-W	Woolridae-28	Woolridge/Oakley-7	Nixon-26	9,469
39	Jan. 14	ï	WASHINGTON	113-117	15-23 15-24	1-L	Woolridge-23	Green-9	Malone-26	7,238
40	Jan. 15	Ĺ	a Detroit	115-123	15-25	2-L	Gervin-27	Green-14	Thomas-28	10,350
41	Jan. 17	Ĺ	PHILADELPHIA	118-120 (OT)	15-26	3-L	Gervin-31	Green/Banks-8	Cheeks-28	13,765
42	Jan. 19	L	@Washington	98-112	15-27	4-L	Woolridge-20	Corzine-15	Malone-40	17,781
43	Jan. 20	L	L.A. LAKERS	118-133	15-28	5-L	Woolridge-23	Woolridge-11	Worthy-33	17,284*
44	Jan. 25	W	PHOENIX	133-114	16-28	1-W	Woolridge-44	Green-11	Davis-30	10,634
45	Jan. 27	L	@Dallas	116-124	16-29	1-L	Gervin-45	Corzine-9	Blackman-33	16,498
46	Jan. 28	L	aNew York	111-118	16-30	2-L	Dailey-38	Oakley-14	Ewing-37	12,150
47	Jan. 30	L	BOSTON	91-101	16-31	3-L	Green-21	Green-10	Bird-26	15,207
48	Feb. 1	W	HOUSTON	132-122	17-31	1-W	Gervin-35	Oakley-17	Olajuwon-33	12,327
49	Feb. 2	L	@Indiana	106-131	17-32	1-L	Oakley-22	Green-14	Fleming-27	10,911
50	Feb. 4 Feb. 6	L	DETROIT (a) Milwaykaa	115-117 97-117	17-33 17-34	2-L 3-L	Green-29	Oakley/Green-12	Tripucka-28	9,456
51 52	Feb. 12	L L	@Milwaukee @Philadelphia	98-106	17-34	0-L 4-L	Oakley-18 Gervin-30	Oakley/Banks-10 Oakley-14	Pierce-18 Malone/Cheeks-22	11,052 11,121
53	Feb. 14	Ĺ	INDIANA	88-104	17-36	5-L	Oakley-17	Oakley-13	Williams-39	10,346
54	Feb. 16	ī	DALLAS	114-120	17-37	6-L	Oakley-28	Oakley/Corzine-15	Blackman-28	12,222
55	Feb. 17	ī	@Indiana	110-124	17-38	7-L	Gervin-23	Oakley-7	Anderson/Williams-22	11,306
56	Feb. 19	W	@New Jersey	99-96	18-38	1-W	Holton-18	Green-15	Gminski/King-28	9,292
57	Feb. 21	W	PORTLAND	108-96	19-38	2-W	Banks-26	Oakley-15	Vandeweghe-24	8,827
58	Feb. 22	W	SEATTLE	129-125 (30T)	20-38	3-W	Banks-38	Oakley-20	Chambers-31	10,247
59	Feb. 24	L	@Detroit	100-110	20-39	1-L	Gervin-26	Oakley/Green-12	Tripucka-41	15,796
60	Feb. 25	L	PHILADELPHIA	108-122	20-40	2-L	Oakley-31	Oakley-13	Malone-42	11,247
61	Feb. 28	W	CLEVELAND	116-96	21-40	1-W	Gervin-26	Oakley-14	Turpin-18	17,483*
<i>62</i>	Mar. 4	L	BOSTON	<i>94-106</i>	21-41	1-L	Oakley-22	Smrek-10	McHale-23	14,172
63	Mar. 5	L	@Boston	97-108	21-42	2-L	Green-25	Oakley-9	Bird-26	14,890
64 65	Mar. 7	L	ATLANTA	108-112	21-43 22-43	3-L 1-W	Gervin-37	Oakley/Oldham-9	Wilkins-42	12,022
66	Mar. 9 Mar. 11	W	NEW YORK New Jersey	114-101 113-100	22-43 23-43	1-W 2-W	Green-31 Banks-26	Oakley-15 Oakley-14	Bailey-24 Gminski-19	9,736 8,722
67	mar. 11 Mar. 13	W	DENVER	112-102	23-43 24-43	2-W 3-W	Green-28	Oakley-14	Natt-21	8,649
68	mar. 15 Mar. 15	ï.	MILWAUKEE	116-125 (OT)	24-43	• • •	Oakley-35	Oakley-26	Cummings-34	15,208
69	Mar. 17	Ĺ	@Atlanta	96-106	24-45	2-L	Oakley-20	Oakley-15	Wilkins-29	9,812
70	Mar. 19	Ĺ	@Philadelphia	112-118	24-46	3-L	Gervin-20	Oakley-11	Erving/Malone-29	9,343
71	Mar. 21	i	@Boston	105-126	24-47	4-L	Woolridge-24	Oakley-11	Bird-32	14,890
72	Mar. 22	Ĺ	@Cleveland	97-123	24-48	5-L	Gervin-20	Oakley-18	Free-38	10,091
73	Mar. 25	W	NEW YORK	111-98	25-48	1-W	Woolridge-22	Oakley-12	Bannister-22	10,561
74	Mar. 28	L	@New Jersey	107-118	25-49	1-L	Woolridge-32	Oakley-14	Gminski-26	14,846
75	Mar. 29	W	@New York	106-96	26-49	1-W	Jordan-24	Oakley/Banks-11	Bannister-24	12,720
76	Apr. 1	L	@Milwaukee	107-116	26-50	1-L	Jordan-28	Oakley-12	Cummings-32	11,052
77	Apr. 3	W	@Indiana	109-108	27-50	1-W	Jordan-26	Banks-10	Tisdale-30	11,599
78	Apr. 5	W	ATLANTA	102-97	28-50	2-W	Jordan-30	Oakley-15	Wilkins-28	17,769*
<i>79</i>	Apr. 7	W	MILWAUKEE	107-101	29-50	3-W	Jordan-26	Oakley-15	Reynolds-17	10,249
80	Apr. 8	L	@Atlanta	118-131	29-51	1-L	Jordan-30	Oakley-9	Wilkins-37	8,806
81	Apr. 11	W	WASHINGTON ©Cloudland	105-103	30-51	1-W	Jordan-31	Oakley-20	Malone-24	18,869*
82	Apr. 13	L	@Cleveland	97-104	30-52	1-L	Jordan-29	Oakley-6	Free-31	8,056



LEFT TO RIGHT: (front row): Billy McKinney, Rod Higgins, Michael Jordan, Gene Banks, Kyle Macy. (middle row): Trainer Mark Pfeil, Assistant Coach Murray Arnold, Vice President- Basketball Operations Jerry Krause, Head Coach Stan Albeck, Assistant Coach Tex Winter, Assistant Coach/Scout Mike Thibault. (back row): Orlando Woolridge, David Greenwood, Dave Corzine, Jawann Oldham, Mike Smrek, Sidnev Green, Charles Oaklev,

DRAFT: First round, Keith Lee (Memphis State); second round, Ken Johnson (Michigan State), Aubrey Sherrod (Wichita State) and Adrian Branch (Maryland). Lee's draft rights and guard Ennis Whatley traded to Cleveland for forward Charles Oakley (ninth overall) and Sacramento pick Calvin Duncan (30th overall). Johnson's draft rights and forward Ben Coleman traded to Portland for draft rights to Mike Smrek.

RECORD: 30-52 (FOURTH PLACE)


REGULAR SEASON: Named Stan Albeck Head Coach, and traded forward Steve Johnson and second-round draft pick to San Antonio for forward Gene Banks (06/17/85) ... traded forward David Greenwood to San Antonio for guard George Gervin (10/24/85) ... won third straight game, 111-105 at Golden State, but lost guard Michael Jordan for 64 games with broken foot (10/29/85) ... lost eight of first nine without Jordan ... activated Jordan (03/14/86) ... clinched playoff berth with 105-103 win over Washington before a season-high 18,869 in attendance at Stadium (04/11/86).

PLAYOFFS: Qualified for second straight year ... Jordan scored NBA playoff-record 63 points in the Bulls' 135-131 double overtime loss at Boston (04/20/86) ... eliminated 0-3 by Boston ... fired Albeck as Head Coach (05/19/86).

HONORS: Jordan led Bulls in scoring (22.7) ... Oakley led Bulls in rebounding (8.6).

1986/87 CHICAGO BULLS

GAME	NATE	W-L	OPPONENT	SCORE BULLS-OPP.	TOTAL RECORD	SK	BULLS HI. SCORER	BULLS HI. Rebounder	OPPONENT HI. SCORER	GAME ATTEN.
1	Nov.1	W	aNew York	108-103	1-0	1-W	Jordan-50	Cureton-13	Sparrow-24	19,325
2	Nov. 2	W	a Cleveland	94-89	2-0	2-W	Jordan-41	Oakley-15	Harper-23	17,540
3	Nov. 4	W	SAN ANTONIO	111-104	3-0	3-W	Jordan-34	Oakley/Cureton-15	Mitchell-34	12.282
4	Nov. 7	Ü	@Detroit	109-115	3-1	1-L	Jordan-33	Dakley-19	Thomas-29	18,579
5	Nov. 8	W	PHOENIX	101-96	4-1	1-W	Jordan-39	Oakley-17	Davis/Nance-27	15,122
6	Nov. 11	W	ATLANTA	112-110	5-1	2-W	Jordan-34	Cureton-11	Wilkins-26	16,877
7	Nov. 12	Ĺ	@Washington	99-101	5-2	1-L	Jordan-28	Oakley-13	M. Malone-33	15,121
8	Nov. 14 Nov. 21	L W	BOSTON	98-110	5-3	2-L	Jordan-48 Jordan-40	Oakley-13	Bird-37	18,919*
9 10	Nov. 21 Nov. 22	W	NEW YORK Washington	101-99 93-84	6-3 7-3	1-W 2-W	Jordan-40 Jordan-22	Oakley/Corzine-7 Oakley-12	Sparrow-22 J. Malone-32	14,328 17,229
11	Nov. 26	ľ	@Denver	107-109	7- 3 7-4	1-L	Jordan-37	Corzine-14	English-32	17.022
12	Nov. 28	Ĺ	@L.A. Lakers	103-110	7-5	2-L	Jordan-41	Oakley-21	Johnson-30	17,505
13	Nov. 29	L	@Golden State	106-113	7-6	3-L	Jordan-40	Oakley-9	Carroll-28	15,025
14	Dec. 2	W	@Seattle	115-109 (OT)	8-6	1-W	Jordan-40	Oakley-12	Chambers/McDaniel-29	13,438
15	Dec. 3	L	@Utah	94-99	8-7	1-L	Jordan-45	Oakley-14	Malone-24	12,212
16 17	Dec. 5	L	@Phoenix	112-114	8-8 8-9	2-L	Jordan-43	Oakley/Corzine-9	Davis-31	14,519
18	Dec. 6 Dec. 9	L W	@San Antonio DENVER	97-106 106-100	9-9	3-L 1-W	Jordan-43 Jordan-40	Cureton-9 Oakley-13	Robertson-30 English-28	11,939 10,717
19	Dec. 10	ľ	@Atlanta	95-123	9-10	1-W	Jordan-41	Oaklev-10	Wilkins-57	16,522
20	Dec. 12	W	@Milwaukee	106-93	10-10	1-W	Jordan-41	Dakley-16	Hodges-23	11,052
21	Dec. 13	Ï	MILWAUKEE	90-113	10-11	1-L	Paxson-16	Brown-9	Pressey-20	17,335
22	Dec. 16	W	NEW JERSEY	99-98	11-11	1-W	Jordan-41	Oakley-11	Gminski-24	10,162
23	Dec. 18	W	aIndiana	97-88	12-11	2-W	Jordan-41	Oakley-11	Person-17	15,844
24	Dec. 20	L	UTAH	89-91	12-12	1-W	Jordan-27	Oakley-17	Malone-17	11,493
25 26	Dec. 23 Dec. 25	W L	CLEVELAND a New York	108-92 85-86	13-12 13-13	<i>1-W</i> 1-L	Jordan-43 Jordan-30	Corzine-10	Williams-17	14,698 15.811
20 27	Dec. 27	W	INDIANA	105-93	14-13	1-W	Jordan-44	Oakley-12 Oakley-13	Ewing-28 <i>Person-23</i>	16,781
28	Dec. 21	Ï.	GOLDEN STATE	99-102	14-13	1-W	Jordan-31	Corzine-8	Carroll-25	15,317
29	Jan. 2	ī	@Boston	99-113	14-15	2-L	Jordan-34	Oakley-13	Bird-37	14,890
30	Jan. 3	W	DETROIT	124-119	15-15	1-W	Jordan-47	Oakley-18	Thomas-36	15,413
31	Jan. 6	W	@Cleveland	99-95	16-15	2-W	Jordan-27	Oakley-18	Harper-22	12,151
32	Jan. 8	W	PORTLAND	121-117	17-15	3-W	Jordan-53	Oakley-16	Vandeweghe-35	11,033
33	Jan. 10	W	NEW JERSEY	119-109	18-15	4-W	Jordan-31	Sellers-13	Williams-23	16,243
34 35	Jan. 15 Ian. 17	L W	HOUSTON Philadelphia	96-107 105-89	18-16 19-16	1-L 1-W	Jordan-43 Jordan-47	Corzine-12 Oakley-17	Reid-26 Barkley-21	17,038 18,222*
36	Jan. 17 Jan. 19	L	@Indiana	95-109	19-10 19-17	1-W	Jordan-32	Oakley-18	Person-27	14,754
37	Jan. 20	W	MILWAUKEE	103-90	20-17	1-W	Jordan-31	Sellers-11	Cummings-27	13,674
38	Jan. 23	W	CLEVELAND	117-96	21-17	2-W	Jordan-35	Oakley-12	Harper-24	15,906
39	Jan. 24	L	@Cleveland	84-114	21-18	1-L	Jordan-27	Cureton/Banks-6	Hubbard-23	20,103
40	Jan. 27	L	BOSTON	97-105	21-19	2-L	Jordan-30	Corzine/Oakley-17	McHale-30	18,106*
41	Jan. 28	L	@Boston	103-132	21-20	3-L	Jordan-27	Oakley-11	Bird/Johnson-26	14,890
42 43	Jan. 30 Feh. 1	l L	@Philadelphia @Detroit	112-121 92-94	21-21 21-22	4-L 5-L	Jordan-49 Jordan-38	Oakley-17 Oakley-17	Barkley-40	17,967 38,873
40 44	Feb. 3	W	WASHINGTON	98-91	22-22	1-W	Jordan-32	Oakley-13	Dantley-25 <i>J. Malone/Whatley-20</i>	12,847
45	Feb. 5	ľ	@Milwaukee	105-120	22-23	1-L	Jordan-36	Oakley-10	Pierce-32	11,052
46	Feb. 10	W	PHILADELPHIA	104-99	23-23	1-W	Jordan-29	Oakley-12	Erving-30	17,234
47	Feb. 13	W	SEATTLE	106-98	24-23	2-W	Jordan-45	Banks-17	McDaniel-27	16,251
48	Feb. 14	W	aNew York	112-108	25-23	3-W	Jordan-33	Oakley-13	Ewing-27	19,591
49	Feb. 16	L	SACRAMENTO	120-124 (OT)	25-24	1-L	Jordan-43	Oakley/Corzine-14	Thorpe-29	13,771
50 51	Feb. 20 Feb. 22	L W	L.A. LAKERS CLEVELAND	100-110 102-98	25-25 26-25	2-L 1-W	Jordan-33 Jordan-43	Oakley-11	Johnson-28	18,079* 17,102
52	Feb. 24	W	ATLANTA	113-103	20-25 27-25	2-W	Jordan-34	Oakley/Sellers-8 Jordan-12	Harper-22 Wilkins-22	17,102 17,815*
53	Feb. 26	W	NEW JERSEY	128-113	28-25	3-W	Jordan-58	Oakley-17	B. Williams-25	14,098
54	Feb. 28	W	MILWAUKEE	107-104	29-25	4-W	Jordan-37	Oakley-15	Cummings-23	18,122*
55	Mar. 1	L	aNew Jersey	95-105	29-26	1-L	Jordan-30	Oakley-9	Gminski-25	14,826
56	Mar. 3	W	L.A. CLIPPERS	114-80	30-26	1-W	Jordan-30	Banks-11	Valentine-18	11,915
57	Mar. 4	W	@Detroit	125-120 (OT)	31-26	2-W	Jordan-61	Oakley-16	Dantley-32	30,281
58 59	Mar. 6 Mar. 8	L W	NEW YORK Dallas	109-110 115-105 (OT)	31-27 32-27	1-L 1-W	Jordan-27 Jordan-33	Oakley-17 Oakley-20	G. Wilkins-33 Blackman-28	18,217* 17,855*
60	Mar. 9	,,,,,,,,,,,,,,,,,,,,,,,,,,,,,,,,,,,,,,,	@Atlanta	103-108	32-28	1-L	Jordan-31	Oakley-19	Willis-30	16,522
61	Mar. 11	Ĺ	@Philadelphia	108-117	32-29	2-L	Inrdan-49	Oakley-20	Barkley-31	15,308
62	Mar. 13	Ĺ	DETROIT	99-100	32-30	3-L	Jordan-24	Oakley-12	Thomas-30	18,122*
63	Mar. 14	L	a Washington	105-106 (OT)	32-31	4-L	Sellers-25	Oakley-19	J. Malone-31	19,411
64	Mar. 16	L	@Houston	96-97	32-32	5-L	Jordan-44	Oakley-15	Olajuwon-28	16,279
65	Mar. 17	L	@Dallas	96-114	32-33	6-L	Oakley-23	Oakley-16	Aguirre-31	17,007
66	Mar. 19 Mar. 21	W	@L.A. Clippers	114-97 112-97	33-33 34-33	1-W 2-W	Jordan-40	Dakley-13	Dailey-22	15,371
67 68	Mar. 22	L L	a Sacramentoa Portland	113-115	34-33	2-W 1-L	Jordan-40 Jordan-46	Oakley-13 Oakley-14	Johnson-29 Vandeweghe-28	10,333 12,666
69	Mar. 24	W	PHILADELPHIA	93-91	35-34	1-W	Jordan-56	Oakley/Jordan-7	Colter-21	12,000 18,122*
70	Mar. 26	ï	@New Jersey	107-109	35-35	1-L	Jordan-40	Oakley-13	Woolridge-23	15,011
71	Mar. 27	L	BOSTON	106-111	35-36	2-L	Sellers/Pxn-23	Oakley-11	Bird-41	18,122*
72	Mar. 29	W	NEW YORK	115-96	36-36	1-W	Jordan-33	Oakley-14	Tucker-29	17,516*
73	Mar. 31	W	WASHINGTON	101-75	37-36	2-W	Jordan-36	Oakley-21	J. Malone-22	18,122*
74	Apr. 1	L	@Indiana @Weekington	94-99	37-37	1-L	Jordan-26	Oakley-17	Person-19	16,912
75 76	Apr. 3 Apr. 4	l L	@Washington @Atlanta	118-122 97-110	37-38 37-39	2-L 3-L	Jordan-32 Jordan-31	Oakley-14 Oakley-15	J. Malone/Vincent-33 Wilkins/Wittman-24	19,411 16,522
77	Арт. 7	W	DETROIT	116-86	31-39 38-39	J-L 1-W	Juluan-ai Jordan-39	uakiey-io Oakiey-8	V. Johnson-14	15,172
78	Apr. 10	ľ	@Philadelphia	96-98 (OT)	38-40	1-L	Jordan-34	Dakley-21	Robinson-22	17,967
79	Apr. 12	W	INDIANA	116-95	39-40	1-W	Jordan-53	Oakley-16	Person/Long-19	17,219
80	Apr. 13	W	@Milwaukee	114-107	40-40	2-W	Jordan-50	Oakley-19	Cummings-24	11,052
81	Apr. 16	L	ATLANTA	114-117	40-41	1-L	Jordan-61	Jordan-10	Wilkins-34	18,122*
82	Apr. 17	L	@Boston	105-108	40-42	2-L	Sellers-21	Oakley-10	Bird-38	14,890



LEFT TO RIGHT: (front row): Brad Sellers. Granville Waiters, Dave Corzine. Mike Brown, Charles Oaklev, Earl Cureton, (middle row): Elston Turner, Pete Myers, Darren Daye, Michael Jordan, Gene Banks, Steve Colter, John Paxson. (back row): Trainer Mark Pfeil, Assistant Coach Billy McKinney, Head Coach Doug Collins, Assistant Coach Gene Littles, Assistant Coach Tex Winter, Vice President/Basketball Operations Jerry Krause. (not pictured) Assistant Coach Johnny Bach.

DRAFT: First round, Brad Sellers (Ohio State); second round, Larry Krystkowiak (Montana).

RECORD: 40-42 (FIFTH PLACE)


REGULAR SEASON: Named Doug Collins Head Coach (05/19/86) ... Jordan scored 40 points, including team's final 18, in 101-99 win over New York (11/21/86) ... in his seventh straight game of 40+ points, Jordan scored 40 in 106-100 win over Denver (12/09/86) ... Jordan scored a then club-record 58 points in 128-113 win over New Jersey (02/26/87) ... his 26 free throws in 27 attempts were also club marks (02/26/87) ... with club-record 61 points in 117-114 loss to Atlanta, Jordan became first player since Wilt Chamberlain in 1962-63 to reach 3,000 points in a season (04/16/87) ... Jordan set club single-season record for points (3.041), field goals (1.098), field goal attempts (2.279), free throws (833), free throw attempts (972) and steals (236).

PLAYOFFS: Qualified for third straight season ... eliminated 0-3 by Boston.

HONORS: Jordan selected to East All-Star Team ... Jordan led NBA in scoring (37.1) ... Oakley led club in rebounding (13.1).

GAME	DATE	W-L	OPPONENT	SCORE BULLS-OPP.	TOTAL RECORD	SK	BULLS HI. SCORER	BULLS HI. REBOUNDER	OPPONENT HI. SCORER	GAME ATTEN.
1	Nov. 7	W	PHILADELPHIA	104-94	1-0	1-W	Jordan-36	Oakley-21	Barkley-34	18,688 *
2	Nov. 10	W	@Atlanta	105-95	2-0	2-W	Jordan-29	Oakley-15	Wilkins-35	16,451
3 4	Nov. 11 <i>Nov. 13</i>	W	@New Jersey NEW JERSEY	105-96 103-85	3-0 4-0	3-W 4-W	Jordan-31 Jordan-36	Oakley-12 Corzine-10	Coleman/Comegys-14 Gminski-23	11,552 17,607 *
4 5	NOV. 13 Nov. 14	L V	NEW JEKSEY INDIANA	103-85 110-111	4-0 4-1	4-W 1-L	Joruan-36 Jordan-37	Corzine-io Oakley-19	Miller/Person-20	18,676 *
6	Nov. 17	W	WASHINGTON	105-101	5-1	1-W	Jordan-26	Oakley-21	J. Malone-26	17,081
7	Nov. 18	W	@Washington	84-82	6-1	2-W	Jordan-30	Oakley-24	Williams-17	13,721
8	Nov. 20	W	ATLANTA	94-92	7-1	3-W	Jordan-33	Oakley-17	Wilkins-36	18,423 **
9	Nov. 21	L	DETROIT	132-144 (OT)	7-2	1-L	Jordan-49	Oakley-12	Dantley-45	18,466 *
10 11	Nov. 23 Nov. 25	W	@Boston#	107-102	8-2 9-2	1-W 2-W	Jordan-31	Jordan-10 Roklov 14	D. Johnson-23	15,134 11.052
12	Nov. 27	W L	@Milwaukee @Dallas	103-101 93-94	9-3	2-W 1-L	Jordan-33 Jordan-25	Oakley-14 Oakley-17	Pressey-18 Aguirre-26	17,007
13	Nov. 28	W	@Houston	98-86	10-3	1-W	Jordan-34	Oakley-17	Sampson-19	16.611
14	Dec. 1	W	a Golden State	98-97	11-3	2-W	Paxson-19	Oakley-13	Carroll-20	15,025
15	Dec. 2	W	@Utah	105-101	12-3	3-W	Jordan-47	Oakley-9	Malone-33	12,212
16	Dec. 4	L	@Denver	89-105	12-4	1-L	Jordan-23	Oakley-18	English-21	17,022
17	Dec. 5	L	@San Antonio	101-110	12-5	2-L	Jordan-40	Oakley-12	Dawkins-20	15,786
18	Dec. 8	L	PHILADELPHIA	96-109	12-6	3-L	Jordan-33	Oakley-10	Barkley-32	17,715 *
19 20	Dec. 10 Dec. 12	W	MILWAUKEE Houston	111-105 112-103	13-6 14-6	1-W 2-W	Jordan-32 Jordan-44	Oakley-13	Cummings-27	17,820 * 18.096 *
21	Dec. 12 Dec. 15	L	aDetroit	123-127 (OT)	14-0 14-7	2-w -L	Jordan-38	Oakley-14 Oakley-17	<i>Olajuwon-31</i> Laimbeer-29	23,729
22	Dec. 17	W	CLEVELAND	111-100	15-7	1-W	Jordan-52	Corzine-9	Daugherty-22	17,560 *
23	Dec. 19	Ĺ	@Washington	96-109	15-8	1-L	Jordan-30	Oakley-16	King-28	14,353
24	Dec. 22	L	DALLAS	100-111	15-9	2-L	Jordan-28	Oakley-10	Aguirre-32	18,103 *
25	Dec. 23	L	@New York	89-90	15-10	3-L	Jordan-16	Oakley-13	Ewing-22	19,591
26	Dec. 26	Ĺ	@Indiana	92-106	15-11	4-L	Jordan-17	Oakley/Corzine-12	Fleming-22	16,041
27	Dec. 29	L W	ATLANTA	98-108	15-12	5-L	Jordan-39 Jordan-25	Oakley-13	Rivers-29	18,676 *
28 29	Jan. 2 Jan. 5	W	NEW JERSEY Indiana	116-93 93-77	16-12 17-12	1-W 2-W	Jordan-25 Jordan-31	Jordan/Corzine-10 Jordan-11	Gminski-21 Stipanovich-20	18,242 * 17,691 *
30	Jan. 7	W	DENVER	100-96	18-12	3-W	Jordan-28	Oakiev-14	Lever-31	17,590 *
31	Jan. 9	W	UTAH	113-91	19-12	4-W	Jordan-45	Oakley-15	Malone-25	17,877 *
32	Jan. 12	Ĺ	BOSTON	97-104	19-13	1-L	Jordan-42	Oakley-11	Bird-38	18,676 *
33	Jan. 14	L	@Cleveland	88-91 (OT)	19-14	2-L	Jordan-28	Oakley-17	Daugherty/Harper-16	16,648
34	Jan. 16	W	DETROIT	115-99	20-14	1-W	Jordan-36	Oakley/Jordan-10	Johnson-22	18,676 *
35	Jan. 18	W	WASHINGTON	117-103	21-14	2-W	Jordan-33	Oakley-10	King-25	17,767 *
36 37	Jan. 19 Jan. 22	L W	@Atlanta Phoenix	94-106 <i>118-108</i>	21-15 22-15	1-L <i>1-W</i>	Jordan-38 Jordan-42	Corzine-11	Wilkins-41 Johnson-23	16,451 17,725 *
31 38	Jan. 22 Jan. 23	W	GOLDEN STATE	121-94	22-15 23-15	1-W 2-W	Jordan-42 Jordan-36	Oakley-15 Corzine-11	Junnsun-23 Higgins/Teagle-14	17,725 *
39	Jan. 26	ľ.	alndiana	93-97	23-16	1-L	Jordan-34	Oakley-14	Person-19	14.916
40	Jan. 27	W	@Philadelphia	119-109 (OT)	24-16	1-W	Jordan-37	Oakley-10	Barklev-24	16,178
41	Jan. 29	W	NEW JERSEY	120-93	25-16	2-W	Jordan-32	Brown-8	Williams-21	17,616 *
42	Jan. 30	W	NEW YORK	97-95 (OT)	26-16	3-W	Jordan-28	Oakley-13	Ewing-18	18,317 *
43	Feb. 1	L	@Sacramento	95-97	26-17	1-L	Jordan-37	Oakley-11	Theus-28	10,333
44	Feb. 2	L	@L.A. Lakers	101-110	26-18	2-L	Jordan-39	Grant-8	Johnson-25	17,505
45	Feb. 4	W	@Phoenix	113-101	27-18	1-W	Jordan-37	Grant-7	Nance-21	14,471 17,846 *
46 47	<i>Feb. 9</i> Feb. 10	L L	DETROIT aNew Jersev	74-89 84-93	27-19 27-20	1-L 2-l	Jordan-20 Jordan-34	Oakley-13 Oaklev-17	<i>Laimbeer-17</i> Hinson-18	17,846 * 16.567
48	Feb. 12	W	a Milwaukee	95-93	28-20	1-W	Jordan-27	Oakley-14	Cummings-23	11.052
49	Feb. 13	Ü	@Detroit	73-82	28-21	1-L	Jordan-27	Oakley-10	Rodman-15	40,369
50	Feb. 15	W	ATLANTA	126-107	29-21	1-W	Jordan-32	Jordan-13	Wilkins-25	17,704 *
51	Feb. 19	W	SACRAMENTO	111-90	30-21	2-W	Jordan-49	Oakley-13	Kleine-15	17,822 *
52	Feb. 21	L	@Cleveland	111-113	30-22	1-L	Jordan-46	Corzine-9	Daugherty-29	20,089
53	Feb. 23	W	SEATTLE	104-97 (OT)	31-22	1-W	Jordan-39	Oakley-12	Ellis-34	17,648 *
54 55	Feb. 26 Feb. 27	L L	PORTLAND MILWAUKEE	96-104 91-94	31-23 31-24	1-L 2-L	Jordan-52 Jordan-38	Brown/Jrdn/Grant-8	Drexler-42 Cumminas-27	17,744 * 18.243 *
55	Feb. 29	L	@Philadelphia	91-94 101-102	31-24 31-25	2-L 3-l	Jordan-38 Iordan-35	Oakley-12 Oakley-14	Barkley-26	14.038
<i>57</i>	Mar. 3	W	PHILADELPHIA	97-93	32-25	1-W	Jordan-36	Grant-11	Barkley-32	17,650 *
58	Mar. 5	W	L.A. CLIPPERS	100-76	33-25	2-W	Jordan-21	Corzine-12	Woodson-21	18,025 *
59	Mar. 7	L	@New York	98-110	33-26	1-L	Jordan-38	Jordan-10	Jackson-33	19,591
60	Mar. 10	W	L.A. LAKERS	128-107	34-26	1-W	Jordan-38	Oakley/Grant-11	Worthy-21	18,676 *
61	Mar. 12	W	SAN ANTONIO	112-92	35-26	2-W	Jordan-28	Oakley-14	Berry-29	18,389 *
<i>62</i>	Mar. 15	W	CLEVELAND	108-89	36-26	3-W	Jordan-38	Oakley-14	Harper-20	17,752 *
63 64	Mar. 16 <i>Mar. 18</i>	L W	@Washington BOSTON	103-106 <i>113-103</i>	36-27 37-27	1-L 1-W	Jordan-25 Jordan-50	Oakley-9 Oakley-12	Williams/J. Malone-28 McHale-33	16,515 18,676 *
65	Mar. 20	L	@Boston	107-103	37-27 37-28	1-W	Jordan-26	Oakley-9	Bird-33	14,890
66	Mar. 23	W	@Philadelphia	118-102	38-28	1-W	Jordan-49	Dakley-19	Barkley/Robinson-23	13,401
67	Mar. 25	W	@Cleveland	111-110 (OT)	39-28	2-W	Jordan-39	Dakley-19	Nance-29	19,876
68	Mar. 26	W	INDIANA	109-100	40-28	3-W	Jordan-38	Oakley-17	Person-31	18,676 *
69	Mar. 29	L	@Seattle	103-106	40-29	1-L	Jordan-26	Oakley-13	Chambers-34	14,850
70	Mar. 30	W	@L.A. Clippers	111-94	41-29	1-W	Jordan-36	Oakley-17	Norman/Woodson-16	15,167
71	Apr. 1	W	@Portland	116-101	42-29	2-W	Jordan-38	Corzine-14	Duckworth-32	12,666
72	Apr. 3	W	@Detroit	112-110	43-29	3-W	Jordan-59	Corzine-12 Oakley-8	Thomas-24	23,712
73 74	Apr. 5 Apr. 6	L W	WASHINGTON	94-105 119-110	43-30 44-30	1-L 1-W	Jordan-29 Jordan-37	Oakley-12	<i>Williams-23</i> Pierce-19	17,773 * 11,052
75	Apr. 8	W	NEW YORK	131-1122	44-30 45-30	2-W	Jordan-40	Oakley-10	Ewing-42	18,001 *
76	Apr. 14	W	@Indiana	116-110	46-30	3-W	Jordan-35	Grant-13	Tisdale-30	14,750
77	Apr. 15	W	a New Jersey	100-99	47-30	4-W	Jordan-28	Oakley-21	McCormick-23	20,039
78	Apr. 17	W	MILWAUKEE	105-97	48-30	5-W	Jordan-44	Oakley-14	Cummings-27	18,551 *
79	Apr. 19	W	@New York	121-118	49-30	6-W	Jordan-47	Oakley-17	Ewing/Wilkins-26	19,591
80	Apr. 21	L	@Boston	119-126	49-31	1-L	Jordan-39	Oakley-17	Bird-44	14,890
81 82	Apr. 22 Apr. 24	L W	CLEVELAND Boston	103-107 115-108	49-32 50-32	2-L 1-W	Jordan/Oakley-26 Jordan-46	Oakley-35 Oakley-21	Price-26 Ainge-20	17,726 * 18,636 *
UZ.	npr. 24	-	DOSTOR	113-100	JU-JZ	1211	701 uun - 40	Janiey-Li	ningo-20	10,030

** beginning of home sellout streak *home sellout #at Hartford



LEFT TO RIGHT: (front row): Scottie Pippen, Rory Sparrow, Sedale Threatt, Michael Jordan, John Paxson, (middle row): Trainer Mark Pfeil, Assistant Coach Johnny Bach, Vice President-Basketball Operations Jerry Krause, Head Coach Doug Collins, Assistant Coach Phil Jackson, Assistant Coach Tex Winter, Assistant VP/Basketball Operations Billy McKinney. (back row): Horace Grant, Granville Waiters, Brad Sellers, Dave Corzine, Mike Brown, Charles Oakley.

DRAFT: First round, Olden Polynice (Virginia) and Horace Grant (Clemson); second round, Rickie Winslow (Houston) and Tony White (Tennessee). Polynice's draft rights, a 1988 or 1989 draft choice and the option to exchange 1989 firstround draft choices were traded to Seattle for draft rights to Scottie Pippen.

RECORD: 50-32 (SECOND PLACE)

REGULAR SEASON: Bulls achieved their best record since 1973-74 (54-28) ... Doug Collins was named November's NRA Cnach of the Month.

PLAYOFFS: Qualified for the fourth straight season ... defeated Cleveland 3-2 in the first round to advance to the second round for the first time since 1980-81 ... lost to the Detroit Pistons 1-4 in Eastern Conference Semifinals.

HONORS: Jerry Krause named Executive of the Year ... Jordan captured second consecutive scoring title with a 35.0 average and led the league in steals with 3.16 per game ... Jordan named MVP. Defensive Player of the Year, All-NBA First Team. All-Defensive First Team, All-Star Game MVP, Slam Dunk Champion ... Charles Oakley grabbed more rebounds than any other player in the league for the second straight season with 1,066 ... Bulls' home sellout streak, which began 11/20/87 vs. Atlanta. reached 42 games (includes regular season and playoffs - 37 and 5, respectively).

1988/89 CHICAGO BULLS

GAME 1	DATE Nov. 4	W-L L	OPPONENT DETROIT	SCORE BULLS-OPP. 94-107	TOTAL RECORD 0-1	SK 1-L	BULLS HI. SCORER Jordan-28	BULLS HI. REBOUNDER	OPPONENT HI. Scorer Dantley-22	GAME ATTEN. 18.420 *
2	Nov. 5	W	@Washington	111-98	1-1	1-W	Jordan-29	Cartwright-10 Grant-16	King-21	17,235
3	Nov. 8	ľ.	aNew York	117-126	1-2	1-L	Jordan-31	Grant-9	Newman-35	19.591
4	Nov. 9	W	@Boston	110-104	2-2	1-W	Jordan-52	Grant-11	McHale-29	14,890
5	Nov. 11	W	NEW JERSEY	97-85	3-2	2-W	Jordan-36	Grant/Cartwright-10	Berry-21	17,901 *
6	Nov. 12	L	aNew Jersey	91-97	3-3	1-L	Jordan-42	Jordan-7	McGee-18	17,082
7	Nov. 15	W	PHILADELPHIA	120-107	4-3	1-W	Jordan-33	Grant-15	Robinson/Gminski-18	17,498 *
8	Nov. 16	L W	@Philadelphia	110-123	4-4 5-4	1-L <i>1-W</i>	Jordan-52	Jordan-9	Barkley-42 Wilkins-39	14,185 18.503 *
9 10	<i>Nov. 18</i> Nov. 22	W	ATLANTA @Sacramento	115-112 (0T) 114-98	5-4 6-4	7-W	Jordan-34 Jordan-32	Cartwright-10 Jordan-11	Thompson-18	16,517
11	Nov. 23	Ľ	@L.A. Clippers	97-105	6-5	1-L	Jordan-26	Jordan-12	Benjamin-26	15,352
12	Nov. 26	Ĺ	aDenver	123-128	6-6	2-L	Jordan-52	Grant-12	English-29	17.022
13	Nov. 29	Ĺ	@Golden State	99-109	6-7	3-L	Sellers-32	Grant/Jordan-10	Mullin-29	15,025
14	Nov. 30	L	@Utah	93-107	6-8	4-L	Jordan-33	Grant/Jordan-8	Griffith-32	12,444
15	Dec. 3	W	@Dallas	113-100	7-8	1-W	Jordan-39	Jordan-11	Aguirre-23	17,007
16	Dec. 6	W	BOSTON	105-100	8-8	2-W	Jordan-38	Jordan-9	Lewis-33	18,008 *
17 18	Dec. 7 Dec. 9	L W	@Detroit	89-102	8-9 9-9	1-L 1-W	Vincent-20 Jordan-35	Grant-9 Jordan-11	Dantley-31	21,454
18 19	Dec. 9 Dec. 10	W	MILWAUKEE MIAMI	118-100 111-88	9-9 10-9	1-W 2-W	Jordan-38	Jordan-11	Cummings-28 Long-14	17,592 * 17,615 *
20	Dec. 13	ï.	ATLANTA	88-106	10-3 10-10	1-L	Jordan-28	Jordan-14	Wilkins-30	17,498 *
21	Dec. 16	w	INDIANA	100-93	11-10	1-W	Jordan-28	Cartwright/Jordan-7	Miller-22	17,488 *
22	Dec. 17	W	@Milwaukee	112-93	12-10	2-W	Jordan-36	Crtwt/Grnt/Pipn-8	Cummings-21	18,633
23	Dec. 20	W	L.A. LAKERS	116-103	13-10	3-W	Jordan-42	Cartwright-17	Johnson-31	18,676 *
24	Dec. 23	L	@Charlotte	101-103	13-11	1-L	Jordan-33	Cartwright-12	Tripucka-30	23,388
25	Dec. 27	L	CLEVELAND	96-107	13-12	2-L	Jordan-43	Jordan-12	Nance-18	18,676 *
26 27	Dec. 29 Dec. 30	W	NEW YORK	108-106	14-12 15-12	1-W 2-W	Jordan-37	Grant-12	Ewing-23	18,676 * 16,912
28	Jan. 3	W	@Indiana <i>L.A. CLIPPERS</i>	101-85 126-121 (OT)	10-12 16-12	2-W	Jordan-31 Jordan-41	Grant-11 <i>Jordan/Pippen-10</i>	Person-18 Dailey-33	17.858 *
29	Jan. 5	,,,,,,,,,,,,,,,,,,,,,,,,,,,,,,,,,,,,,,,	aCleveland	98-103	16-13	1-L	Jordan-32	Inrrian-11	Nance-24	19,780
30	Jan. 6	Ĺ	UTAH	92-106	16-14	2-L	Jordan-27	Grant-15	Bailey-33	18,111 *
31	Jan. 10	W	@Atlanta	104-101	17-14	1-W	Jordan-48	Jordan-10	Wilkins-28	16,371
32	Jan. 11	W	aCharlotte	106-101	18-14	2-W	Jordan/Pippen-24	Pippen-9	Chapman-25	23,388
33	Jan. 13	W	DENVER	104-99	19-14	3-W	Jordan-38	Cartwright-13	English-34	17,869 *
34	Jan. 15	W	BOSTON	110-104	20-14	4-W	Jordan-42	Grant-12	Lewis-32	18,676 *
35 36	Jan. 17 Jan. 19	W	INDIANA Miomi	103-96 112-108	21-14 22-14	5-W 6-W	Paxson-24 Jordan-34	Grant-15	Person-29	17,475 * 15.008
37	Jan. 19 Jan. 21	L W	@Miami Phoenix	107-116	22-14 22-15	1-L	Juluan-34 Jordan-53	Cartwright/Corzine-7 Jordan-14	Sparrow-27 Chambers-29	18,591 *
38	Jan. 24	W	DALLAS	109-91	23-15	1-L 1-W	Jordan-24	Cartwright/Grant-10	Aguirre/Blackman-22	17,566 *
39	Jan. 25	Ĺ	@Philadelphia	108-120	23-16	1-L	Jordan-33	Grant-7	Barkley-34	18,168
40	Jan. 27	W	WASHINGTON	117-106	24-16	1-W	Jordan-33	Jordan-11	Williams-18	17,817 *
41	Jan. 31	L	DETROIT	98-104 (OT)	24-17	1-L	Jordan-21	Grant-18	Thomas-34	18,288 *
42	Feb. 2	W	SACRAMENTO	109-98	25-17	1-W	Jordan-40	Grant-18	K. Smith/Berry-18	17,346 *
43	Feb. 3	L	@Houston	98-105	25-18	1-L	Jordan-29	Pippen-8	Olajuwon-20	16,611
44 45	Feb. 5 Feb. 7	L W	@Detroit CHARLOTTE	102-113 <i>118-93</i>	25-19 26-19	2-L 1-W	Jordan-28 Jordan-32	Jrdn/Grant/Pipn-6 Grant-12	Johnson-27	21,454 17,385 *
4 9	Feb. 9	W	@San Antonio	108-103	27-19	2-W	Jordan-23	Cartwright-7	Tripucka-27 Bkski/W. Andsn/Maxwl-19	15,861
47	Feb. 14	ï	ATLANTA	98-106	27-20	1-L	Jordan-32	Grant-8	Wilkins-36	17.912
48	Feb. 16	W	MILWAUKEE	117-116	28-20	1-W	Jordan-50	Cartwright/Jordan-8	Sikma-26	17,679 *
49	Feb. 19	W	@Milwaukee	108-106	29-20	2-W	Jordan-23	Pippen-12	Cummings-27	18,633
50	Feb. 20	W	PORTLAND	102-98	30-20	3-W	Jordan-33	Pippen-11	Bowie-19	17,638 *
51	Feb. 22	W	@Charlotte	130-102	31-20	4-W	Jordan-24	Grant-10	Chapman-22	23,388
52 53	Feb. 24 Feb. 25	W L	HOUSTON Atlanta	106-97 95-125	32-20 32-21	<i>5-W</i> 1-L	Jordan-33 Jordan-18	Pippen-13 Cartwright/Jordan-5	Thorpe-25 Malone/Rivers-22	18,548 * 16.371
54	Feb. 28	W	SAN ANTONIO	121-102	33-21	1-W	Jordan-24	Corzine-7	W. Anderson-22	17,416 *
55	Mar. 3	W	MILWAUKEE	102-96	34-21	2-W	Jordan-28	Jordan/Vincent-8	Cummings-20	18,244 *
56	Mar. 4	Ĺ	@New York	104-122	34-22	1-L	Jordan-28	Grant-11	Newman-28	19,591
57	Mar.7	L	PHILADELPHIA	88-90	34-23	2-L	Jordan-34	Jordan-11	Brooks-15	17,709 *
58	Mar. 8	L	@Boston	95-104	34-24	3-L	Pippen-16	Davis-10	Lewis-22	14,890
59	Mar. 11	W	SEATTLE	105-88	35-24	1-W	Cartwright-20	Grant-11	Ellis-26	18,291 *
60	<i>Mar. 13</i> Mar. 15	W	INDIANA @Cleveland	122-90 91-115	36-24 36-25	2-W 1-L	Jordan-21 Jordan-28	Jordan-14	Smits-25 Price-21	17,444 *
61 62	Mar. 17	W	NEW YORK	91-110 129-124	30-20 37-25	1-W	Jordan-33	Pippen-9 Cartwright/Grant-6	G.Wilkins-29	20,018 18,446 *
63	Mar. 18	Ľ	aIndiana	103-114	37-25	1-W	Jordan-28	Grant-10	Person-30	16,912
64	Mar. 21	W	@L.A. Lakers	104-103	38-26	1-W	Hodges/Jrdn/Pipn-21	Jordan-8	Johnson-20	17,505*
65	Mar. 22	W	@Phoenix	112-111	39-26	2-W	Jordan-32	Grant/Jordan-10	Chambers-31	14,471
66	Mar. 24	W	@Portland	128-113	40-26	3-W	Jordan-34	Pippen-15	Drexler-27	12,880
67	Mar. 25	W	@Seattle	111-110	41-26	4-W	Pippen-31	Jordan-12	Ellis-30	14,810
68	Mar. 28	W	GOLDEN STATE	115-106	42-26	5-W	Jordan-33	Cartwright-15	Mullin-27	18,013 *
69	Mar. 29	W	@Milwaukee	106-102	43-26	6-W	Jordan-32	Grant-13	Cummings-24	18,633
70 71	Mar. 31 Apr. 2	L W	CLEVELAND New Jersey	100-109 106-95	43-27 44-27	1-L 1-W	Jordan-37 Jordan-27	Jordan-10 Jordan-14	Price-25 Morris-18	18,676 * 17,547 *
72	Apr. 4	W	CHARLOTTE	100-99 121-101	44-27 45-27	1-W 3-W	Jordan-33	Jordan-10	Chapman-21	17,578 *
73	Apr. 6	ľ.	@Detroit	108-115	45-28	1-L	Jordan-31	Jordan-13	Dumars-20	21,454
74	Apr. 7	Ĺ	DETROIT	112-114 (OT)	45-29	2-L	Jordan-40	Corzine/Grant-9	Johnson-30	18,676 *
75	Apr. 9	Ī	@Atlanta	100-108	45-30	3-L	Jordan-40	Jordan-10	Malone-21	16,371
76	Apr. 13	L	@Indiana	105-109	45-31	4-L	Jordan-47	Jordan-11	Miller-25	13,326
77	Apr. 14	L	@New Jersey	111-123	45-32	5-L	Jordan-29	Jordan-10	McGee-25	20,049
78	Apr. 16	L	@Cleveland	92-111	45-33	6-L	Jordan-22	Davis-12	Nance-26	19,901
79 80	Apr. 17	W	NEW YORK	104-100 98-100	46-33 46-34	<i>1-W</i> 1-L	Jordan-34 Jordan-30	<i>Jordan-11</i> Cartwright-10	Jackson-24 Eackles-28	17,917 * 17,921
81	Apr. 20 <i>Apr. 21</i>	W	aWashington WASHINGTON	115-113	40-34 47-34	1-W	Jordan-34	Jordan-14	Catledge-21	17,921 18,009 *
82	Apr. 23	ï	CLEVELAND	84-90	47-35	1-L	Jordan-25	Cartwright-10	Williams/Keys-19	17,688 *
								-	•	



LEFT TO RIGHT: (front row): Horace Grant, Dave Corzine, Brad Sellers, Bill Cartwright, Will Perdue, Jack Haley. (middle row): Sam Vincent, Charles Davis, Michael Jordan, Scottie Pippen, Craig Hodges, John Paxson. (back row): Vice President/ Basketball Operations Jerry Krause. Assistant Coach Tex Winter. Assistant Coach Phil Jackson. Head Coach Doug Collins. Scout Jim Stack, Assistant Coach Johnny Bach, Trainer Mark Pfeil.

DRAFT: First round, Will Perdue (Vanderbilt).

RECORD: 47-35 (FIFTH PLACE)

REGULAR SEASON: Started the season with seven new players on the roster ... Scottie Pippen began the season on the injured list after having back surgery ... on 12/14/88 Bulls traded Ed Nealy and a 1989 second-round draft pick for Craig Hodges ... Doug Collins became the Bulls' second-winningest coach ... Michael Jordan scored his 10,000th career point (01/25/89).

PLAYOFFS: Qualified for the fifth straight season ... defeated Cleveland 3-2 in the first round ... defeated New York 4-2 in Eastern Conference Semifinals ... advanced to Conference Finals for the third time in the team's history ... eliminated 2-4 by Detroit.

HONORS: Michael Jordan captured his third straight NBA scoring title with a 32.5 average ... Jordan was named to the All-NBA First Team, All-Defensive First Team; also named Schick Pivotal Player of the Year and Sporting News Player of the Year ... Jordan was a member of the All-Star Team for the fifth straight year ... Craig Hodges participated in the Three-Point Shootout competition at All-Star Weekend and finished second in the event ... Bulls' home sellout streak reached 91 games (includes regular season and playoffs - 78 and 13, respectively).

1989/90 CHICAGO BULLS

0445	0475		ODDONENT	SCORE	TOTAL	01/	BULLS	BULLS	OPPONENT	GAME
GAME 1	Nov. 3	W-L W	OPPONENT Cleveland	BULLS-OPP.	RECORD 1-0	SK 1-W	HI. SCORER Jordan-54	HI. REBOUNDER		ATTEN. 18.676 *
2	Nov. 4	L L	BOSTON	124-119 (OT) 100-102	1-0 1-1	1-W 1-L	Juruan-54 Pippen-28	Cartwright-15 Grant-10	Harper-36 Bird-27	18,676 *
3	Nov. 7	W	DETROIT	117-114	2-1	1-W	Jordan-40	Cartwright-12	Dumars-23	18,676 *
4	Nov. 8	W	@Minnesota	96-84	3-1	2-W	Jordan-45	King-14	Campbell-31	35,427
5	Nov. 10	L	aNew Jersey	107-117	3-2	1-L	Jordan-26	Grant/Pippen-8	Morris-26	20,049
6 7	<i>Nov. 11</i> Nov. 14	W	SEATTLE @Sacramento	109-102 96-94	4-2 5-2	1-W 2-W	Jordan-25 Jordan-27	<i>Pippen-9</i> Jrdn/Grnt/Crtwt-13	Ellis-30 Smith-22	18,676 * 17.014
8	Nov. 14 Nov. 15	L	@Jacramemo @Utah	107-108	5-2 5-3	2-w 1-L	Jordan-40	Grant-13	Malone-29	12,616
9	Nov. 18	Ĺ	@Seattle	110-119	5-4	2-L	Jordan-32	Cartwright-11	McDaniel-36	14,708
10	Nov. 21	L	@Portland	110-121	5-5	3-L	Cartwright-24	Pippen-13	Duckworth-24	12,884
11	Nov. 22	W	@Phoenix	95-90	6-5	1-W	Jordan-34	Grant-12	E. Johnson-25	14,487
12 13	Nov. 25 Nov. 26	W	@Golden State @L.A. Clippers	104-91 96-120	7-5 7-6	2-W 1-L	Jordan-29 Jordan-26	Jordan-14 Jordan-7	Richmond-23 Harper-36	15,025 15,350
14	Nov. 28	W	ATLANTA	113-98	8-6	1-W	Pippen-24	Pippen-13	Wilkins-29	18,676 *
15	Dec. 2	W	@Miami	114-107	9-6	2-W	Jordan-36	Grant/Pippen-10	Long-21	15,008
16	Dec. 5	W	DENVER	119-99	10-6	3-W	Jordan-35	Jordan-17	Adams-19	18,040 *
17	Dec. 8	L W	@Indiana	104-106	10-7	1-L	Jordan-36	Jordan-8	Miller/Schrempf-22	16,912
18 19	Dec. 9 Dec. 12	W	PHILADELPHIA Dallas	125-105 105-97	11-7 12-7	1-W 2-W	Jordan-29 Jordan-41	Jordan/Pippen-9 Grant/Cartwright-13	Smith-19 Blackman-16	18,655 * 17,611 *
20	Dec. 14	w	ORLANDO	124-113	13-7	3-W	Jordan-38	Grant-8	Theus-19	17.621 *
21	Dec. 16	W	CHARLOTTE	115-104	14-7	4-W	Jordan-33	Grant-12	Chapman-23	17,930 *
22	Dec. 19	W	L.A. LAKERS	93-83	15-7	5-W	Jordan-37	Pippen-12	Worthy-19	18,676 *
23 24	Dec. 20	L W	@Orlando	109-110	15-8	1-L 1-W	Jordan-52	Grant-10	Smith-28	15,077
24 25	Dec. 22 Dec. 23	W I	@Atlanta @Philadelphia	125-113 104-131	16-8 16-9	1-W	Jordan-29 Armstrong-20	Pippen-9 Crtwt/King/Sndrs-7	Wilkins-34 Barkley-33	16,371 18.168
26	Dec. 26	W	MINNESOTA	112-99	17-9	1-W	Jordan-28	Grant-8	Campbell-20	18,676 *
27	Dec. 29	W	SAN ANTONIO	101-97	18-9	2-W	Jordan-34	Pippen-9	Cummings-26	18,676 *
28	Dec. 30	W	@Washington	117-112 (OT)	19-9	3-W	Jordan/Pippen-28	Pippen-12	Malone-29	18,756
29 30	Jan. 3	W	@Cleveland	93-87	20-9 21-9	4-W 5-W	Jordan-38	Grant-10	Brown-17	19,938
30 31	Jan. 5 Jan. 6	L	ORLANDO @Milwaukee	127-116 111-118	21-9 21-10	<i>3-W</i> 1-L	Jordan-43 Jordan-35	Grant-9 Pipn/Jrdn/Grnt-9	Catledge-27 Sikma-21	18,676* 18,633
32	Jan. 9	Ĺ	a Detroit	90-100	21-11	2-L	Pippen-17	Grant-10	Dumars-28	21,454
33	Jan. 10	L	aIndiana	113-120	21-12	3-L	Jordan-35	Grant/Pippen-12	Miller-44	16,912
34	Jan. 12	W	@Charlotte	107-95	22-12	1-W	Jordan-45	Pippen/Cartwright-8	Gilliam-26	23,901
35 36	Jan. 13 Jan. 15	W L	L.A. CLIPPERS a New York	117-111 106-109	23-12 23-13	2-W 1-L	Jordan-28 Iordan-26	Pippen-11 Cartwright-12	Wolf/Grant-17 Ewing-33	18,676* 18.212
37	Jan. 18	W	GOLDEN STATE	132-107	24-13	1-W	Jordan-44	Jordan-12	Marciulionis-27	18,676*
38	Jan. 19	W	@Atlanta	92-84	25-13	2-W	Jordan-36	Jordan-9	Wilkins-26	16,371
39	Jan. 21	W	NEW YORK	117-109	26-13	3-W	Jordan-42	Jordan-10	Wilkins-21	18,676*
40	Jan. 23	L	DETROIT	95-107	26-14	1-L	Jordan-32	Pippen-7	Thomas-26	18,676*
41 42	Jan. 26 Jan. 27	L W	@Philadelphia NEW JERSEY	109-120 110-107	26-15 27-15	2-L 1-W	Jordan-31 Jordan-39	Grant-8	Barkley-37 Morris-29	18,168 18,676*
42	Jan. 27 Jan. 29	W	ATLANTA	121-111	27-13 28-15	1-W 2-W	Pippen-20	Jordan/Pippen-7 Grant-8	Levingston-19	18,478*
44	Feb. 1	ľ	@Houston	112-139	28-16	1-L	Jordan-35	Grant-10	Thorpe-30	16,611
45	Feb. 3	L	@San Antonio	111-112	28-17	2-L	Jordan-44	Grant-12	Robinson-33	15,910
46	Feb. 7	L	@L.A. Lakers	103-121	28-18	3-L	Jordan-32	Grant-18	Worthy-30	17,505
47 48	Feb. 8 Feb. 13	L W	@Denver @Miami	98-123 107-95	28-19 29-19	4-L 1-W	Grant-16 Jordan-26	King-10 Cartwright-11	English-24 Seikaly-40	17,022 15.008
49	Feb. 14	W	@Miaiii @Orlando	129-135 (OT)	29-20	1-W	Jordan-49	Cartwright-9	Catledge-34	15,077
50	Feb. 16	W	MIAMI	119-105	30-20	1-W	Jordan-26	King-10	Thompson-20	18,097*
51	Feb. 18	W	@Milwaukee	111-88	31-20	2-W	Jordan-39	Grant/Pippen-11	Anderson-16	18,633
52	Feb. 19	W	HOUSTON	107-102	32-20	3-W	Jordan-30	Grant-11	Olajuwon-32	18,025 *
53 54	Feb. 23 Feb. 25	W	PORTLAND @New Jersey	113-102 107-106 (OT)	33-20 34-20	4-W 5-W	Jordan-35 Jordan-32	Jordan/Nealy-10 Grant/Pippen-10	<i>Kersey-20</i> Bowie-22	18,543 * 20,049
55	Feb. 27	W	MILWAUKEE	106-96	35-20	6-W	Jordan-43	Pippen-8	Pierce-38	18,050 *
56	Mar. 2	W	NEW JERSEY	112-91	36-20	7-W	Jordan/Pippen-23	Grant/King-10	Bowie/Hopson-18	18,077 *
57	Mar. 4	W	@Boston	118-114	37-20	8-W	Jordan-36	Grant-13	Bird-38	14,890
58	Mar. 6	W	@Milwaukee	114-105	38-20	9-W	Jordan-35	Pippen-12	Robertson-33	18,633
59 60	Mar. 8 Mar. 10	L W	UTAH Indiana	94-98 117-105	38-21 39-21	1-L 1-W	Jordan-43 Jordan-45	Jordan-7 Grant-8	Malone-27 Miller-30	18,332 * 18.676 *
61	Mar. 13	W	a New York	111-108	40-21	2-W	Jordan-34	Jordan-8	Ewing-29	18,212
62	Mar. 16	Ĺ	DETROIT	81-106	40-22	1-L	Jordan-20	Jordan-8	Edwards-21	18,676 *
63	Mar. 17	W	PHILADELPHIA	114-109	41-22	1-W	Jordan-32	Grant/Jordan-8	Anderson-30	18,676 *
64 65	Mar. 20	W	WASHINGTON	122-97	42-22	2-W 4-W	Pippen/King-24 Inrilan-27	Pippen-9	Eackles-31 Wilkins-36	18,373 *
66	Mar. 21 <i>Mar. 23</i>	W	@Atlanta CLEVELAND	99-89 102-95	43-22 44-22	4-W	Jordan-41	Pippen-9 Grant-10	Price-25	16,371 18,584 *
67	Mar. 24	ï	SACRAMENTO	113-116	44-23	1-L	Jordan-43	Cartwright-7	Carr-32	18,344 *
68	Mar. 26	W	PHOENIX	121-92	45-23	1-W	Jordan-28	Jordan-12	Chambers-20	17,884 *
69	Mar. 28	W	@Cleveland	117-113 (OT)	46-23	2-W	Jordan-69	Jordan-18	Price-31	20,273
70	Mar. 30	W	NEW YORK	107-106 (OT)	47-23	3-W	Jordan-49	Grant/Jordan-12	Ewing-25	18,676 *
71 72	Apr. 1 Apr. 3	W	MIAMI Indiana	111-103 109-102	48-23 49-23	4-W 5-W	Jordan-47 Jordan-29	Grant/Pippen-10 Grant-6	Douglas-27 Miller-26	18,263 * 17,763 *
73	Apr. 5	w	ORLANDO	111-104	50-23	6-W	Jordan-38	Grant-11	Smith-21	17,843 *
74	Apr. 7	W	@Dallas	109-108	51-23	7-W	Jordan-43	Grant-10	Harper-28	17,007
75	Apr. 11	W	CLEVELAND	107-86	52-23	8-W	Jordan-22	King-9	Bennett/Daugherty-17	
76	Apr. 13	W	MILWAUKEE	116-106	53-23	9-W	Jordan-26	Pippen-9	Pierce-22	18,676 *
77 78	Apr. 14 Apr. 16	l l	@Washington @Indiana	103-113 102-111	53-24 53-25	1-L 2-L	Jordan-21 Jordan-23	Grant-12 Jordan-7	King-30 Person-33	18,756 16,912
79	Apr. 17	W	BOSTON	111-105	54-24	1-W	Jordan-35	Grant-12	McHale-28	18,676 *
80	Apr. 19	W	WASHINGTON	120-117	<i>55-25</i>	2-W	Jordan-32	Grant-11	Malone-33	18,402 *
81	Apr. 20	L	@Boston	116-120	55-26	1-L	Jordan-45	Jordan-8	Lewis-28	14,890
82	Apr. 22	L	@Detroit	106-111	55-27	2-L	Jordan-22	Jordan-10	Thomas-18	21,454



LEFT TO RIGHT: (front row): John Paxson, Stacey King, Bill Cartwright, Scottie Pippen, Michael Jordan, (middle row): Strength and Conditioning Consultant Al Vermeil, B.J. Armstrong, Ed Nealy, Jeff Sanders, Will Perdue, Charles Davis, Craig Hodges. (back row): Vice President/Basketball Operations Jerry Krause, Scout Clarence Gaines, Jr., Assistant Coach Tex Winter, Assistant Coach Jim Cleamons, Head Coach Phil Jackson, Assistant Coach Johnny Bach, Scout Jim Stack, Trainer Mark Pfeil, Inset: Horace Grant.

DRAFT: First round, Stacey King (Oklahoma), B.J. Armstrong (lowa) and Jeff Sanders (Georgia Southern).


RECORD: 55-27 (SECOND PLACE)

REGULAR SEASON: Terminated the contract of Head Coach Doug Collins (07/06/89) ... named Phil Jackson head coach (07/10/89) ... had first undefeated preseason in team history at 8-0 ... the team had the second-best record in the league after the All-Star break going 27-8 ... recorded a then best home record in team history at 36-5 ... won a team-record 15 straight home games from 11/07/89 to 01/23/90 ... the team's eight-game road win streak was the best in team history ... Phil Jackson became the Bulls' winningest rookie coach ... the team broke its single-season threepoint shooting record (.374).

PLAYOFFS: Qualified for the sixth consecutive season ... defeated Milwaukee 3-1 in the first round ... defeated Philadelphia 4-1 in Eastern Conference Semifinals ... returned to Eastern Conference Finals for the second straight year for a rematch with the eventual World Champion Detroit Pistons ... eliminated 3-4 by Detroit.

HONORS: Michael Jordan named to All-NBA First Team, All-Defensive First Team and was a member of the All-Star Team ... Stacey King was named to the All-Rookie Second Team ... Scottie Pippen was named to the All-Star Team ... Craig Hodges won the Three-Point Shootout during All-Star Weekend ... Jordan also led the NBA in scoring (33.6) for the fourth consecutive season and led the league in steals (2.77) for the second time in his career ... Bulls' home sellout streak reached 140 games (includes regular season and playoffs - 119 and 21, respectively).

GAME	DATE	W-L	OPPONENT	SCORE BULLS-OPP.	TOTAL RECORD	SK	BULLS HI. SCORER	BULLS HI. Rebounder	OPPONENT HI. SCORER	GAME ATTEN.
1	Nov. 2	L	PHILADELPHIA	116-124	0-1	1-L	Jordan-34	Levingston-6	Barkley-37	18,676 *
2	Nov. 3	L	@Washington	102-103	0-2	2-L	Jordan-28	Jordan-10	King-44	18,756
3	Nov. 6	L	BOSTON	108-110	0-3	3-L	Jordan-33	Jordan/Cartwright-8	Bird-24	18,676 *
4	Nov. 7	W	@Minnesota	96-91	1-3	1-W	Jordan/Grant-17	Grant-10	Campbell-26	19,006
5	Nov. 9	W	@Boston	120-100	2-3	2-W	Jordan-41	Levingston-12	McHale-24	14,890
6	Nov. 10	W	CHARLOTTE	105-86	3-3	3-W	Jordan-23	Cartwright-7	Bogues-14	18,676 *
7 8	Nov. 13 Nov. 15	W	@Utah @Golden State	84-82 93-103	4-3 4-4	4-W 1-L	Jordan-29 Grant-18	Jordan/Grant-11 Piopen-9	K. Malone-28 Mullin-30	12,616 15.025
9	Nov. 17	W	a Seattle	116-95	4-4 5-4	1-L 1-W	Jordan-33	Pippen-10	McDaniel-17	14,692
10	Nov. 17	L	@Portland	112-125	5-4 5-5	1-W 1-L	Jordan-29	Cartwright-8	Drexler-30	12,884
11	Nov. 21	Ĺ	@Phoenix	107-109	5-6	2-L	Jordan-34	Cartwright-12	Hornacek-24	14.487
12	Nov. 23	W	@L.A. Clippers	105-97	6-6	1-W	Paxson-26	Pippen-13	Smith-28	15.350
13	Nov. 24	W	@Denver	151-145	7-6	2-W	Jordan-38	Cartwright-8	Woolridge-29	17.022
14	Nov. 28	W	WASHINGTON	118-94	8-6	3-W	Jordan-24	Cartwright-8	Ellison-17	18,165 *
15	Nov. 30	W	INDIANA	124-95	9-6	4-W	Jordan-37	Grant-9	Fleming-14	18,346 *
16	Dec. 1	W	@Cleveland	120-85	10-6	5-W	Jordan-32	Cartwright-9	Daugherty-16	20,273
17	Dec. 4	W	PHOENIX	155-127	11-6	6-W	Jordan-27	Grant-12	K. Johnson-25	18,094 *
18	Dec. 7	W	NEW YORK	108-98	12-6	7-W	Jordan-33	Grant-13	Ewing-23	18,676 *
19	Dec. 8	L	PORTLAND	<i>101-109</i>	12-7	1-L	Jordan-35	Pippen-14	Drexler-29	18,676 *
20 21	Dec. 11 Dec. 14	L W	@Milwaukee	87-99 128-88	12-8 13-8	2-L 1-W	Jordan-31	Grant-9 <i>Perdue-9</i>	Humphries-21 Martin-22	18,633
21 22	иес. 14 Dec. 15	W	L.A. CLIPPERS CLEVELAND	128-88 116-98	13-8 14-8	1-W 2-W	Pippen-22 Jordan-24	Peruue-9 Jordan-9	marun-22 Brown-19	17,893 * 18,228 *
23	Dec. 13	W	MIAMI	112-103	14-0 15-8	2-W 3-W	Jordan-39	Jordan-9	Edwards-20	17,877 *
24	Dec. 19	ľ	@Detroit	84-105	15-9	1-L	Jordan-33	Pippen/Grant-9	Dumars/Thomas-19	21.454
25	Dec. 21	W	L.A. LAKERS	114-103	16-9	1-W	Jordan-33	Jordan-15	Worthy-21	18,676 *
26	Dec. 22	W	INDIANA	128-118	17-9	2-W	Jordan-29	Pippen/Cartwright-10	Person/Fleming-25	18,261 *
27	Dec. 25	W	DETROIT	98-86	18-9	3-W	Jordan-37	Cartwright-10	Dumars-24	18,676 *
28	Dec. 27	W	GOLDEN STATE	128-113	19-9	4-W	Jordan-42	Jordan-14	Hardaway-29	18,676 *
29	Dec. 29	W	SEATTLE	116-91	20-9	5-W	Jordan-31	Cartwright-13	McKey-22	18,676 *
30	Jan. 3	L	@Houston	92-114	20-10	1-L	Jordan-32	Grant-12	Thorpe-23	16,611
31	Jan. 5	W	CLEVELAND	108-92	21-10	1-W	Jordan-30	Grant-11	James-25	18,676 *
<i>32</i>	Jan. 8	W	NEW JERSEY	111-102	22-10	2-W	Jordan-41	Pippen-12	Coleman/Bowie-15	18,169 *
33 34	Jan. 9	W	@Philadelphia	107-99	23-10	3-W 4-W	Jordan-40 Jordan-31	Grant-10	Barkley-29	18,168
34 35	Jan. 11 Jan. 12	W	ATLANTA Charlotte	99-96 106-95	24-10 25-10	4-W 5-W	Jordan-31 Jordan-33	Pipn/Cart/Grnt-10 Grant/Cartwright-11	Wilkins-23 Newman-20	18,676 * 23.901
36	Jan. 14	W	MILWAUKEE	110-97	26-10	6-W	Jordan-34	Grant-12	Pierce-26	18.676 *
37	Jan. 16	W	@Orlando	99-88	27-10	7-W	Jordan-29	Grant-13	Anderson-25	15.077
38	Jan. 18	ï	@Atlanta	105-114	27-11	1-L	Jordan-30	Grant-10	Wilkins-34	16,390
39	Jan. 21	W	@Miami	117-106	28-11	1-W	Jordan-37	Grant-10	Burton-21	15.008
40	Jan. 23	L	@New Jersey	95-99	28-12	1-L	Jordan-35	Grant-11	Theus-25	18,330
41	Jan. 25	W	MIAMI	108-87	29-12	1-W	Jordan-26	Levingston-10	Edwards-16	18,676 *
42	Jan. 31	L	@San Antonio	102-106	29-13	1-L	Jordan-36	Grant-16	Robinson-31	15,908
43	Feb. 1	W	@Dallas	101-90	30-13	1-W	Jordan-31	Pippen-14	Blackman-24	17,007
44	Feb. 3	L	@L.A. Lakers	86-99	30-14	1-L	Pippen-24	Perdue-11	Scott-18	17,505
45	Feb. 4	W	@Sacramento	108-97	31-14	1-W	Jordan-24	Perdue-14	Carr-21	17,014
46	Feb. 7	W	@Detroit	95-93	32-14	2-W	Jordan-30	Jordan-9	Laimbeer-25	21,454
47 48	Feb. 12 Feb. 14	W	ATLANTA aNew York	122-113 102-92	33-14 34-14	3-W 4-W	Jordan-32 Jordan-29	Grant/King-6 King-9	Wilkins-37 Vandeweghe-22	18,595 * 19.081
40 49	Feb. 16	W	NEW JERSEY	99-87	35-14	5-W	Jordan-26	Jordan/Perdue-11	Coleman/Petrovic-17	
50	Feb. 18	W	@Cleveland	110-95	36-14	6-W	Jordan-32	Cartwright-7	Daugherty-30	20,273
51	Feb. 19	w	WASHINGTON	118-113	37-14	7-W	Jordan-40	Pippen-13	Eackles-32	17,894 *
52	Feb. 22	W	SACRAMENTO	129-82	38-14	8-W	Jordan-34	Pippen-10	Simmons-33	18,413 *
53	Feb. 23	W	CHARLOTTE	129-108	39-14	9-W	Pippen-43	Grant-17	Gill-20	18,676 *
54	Feb. 26	W	BOSTON	129-99	40-14	10-W	Jordan-39	Jordan/Perdue-8	Gamble/Brown-16	18,676 *
55	Mar.1	W	DALLAS	109-86	41-14	11-W	Jordan-29	Jordan-11	Blackman-19	18,676 *
56	Mar. 2	L	@Indiana	114-135	41-15	1-L	Jordan-22	Perdue-13	Miller-40	16,530
57	Mar. 5	W	MILWAUKEE	104-86	42-15	1-W	Jordan-30	Pippen-10	Grayer/Ellis-19	18,335 *
58	Mar. 8	W	UTAH	99-89	43-15	2-W	Jordan-37	Cartwright-9	K. Malone-19	18,676 *
59	Mar. 10	W	@Atlanta	122-87	44-15	3-W	Jordan-25	Levingston-10	Webb-18	16,371
60	Mar. 12	W	MINNESOTA	131-99	45-15	4-W	Jordan/Grant-20	Grant-12	Richardson-18	18,268 *
61 62	Mar. 13 Mar. 15	W	@Milwaukee @Charlotte	102-101 105-92	46-15 47-15	5-W 6-W	Jordan-39 Jordan-34	Grant-11	Schayes-19	18,633 23,901
63	Mar. 16	W	a Cleveland	102-98	48-15	7-W	Jordan-37	Perdue-12 Grant-9	Newman-15 Nance-24	20,273
<i>64</i>	Mar. 18	W	DENVER	121-108	49-15	8-W	Jordan-31	Pippen-11	Woolridge-21	18,163 *
65	mar. 10 Mar. 20	W	ATLANTA	129-107	50-15	9-W	Jordan-22	Grant-10	Wilkins-28	18,439 *
66	Mar. 22	ű	@Philadelphia	90-95	50-16	1-L	Jordan-20	Grant-10	Barkley-22	18.168
67	Mar. 23	W	INDIANA	133-119	51-16	1-W	Jordan-39	Perdue-11	Miller-34	18,676 *
68	Mar. 25	Ĺ	HOUSTON	90-100	51-17	1-L	Jordan-34	Pippen/Grant-12	K. Smith-25	18,676 *
69	Mar. 28	W	aNew Jersey	128-94	52-17	1-W	Jordan-42	Pippen-14	Morris-23	20,049
70	Mar. 29	W	@Washington	112-94	53-17	2-W	Grant/Pippen-22	Grant-13	Williams-27	18,756
71	Mar. 31	L	@Boston	132-135 (20T)	53-18	1-L	Jordan-37	Grant-18	Bird-34	14,890
72	Apr. 2	W	ORLANDO	106-102	54-18	1-W	Jordan-44	Grant-7	Skiles-25	18,264 *
73	Apr. 4	W	@New York	101-91	55-18	2-W	Jordan-34	Pippen-10	Quinnett-20	19,081
74	Apr. 5	L	SAN ANTONIO	107-110	55-19	1-L	Jordan-39	Grant-10	Elliott-25	18,676 *
75	Apr. 7	L	PHILADELPHIA	111-114 (OT)	55-20	2-L	Jordan-41	Grant-7	Hawkins-31	18,676 *
76	Apr. 9	W	NEW YORK	108-106	<i>56-20</i>	1-W	Jordan-28	Grant-14	Ewing-21	18,676 *
77	Apr. 10	W	@Indiana	101-96	57-20	2-W	Jordan-28	Grant-7	Miller-21	16,530
78 70	Apr. 12	L	@Detroit	91-95	57-21	1-L	Jordan-40	Pippen-11	Thomas-26	21,454
79 80	Apr. 15 Apr. 17	W	<i>MILWAUKEE</i> @Miami	103-94 111-101	58-21 59-21	1-W 2-W	Jordan-46 Jordan-26	Grant-11 Piopen-11	<i>Brickowski-22</i> Seikaly-24	18,117 * 15,008
81	Apr. 17 Apr. 19	W	@Charlotte	115-99	60-21	2-W 3-W	Jordan-26 Jordan-41	Pippen-ii Grant-11	Seikaiy-24 Curry-17	23,901
82	Apr. 21	W	DETROIT	108-100	61-21	4-W	Pippen-28	Perdue-10	Dumars-22	18.676 *
02	71pr - 21	**	JEINOI!	100 100	01 21	4.11	. ippoii 20	7 07 0 00 10	Dumaio LL	.0,070



LEFT TO RIGHT: (front row): Craig Hodges, John Paxson, Horace Grant, Bill Cartwright, Scottie Pippen, Michael Jordan, B.J. Armstrong, (middle row): Trainer Chip Schaefer, Cliff Levingston, Scott Williams, Will Perdue, Stacey King, Dennis Hopson, Vice President-Basketball Operations Jerry Krause. (back row): Assistant Coach Jim Cleamons. Assistant Coach Tex Winter, Head Coach Phil Jackson. Assistant Coach Johnny Bach, Scout Jim Stack, Scout Clarence Gaines, Jr.

DRAFT: Second round. Toni Kukoc (Split. Croatia).


RECORD: 61-21 (FIRST PLACE)

REGULAR SEASON: Finished with a then club record 61 wins ... first time the franchise had a 60-plus win season ... set a team record for most points scored in a regulation game when they defeated Phoenix 155-127 on 12/04/90 ... drew 10,000,000th fan for a home game on 12/14/90 ... held the Cleveland Cavaliers to just five first-quarter points on 12/15/90 ... recorded longest home win streak ever with 26 straight in the Stadium from 12/18/90 to 03/25/91 ... went 11-1 in February for best month in team history.

PLAYOFFS: Won franchise's first NBA title ever, defeating the Los Angeles Lakers 4-1 in the NBA Finals ... defeated New York in the first round, 3-0; won Game 1 by a record 41 points ... defeated Philadelphia 4-1 in Eastern Conference Semifinals ... swept Detroit 4-0 in Eastern Conference Finals to earn first trip ever to NBA Finals.

HONORS: Michael Jordan named NBA Most Valuable Player, NBA Finals Most Valuable Player, All-NBA First Team, All-Defensive First Team and captured fifth straight scoring title ... was a member of 1991 All-Star team ... Scottie Pippen was named to the All-Defensive Second Team ... Craig Hodges won his second consecutive Three-Point Shootout championship at the 1991 All-Star Weekend by hitting 19 straight shots ... Bulls' home sellout streak reached 190 games (includes regular season and playoffs - 160 and 30, respectively).

GAME	DATE	W-L	OPPONENT	SCORE BULLS-OPP.	TOTAL RECORD	SK	BULLS HI. SCORER	BULLS HI. Rebounder	OPPONENT HI. SCORER	GAME ATTEN.
1	Nov. 1	W	PHILADELPHIA	110-90	1-0	1-W	Jordan-26	Pippen-8	Barkley-18	18,676 *
2	Nov. 2	L	@Milwaukee	107-109	1-1	1-L	Jordan-46	Grant-11	Robertson-29	18,633
3	Nov. 5	L	GOLDEN STATE	110-118	1-2	2-L	Jordan-40	Pippen-11	Mullin-38	18,136 *
4	Nov. 6	W	@Boston	132-113	2-2	1-W	Jordan-44	Cartwright-10	Bird-30	14,890
5	Nov. 8 Nov. 9	W	DALLAS Orlando	108-92 107-76	3-2 4-2	2-W 3-W	Jordan-26 Jordan-27	Pippen/Grant-10 Grant-10	Harper-15	18,120 *
6 7	Nov. 12	W	DETROIT	110-93	4-2 5-2	3-W 4-W	Jordan-27 Jordan-20	Grant-12	Scott-23 Rodman-20	18,131 * 18,676 *
8	Nov. 12	W	a Charlotte	117-95	6-2	5-W	Jordan-35	Grant-10	Curry-21	23.698
9	Nov. 15	w	MILWAUKEE	114-101	7-2	6-W	Pippen-23	Grant/Levingston-8	Robertson-21	18,676 *
10	Nov. 20	W	@Golden State	112-108	8-2	7-W	Jordan-35	Grant-14	Marciulionis/Higgins-22	15,025
11	Nov. 22	W	@Seattle	112-109 (OT)	9-2	8-W	Jordan-31	King-7	Pierce-30	38,067
12	Nov. 23	W	@Denver	107-100	10-2	9-W	Jordan-37	King-9	Mutombo-22	17,022
13	Nov. 26	W	@L.A. Clippers	116-79	11-2	10-W	Jordan-23	Jordan-10	Polynice-16	15,800
14	Nov. 29	W	@Portland	116-114 (20T)	12-2	11-W	Jordan-40	Pippen/Grant-11	Drexler-38	12,888
15	Nov. 30	W	@Sacramento	118-102	13-2	12-W	Jordan-30	Grant-10	Richmond-32	17,014
16	Dec. 4	W	CLEVELAND	108-102	14-2	13-W	Pippen-28	Pippen-15	Daugherty-26	18,489 *
17	Dec. 6	W	CHARLOTTE	114-96	15-2	14-W	Jordan-19	Jordan-11	Gill-18	18,237 *
18	Dec. 7	L	@Philadelphia	100-103	15-3	1-L	Jordan-32	Jordan-14	Hawkins-30	18,168
19 20	Dec. 10 Dec. 13	W	SEATTLE New York	108-103 99-89	16-3 17-3	1-W 2-W	Pippen-23 Jordan-27	Grant-13 Grant/Jordan-8	Pierce-30 Ewing-20	18,061 * 18,676 *
20	Dec. 13 Dec. 14	W	aWashington	113-100	17-3 18-3	2-W 3-W	Jordan-29	Grant-13	Emglish-19	18,756
22	Dec. 17	ï	L.A. LAKERS	89-102	18-4	1-L	Jordan-21	Grant-10	Worthy-25	18,676 *
23	Dec. 20	W	a New Jersev	115-98	19-4	1-W	Grant-28	Grant-8	Blavlock-18	20.049
24	Dec. 21	w	ATLANTA	117-103	20-4	2-W	Jordan/Pippen-37	Jordan-9	Wilkins-43	18,676 *
25	Dec. 25	W	BOSTON	121-99	21-4	3-W	Pippen-27	Grant-12	Fox-21	18,676 *
26	Dec. 26	W	@Atlanta	122-111	22-4	4-W	Jordan-34	Grant-18	Wilkins-39	16,425
27	Dec. 28	W	SACRAMENTO	127-118	23-4	5-W	Jordan-33	Pippen-12	Richmond-33	18,676 *
28	Dec. 30	W	@Indiana	109-104	24-4	6-W	Jordan-29	Grant-10	Miller/Schrempf-24	16,530
29	Jan. 3	L	@Milwaukee	108-113	24-5	1-L	Jordan-44	Grant-8	Humphries-23	18,633
30	Jan. 4	W	NEW JERSEY	140-96	25-5	1-W	Jordan-27	Grant-17	Bowie-20	18,676 *
31	Jan. 7	W	WASHINGTON	102-89	26-5	2-W	Jordan-21	Grant-10	Ha. Grant-19	18,236 *
32	Jan. 8	W	@Miami	108-106	27-5	3-W	Jordan-40	Grant-10	Rice-33	15,008
33	Jan. 10	W	UTAH	105-90	28-5	4-W	Jordan-37	Grant-8	K. Malone-17	18,676 *
34	Jan. 11	W	MIAMI	108-99	29-5	5-W	Jordan-30	Grant-18	Rice-22	18,676 *
35	Jan. 14	W	PHILADELPHIA	103-80	30-5	6-W	Jordan-26	Grant-12	Barkley-20	18,338 *
36 37	Jan. 16 Jan. 17	W	@Cleveland SAN ANTONIO	100-85 102-96	31-5 32-5	7-W 8-W	Jordan-35 Jordan-31	Grant-12 <i>Perdue-14</i>	Battle-20 Robinson-20	20,273
37 38	Jan. 17 Jan. 19	W	aDetroit	87-85	32-3 33-5	8-W 9-W	Jordan-31 Jordan-34	Grant-12	Woolridge-18	18,676 *
39	Jan. 21	W	PHOENIX	108-102	34-5	10-W	Jordan-30	Grant-11	Johnson-18	21,454 18,676 *
40	lan. 22	W	a Charlotte	115-112	35-5	11-W	Jordan-23	Cartwright-10	Inhnson-31	23.698
41	Jan. 24	W	DETROIT	117-93	36-5	12-W	Pippen-29	King-7	Dumars-16	18,676 *
42	Jan. 25	W	HOUSTON	114-100	37-5	13-W	Jordan-35	Grant/Pippen-9	Olajuwon/Maxwell-17	18,676 *
43	Jan. 28	ï	@San Antonio	104-109	37-6	1-L	Jordan-39	Pippen-10	Cummings-30	16.057
44	Jan. 30	L	@Houston	102-105	37-7	2-L	Jordan-22	Grant-12	Olajuwon-24	16,611
45	Jan. 31	W	@Dallas	107-92	38-7	1-W	Jordan-25	Jordan-10	Blackman-20	17,502
46	Feb. 2	W	@L.A. Lakers	103-97	39-7	2-W	Jordan-33	Grant-11	Green/Perkins-25	17,505
47	Feb. 3	L	@Utah	123-126 (30T)	39-8	1-L	Jordan-34	Pipn/Jrdn/Gmt-13	K. Malone-34	19,911
48	Feb. 5	L	@Phoenix	114-126	39-9	2-L	Pippen-26	Grant-16	Hornacek-26	14,49
49	Feb. 11	W	NEW JERSEY	133-113	40-9	1-W	Jordan-34	Grant/Pippen-8	Petrovic-23	18,233*
50	Feb. 13	W	aNew York	106-85	41-9	2-W	Grant-18	Grant-11	Ewing/Mason-14	19,763
51	Feb. 15	W	NEW YORK	99-98	42-9	3-W	Jordan-29	Grant-11	Ewing-30	18,676 *
52	Feb. 17	L W	CLEVELAND ©Otlondo	112-113	42-10 43-10	1-L 1-W	Jordan-46	Grant-11	Daugherty-25	18,676 *
53 54	Feb. 19 Feb. 21	W	@Orlando @Atlanta	112-99 103-88	43-10 44-10	1-W 2-W	Jordan-27 Jordan-33	Jordan-10 Perdue-13	Bowie-19 Willis-26	15,151 16,531
55	Feb. 22	W	MINNESOTA	105-90	44-10 45-10	2-W	Jordan-30	Grant-17	Campbell-20	18.676 *
56	Feb. 25	L	aDetroit	106-108	45-10 45-11	3-W	Pippen-33	Grant-13	Dumars-28	21,454
<i>57</i>	Feb. 26	W	WASHINGTON	122-103	46-11	1-W	Jordan-26	Pippen/Williams-9	Eackles-19	18,104 *
58	Feb. 28	W	@Milwaukee	109-105	47-11	2-W	Pippen-41	Cartwright-8	Humphries-28	18,633
59	Mar. 1	W	PORTLAND	111-91	48-11	3-W	Jordan-31	Perdue-12	Drexler-26	18,676 *
60	Mar. 3	L	INDIANA	101-103	48-12	1-L	Jordan-27	Grant-9	Miller-23	18,402 *
61	Mar. 5	W	@Minnesota	113-100	49-12	1-W	Jordan-33	Perdue-11	Richardson-22	19,006
62	Mar.7	W	MIAMI	123-81	50-12	2-W	Jordan-27	Grant-14	Edwards-21	18,487 *
63	Mar. 8	W	@Philadelphia	103-99	51-12	3-W	Jordan-34	Jordan-11	Barkley-29	18,168
64	Mar. 11	W	BOSTON	119-85	52-12	4-W	Jordan-32	Jordan-13	McHale-19	18,676 *
65	Mar. 14	W	@Orlando	112-96	53-12	5-W	Jordan-26	Grant-12	Vincent-20	15,151
66	Mar. 16	W	@Miami	116-100	54-12	6-W	Jordan-37	Pippen-13	Seikaly-21	15,008
67	Mar. 17	W	New Jersey Weekington	90-79	55-12 ce 12	7-W	Jordan-40	Grant-12	Petrovic-26	20,049
68	Mar. 19	W	@Washington ORLANDO	106-100	56-12 56-12	8-W	Jordan-51	Jordan-11	Eackles-28	18,756
69 70	Mar. 21 Mar. 24	L W	UKLANDU DENVER	108-111 116-103	56-13 57-13	1-L 1-W	Pippen-27 Jordan-50	Jordan-15 Grant-20	Catledge-20 Williams-32	18,676 * 18,382 *
70 71	mar. 24 Mar. 28	W	CLEVELAND	116-103 126-102	57-13 58-13	1-W 2-W	Jordan-30 Jordan-44	Grant-18	Williams-32 Daugherty-20	18,676 *
72	Mar. 31	W	@New York	96-90	59-13	2-w 3-W	Jordan-36	Pippen-18	Ewing-31	19,763
73	Apr. 1	W	CHARLOTTE	100-94	60-13	4-W	Jordan-31	Grant-14	Gill-32	18,362 *
74	Apr. 3	W	L.A. CLIPPERS	114-103	61-13	5-W	Pippen-24	Pippen-11	Harper-30	18,676 *
75	Apr. 5	ľ	@Boston	86-97	61-14	1-L	Jordan-26	Grant-11	Lewis-21	14,890
76	Apr. 7	W	MILWAUKEE	116-101	62-14	1-W	Jordan-30	Pipn/Grnt/Wlms-8	Roberts-18	18,676*
77	Apr. 10	W	@Indiana	108-96	63-14	2-W	Jordan-35	Grant-11	Miller-26	16,530
78	Apr. 11	W	INDIANA	108-106	64-14	3-W	Jordan-23	Grant-7	Schrempf-25	18,676*
79	Apr. 13	W	ATLANTA	100-93	65-14	4-W	Pippen-16	Williams-11	Augmon-27	18,676*
80	Apr. 14	L	@Cleveland	100-115	65-15	1-L	Pippen-24	Pippen-10	Daugherty-21	20,273
81	Apr. 17	W	@Atlanta	121-95	66-15	1-W	Jordan-21	Williams-7	Augmon-25	16,531
82	Apr. 19	W	DETROIT	103-85	67-15	2-W	Jordan-32	Williams-16	Thomas-28	18,676 *



LEFT TO RIGHT: (front row): Strength & Conditioning Consultant Al Vermeil, B.J. Armstrong, Michael Jordan, Horace Grant, Bill Cartwright, Scottie Pippen, John Paxson, Strength & Conditioning Assistant Erik Helland. (middle row): Trainer Chip Schaefer, Bobby Hansen, Stacey King, Will Perdue, Scott Williams, Cliff Levingston, Craig Hodges, Equipment Manager John Ligmanowski. (back row): Scout Clarence Gaines, Jr., Assistant Coach Tex Winter, Assistant Coach Johnny Bach, Head Coach Phil Jackson, Assistant Coach Jim Cleamons, Scout Jim Stack, Vice President-Basketball Operations Jerry Krause.

DRAFT: First round, Mark Randall (Kansas).

RECORD: 67-15 (FIRST PLACE)

REGULAR SEASON: Won a then-team-record 67 games overall ... won a then-team-record 31 road games ... tied franchise-best home record with 36-5 ... won a then-team-record 14 straight games from 11/06/91 to 12/07/91 ... tied eight-game road win streak team record originally set in 1989-90 (11/06 to 11/30) ... finished with the league's best field goal percentage (.508).

PLAYOFFS: Won franchise's second straight NBA title defeating Portland 4-2 in the Finals ... swept Miami 3-0 in the first round ... defeated New York 4-3 in Eastern Conference Semifinals ... heat Cleveland 4-2 in Eastern Conference Finals.

HONORS: Michael Jordan was named the NBA Most Valuable Player, NBA Finals Most Valuable Player, All-NBA First Team, All-Defensive First Team, captured his sixth straight scoring title and started for the 1992 East All-Stars ... Scottie Pippen started for the 1992 NBA East All-Stars ... Pippen was also named to All-Defensive First Team and All-NBA Second Team ... Jordan and Pippen named to 1992 Olympic basketball team ... Craig Hodges won his third straight Three-Point Shootout contest at All-Star Weekend ... Bulls' home sellout streak reached 243 games (includes regular season and playoffs - 201 and 42, respectively).

GAME	DATE	W-L	OPPONENT	SCORE BULLS-OPP.	TOTAL RECORD	SK	BULLS HI. SCORER	BULLS HI. REBOUNDER	OPPONENT HI. SCORER	GAME ATTEN.
1	Nov. 6	W	@Cleveland	101-96	1-0	1-W	Jordan-29	Grant-15	Nance-24	20,273
2	Nov. 7	L	ATLANTA	99-100	1-1	1-L	Jordan-35	Grant-11	Wilkins-33	18,676 *
3	Nov. 9	W	INDIANA	102-97	2-1	1-W	Jordan-24	Grant-13	Schrempf-19	18,676 *
4	Nov. 11	W	DETROIT	98-96 (OT)	3-1	2-W	Jordan-37	Grant-14	Thomas-32	18,676 *
5	Nov. 13	W	aMilwaukee	101-96	4-1	3-W	Jordan-34	Pippen-13	Murdock-25	18,633
6	Nov. 14	W	DENVER	117-84	5-1	4-W	Jordan-18	Perdue-13	Mutombo-17	18,676 *
7	Nov. 17	W	@Minnesota	124-103	6-1	5-W	Jordan-32	S.Williams-6	Person-26	19,006
8	Nov. 19	W	@Seattle	108-99	7-1	6-W	Jordan-35	Pippen/S. Williams-9	Payton-18	37,401
9	Nov. 20	L	@L.A. Lakers	118-120 (OT)	7-2	1-L	Jordan-54	Grant-14	Perkins-26	17,505
10	Nov. 22	W	@Phoenix	128-111	8-2 9-2	1-W	Jordan-40	Grant/King-8	Barkley-22	19,023
11 12	Nov. 24 Nov. 28	W	@Golden State @New York	101-92 75-112	9-2 9-3	2-W 1-I	Jordan-49 Jordan-17	Grant-17	Mullin-32	15,025 19,763
13	Dec. 2	Ĺ	anew fork aBoston	75-112 96-101	9-3 9-4	1-L 2-L	Grant-20	Grant/Pippen-7 Grant-11	Ewing-26 Lewis-32	14,890
14	Dec. 4	W	PORTLAND	111-99	3-4 10-4	1-W	Jordan-38	Jordan-13	Robinson-27	14,000 18,676 *
15	Dec. 4 Dec. 5	W	BOSTON	96-89	11-4	2-W	Jordan-24	Grant-10	McDaniel-22	18,676 *
16	Dec. S	,,,,,,,,,,,,,,,,,,,,,,,,,,,,,,,,,,,,,,,	a Atlanta	114-123	11-5	1-L	Inrdan-32	Jordan-12	Wilkins-42	16.441
17	Dec. 9	w	CLEVELAND	108-91	12-5	1-W	Jordan-28	Grant-15	Ferry-16	18,142 *
18	Dec. 11	ï	HOUSTON	96-110	12-6	1-L	Jordan-26	Jordan-11	Olajuwon-28	18.147 *
19	Dec. 12	w	NEW JERSEY	95-89	13-6	1-W	Jordan-38	Grant-11	Petrovic-25	18.232 *
20	Dec. 15	W	CHARLOTTE	125-110	14-6	2-W	Pippen-26	Pippen-9	Curry-26	18,088 *
21	Dec. 17	W	@Washington	107-99	15-6	3-W	Jordan-28	Pippen-13	Gugliotta-25	18,756
22	Dec. 19	Ĺ	PHILADELPHIA	96-98	15-7	1-L	Jordan-23	Grant-11	Hawkins-24	18,270 *
23	Dec. 21	W	MIAMI	86-82	16-7	1-W	Pippen-22	Jordan-8	Rice-21	18.147 *
24	Dec. 23	W	WASHINGTON	107-98	17-7	2-W	Jordan-57	Grant-16	Grant-20	18,109 *
25	Dec. 25	W	NEW YORK	89-77	18-7	3-W	Jordan-42	Pippen-9	Blackman/Starks-17	18,676 *
26	Dec. 26	W	@Indiana	95-84	19-7	4-W	Grant-30	Grant-20	Schrempf-23	16,530
27	Dec. 29	W	@Charlotte	114-103	20-7	5-W	Jordan-28	Jordan-12	Newman-28	23,698
28	Dec. 30	W	@Miami	105-100	21-7	6-W	Jordan-39	Grant-9	Rice-33	15,008
29	Jan. 2	W	INDIANA	109-100	22-7	7-W	Jordan-39	Grant-16	Miller-21	18,676 *
30	Jan. 5	L	L.A. LAKERS	88-91	22-8	1-L	Jordan-36	Pippen/Cartwright-7	Worthy-21	18,676 *
31	Jan. 6	L	@Cleveland	95-117	22-9	2-L	Pippen-24	Pippen-9	Price-30	20,273
32	Jan. 8	W	MILWAUKEE	120-95	23-9	1-W	Jordan-35	Perdue-13	Day-20	18,676 *
33	Jan. 9	L	@Philadelphia	91-104	23-10	1-L	Jordan-30	Pippen-12	Weatherspoon-23	18,168
34	Jan. 12	W	@Orlando	122-106	24-10	1-W	Grant-26	Pippen-10	Anderson-24	15,151
35	Jan. 15	W	GOLDEN STATE	122-101	25-10	2-W	Jordan-26	Jordan-12	Mullin-21	18,676 *
36	Jan. 16	L	ORLANDO	124-128 (OT)	25-11	1-L	Jordan-64	Grant-19	Skiles-31	18,676 *
37	Jan. 18	W	BOSTON	103-93	26-11	1-W	Jordan-29	Grant-12	Lewis-21	18,676 *
38 39	Jan. 21	L L	@New Jersey CHARLOTTE	107-94 97-105	27-11 27-12	2-W 1-L	Jordan-30 Jordan-28	Grant-12 Grant-13	Coleman/Anderson-22	20,049 18.676 *
39 40	Jan. 22 Jan. 24	L	aSan Antonio	99-103	27-12 27-13	7-L 2-l	Jordan-28 Inrdan-42	Jordan-11	Mrning/Gill/Curry-19 Robinson-24	16,057
40	Jan. 24 Jan. 26	W	@Dallas	123-88	28-13	2-L 1-W	Pippen/King-19	Pippen/King-11	Moore-13	17,502
42	Jan. 28	Ľ	@Houston	83-94	28-14	1-L	Jordan-26	Pippen-8	Olaiuwon/Maxwell-18	16,611
43	Jan. 30	Ĺ	@Denver	102-109	28-15	2-L	Jordan-39	S. Williams-14	Mutombo-29	17.022
44	Feh. 1	w	@Utah	96-92	29-15	1-W	Jordan-37	Grant-19	K. Malone-40	19.911
45	Feb. 3	w	@Sacramento	107-88	30-15	2-W	Jordan-36	Grant-11	Richmond-17	17,917
46	Feb. 4	W	@L.A. Clippers	107-105 (OT)	31-15	3-W	Jordan-33	Grant-14	Manning-27	15.989
47	Feb. 7	W	@Portland	101-91	32-15	4-W	Jordan-34	Grant-13	Robinson-19	12.888
48	Feb. 10	W	@Indiana	115-104	33-15	5-W	Jordan-40	Grant-14	Smits-24	16,530
49	Feb. 12	L	NEW YORK	98-104	33-16	1-L	Pippen-35	Grant-12	Ewing-36	18,676 *
50	Feb. 13	L	CLEVELAND	111-116	33-17	2-L	Jordan/Pippen-25	Grant/Perdue-8	Daugherty-25	18,676 *
51	Feb. 15	W	SACRAMENTO	119-101	34-17	1-W	Jordan-32	S. Williams-12	Bonner/Tisdale-18	18,237 *
52	Feb. 17	W	UTAH	114-96	35-17	2-W	Jordan-27	Grant-9	K. Malone-20	18,676 *
53	Feb. 23	W	MILWAUKEE	99-95	36-17	3-W	Jordan-34	Grant-13	Brickowski-26	18,197 *
54	Feb. 25	W	@Orlando	108-106	37-17	4-W	Jordan-36	Grant/Perdue-9	O'Neal-30	15,151
55	Feb. 27	W	ATLANTA	112-92	38-17	5-W	Jordan-34	S. Williams-11	Wilkins-38	18,676 *
56	Mar. 2	W	@New Jersey	87-80	39-17	6-W	Jordan-24	Grant-11	Coleman-22	20,049
57	Mar. 3	W	DALLAS	125-97	40-17	7-W	Pippen-24	S. Williams-8	Davis-24	18,062 *
58	Mar. 5	L	SAN ANTONIO	102-107 (OT)	40-18	1-L	Pippen-39	Pippen-13	Ellis-29	18,676 *
59	Mar. 9	W	SEATTLE	86-83	41-18	1-W	Jordan-38	Pippen-12	Kemp-19	18,531 *
60	Mar. 11	L W	@Miami	95-97	41-19	1-L	Jordan-29 Jordan-52	S. Williams-9	Seikaly-30	15,008
61 62	Mar. 12		CHARLOTTE	123-108	42-19	1-W		Perdue-10	Mourning-25	18,676 *
63	Mar. 14 <i>Mar. 15</i>	L W	aDetroit L.A. CLIPPERS	99-101 101-94	42-20 43-20	1-L 1-W	Jordan-28	S. Williams-10 Grant-17	Dumars-27	21,454 18.482 *
64	mar. 19 Mar. 19	W	WASHINGTON	101-94 104-99	43-20 44-20	1-W 2-W	Armstrong-28 Jordan-25	Perdue-12	Manning-23 Smith-37	18,482 * 18,676 *
65	Mar. 20	W	@Washington	126-101	44-20 45-20	2-W	Jordan-47	Jordan-8	Johnson-21	18,756
<i>66</i>	Mar. 23	W	MINNESOTA	107-100	46-20	4-W	Jordan-34	S. Williams-13	Person-31	18,676 *
67	Mar. 24	W	@Philadelphia	113-100	47-20	5-W	Jordan-43	Pippen-10	Weatherspoon-21	18.168
68	Mar. 26	w	ORLANDO	107-86	48-20	6-W	Pippen-20	Pippen-13	0'Neal-20	18,676 *
69	Mar. 30	ï	PHOENIX	109-113	48-21	1-L	Jordan-44	Grant-16	Ceballos-27	18,676 *
70	Apr. 2	W	NEW JERSEY	118-105	49-21	1-W	Jordan-40	Grant-11	Coleman-30	18.676 *
71	Apr. 4	W	@Boston	101-89	50-21	2-W	Jordan-32	Pippen-9	McDaniel-27	14,890
72	Apr. 6	Ľ	@Milwaukee	109-113	50-22	1-L	Jordan-30	Pippen-11	Edwards-24	18,633
73	Apr. 9	W	@Atlanta	88-87	51-22	1-W	Jordan-30	Jordan-12	Wilkins-26	16,510
74	Apr. 10	W	aIndiana	92-87	52-22	2-W	Armstrong-27	Grant-14	Miller-26	16,530
75	Apr. 12	W	@Detroit	98-95	53-22	3-W	Jordan-23	Grant-11	Mills-25	21,454
76	Apr. 14	W	MIAMI	119-92	54-22	4-W	Jordan-34	Grant-8	Miner-19	18,676 *
77	Apr. 16	W	MILWAUKEE	119-105	55-22	5-W	Jordan-47	Jordan/Pippen-7	Murdock/Day-24	18,676 *
78	Apr. 18	ĩ	@Cleveland	94-103	55-23	1-L	Jordan-32	Grant-9	Nance-19	20,273
79	Apr. 20	W	PHILADELPHIA	123-94	56-23	1-W	Jordan-28	S. Williams-10	Weatherspoon-17	18,676 *
80	Apr. 22	W	DETROIT	109-103 (OT)	57-23	2-W	Jordan-36	Pippen-13	Thomas-28	18,676 *
81	Apr. 23	L	@Charlotte	103-104	57-24	1-L	Jordan-38	4 tied-6	Johnson-31	23,698
82	Apr. 25	L	aNew York	84-89	57-25	2-L	Jordan-21	S. Williams-9	Ewing/Starks-22	19,763
							*hama adlant			



LEFT TO RIGHT: (front row): Supervisor of European Scouting Ivica Dukan, Scout/Special Asst. Jim Stack, Scout/Special Asst. Clarence Gaines, Jr., VP/Basketball Operations Jerry Krause, Asst. Coach Jim Cleamons, Head Coach Phil Jackson, Asst. Coach Johnny Bach, Asst. Coach Tex Winter, Trainer Chip Schaefer, Strength & Conditioning Asst. Erik Helland, Strength & Conditioning Consultant Al Vermeil. Equipment Manager John Ligmanowski. (back row): B.J. Armstrong, John Paxson, Michael Jordan, Scottie Pippen, Scott Williams, Stacey King, Will Perdue, Bill Cartwright, Horace Grant, Ed Nealy, Rodney McCray, Trent Tucker, Darrell Walker, Corey Williams

DRAFT: First round, Byron Houston (Oklahoma State); second round, Corey Williams (Oklahoma State), Litterial Green (Georgia) and Matt Steigenga (Michigan State).


RECORD: 57-25 (FIRST PLACE)

REGULAR SEASON: Fourth straight 50-plus win season ... 31-10 home record marked sixth straight season of 30-plus Stadium wins ... 26-15 road record ranked second-best in the NBA and first in the Eastern Conference ... 26 road wins marked third straight year of plus-500 road record ... finished first in the NBA in offensive rebounding percentage at .363 and finished first in the league in fewest turnovers per game at 13.5.

PLAYOFFS: Won franchise's third straight NBA title defeating Phoenix 4-2 in the NBA Finals ... swept Atlanta 3-0 in the first round and Cleveland 4-0 in Eastern Conference Semifinals ... defeated New York 4-2 in Eastern Conference Finals ... won the first two games of the NBA Finals at Phoenix, becoming the first team ever to open an NBA Finals series 2-0 on the road.

HONORS: Michael Jordan captured his seventh straight scoring title, which tied Wilt Chamberlain for most consecutive scoring titles ... Jordan named 1993 NBA Finals Most Valuable Player, 1993 NBA East All-Star starter, All-NBA First Team and All-Defensive First Team ... Scottie Pippen started for the 1993 East All-Stars, was on the All-Defensive First Team ... BJ. Armstrong led the NBA in three-point field goal percentage (63-139 3FG, 453) ... Horace Grant named to All-Defensive Second Team ... Bulls' home sellout streak reached 294 games (includes regular season and playoffs - 242 and 52, respectively).

GAME	DATE	W-L	OPPONENT	SCORE BULLS-OPP.	TOTAL RECORD	SK	BULLS HI. SCORER	BULLS HI. REBOUNDER	OPPONENT HI. SCORER	GAME ATTEN.
1	Nov. 5	W	@Charlotte	124-123 (OT)	1-0	1-W	Armstrong-28	Pippen-16	Newman-27	23.698
2	Nov. 6	Ĺ	MIAMI	71-95	1-1	1-L	Pippen-18	Grant-12	Seikaly-28	18,676 *
3	Nov. 8	W	ATLANTA	106-80	2-1	1-W	Armstrong-23	Grant-10	Wilkins-17	18,157 *
4	Nov. 10	W	aMilwaukee	91-90	3-1	2-W	Grant-20	Grant-10	Edwards-21	18,633
5	Nov. 13	L	BOSTON	97-98	3-2	1-L	Armstrong-22	Grant-10	Douglas-19	18,676 *
6	Nov. 16	L	@Seattle	94-95	3-3	2-L	Kukoc-20	Cartwright-9	Pierce-19	14,813
7	Nov. 18	L	@Portland	98-120	3-4	3-L	Kerr-16	Grant-12	Robinson-21	12,888
8	Nov. 19	W	@L.A. Lakers	88-86	4-4	1-W	Armstrong-28	Grant-23	Christie-22	15,512
9	Nov. 21	L	@Sacramento	101-103	4-5	1-L	Armstrong-23	Grant-18	Richmond-28	17,317
10	Nov. 23	L	@Houston	93-100	4-6	2-L	Armstrong/Wennington-19	Grant-13	Olajuwon-28	16,611
11	Nov. 24	L	aSan Antonio	84-109	4-7	3-L	Grant-18	Grant-8	Anderson-21	33,066
12	Nov. 26	W	@Dallas	108-85	5-7	1-W	Armstrong-26	Grant-13	Mashburn-21	17,502
13	Nov. 30	W	PHOENIX	132-113	6-7	2-W	Pippen-29	Grant-12	Majerle-26	18,676 *
14	Dec. 3	W	@Miami	104-99	7-7	3-W	Armstrong-22	Grant-11	Rice-33	15,200
15	Dec. 7	W	L.A. CLIPPERS	115-111	8-7	4-W	Pippen-24	Blount-9	Manning-43	18,127 *
16	Dec. 8	L	@Philadelphia	88-95 (OT)	8-8	1-L	Armstrong-24	King-11	Perry-23	14,668
17	Dec. 10	W	@New Jersey	109-105	9-8	1-W	Pippen-28	Grant-16	Anderson-31	20,049
18	Dec. 11	W	CLEVELAND	93-84	10-8	2-W	Kerr-18	Pippen-13	Daugherty-21	18,676 *
19	Dec. 15	W	@Boston	108-98	11-8	3-W	Grant-31	Grant-15	Radja-26	14,890
20	Dec. 17	W	NEW YORK	98-86	12-8	4-W	Armstrong-20	Grant-13	Ewing-20	18,676 *
21	Dec. 18	W	SAN ANTONIO	102-90	13-8	5-W	Grant/Kerr-16	Grant-18	Ellis/Robinson-24	18,676 *
22	Dec. 20	W	CHARLOTTE	109-97	14-8	6-W	Pippen-22	Grant-16	Johnson-28	18,676 *
23	Dec. 22	W	MINNESOTA	106-98	15-8	7-W	Pippen-26	Grant-13	Rider-25	18,312 *
24	Dec. 23	W	@Detroit	81-72	16-8	8-W	Pippen-16	Pippen-10	Hunter-21	21,454
25	Dec. 25	W	ORLANDO	95-93	17-8	9-W	Pippen-28	Wennington-9	Anderson-24	18,676 *
26	Dec. 29	W	NEW JERSEY	94-86	18-8	10-W	Armstrong-25	Pippen-12	Anderson-27	18,676 *
27	Dec. 30	L	@Charlotte	95-115	18-9	1-L	Pippen-23	Pippen-13	Curry-28	23,698
28	Jan. 4	W	DETROIT	97-91	19-9	1-W	Pippen-21	Pippen-11	Hunter-29	18,676 *
29	Jan. 5	L	@Orlando	90-105	19-10	1-L	Pippen-20	Grant-13	O'Neal-28	15,291
30	Jan. 7	W	@Washington	99-92	20-10	1-W	Pippen-25	Grant-15	Chapman-27	17,133
31	Jan. 8	W	DALLAS	100-81	21-10	2-W	Pippen-20	Grant-11	Jackson-25	18,392 *
32	Jan. 12	L	@Atlanta	81-92	21-11	1-L	Grant-18	Grant-11	Wilkins-19	15,273
33	Jan. 14	W	UTAH	107-91	22-11	1-W	Pippen-23	Grant-14	K. Malone-26	18,676 *
34	Jan. 15	W	HOUSTON	82-76	23-11	2-W	Pippen-25	Pippen-12	Olajuwon-29	18,676 *
35	Jan. 17	W	PHILADELPHIA	121-91	24-11	3-W	Armstrong-21	Blount-13	Bradley-18	18,182 *
36	Jan. 19	W	WASHINGTON	84-83	25-11	4-W	Armstrong-17	Pippen-11	Gugliotta-20	17,853 *
37	Jan. 21	W	INDIANA	96-95	26-11	5-W	Pippen-24	Grant-12	Miller-25	18,498 *
38	Jan. 22	W	@Indiana	90-81	27-11	6-W	Pippen-22	Grant/Wennington-8	Miller-17	16,578
39	Jan. 24	W	@Detroit	92-86	28-11	7-W	Pippen-23	Blount/Wennington-11	Dumars-25	20,249
40	Jan. 27	L	@Cleveland	84-100	28-12	1-L	Pippen-31	Cartwright-10	Price-21	20,273
41	Jan. 28	W	MILWAUKEE	113-96	29-12	1-W	Pippen-30	Pippen/Grant-8	Murdock-25	18,231*
42	Feb.1	W	@Denver	118-98	30-12	2-W	Pippen-28	Pippen-7	Rogers-18	17,171
43	Feb. 3	W	@Utah	94-85	31-12	3-W	Armstrong-20	Grant-7	K. Malone-24	19,911
44	Feb. 4	W	@Golden State	101-99	32-12	4-W	Pippen-30	Grant-19	Owens-21	15,025
45	Feb. 6	L	@Phoenix	88-89	32-13	1-L	Pippen-26	Grant-13	K. Johnson-22	19,023
46	Feb. 8	W	@L.A. Clippers	118-89	33-13	1-W	Pippen/Grant-22	Pippen-14	Manning-22	13,398
47	Feb. 10	W	@Milwaukee	97-80	34-13	2-W	Pippen-23	Grant-15	Day-26	18,633
48	Feb. 16	L	MIAMI	101-109	34-14	1-L	Williams-22	Pipn/Blount/Wngtn-6	Smith-25	18,241 *
49	Feb. 18	L	DENVER	84-109	34-15	2-L	Pippen-18	Pippen-10	Stith-28	18,452 *
50	Feb. 20	L	@New York	68-86	34-15	3-L	Pippen-25	Grant-7	Ewing-20	19,763
51	Feb. 21	W	CHARLOTTE	118-93	35-16	1-W	Pippen-30	Pippen/Grant-12	Conlon/Hawkins-16	18,676 *
52	Feb. 23	W	GOLDEN STATE	123-100	36-16	2-W	Myers-26	Grant-11	Johnson-17	18,442 *
53	Feb. 25	W	@Washington	116-94	37-16	3-W	Grant-26	Grant-13	MacLean-20	18,756
54	Feb. 26	L	INDIANA	86-96	37-17	1-L	Pippen/Armstrong-15	Grant-15	Miller-21	18,676 *
55	Feb. 28	L	CLEVELAND	81-89	37-18	2-L	Armstrong-20	Pippen-9	Price-19	18,492 *
56	Mar. 2	L	L.A. LAKERS	89-97	37-19	3-L	Pippen-24	Pippen-13	Divac-27	18,146 *
57	Mar. 4	L	PORTLAND	<i>96-115</i>	37-20	4-L	Pippen-22	Blount-15	Drexler-27	18,676 *
58	Mar. 6	L	@Cleveland	95-99	37-21	5-L	Myers-17	Pippen-14	Williams-23	20,273
59	Mar. 8	W	ATLANTA	116-95	38-21	1-W	Pippen-39	Pippen/Williams-6	Willis-21	18,528 *
60	Mar. 11	L	@Atlanta	77-108	38-22	1-L	Pippen-18	Pippen-8	Willis-23	16,368
61	Mar. 12	W	SACRAMENTO	111-94	39-22	1-W	Pippen-20	Pipn/Wlms/Lngly-8	Richmond-22	18,676 *
62	Mar. 15	W	ORLANDO	108-98	40-22	2-W	Pippen-25	Grant-16	O'Neal-23	18,676 *
63	Mar. 16	W	@Boston	101-100	41-22	3-W	Grant-20	Grant-9	Brown-27	14,890
64	Mar. 18	W	SEATTLE	87-84	42-22	4-W	Pippen-22	Pippen-15	Gill-23	18,676 *
65	Mar. 20	W	@Minnesota	90-80	43-22	5-W	Grant-18	Pippen-11	Rider-25	19,006
66	Mar. 22	L	@New York	78-87	43-23	1-L	Pippen-25	Kukoc-7	Davis-24	19,763
67	Mar. 23	W	@Philadelphia	99-87	44-23	1-W	Pippen-31	Grant-9	Perry-19	16,150
68	Mar. 25	L.	@New Jersey	87-110	44-24	1-L	Pippen-19	Grant-13	Newman-22	20,049
69	Mar. 26	W	INDIANA	90-88	45-24	1-W	Pippen-20	Pippen-11	Smits-14	18,676 *
70	Mar. 29	W	PHILADELPHIA	106-103	46-24	2-W	Pippen-27	Grant-15	Weatherspoon-20	18,396 *
71	Apr. 1	W	DETROIT	102-95	47-24	3-W	Armstrong-23	Pippen-15	Elliott-26	18,676 *
72	Apr. 3	W	@Detroit	96-93	48-24	4-W	Pippen-26	Pippen-9	Thomas-17	19,151
73	Apr. 5	W	WASHINGTON	114-88	49-24	5-W	Pippen-22	Williams-14	Cheaney-19	18,467 *
74	Apr. 8	W	@Indiana	100-94	50-24	6-W	Pippen-21	Grant-14	Smits-25	16,185
75	Apr. 9	W	MILWAUKEE	125-99	51-24	7-W	Williams-21	Pippen-10	Norman-20	18,676 *
76	Apr. 12	W	NEW JERSEY	111-105	52-24	8-W	Pippen-25	Williams-10	Edwards-21	18,676 *
77	Apr. 13	W	@Miami	96-90	53-24	9-W	Pippen-27	Pippen/Longley-7	Rice/Salley/Smith-16	15,200
78	Apr. 15	W	@Charlotte	88-85	54-24	10-W	Pippen-24	Grant-16	Curry-20	23,698
79	Apr. 17	L.	@Orlando	101-118	54-25	1-L	Pippen-34	Grant/Longley-9	O'Neal-32	15,291
80	Apr. 18	W	ATLANTA	87-70	55-25	1-W	Grant/Kerr-14	Grant-15	Manning-16	18,676 *
81	Apr. 22	L	BOSTON	94-104 (20T)	55-26	1-L	Pippen-30	Pippen-16	Brown-40	18,676 *
82	Apr. 24	L	NEW YORK	76-92	55-27	2-L	Pippen-26	Pippen/Williams-7	Ewing-25	18,676 *



LEFT TO RIGHT: (front row): B.J. Armstrong, Steve Kerr, Pete Myers, Horace Grant, Scottie Pippen, Jo Jo English, John Paxson. (middle row): Corie Blount, Toni Kukoc, Will Perdue, Luc Longley, Bill Wennington, Bill Cartwright, Scott Williams. (back row): Equipment Manager John Ligmanowski, Trainer Chip Schaefer, Assistant Coach Johnny Bach, Head Coach Phil Jackson. Assistant Coach Jim Cleamons. Assistant Coach Tex Winter.

DRAFT: First round, Corie Blount (Cincinnati): second round, Anthony Reed (Tulane).


RECORD: 55-27 (SECOND PLACE)

REGULAR SEASON: Michael Jordan retired prior to opening day on 10/06/93 ... fifth straight 50-plus win season ... 31-10 home record marked seventh straight season of 30-plus Stadium wins ... 24-17 road record ranked as second-best in the Eastern Conference, third-best in the NBA ... 24 road wins marked the fourth straight year of plus-500 road record ... Bulls made NBA history when the team had two players complete four-point plays (Scottie Pippen, Pete Myers) in one game (03/08/94 vs. Atlanta).

PLAYOFFS: Swept Cleveland 3-0 in the first round ... eliminated 3-4 by New York in Eastern Conference Semifinals.

HONORS: For first time in team history, the Bulls had three players on the NBA All-Star Team (Scottie Pippen, B.J. Armstrong and Horace Grant) ... B.J. Armstrong and Steve Kerr participated in the AT&T Long Distance Shootout on NBA All-Star Weekend ... Pippen became second Bull ever to be named All-Star MVP (Michael Jordan was All-Star MVP in 1988) ... Toni Kukoc played in first-ever All-Star Rookie game ... Bulls' home sellout streak reached 340 games (includes regular season and playoffs - 283 and 57, respectively).

GAME	DATE	W-L	OPPONENT	SCORE BULLS-OPP.	TOTAL RECORD	SK	BULLS HI. SCORER	BULLS HI. REBOUNDER	OPPONENT HI. SCORER	GAME ATTEN.
1	Nov. 4	W	CHARLOTTE	89-83	1-0	1-W	Pippen-22	Perdue-12	Johnson-17	22,313*
2	Nov. 5	L	WASHINGTON	99-100 (OT)	1-1	1-L	Pippen-29	Pippen-14	Chapman-26	22,186*
3	Nov. 7	W	PHILADELPHIA	98-83	2-1	1-W	Kukoc-28	Pippen-10	Malone-25	22,122*
4	Nov. 9	L	New Jersey	109-110	2-2	1-L	Pippen-28	Perdue-9	Benjamin-22	20,049
5	Nov. 11	W	@Minnesota	112-100	3-2	1-W	Pippen-22	Kryst/Pipn/Perd-8	King-17	15,109
6	Nov. 12	L	DALLAS	120-124 (OT)	3-3	1-L	Pippen-26	Perdue-12	Mashburn-50	22,195*
7	Nov. 16	W	@San Antonio	94-92	4-3 4-4	1-W	Harper-27	Pippen-7	Robinson-30	16,059
8	Nov. 17 Nov. 19	L W	@Houston	83-106	4-4 5-4	1-L 1-W	Pippen-15	Pippen/Wennington-6	Olajuwon-29	16,199
9 10	Nov. 19 Nov. 22	W	@Dallas	111-85 105-93	5-4 6-4	1-W 2-W	Pippen-36 Harper-21	Pippen-14	Jackson-18 Murroy 19	17,502 9.080
11	Nov. 22 Nov. 23	L	@L.A. Clippers @Denver	111-113	6-5	2-w 1-L	Pippen-29	Pippen-8 Blount/Fostr/Wngtn-6	Murray-16 Rogers-31	17,171
12	Nov. 25 Nov. 25	Ĺ	@Utah	94-124	6-6	2-L	Pippen-15	Simpkins-7	Malone-27	19.911
13	Nov. 30	W	PHOENIX	118-105	7-6	1-W	Pippen-35	Pippen-9	Barkley-22	22,414*
14	Dec. 2	ï	ATLANTA	81-92	7-7	1-L	Armstrong/Kukoc-19	Pippen-11	Augmon-20	22,215*
15	Dec. 3	w	BOSTON	125-109	8-7	1-W	Pippen-26	Kukoc/Perdue-7	Montross-18	22,128*
16	Dec. 5	Ï	NEW JERSEY	94-99	8-8	1-L	Pippen-23	Pippen-13	Gilliam-24	22,307*
17	Dec. 9	W	@Detroit	117-96	9-8	1-W	Armstrong-22	Wennington-9	Hunter/Miller-18	21,454
18	Dec. 10	L	@Milwaukee	103-106	9-9	1-L	Armstrong-21	Pippen-16	Newman-21	18,633
19	Dec. 13	W	DETROIT	98-78	10-9	1-W	Pippen-31	Perdue-9	Dumars/Mills-16	22,224*
20	Dec. 16	W	@Atlanta	85-80	11-9	2-W	Pippen-22	Pippen-8	Blaylock-21	13,542
21	Dec. 17	L	UTAH	89-97	11-10	1-L	Kukoc-19	Pippen-7	Malone-30	22,716*
22	Dec. 19	L	CLEVELAND	63-77	11-11	2-L	Pippen-14	Kukoc/Pippen-7	Williams-18	22,301*
23	Dec. 21	L	@Indiana	99-107	11-12	3-L	Armstrong-27	Kukoc/Wennington-9	Smits-25	16,572
24	Dec. 23	W	INDIANA	116-92	12-12	1-W	Kukoc-27	Pippen-11	McKey-17	22,524*
25	Dec. 25	W	NEW YORK	107-104 (OT)	13-12	2-W	Pippen-36	Pippen-16	Ewing-30	22,854*
26 27	Dec. 27 Dec. 28	L W	L.A. CLIPPERS	92-95 105-97	13-13 14-13	1-L 1-W	Kukoc-21 Kukoc-27	Perdue-15	Richardson-21 Edwards-19	22,231* 14.890
28	Dec. 30	W	@Boston <i>MIAMI</i>	ານວ-ສ <i>າ</i> 133-88	14-13 15-13	2-W		Pippen-11 Pippen-7	Reeves-19	14,890 22,284 *
20 29	Jan. 4	W	DENVER	133-00 86-80	15-13 16-13	2-W 3-W	Armstrong-26 Pippen-21	Perdue-11	neeves-19 Mutombo-18	22,204*
30	Jan. 4 Jan. 6	ï	SEATTLE	101-108	16-14	3-W	Kukoc-32	Kukoc-6	Kemp/Schrempf-23	22,248*
31	Jan. 7	Ĺ	@Cleveland	78-92	16-15	2-1	Armstrong-17	Blount/Kukoc-5	Brandon-24	20.562
32	Jan. 10	W	ORLANDO	109-77	17-15	1-W	Pippen-26	Pippen-10	O'Neal-17	22,529*
33	Jan. 11	W	@Philadelphia	115-77	18-15	2-W	Pippen-21	Blount-9	Wright-21	13,245
34	Jan. 13	Ĺ	SACRAMENTO	79-89	18-16	1-L	Kukoc-19	Blount-8	Polynice-25	22,243*
35	Jan. 14	L	@Charlotte	85-96	18-17	2-L	Pippen-19	Pippen-11	Johnson-22	23,698
36	Jan. 16	L	@Washington	101-109	18-18	3-L	Armstrong-26	Kukoc/Pippen-10	Cheaney-23	18,756
37	Jan. 18	L	MILWAUKEE	93-97	18-19	4-L	Kerr-19	Longley-10	Robinson-24	22,191*
38	Jan. 20	W	MINNESOTA	93-86	19-19	1-W	Armstrong-22	Perdue-12	Shackleford-18	22,283*
39	Jan. 22	W	HOUSTON	100-81	20-19	2-W	Armstrong-20	Perdue-11	Horry-19	22,647*
40	Jan. 24	L	SAN ANTONIO	102-104 (OT)	20-20	1-L	Kukoc-28	Kukoc-8	Robinson-30	22,414*
41	Jan. 26	L	@Orlando	99-102	20-21	2-L	Blount-16	Kukoc-6	O'Neal-37	16,010
42	Jan. 29	W	GOLDEN STATE	116-94	21-21	1-W	Pippen-27	Pippen-11	Hardaway-18	22,398*
43 44	Jan. 31 Feh. 2	W	@L.A. Lakers	119-115	22-21 22-22	2-W	Pippen-34	Pippen-13	Van Exel-27	17,505
44	Feb. 3	l l	@Sacramento @Phoenix	68-88 100-110	22-22	1-L 2-L	Pippen-22 Pippen-28	Pippen-11	Williams-20	17,317 19,023
45 46	Feb. 5	W	@Golden State	97-93	23-23	2-L 1-W	Pippen-35	Pippen-11 Pippen-11	Manning-30 Hardaway-28	15.025
47	Feb. 8	Ľ	@Portland	103-116	23-24	1-L	Pippen-26	Pippen-10	C. Robinson-28	12.888
48	Feh. 9	Ĺ	a Seattle	118-126 (OT)	23-25	2-1	Harper-26	Perdue-13	Kemp-30	16.709
49	Feb. 15	W	WASHINGTON	107-92	24-25	1-W	Pippen-24	Kukoc-12	Howard/Webber-22	22,368*
50	Feb. 17	W	DETROIT	117-102	25-25	2-W	Kukoc-33	Kukoc/Perdue-11	Houston-33	22,214*
51	Feb. 18	Ĭ.	@Milwaukee	111-118	25-26	1-L	Kukoc-27	Longley/Perdue-5	Baker-27	18.633
52	Feb. 20	L	@Charlotte	104-115	25-27	2-L	Pippen-28	Pippen-8	Burl/Hwkn/Johsn-23	23,698
53	Feb. 21	W	@Atlanta	105-88	26-27	1-W	Kukoc-21	Perdue-11	Blaylock-22	11,908
54	Feb. 24	L	aMiami	83-91	26-28	1-L	Pippen-22	Pippen-7	Rice-24	15,200
55	Feb. 26	L	@Orlando	103-105	26-29	2-L	Kukoc-22	Pippen-14	Hardaway-39	16,010
56	Feb. 27	W	NEW JERSEY	108-86	27-29	1-W	Pippen-31	Longley/Pippen-9	Coleman-17	22,192*
57	Mar.1	W	MIAMI	111-85	28-29	2-W	Pippen-27	Pippen-10	Owens-20	22,202*
58	Mar. 2	L	@New York	89-93	28-30	1-L	Pippen-28	Pippen-14	Mason-26	19,763
59	Mar. 4	W	@Philadelphia	106-94	29-30	1-W	Kukoc-21	Perdue-12	Barros-26	16,105
60	Mar. 6 Mar. 10	W	PORTLAND CLEVELAND	103-83	30-30	2-W	Armstrong-27	Kukoc-7	Thorpe-21	22,114*
61 62		W L	L.A. LAKERS	99-76 105-108	31-30 31-31	3-W	Kukoc-19	Longley/Perdue-8	Hill-13 Peeler-22	22,362* 22,404*
62	Mar. 11 Mar. 14	W	aWashington	10 5-108 106-93	31-31 32-31	1-L 1-W	Pippen-40	<i>Perdue-9</i> Pippen-10	Muresan-21	18.756
64	Mar. 15	W	ATLANTA	99-86	33-31	2-W	Pippen-30 Pippen-20	Кикос-13	Norman-21	22,334*
65	Mar. 17	W	MILWAUKEE	87-86	34-31	3-W	Pippen-27	Perdue-12	Dav/Nwmn/Robsn-16	22,307*
66	Mar. 19	ľ	aIndiana	96-103 (OT)	34-32	1-L	Pippen-31	Blount-8	Miller-28	16.694
67	Mar. 22	W	@Boston	124-107	35-32	1-W	Jordan-27	Pippen-8	Douglas-23	14.890
68	Mar. 24	ï	ORLANDO	99-106	35-33	1-L	Armstrong-23	Longley-8	O'Neal-24	24,247*
69	Mar. 25	W	@Atlanta	99-98	36-33	1-W	Jordan-32	Pippen-10	Blaylock-20	16,378
70	Mar. 28	W	@New York	113-111	37-33	2-W	Jordan-55	Kukoc/Pippen-9	Ewing-36	19,763
71	Mar. 30	W	BOSTON	100-82	38-33	3-W	Jordan-23	Jordan-11	Strong-17	23,691*
72	Apr. 1	W	PHILADELPHIA	91-84	39-33	4-W	Pippen-18	Perdue/Pippen-10	Weatherspoon-27	23,465*
73	Apr. 5	W	@New Jersey	108-101	40-33	5-W	Jordan-37	Jordan-11	Gilliam-27	20,049
74	Apr. 7	W	CLEVELAND	97-88	41-33	6-W	Jordan-28	Jrdn/Lngly/Pipn-8	Phills-22	23,664*
75	Apr. 9	L	@Cleveland	78-79	41-34	1-L	Jordan-21	Jordan-9	Price-20	20,562
76	Apr. 11	W	INDIANA	96-89	42-34	1-W	Jordan-25	Jordan/Perdue-11	Smits-26	23,504*
77	Apr. 12	W	@Detroit	124-113	43-34	2-W	Jordan-29	Longley-11	Houston-31	21,454
78	Apr. 16	W	NEW YORK	111-90	44-34	3-W	Pippen-29	Perdue-10	Smith-22	23,889*
79	Apr. 17	W	@Miami	98-93	45-34	4-W	Jordan-31	Kukoc-7	Reeves-27	15,200
80	Apr. 20	W	DETROIT	120-105	46-34	5-W	Pippen-20 Kukas/Jordan 10	Jordan-8	Mills-26	23,612*
81 82	Apr. 22 Apr. 23	W L	CHARLOTTE @Milwaukee	116-100 100-104	47-34 47-35	<i>6-W</i> 1-L	Kukoc/Jordan-19 Jordan-33	Longley/Pippen-7 Jordan/Longley-11	Johnson-29 Robinson-36	23,544* 18,633
UL	нрі. СО	L	@miimuUNCC	100 104	47 00	1 L	Jordan do	soruunir congl6 y-11	HUUHAUH TUU	וט,טטט



LEFT TO RIGHT: (front row): Scottie Pippen, Steve Kerr, Pete Myers, Corie Blount, Dickey Simpkins, Ron Harper, Jud Buechler, B.J. Armstrong. (middle row): VP/Basketball Operations Jerry Krause, Strength & Conditioning Asst. Erik Helland, Toni Kukoc, Will Perdue, Luc Longley, Bill Wennington, Larry Krystkowiak, Strength & Conditioning Consultant Al Vermeil. Equipment Mgr. John Ligmanowski. (back row): Scout Clarence Gaines, Jr., Trainer Chip Schaefer, Asst. Coach Jimmy Rodgers, Asst. Coach Jim Cleamons, Head Coach Phil Jackson, Asst. Coach Tex Winter, Scout Jim Stack, European Scout Ivica Dukan, Inset: Michael Inrdan.

DRAFT: First round. Dickey Simpkins (Providence): second round. Kris Bruton (Benedict).


RECORD: 47-35 (THIRD PLACE)

REGULAR SEASON: Opened the United Center, playing the first-ever regular season game on 11/04/94 versus the Charlotte Hornets ... clinched 11th straight playoff berth (04/09/95) ... set a home season attendance record with nearly one million (926,278) fans attending ... Head Coach Phil Jackson reached his 300th career coaching victory (11/19/94 at Dallas) ... Scottie Pippen scored his 10.000th NBA career point (01/13/95 vs. Sacramento) ... Michael Jordan returned to the NBA and the Chicago Bulls (03/18/95) and played his first game back (03/19/95) at Indiana.

PLAYOFFS: Defeated Charlotte 3-1 in the first round ... eliminated 2-4 in the Fastern Conference Semifinals by Orlando.

HONORS: Scottie Pippen selected as a starter to the NBA All-Star Team ... Steve Kerr participated in the AT&T Long Distance Shootout on NBA All-Star Weekend ... Scottie Pippen named to the All-NBA First Team and was the leading vote-getter of the All-Defensive Team ... Bulls' home sellout streak reached 386 games (includes regular season and playoffs - 324 and 62, respectively).

GAME	DATE	W-L	OPPONENT	SCORE BULLS-OPP.	TOTAL RECORD	SK	BULLS HI. SCORER	BULLS HI. Rebounder	OPPONENT HI. SCORER	GAME Atten.
1	Nov. 3	W	CHARLOTTE	105-91	1-0	1-W	Jordan-42	Rodman-11	Johnson-19	23,862*
2	Nov. 4	W	BOSTON	107-85	2-0	2-W	Pippen-21	Longley/Rodman-8	Radja-14	23,608*
3	Nov. 7	W	TORONTO	117-108	3-0	3-W	Jordan-38	Rodman-13	Anderson-23	23,102*
4	Nov. 9	W	@ Cleveland	106-88	4-0	4-W	Jordan-29	Pippen-13	Phills-26	20,562
5	Nov. 11	W	PORTLAND	110-106	5-0	5-W	Jordan-36	Pippen-9	C. Robinson-39	23,384*
6	Nov. 14	L	@Orlando	88-94	5-1	1-L	Jordan-23	Pippen-10	Hardaway-36	17,248
7	Nov. 15	W	CLEVELAND	113-94	6-1	1-W	Pippen-27	Caffey-8	Brandon-22	23,257*
8	Nov. 17	W	NEW JERSEY	109-94	7-1	2-W	Kukoc-19	Longley-8	Fleming/Williams-14	23,312*
9	Nov. 21	W	@Dallas	108-102 (OT)	8-1	3-W	Jordan-36	Pippen-12	Kidd-25	17,502
10	Nov. 22	W	@San Antonio	103-94 90-85	9-1 10-1	4-W 5-W	Jordan-38	Longley-11	Robinson-26	35,888
11 12	Nov. 24 Nov. 26		@Utah @Coottlo		10-1 10-2	o-w 1-L	Jordan-34 Jordan-22	Longley-10	Stockton-23	19,911 17,072
13	Nov. 27	L W	@Seattle @Portland	92-97 107-104	11-2	1-L 1-W	Jordan-33	Pippen-12 Pippen/Wennington-5	Payton-26 Sabonis-23	21.401
14	Nov. 30	W	a Vancouver	94-88	12-2	2-W	Jordan-29	Longley-10	Anthony-27	19.193
15	Dec. 2	W	@LA. Clippers	104-98	13-2	3-W	Jordan-37	Pippen-13	Williams-24	18,321
16	Dec. 6	w	NEW YORK	101-94	14-2	4-W	Jordan/Pippen-22	Rodman-20	Starks-25	23,828*
17	Dec. 8	W	SAN ANTONIO	106-87	15-2	5-W	Jordan-28	Rodman-21	Robinson-30	23,802*
18	Dec. 9	W	aMilwaukee	118-106	16-2	5-W	Jordan-45	Rodman-21	Robinson-39	18.633
19	Dec. 13	W	ORLANDO	112-103	17-2	6-W	Jordan-36	Rodman-19	Hardaway-26	23,895*
20	Dec. 14	W	@Atlanta	127-108	18-2	7-W	Pippen-30	Rodman-10	Augmon/Smith-17	16,378
21	Dec. 16	W	L.A. LAKERS	108-88	19-2	8-W	Pippen-33	Rodman-15	Ceballos-27	23,824*
22	Dec. 18	W	@Boston	123-114	20-2	9-W	Jordan/Pippen-37	Rodman-17	Radja-23	18,624
23	Dec. 19	W	DALLAS	114-101	21-2	10-W	Jordan-32	Rodman-13	Dumas-24	23,208*
24	Dec. 22	W	TORONTO	113-104	22-2	11-W	Jordan-27	Jordan-10	Tabak-24	22,987*
25	Dec. 23	W	UTAH	100-86	23-2	12-W	Jordan-30	Rodman-12	Malone-22	23,906*
26	Dec. 26	L	@Indiana	97-103	23-3	1-L	Jordan-30	Rodman-11	Smits-26	16,728
27	Dec. 29	W	INDIANA	120-93	24-3	1-W	Jordan-29	Rodman-16	Johnson-24	23,739*
28	Dec. 30	W	ATLANTA	95-93	25-3	2-W 3-W	Jordan-33	Rodman-21	Smith-20	23,587*
29 30	Jan. 3 Ian. 4	W	HOUSTON aCharlotte	100-86 117-93	26-3 27-3	3-W 4-W	Jordan-38 Jordan-27	Rodman-15 Rodman-11	<i>Olajuwon-23</i> Rice-26	23,854* 24,042
31	Jan. 4 Jan. 6	W	MILWAUKEE	117-83	28-3	4-W	Jordan-32	Rodman-16	Robinson-23	23,801*
32	Jan. 10	W	SEATTLE	113-87	29-3 29-3	6-W	Jordan-35	Jordan-14	Kemp-17	23,877*
33	Jan. 13	W	@Philadelnhia	120-93	30-3	7-W	Jordan-48	Rodman-16	Wright-22	18.168
34	Jan. 15	W	@Washington	116-109	31-3	8-W	Jordan-46	Rodman-15	B. Price-30	18.756
35	Jan. 16	W	PHILADELPHIA	116-104	32-3	9-W	Jordan-32	Rodman-21	Stackhouse-24	23,587*
36	Jan. 18	W	@Toronto	92-89	33-3	10-W	Jordan-38	Rodman-13	Stoudamire-26	36,118
37	Jan. 21	W	@Detroit	111-96	34-3	11-W	Jordan-36	Rodman-9	Hill-24	21,454
38	Jan. 23	W	@New York	99-79	35-3	12-W	Jordan-33	Rodman-13	Starks-15	19,763
39	Jan. 24	W	VANCOUVER	104-84	36-3	13-W	Pippen-30	Rodman-16	Reeves-23	23,652*
40	Jan. 26	W	MIAMI	102-80	37-3	14-W	Jordan-25	Rodman-16	Thomas-13	23,814*
41	Jan. 28	W	PHOENIX	93-82	38-3	15-W	Jordan-31	Rodman-20	Barkley-20	23,927*
42	Jan. 30	W	@Houston	98-87	39-3	16-W	Pippen-28	Pippen-12	Olajuwon-31	16,285
43	Feb.1	W	@Sacramento	105-85	40-3	17-W	Jordan-27	Rodman-21	Richmond-30	17,317
44	Feb. 2	W	@L.A. Lakers	99-84	41-3	18-W	Pippen-30	Rodman-23	Ceballos-23	17,505
45	Feb. 4	L	@Denver	99-105	41-4	1-L	Jordan-39	Rodman-12	Abdul-Rauf-32	17,171
46 47	Feb. 6 Feb. 7	L W	@Phoenix	96-106 99-95	41-5 42-5	2-L 1-W	Jordan-28 Jordan-40	Rodman-14 Rodman-18	Barkley-35 Smith-23	19,023 15,025
41 48	Feb. 13	W	@Golden State WASHINGTON	ชช-ชอ 111-98	42-0 43-5	2-W	Jordan-32	Rodman-16	6111111-23 Howard-28	10,UZ0 23,494*
4 0 49	Feb. 15	W	aDetroit	112-109 (OT)	43-3 44-5	2-W 3-W	Jordan-32 Jordan-32	Rodman-19	Houston-27	21,454
50	Feb. 16	w	aMinnesota	103-100	45-5	4-W	Jordan-35	Rodman-19	Rider-29	20.214
51	Feb. 18	w	@Indiana	110-102	46-5	5-W	Jordan-44	Rodman-23	Miller-24	16,770
52	Feb. 20	W	CLEVELAND	102-76	47-5	6-W	Harper-22	Rodman-15	Brandon-21	23,604*
53	Feb. 22	W	@Atlanta	96-91	48-5	7-W	Jordan-34	Rodman-20	Blaylock-26	16,378
54	Feb. 23	L	@Miami	104-113	48-6	1-L	Jordan-31	Rodman-11	Chapman-39	15,200
55	Feb. 25	W	ORLANDO	111-91	49-6	1-W	Kukoc-24	Rodman-17	O'Neal-33	24,102*
56	Feb. 27	W	MINNESOTA	120-99	50-6	2-W	Jordan-35	Rodman-24	Garnett/Rider-20	23,716*
57	Mar. 1	W	GOLDEN STATE	110-87	51-6	3-W	Pippen-25	Rodman-17	Sprewell-26	23,596*
58	Mar. 2	W	BOSTON	107-75	52-6	4-W	Jordan-21	Rodman-15	Barros-12	23,721*
59	Mar. 5	W	MILWAUKEE	115-106	53-6	5-W	Jordan-33	Rodman-9	Robinson-22	23,547*
60	Mar. 7	W	DETROIT aNew York	102-81	54-6	6-W	Jordan-53 Iordan-32	Rodman-13	Houston-21	23,369*
61 62	Mar. 10 <i>Mar. 13</i>	L W	WASHINGTON	72-104 103-86	54-7 55-7	1-L <i>1-W</i>	Juluan-32 Jordan-37	Rodman-10 Rodman-14	Ewing-26 <i>Howard/Muresan-17</i>	19,763 23,652*
63	mar. 15 Mar. 15	W	DENVER	103-00	56-7	1-W 2-W	Jordan-33	Rodman-15	McDyess-22	23,692*
64	Mar. 16	W	aNew Jersey	97-93	50-7 57-7	2-W 3-W	Jordan-37	Jordan-16	Gilliam-21	20.049
65	Mar. 18	W	@Philadelnhia	98-94	58-7	4-W	Jordan-38	Jordan-11	Stackhouse-31	18.168
66	Mar. 19	w	SACRAMENTO	89-67	59-7	5-W	Jordan-20	Jordan-9	Richmond-23	23,312*
67	Mar. 21	W	NEW YORK	107-86	60-7	6-W	Jordan-36	Jordan-11	Ewing-20	23,802*
68	Mar. 24	ï	aToronto	108-109	60-8	1-L	Jordan-36	Jrdn/Kukc/Pipn-9	Stoudamire-30	36.131
69	Mar. 28	W	ATLANTA	111-80	61-8	1-W	Kukoc-24	Pippen-11	Smith-18	23,642*
70	Mar. 30	W	L.A. CLIPPERS	106-85	62-8	2-W	Pippen-22	Jordan/Kukoc-9	Vaught-14	23,764*
71	Apr. 2	W	@Miami	110-92	63-8	3-W	Jordan/Pippen-32	Rodman-13	Mourning-24	15,200
72	Apr. 4	W	MIAMI	100-92	64-8	4-W	Jordan-40	Rodman-12	Hardaway/Williams-20	23,702*
73	Apr. 5	W	@Charlotte	126-92	65-8	5-W	Pippen-28	Rodman-17	Hancock/Johnson-14	24,042
74	Apr. 7	W	@Orlando	90-86	66-8	6-W	Jordan-27	Pippen/Rodman-13	Hardaway-25	17,248
75	Apr. 8	L	CHARLOTTE	97-98	66-9	1-L	Jordan-40	Rodman-17	Anderson-20	23,590*
76	Apr. 11	W	@New Jersey	113-100	67-9	1-W	Jordan-17	Rodman-12	Childs-23	20,049
77	Apr. 12	W	PHILADELPHIA	112-82	68-9	2-W	Jordan-23	Rodman-16	Maxwell-18	23,633*
78 70	Apr. 14	W	@Cleveland	98-72	69-9	3-W	Jordan-32 Jordan 32	Jordan-12 Dodmon 10	Brandon-21	20,562
79 80	Apr. 16	W	@Milwaukee DETROIT	86-80 110-79	70-9 71-9	4-W 5-W	Jordan-22 Jordan-30	Rodman-19 Rodman-18	Baker-28 Hunter-19	18,633 23,614*
8U 81	Apr. 18 Apr. 20	Ľ	INDIANA	99-100	71-9 71-10	э-w 1-L	Jordan-30 Jordan-24	Rodman-15	Smits-17	23,784*
82	Apr. 21	W	@Washington	103-93	72-10 72-10	1-L 1-W	Jordan-26	Rodman-11	Howard-27	18,756
OL.				.00 00			* home collect			. 3,1 00



LEFT TO RIGHT: (front row): Toni Kukoc, Luc Longley, Dennis Rodman, Michael Jordan, Scottie Pippen, Ron Harper, Steve Kerr. (middle row): Equipment Mgr. John Ligmanowski, Jud Buechler, Jason Caffey, James Edwards, Bill Wennington, Dickey Simpkins, Jack Haley, Randy Brown, Trainer Chip Schaefer. (back row): VP/Basketball Operations Jerry Krause, Scout Clarence Gaines, Jr., Asst. Coach John Paxson, Asst. Coach Jimmy Rodgers, Asst. Coach Jim Cleamons, Head Coach Phil Jackson, Asst. Coach Tex Winter, Scout Jim Stack, Strength & Cond. Consultant Al Vermeil, Strength & Cond. Assistant Erik Helland, not pictured: John Salley, European Scout Ivica Dukan.

DRAFT: First Round, Jason Caffey (Alabama); second round, Dragan Tarlac (Greece).

RECORD: 72-10 (FIRST PLACE)

REGULAR SEASON: Finished season with the then-best record in NBA history at 72-10 ... became first team in NBA history to win 70 games with the 86-80 win at Milwaukee on 04/16/96 ... set club record for most consecutive home victories at the start of the season with four ... set NBA record for most consecutive home games won in the regular season with 44 ... finished the season with club road record of 33-8 ... set club record for most consecutive regular season road wins with nine ... set club record for consecutive regular-season win streak with 18 ... set new NBA record for the best record for a team, reaching 50 wins with the fewest losses (50-6) ... Michael Jordan (44) and Scottie Pippen (40) became the first Bulls (and ninth pair in NBA history) to score 40 or more points in a agmen on 02/18/96 at Indiana ... Phil Jackson became the 26th coach in NBA history to reach 400 career coaching victories with a 98-94 win over the 76ers on 03/18/96 at Philadelphia ... Jordan scored his 23,000th career point (03/18/96) at Philadelphia ... Jordan passed Jerry Sloan as the Bulls' all-time career leader in games played (697) on 11/27/95 at Portland ... Jordan became the fourth player in NBA history to record 2,000 career steals (04/04/96 vs. Miami).

PLAYOFFS: Won franchise's fourth NBA title, defeating Seattle (4-2) in the NBA Finals ... swept Miami in the first round 3-0 ... defeated New York 4-1 in Eastern Conference Semifinals ... swept Orlando in the Eastern Conference Finals 4-0.

HONORS: Michael Jordan captured his eighth scoring title with a 30.4 average ... Jordan named 1996 NBA MVP, All-Star MVP and Finals MVP ... Dennis Rodman captured fifth consecutive rebounding title with a 14.9 average ... Scottie Pippen named a starter to the 1996 NBA All-Star Game ... Jordan and Pippen selected to 1995-96 All-NBA First Team ... Jordan, Pippen and Rodman selected to 1995-96 NBA All-Defensive Team ... Steve Kerr participated in the AT&T Shootout during NBA All-Star Weekend ... Toni Kukoc named winner of the NBA Sixth Man Award ... Phil Jackson named NBA Coach of the Year ... Jerry Krause named NBA Executive of the Year ... Bulls' home sellout streak reached 437 games (includes regular season and playoffs - 365 and 72 respectively).

GAME		W-L	OPPONENT	SCORE BULLS-OPP.	TOTAL RECORD	SK	BULLS HI. SCORER	BULLS HI. REBOUNDER	OPPONENT HI. SCORER	GAME ATTEN.
1 2	Nov. 1 <i>Nov. 2</i>	W	@Boston PHILADELPHIA	107-98 115-86	1-0 2-0	1-W 2-W	Jordan-30 Jordan-27	Rodman-13 Rodman-12	Barros-24 MacLean-16	18,624 24,040 *
3	NOV. 2 NOV. 5	W	VANCOUVER	96-73	2-0 3-0	2-W 3-W	Joruan-27 Jordan-22	Rodman-19	MacLean-16 Anthony-13	23,726 *
4	Nov. 6	W	aMiami	106-100	4-0	4-W	Jordan-50	Rodman-22	Mourning-33	15.200
5	Nov. 8	W	@Detroit	98-80	5-0	5-W	Kukc/Lngly/Pipn-16	Rodman-20	Dumars-22	21,454
6	Nov. 9	W	BOSTON	104-92	6-0	6-W	Jordan-27	Pippen-12	Day-20	23,813 *
7	Nov. 11	W	PHOENIX	97-79	7-0	7-W	Jordan-26	Rodman-22	Finley-17	23,807 *
8	Nov. 13	W	MIAMI	103-71	8-0	8-W	Jordan-28	Rodman-19	Mourning-20	23,889 *
9	Nov. 15	W	@Charlotte	110-87	9-0	9-W	Jordan-38	Rodman-17	Rice-21	24,042
10 11	<i>Nov. 16</i> Nov. 20	W	ATLANTA @Phoenix	97-69 113-99	10-0 11-0	10-W 11-W	Jordan-25	Rodman-15 Rodman-16	Laettner-17	23,939 * 19.023
12	Nov. 21	W	a Denver	110-92	12-0	11-W 12-W	Jordan/Pippen-37 Jordan-31	Jrdn/Rdmn/Kukc-7	Finley-17 Stith-20	17,171
13	Nov. 23	ı"	aUtah	100-105	12-0	12-W	Jordan-44	Rodman-10	Malone-36	19.911
14	Nov. 25	W	@L.A. Clippers	88-84	13-1	1-W	Jordan-40	Rodman-14	Roberts-15	16,144
15	Nov. 29	W	@Dallas	116-97	14-1	2-W	Jordan-36	Rodman-19	Gatling-35	18.042
16	Nov. 30	W	@San Antonio	97-88	15-1	3-W	Jordan-35	Rodman-14	D. Wilkins-25	37,058
17	Dec. 3	W	@Milwaukee	107-104	16-1	4-W	Jordan-40	Rodman-12	G. Robinson-21	18,633
18	Dec. 5	W	L.A. CLIPPERS	114-96	17-1	5-W	Pippen-25	Rodman-14	Richardson-20	23,687 *
19	Dec. 7	L	MIAMI	80-83	17-2	1-L	Jordan-37	Rodman-18	Mourning-20	23,861 *
20 21	Dec. 8 Dec. 11	L W	@Toronto <i>Minnesota</i>	89-97 103-86	17-3 18-3	2-L 1-W	Pippen-28	Rodman-11	Stoudamire-31	33,385
22	Dec. 11 Dec. 13	W	aNew Jersey	113-86 113-92	18-3 19-3	2-W	Jordan-27 Jordan-32	Pippen-9 Wennington-8	Gugliotta/West-19 Pack-25	23,505 * 20,049
23	Dec. 14	W	CHARLOTTE	87-82	20-3	3-W	Jordan-29	Rodman-23	Rice-25	23,771 *
24	Dec. 17	w	L.A. LAKERS	129-123 (OT)	21-3	4-W	Pippen-35	Rodman-18	Van Exel-36	23,919 *
25	Dec. 19	W	@Charlotte	93-72	22-3	5-W	Jordan-35	Rodman-14	Rice-23	24,042
26	Dec. 21	W	@Philadelphia	111-105	23-3	6-W	Jordan-31	Rodman-18	Iverson-32	20,918
27	Dec. 23	W	NEW JERSEY	113-81	24-3	7-W	Jordan-24	Rodman-17	Kittles/Gill-19	23,601 *
28	Dec. 25	W	DETROIT	95-83	25-3	8-W	Pippen-27	Rodman-22	G. Hill-27	23,744 *
29	Dec. 26	L	@Atlanta	103-108	25-4	1-L	Jordan-34	Rodman/Parish-10	Laettner-37	16,378
30 31	Dec. 28 Dec. 30	W	CLEVELAND Indiana	102-97 81-79	26-4 27-4	1-W 2-W	Jordan-45 Jordan-28	Rodman-16 Rodman-21	Phills-17 R. Miller/E. Johnson-13	23,792 * 23,692 *
32	Jan. 3	W	ORLANDO	61-79 110-89	27-4 28-4	2-W 3-W	Jordan-22	Rodman-22	seikalv-20	23,904 *
33	Jan. 6	w	UTAH	102-89	29-4	4-W	Pippen-24	Rodman-16	Malone-27	23,882 *
34	Jan. 10	W	@Milwaukee	116-101	30-4	5-W	Jordan-33	Rodman-26	G. Robinson-35	18.717
35	Jan. 11	W	HOUSTON	110-86	31-4	6-W	Jordan-32	Rodman-18	Olajuwon-29	24,196 *
36	Jan. 14	W	WASHINGTON	108-107	32-4	7-W	Jordan-39	Rodman-18	Webber-33	23,891 *
37	Jan. 15	W	@Minnesota	112-102	33-4	8-W	Pippen-29	Rodman-15	Garnett/Marbury-21	20,113
38	Jan. 17	W	MILWAUKEE	100-73	34-4	9-W	Kukoc/Jordan-24	Longley-8	V. Baker-36	23,898 *
39	Jan. 19	L.	@Houston NEW YORK	86-102	34-5	1-L	Jordan-26 Jordan-51	Jordan-14	Olajuwon-32	16,285 23.902 *
40 41	Jan. 21 Jan. 23	W	a Cleveland	88-87 87-71	35-5 36-5	1-W 2-W	J ordan-51 Jordan-32	Pippen-10 Pippen-12	Ewing-19 Brandon-21	23,902 * 20.562
42	Jan. 25	W	TORONTO	110-98	37-5	2-W	Jordan-24	Caffey-6	Stoudamire-26	23,913 *
43	Jan. 28	W	@Vancouver	111-96	38-5	4-W	Jordan-28	Pippen-10	Ahdur-Rahim-24	19.193
44	Jan. 30	W	@Sacramento	111-93	39-5	5-W	Jordan-32	Longley-11	Richmond-28	17.317
45	Jan. 31	W	@Golden State	115-92	40-5	6-W	Pippen-32	Pippen-10	Sprewell-18	18,748
46	Feb. 2	W	@Seattle	91-84	41-5	7-W	Jordan-45	Jordan-7	Payton-24	17,072
47	Feb. 4	W	@Portland	88-84	42-5	8-W	Jordan-36	Pippen-8	Rider-19	21,538
48	Feb. 5	L	@L.A. Lakers	90-106	42-6	1-L	Jordan-27	Kukoc-6	Campbell-34	17,505
49	Feb. 11	W	CHARLOTTE	103-100	43-6	1-W 2-W	Jordan-43	Rodman-14	Rice-32	23,884 *
50 51	Feb. 14 Feb. 16	W	@Atlanta ORLANDO	89-88 110-89	44-6 45-6	2-W	Jordan-30 Pippen-22	Rodman-12 Rodman-13	Laettner/S. Smith-21 Hardaway-20	16,378 23,919 *
52	reu. 10 Feb. 18	W	DENVER	134-123	45-6 46-6	3-W 4-W	Pippen-47	Rodman-13	D. Ellis-27	23,874 *
53	Feb. 21	W	@Washington	103-99	47-6	5-W	Jordan-36	Rodman-12	Howard-25	18.756
54	Feb. 22	W	GOLDEN STATE	120-87	48-6	6-W	Jordan-34	Rodman-12	J. Smith-19	23,917 *
55	Feb. 24	W	PORTLAND	116-89	49-6	7-W	Jordan-37	Rodman-15	Trent-14	23,841 *
56	Feb. 27	L	@Cleveland	70-73	49-7	1-L	Jordan-23	Rodman-16	Brandon-23	20,562
57	Feb. 28	W	SACRAMENTO	126-108	50-7	1-W	Jordan-35	Rodman-11	Abdul-Rauf-26	23,836 *
58	Mar. 3	W	MILWAUKEE	108-90	51-7	2-W	Jordan-31	Rodman-11	G. Robinson-23	23,894 *
59	Mar. 5 Mar. 7	W	SAN ANTONIO Indiana	111-69 104-96	52-7 53-7	3-W 4-W	Pippen-19	Caffey/Longley-10 Rodman-18	M. Williams-19 R. Miller-27	23,841 *
60 61	<i>mar. 7</i> Mar. 9	W L	aNew York	93-97	53-7 53-8	4-W 1-L	Jordan-38 Jordan-36	Kodman-18 Rodman-19	K. Miller-27 Ewing-32	23,902 * 19,763
62	Mar. 11	W	aBoston	117-106	54-8	1-W	Jordan-32	Rodman-16	E. Williams-27	18.624
63	Mar. 12	W	@Philadelphia	108-104	55-8	2-W	Pinnen-31	Rodman-17	Iverson-37	21.061
64	Mar. 14	ï	@New Jersey	98-99	55-9	1-1	Jordan-36	Rodman-17	Cassell-28	20.049
65	Mar. 15	W	ATLANTA	99-79	56-9	1-W	Pippen-17	Rodman-14	Laettner-22	23,984 *
66	Mar. 18	W	SEATTLE	89-87 (OT)	57-9	2-W	Jordan-32	Jordan-18	Hawkins-23	23,989 *
67	Mar. 21	W	@Indiana	117-98	58-9	3-W	Jordan-36	Rodman-19	Smits-20	16,759
68	Mar. 22	W	DETROIT	103-88	59-9	4-W	Pippen-26	Rodman-18	G. Hill-16	23,896 *
69	Mar. 25	W	DALLAS	94-92	60-9	5-W	Kerr/Jordan-20	Rodman-21	Finley-28	23,854 *
70	Mar. 27	W	@Toronto	96-83	61-9	6-W	Longley/Pippen-16	Jordan-10	Stoudamire-18	34,104
71 72	Mar. 29	W	NEW JERSEY	111-101 111-106	62-9 62-0	7-W	Pippen-31	Pippen-8	J. Jackson-33 Wesley-31	23,916 *
72 73	Apr. 1 Apr. 3	L	BOSTON (a) Washington	111-106 102-110	63-9 63-10	8-W 1-L	Jordan-21 Jordan-34	Caffey-9 Caffey/Kukoc-8	<i>wesiey-31</i> Strickland-26	23,906 * 18,756
74	Арг. 4	W	CLEVELAND	102-110 84-71	64-10	1-W	Jordan-22	Pippen-7	Brandon/T. Hill-18	23,955 *
75	Apr. 6	W	@Orlando	110-94	65-10	2-W	Jordan-37	Caffev/Jordan-8	Hardaway/Seikaly-23	17,248
76	Apr. 7	W	PHILADELPHIA	128-102	66-10	3-W	Jordan-30	Longley-11	Iverson-44	23,616 *
77	Apr. 9	W	alndiana	86-80	67-10	4-W	Jordan-23	Caffey-16	A. Davis-15	16,760
78	Apr. 10	W	aNew York	105-103	68-10	5-W	Jordan-34	Caffey/Jordan-8	Ewing-20	19,763
79	Apr. 13	L	@Detroit	91-108	68-11	1-L	Pippen-21	Caffey-10	Mills-29	21,454
80	Apr. 14	W	TORONTO	117-100	69-11	1-W	Jordan-30	Jordan-11	Stoudamire-29	23,896 *
81 82	Apr. 16	L L	@Miami <i>New York</i>	92-102	69-12 69-13	1-L 2-L	Pippen-28	Jordan-8 Caffey/Buechler/Pippen- -	Mashburn-23	15,200 24,161 *
02	Apr. 19	L	HEW IUNK	101-103	03-13	Z-L	Jordan-33	vancy/pudciner/rippen-	ruma.ci	24,101



LEFT TO RIGHT: (front row): Luc Longley. Dennis Rodman, Michael Jordan, Scottie Pinnen, Ron Harner, (middle row): Jud Buechler, Jason Caffey, Toni Kukoc, Bill Wennington, Robert Parish, Dickey Simpkins, Steve Kerr, Randy Brown. (back row): Equipment Manager John Ligmanowski, Assistant Coach Frank Hamblen, Assistant Coach Jimmy Rodgers, Head Coach Phil Jackson, Assistant Coach Tex Winter, Trainer Chip Schaefer. Not pictured: Brian Williams and Assistant Coach Bill Cartwright.

DRAFT: First round, Travis Knight (Connecticut).

RECORD: 69-13 (FIRST PLACE)


REGULAR SEASON: Finished season at 69-13, tying the 1971-72 L.A. Lakers for the second-best regular season record in NBA history ... set club record for most consecutive games won at the start of the season (12-0) ... Bulls reached the 100-win milestone at the United Center on 03/22/97 with a 103-88 victory over Detroit ... surpassed the 1966-68 Philadelphia 76ers and the 1984-86 Boston Celtics for most wins in back-to-back seasons with a record of 131-19 ... Jordan set a club record for most starts (11) in season openers ... Jordan scored his 25,000th career point on 11/30/96 at San Antonio, reaching the plateau faster than any player in NBA history except Wilt Chamberlain ... on 04/06/97 at Orlando, Jordan scored his 26,711th point, passing Oscar Robertson for fifth place on the NBA's all-time scoring list ... Robert Parish played his NBA-record 21st season ... Dennis Rodman grabbed his 10.000th career rebound vs. Washington on 01/14/97 to become the 24th player in league history to reach the milestone ... Jordan, Pippen and Parish named to NBA's 50 all-time greatest players list ... Phil Jackson named as one of the league's all-time 10 greatest coaches ... Pippen (35). Toni Kukoc (31) and Jordan (30) became the first Bulls to score 30-plus points in the same game on 12/17/96 vs. L.A. Lakers.

PLAYOFFS: Won franchise's second consecutive and fifth NBA title in seven years by defeating Utah 4-2 in the NBA Finals ... swent Washington 3-0 in the first round ... defeated Atlanta 4-1 in Eastern Conference Semifinals ... defeated Miami 4-1 in Eastern Conference Finals.

HONORS: Michael Jordan captured his ninth scoring title with a 29.6 average ... Jordan named to NBA All-Star Team for the 11th time and chosen as 1997 NBA Finals MVP ... Dennis Rodman captured sixth consecutive rebounding title with a 16.1 average ... Scottie Pippen named a starter to the 1997 NBA All-Star Game ... Jordan and Pippen selected to 1996-97 All-NBA First Team ... Jordan and Pippen selected to 1996-97 NBA All-Defensive Team ... Jordan became the first player in NBA history to record a triple-double in an NBA All-Star Game (14 points, 11 rebounds and 11 assists) ... Steve Kerr won the AT&T Shootout during NBA All-Star Weekend ... Bulls' home sellout streak reached 489.

GAME	DATE	W-L	OPPONENT	SCORE BULLS-OPP.	TOTAL RECORD	SK	BULLS HI. SCORER	BULLS HI. REBOUNDER	OPPONENT HI. Scorer	GAME Atten.
1	Oct. 31	L	@Boston	85-92	0-1	1-L	Jordan-30	Rodman-9	Walker-31	18,624
2	Nov. 1	W	PHILADELPHIA	94-74	1-1	1-W	Harper-17	Rodman-13	Stackhouse-15	24,196*
3	Nov. 3	W	SAN ANTONIO	87-83 (20T)	2-1	2-W	Jordan-29	Rodman-22	Robinson-21	23,868*
4	Nov. 5	W	ORLANDO	94-81	3-1	3-W	Jordan-29	Jordan-17	Seikaly-34	23,809*
5	Nov. 7	L	@Atlanta	78-80	3-2	1-L	Jordan-27	Jordan/Longley-9	Blaylock-17	45,790
6	Nov. 8	W	NEW JERSEY	99-86	4-2	1-W	Kerr-21	Rodman-12	Cassell-19	23,898*
7	Nov. 11	L	@Cleveland	80-101	4-3	1-L	Jordan-19	Caffey-8	Kemp-21	20,562
8	Nov. 12	L	WASHINGTON	83-90	4-4	2-L	Jordan-28	Rodman-14	Howard-18	23,749*
9	Nov. 14	W	CHARLOTTE	105-92	5-4	1-W	Jordan-28	Rodman-14	Phills/Geiger-14	23,894*
10	Nov. 15	W	CLEVELAND	79-70	6-4	2-W	Jordan-27	Rodman-18	Anderson-12	23,906*
10	Nov. 20	L W	@Phoenix	85-89	6-5	1-L 1-W	Jordan-30	Rodman-14	Manning-23	19,023
12 13	Nov. 21 Nov. 23	W	@L.A.Clippers @Sacramento	111-102 (20T) 103-88	7-5 8-5	1-W 2-W	Jordan-49 Jordan-33	Longley-17 Rodman-14	Murray-24 Richmond-23	16,199 17.317
14	Nov. 25	L	@Seattle	90-91	8-6	2-W 1-L	Kukoc-30	Rodman-17	Payton-22	17,072
15	Nov. 28	Ĺ	alndiana	83-94	8-7	2-L	Jordan-26	Rodman-11	Miller-24	16,736
16	Nov. 29	W	@Washington#	88-83	9-7	1-W	Jordan-29	Rodman-17	Howard-22	18.756
17	Dec. 3	w	@Boston	97-87	10-7	2-W	Inrdan-29	Rodman-17	Walker-19	18.624
18	Dec. 5	w	MILWAUKEE	84-62	11-7	3-W	Kukoc-19	Rodman-14	Gilliam-18	24,041*
19	Dec. 9	W	NEW YORK	100-82	12-7	4-W	Jordan-29	Rdmn/Lngly/Hrp-9	Ewing-22	24,107*
20	Dec. 10	ï	@Orlando	98-106	12-8	1-L	Jordan-25	Rodman-16	Seikalv-26	17.248
21	Dec. 12	Ĺ	@Charlotte	77-79	12-9	2-L	Jordan-28	Rodman-19	Rice-21	24.042
22	Dec. 13	W	TORONTO	97-70	13-9	1-W	Harper-20	Rodman-14	Wallace-14	23,867*
23	Dec. 15	W	PHOENIX	111-104	14-9	2-W	Jordan-31	Rodman-21	McDyess-23	23,888*
24	Dec. 17	W	L.A. LAKERS	104-83	15-9	3-W	Jordan-36	Rodman-14	Bryant-33	24,192*
25	Dec. 20	W	aNew Jersey	100-92	16-9	4-W	Jordan-24	Rodman-24	Van Horn-20	20,049
26	Dec. 23	W	L.A. CLIPPERS	94-89	17-9	5-W	Jordan-27	Rodman-25	Rogers-20	23,904*
27	Dec. 25	W	MIAMI	90-80	18-9	6-W	Jordan-24	Rodman-13	Mashburn-20	24,182*
28	Dec. 27	W	ATLANTA	97-90	19-9	7-W	Jordan-47	Rodman-29	Smith/Recasner-18	24,131*
29	Dec. 29	W	DALLAS	111-105	20-9	8-W	Jordan-41	Rodman-27	Finley-23	23,712*
30	Dec. 30	L	@Minnesota	95-99	20-10	1-L	Jordan-33	Rodman-13	Gugliotta/Marbury-23	20,097
31	Jan. 2	W	MILWAUKEE	114-100	21-10	1-W	Jordan-44	Rodman-21	Robinson-44	23,897*
32 33	Jan. 3 Jan. 6	W	@Detroit BOSTON	105-96	22-10 23-10	2-W 3-W	Jordan-34 Jordan/Kukoc-19	Rodman-18 Rodman-20	Hill-31	22,076
33	J an. 6 Jan. 7	L	aMiami	90-79 72 - 99	23-10 23-11	3-W -L	Jordan-26	Rodman-20 Rodman-17	Mercer-20 Mashburn-18	23,804* 15,200
35	Jan. 9	W	aNew York	90-89	24-11	1-W	Jordan-44	Longley-10	Houston-19	19,763
36	Jan. 10	W	GOLDEN STATE	87-82	24-11 25-11	2-W	Jordan-44 Jordan-32	Rodman-16	Smith-23	23,902*
37	Jan. 13	w	SFATTI F	101-91	26-11	3-W	Jordan-40	Rodman-17	Payton-22	24.112*
38	Jan. 15	ľ	@Philadelphia	96-106	26-12	1-L	Pippen-22	Rodman-20	lverson-31	21.104
39	Jan. 16	W	@Milwaukee	96-86	27-12	1-W	Jordan-27	Rodman-12	Allen-27	18.717
40	Jan. 18	w	HOUSTON	106-100	28-12	2-W	Jordan-45	Rodman/Longley-5	Barklev-35	24,209*
41	Jan. 21	W	CHARLOTTE	110-79	29-12	3-W	Jordan-33	Longley-13	Wesley-18	23,967*
42	Jan. 23	W	@New Jersey	100-98 (OT)	30-12	4-W	Jordan-32	Pippen-7	Williams-23	20,049
43	Jan. 25	L	UTAH	94-101	30-13	1-L	Jordan-32	Rodman-14	Malone-35	24,361*
44	Jan. 27	W	@Vancouver	103-85	31-13	1-W	Pippen-29	Rodman-22	Abdur-Rahim-16	19,193
45	Jan. 29	W	@Portland	100-87	32-13	2-W	Jordan-29	Rodman-20	Rider-29	21,538
46	Jan. 30	W	@Golden State	87-80	33-13	3-W	Pippen-22	Rodman-22	Smith-18	19,804
47	Feb. 1	L	@L.A. Lakers	87-112	33-14	1-L	Jordan-31	Rodman-15	Fox-25	17,505
48	Feb. 2	W	@Denver	111-72	34-14	1-W	Burrell-24	Rodman-16	Newman-19	17,171
49	Feb. 4	L	@Utah	93-101	34-15	1-L	Jordan-40	Longley-11	Malone-30	19,911
50	Feb. 10	W	TORONTO	93-86	35-15	1-W	Kukoc-21	Rodman-17	Stoudamire-19	23,881*
51	Feb. 11	W	@Charlotte	92-90	36-15	2-W	Jordan-29	Rodman-11	Rice-29	24,042
52 53	Feb. 13 Feb. 15	W	ATLANTA DETROIT	112-110 99-90	37-15 38-15	3-W 4-W	Jordan-37 Kukoc-22	Jordan-7 Jordan-12	Smith-26 Hunter-31	24,207* 24,139*
53 54	reu. 13 Feb. 17	W	INDIANA	105-97	30-15 39-15	4-W 5-W	Jordan-27	Rodman-13	Miller-34	24,139*
55	Feb. 19	W	aToronto	123-86	40-15	3-W 6-W	Pippen-22	Rodman-19	Wallace-19	30.172
56	Feb. 21	W	@Washington	94-88	41-15	7-W	Pippen-23	Rodman-17	Cheaney-30	20,674
<i>57</i>	Feb. 23	w	CLEVELAND	97-75	42-15	8-W	Jordan-17	Harper-10	Ilgauskas-15	23,902*
58	Feb. 25	ï	PORTLAND	101-106	42-16	1-L	Jordan-33	Rodman-14	Stoudamire-24	23,821*
59	Feb. 28	W	SACRAMENTO	109-94	43-16	1-W	Pippen-29	Rodman-18	Richmond-34	23,914*
60	Mar. 3	W	DENVER	118-90	44-16	2-W	Jordan-30	Rodman-17	Fortson-26	23,810*
61	Mar. 8	W	aNew York	102-89	45-16	3-W	Jordan-42	Rodman-20	Houston-24	19,763
62	Mar. 10	W	MIAMI	106-91	46-16	4-W	Jordan-37	Rodman-10	Mourning-21	24,102*
63	Mar. 12	L	@Dallas	97-104 (OT)	46-17	1-L	Jordan-26	Rodman-22	Finley-32	18,255
64	Mar. 14	W	@San Antonio	96-86	47-17	1-W	Jordan-30	Rodman-16	Robinson-35	37,492
65	Mar. 16	W	NEW JERSEY	88-72	48-17	2-W	Kukoc-21	Rodman-16	Gatling-14	23,908*
66	Mar. 17	W	alndiana	90-84	49-17	3-W	Jordan-35	Rodman-19	Mullin-18	16,729
67	Mar. 20	W	VANCOUVER	98-92	50-17	4-W	Jordan-24	Kukoc-11	Reeves-30	24,023*
68	Mar. 22	W	@Toronto	102-100	51-17	5-W	Jordan/Pippen-33	Rodman-18	Wallace-26	33,216
69	Mar. 23	W	BOSTON	111-88	52-17	6-W	Pippen-27	Rodman-14	Walker-26	23,944*
70	Mar. 25	W	@Orlando	85-70	53-17	7-W	Pippen-23	Rodman-18	Anderson-21	17,248
71	Mar. 27	W	@Atlanta	89-74	54-17	8-W	Jordan-34	Rodman-15	Laettner-13	62,046
72	Mar. 29	W	@Milwaukee	104-87	55-17 56-17	9-W	Jordan-30	Rodman-17	Allen-27	18,717
73	Mar. 31	W	DETROIT	106-101 (OT)	56-17 57 17	10-W	Pippen-27	Rodman-18	Hill-37	23,942*
74	Apr. 3	W	MINNESOTA	107-93	57-17	11-W	Jordan-41	Rodman-16	Mitchell-24 Drexler-20	23,985*
75 76	Apr. 5		@Houston	109-94	58-17 50.17	12-W	Jordan-40	Rodman-12		16,285
76	Apr. 7	W	WASHINGTON aCleveland	103-85 05 01	59-17	13-W	Jordan-30 Jordan 20	Rodman-20 Podman 20	Webber-25 Knight-22	23,969*
77 78	Apr. 9	W.	ORLANDO	85-91 87-78	59-18 60-18	1-L 1-W	Jordan-29	Rodman-20 Rodman-10		20,562 24,104*
78 79	Apr. 11 Apr. 13	L W	INDIANA	87-78 105-114	60-18 60-19	1-W 1-L	Jordan-37 Pinnen-28	Rodman-10 Rodman- 9	Anderson-21 Miller/Rose-22	24,104* 23,957*
80	Apr. 15 Apr. 15	l	@Detroit	79-87	60-20	2-L	Jordan-19	Rodman-15	Williams-25	22,076
81	Apr. 17	W	@Philadelphia	87-80	61-20	1-W	Jordan-24	Rodman-17	Coleman-20	21,305
82	Apr. 18	W	NEW YORK	111-109	62-20	2-W	Jordan-44	Rodman- 8	Houston-22	24,182*
										,

* home sellout # at Landover, Md.



LEFT TO RIGHT: (front row): Randy Brown, Ron Harper, Scottie Pippen, Michael Jordan, Dennis Rodman, Jud Buechler, Steve Kerr. (middle row): Rusty LaRue, Dickey Simpkins, Toni Kukoc, Joe Kleine, Luc Longley, Bill Wennington, Scott Burrell, Keith Booth, (back row): Trainer Chip Schaefer, Assistant Coach Frank Hamblen, Assistant Coach Bill Cartwright, Head Coach Phil Jackson, Assistant Coach Jimmy Rodgers, Assistant Coach Tex Winter, Equipment Manager John Ligmanowski.

DRAFT: First round, Keith Booth (Maryland); second round, Roberto Duenas (Madrid, Spain).

RECORD: 62-20 (FIRST PLACE)


REGULAR SEASON: Finished season at 62-20, won sixth Central Division Championship ... set record for most victories over a three-year span with a record of 203-43 (.825) ... took over the NBA's longest active sellout streak on 11/08/97 vs. New Jersey with their 493rd straight sellout after the Sacramento Kings' streak was snapped at 497 ... Michael Jordan passed Elvin Hayes (27,313) for fourth place on the NBA's all-time scoring list on 11/28/97 at Indiana ... Jordan passed Moses Malone (27,409) for third place on the NBA's all-time scoring list on 12/09/97 vs. New York ... Bulls hosted 500th consecutive sellout on 12/15/97 vs. Phoenix, a streak that began on 11/20/87 vs. Atlanta at Chicago Stadium ... Phil Jackson recorded his 500th career coaching victory faster than any coach in NBA history on 12/23/97 vs. the L.A. Clippers ... Jordan scored in double figures for the 788th consecutive game at Minnesota on 12/30/97, breaking Kareem Abdul-Jabbar's NBA record of 787 games ... Dennis Rodman pulled down 11,000th career rebound on 01/30/98 at Golden State ... Jackson passed K.C. Jones (522) for 19th place on the NBA's all-time list of winningest coaches on 02/19/98 at Toronto ... Jordan passed Alex English (10,559) for fourth place on the NBA's all-time list for field goals made on 02/21/98 at Washington ... Jordan passed Tom Boerwinkle (5.745) to become the club's all-time leading rebounder on 03/14/98 at San Antonio ... Rodman passed Elgin Baylor (11.463) for 16th place on the NBA's all-time rebounding list on 04/09/98 at Cleveland.

PLAYOFFS: Won franchise's third consecutive and sixth NBA title in eight years by defeating Utah 4-2 in the NBA Finals ... swept New Jersey 3-0 in the first round ... defeated Charlotte 4-1 in Eastern Conference Semifinals ... defeated Indiana 4-3 in the Fastern Conference Finals.

HONORS: Jordan captured his 10th scoring title (third consecutive) with a 28.7 average ... Jordan named NBA MVP for fifth time in his career and NBA All-Star Game MVP for third time in his career ... Jordan named to 1997-98 All-NBA First Team ... Jordan named to 1997-98 All-Defensive Team ... Rodman captured his seventh consecutive rehounding title with a 15.0 average ... Pippen named to 1997-98 All-NBA Third Team ... Bulls' home sellout streak reached 542 games (includes regular season and playoffs - 447 and 95, respectively).

1998/99 CHICAGO BULLS

GAME	DATE	W-L	OPPONENT	SCORE BULLS-OPP.	TOTAL RECORD	SK	BULLS HI. SCORER	BULLS HI. Rebounder	OPPONENT HI. SCORER	GAME ATTEN.
1	Feb. 5	L	@Utah	96-104	0-1	1-L	Kukoc-32	Kukoc/Barry-5	Malone-21	19,911
2	Feb.7	W	aL.A. Clippers	89-84	1-1	1-W	Kukoc-22	Lang-14	Murray-20	6,118
3	Feb. 9	L	ATLANTA	71-87	1-2	1-L	Bryant/Kukoc-16	Lang-10	Smith-30	22,553*
4	Feb. 11	L	NEW YORK	68-73	1-3	2-L	Barry-15	Lang-12	Ewing-18	22,194*
5	Feb. 14	L	SAN ANTONIO	76-89	1-4	3-L	Kukoc-27	Kukoc-11	Robinson-22	22,386*
6	Feb. 16	L	ATLANTA	67-83	1-5	4-L	Kukoc-27	Kukoc-10	Smith-17	22,156*
7	Feb. 17	L	@Milwaukee	83-91	1-6	5-L	Kukoc-20	Bryant/Simpkins-5	Brandon-17	14,682
8	Feb. 19	L	@Washington	91-93	1-7	6-L	Barry-22	Bryant/Harper-7	Cheaney-17	19,220
9	Feb. 21	L	@New York	63-79	1-8	7-L	Barry-19	Simpkins-11	Houston-26	19,763
10	Feb. 22	W	@Atlanta	77-68	2-8	1-W	Bryant-16	Kukoc-10	Henderson-16	8,258
11	Feb. 23	L	MILWAUKEE	<i>88-90</i>	2-9	1-L	Kukoc-19	Kukoc-11	Robinson-24	22,302*
12	Feb. 25	L	PHILADELPHIA	<i>80-98</i>	2-10	2-L	Kukoc-16	Simpkins-12	Iverson-33	22,337*
13	Feb. 27	W	CHARLOTTE	94-77	3-10	1-W	Kukoc-16	Lang-10	Coleman-17	22,814*
14	Feb. 28	W	@Toronto	90-88 (OT)	4-10	2-W	Barry-19	Harper-13	Willis-19	14,173
15	Mar. 2	L	DETROIT	78-108	4-11	1-L	Benjamin-15	Kukoc-10	Hill-17	22,432*
16	Mar. 3	L	@Philadelphia	86-102	4-12	2-L	Simpkins-21	Simpkins-8	lverson-24	11,510
17	Mar. 8	L	@Milwaukee	76-81	4-13	3-L	Barry-19	Kukoc-9	R. Allen-17	12,085
18	Mar. 9	W	NEW JERSEY	103-87	5-13	1-W	Kukoc-28	Simpkins-8	Williams-23	22,207*
19	Mar. 11	L	SEATTLE	83-92	5-14	1-L	Kukoc-28	Kukoc-11	Payton-25	22,391*
20	Mar. 12	W	NEW YORK	76-63	6-14	1-W	Kukoc-25	Simpkins-11	Houston-16	23,079*
21	Mar. 15	L	CLEVELAND	85-89 (OT)	6-15	1-L	Kukoc-22	Kukoc-12	Henderson-22	22,456*
22	Mar. 17	L W	@Orlando	94-103	6-16	2-L	Brown-20	Harper-10	D. Armstrong-23	15,823
23 24	Mar. 18 Mar. 19	W	NEW JERSEY @Indiana	104-95 87-96	7-16 7-17	1-W 1-I	Kukoc-21 Kukoc-29	Kukoc-11 Kukoc-7	Marbury-24 Miller-31	22,211* 16.570
24 25	Mar. 21	W	@Boston	95-92 (OT)	7-17 8-17	1-L 1-W	Barry/Kukoc-20	Brown/Simpkins-11	Mercer-26	18,624
26	Mar. 23	L	TORONTO	90-113	8-18	1-W	LaRue-15	David-11	Nercer-26 Brown-25	22.236*
27	Mar. 24		aCharlotte	81-110	8-19	7-L	Simnkins-20	Barry-7	Miller-25	17.857
28	Mar. 26	I.	@Atlanta	81-93	8-20	2-L 3-l	David-14	Brvant-7	Smith-21	10.878
29	Mar. 28	ì	@Toronto	78-91	8-21	4-I	Barry-17	Bryant-9	Carter-22	18.461
30	Mar. 30	W	PHILADELPHIA	70-81 91-81	9-21	4-L 1-W	Kukoc-26	Booth-9	lverson-27	22.209*
31	Mar. 30 Anr. 1	Ľ	a Detroit	75-107	9-22	1-W	Brvant/Simpkins-14	Simpkins-8	Dumars/Hill-18	17.583
<i>32</i>	Apr. 2	Ĺ	ORLANDO	68-115	9-23	2-L	Kukoc-13	Simpkins-6	Hardaway-24	22.517*
33	Apr. 4	W	VANCOUVER	88-87	10-23	1-W	Bryant-25	Simpkins-10	Abdur-Rahim-26	22,198*
34	Anr. 6	ï	a Cleveland	89-96	10-24	1-1	Simpkins-21	Bryant-7	Kemn-25	14.739
35	Apr. 7	Ĺ	INDIANA	74-91	10-25	2-L	David/Simpkins-13	David-8	Jackson-13	22,484*
36	Apr. 10	ī	MIAMI	49-82	10-26	3-L	David-13	David-10	Hardaway-22	22,508*
37	Apr. 11	ī	@Boston	81-87	10-27	4-1	Kukng-23	Simpkins-8	Walker-23	17.169
38	Apr. 13	Ĺ	@Miami	74-90	10-28	5-L	Kukoc-25	Kuknc-9	Mourning-19	15.200
39	Apr. 14	Ĺ	CLEVELAND	81-89	10-29	6-L	David-20	Kukoc-10	Kemp-27	22,102*
40	Apr. 16	L	@Washington	70-87	10-30	7-1	Kuknc-17	David/Kukoc-10	Thorpe-16	14.248
41	Apr. 18	W	MILWAUKEE	79-77	11-30	1-W	Kukoc-22	Kukoc-8	R. Allen-19	22,296*
42	Apr. 20	W	WASHINGTON	83-77	12-30	2-W	Kukoc-25	Simpkins-13	Strickland-16	22,102*
43	Apr. 21	L	@New Jersev	87-99	12-31	1-L	Beniamin-14	Benjamin-7	Van Horn-28	15.874
44	Apr. 23	Ĺ	BOSTON	71-100	12-32	2-L	David-20	Simpkins-9	Pierce-18	22,969*
45	Apr. 24	L	@Indiana	69-87	12-33	3-L	Bryant-14	Simpkins-10	Miller-20	16,753
46	Apr. 26	L	@Dallas	93-101	12-34	4-L	Kukoc-26	Harpr/Davd/Kukoc-7	Finley-28	13,011
47	Apr. 30	L	aCharlotte	88-92	12-35	5-L	Kukoc-23	Simpkins-10	Campbell-19	20,536
48	May 1	W	@Miami	101-86	13-35	1-W	Harper-25	Harpr/Kukoc/Simpks-9	Hardaway-20	15,200
49	May 3	L	DETROIT	71-115	13-36	1-L	Harper-17	Kukoc-7	Hill-22	22,306*
50	May 5	L	ORLANDO	83-103	13-37	2-L	Harper-17	Harper-9	Grant/Harprg/Outlw-14	22,567*



LEFT TO RIGHT: (front row): Mark Bryant, Bill Wennington, Toni Kukoc, Ron Harper, Randy Brown, Brent Barry, Dickey Simpkins. (middle row): Charles Jones, Cory Carr, Jeff Sanders, Andrew Lang, Kornel David, Keith Booth, Corey Benjamin, Rusty LaRue. (back row): Equipment Manager John Ligmanowski. Assistant Coach Frank Hamblen. Assistant Coach Tex Winter, Assistant Coach Bill Cartwright, Head Coach Tim Floyd, Assistant Coach Jim Wooldridge, Trainer Fred Tedeschi, Assistant Trainer Walter Blase.

DRAFT: First round, Corey Benjamin (Oregon State); second round, Shammond Williams (North Carolina) and Maceo Baston (Michigan). Williams' draft rights traded to Atlanta for the Hawks' second-round pick, Cory Carr (Texas Tech) and two future second round picks.

RECORD: 13-37 (EIGHTH PLACE)


REGULAR SEASON: Michael Jordan retired on 01/13/99 ... named Tim Floyd Head Coach on 01/15/99 and Jim Wooldridge Assistant Coach on 08/26/98 ... traded Scottie Pippen to Houston, Luc Longley to Phoenix and Steve Kerr to San Antonio ... Kukoc and Harper were the lone returning starters from the 1997-98 championship team ... finished 13-37 (.260), what was then the worst record in club history ... set NBA records for fewest points (49) and fewest field goals in a game (18) and set a team record for lowest field-goal percentage in a game (.234) vs. Miami on 04/10/99 ... set team records for fewest points allowed in a half (22 - first half) and fewest points allowed in a quarter (five – second quarter) vs. New York on 03/12/99.

PLAYOFFS: Failed to qualify for first time since 1984.

HONORS: Home sellout streak extended to 567 games (regular season and playoffs), the longest current streak in the NBA ... the last time the Bulls failed to sell out a home game was 11/17/87, vs. Washington ... Toni Kukoc passed Jerry Sloan for ninth place on the team's all-time steals list vs. New York on 02/11/99 and recorded his 1,500th career assist vs. Atlanta on 02/09/99.

1999/2000 CHICAGO BULLS

GAME	DATE	W-L	OPPONENT	SCORE BULLS-OPP.	TOTAL RECORD	SK	BULLS HI. SCORER	BULLS HI. Rebounder	OPPONENT HI. SCORER	GAME Atten.
1	Nov. 3	L	NEW YORK	74-84	0-1	1-L	Simpkins-17	Brand-8	Houston-23	22,176*
2	Nov. 5	L	MIAMI	87-105	0-2	2-L	Kukoc-25	Brand-6	Lenard-22	21,972*
3	Nov. 6	L	@Atlanta	97-113	0-3	3-L	Brand/Kukoc-21	Brand-12	Rider-18	13,342
4 5	<i>Nov. 9</i> Nov. 12	<i>L</i> L	PHOENIX © Dhiladalahia	80-103 86-92	0-4 0-5	4-L 5-L	<i>Brand-11</i> Hawkins-30	Perdue-7	Gugliotta/Kidd/Robinson-19	22,026*
о 6	NUV. 12 Nov. 13	W	@Philadelphia BOSTON	92-91	u-a 1-5	0-L 1-W	Hawkins-au Hoiberg-19	Simpkins-7 Hawkins/Hoiberg-7	lverson-35 Walker-24	18,120 22.108*
7	Nov. 16	17	aGolden State	79-99	1-6	1-W	Brand-17	Brand/Perdue-9	lamison-20	10.340
8	Nov. 17	ì	@Phoenix	81-105	1-7	2-1	Brand-19	Brand-6	Gugliotta/Hardaway-18	18.480
9	Nov. 19	ì	aL.A. Lakers	95-103	1-8	3-L	Brand-29	Brand-17	O'Neal-41	18,401
10	Nov. 20	L	@Denver	86-95	1-9	4-L	Anstey-18	Brand-9	McDyess-21	15,920
11	Nov. 24	L	aMilwaukee	95-102	1-10	5-L	Brand-16	Perdue-10	Robinson-22	14,209
12	Nov. 26	L	@San Antonio	78-101	1-11	6-L	Brand-24	David-8	Duncan-23	24,919
13	Nov. 27	L	@Dallas	83-95	1-12	7-L	Brand-18	Artest/Brand-9	Finley-24	14,436
14	Dec. 2	L	DALLAS	95-101	1-13	8-L	Artest-20	Anstey-15	Finley-30	22,109*
15	Dec. 4	L	MILWAUKEE	91-92	1-14	9-L	Artest-21	Brand-17	Cassell-23	22,188*
16	Dec. 8	L W	@Cleveland	93-107	1-15	10-L <i>1-W</i>	Benjamin-15	Anstey/Perdue-7 Brand-14	Sura-29	11,226
17 18	Dec. 10 Dec. 11	L	NEW JERSEY @Ωrlando	71-69 87-108	2-15 2-16	1-W	<i>Brand-16</i> Artest-20	Brand-14 Brand-10	Van Horn-19 4 Tied-16	22,112* 13.120
19	Dec. 15	Ĺ	aIndiana	91-102	2-10	7-I	Willoughby-21	Perdue-10	Groshere-21	18.345
20	Dec. 13	Ì	@Philadelphia	74-77	2-17	3-1	Benjamin-16	Rrand-11	lverson-19	14.801
21	Dec. 18	Ĺ	ORLANDO	74-83	2-19	4-L	Brand-19	Brand-10	Amaechi-13	22,083*
22	Dec. 20	ī	SEATTLE	84-93	2-20	5-L	Benjamin-19	Brand-9	Baker-25	22,106*
23	Dec. 22	ī	MINNESOTA	86-106	2-21	6-L	Brand-17	Brand-8	Garnett-22	22,102*
24	Dec. 26	Ī	aNew Jersev	76-103	2-22	7-L	Brand-22	Brand-11	Van Horn-17	17,063
25	Dec. 27	L	INDIANA	91-103	2-23	8-L	Artest/Brand-22	Brand-13	Davis-21	22,169*
26	Dec. 29	L	DETROIT	77-91	2-24	9-L	Armstrong-22	Brand-10	Stackhouse-23	22,363*
27	Dec. 30	L	@Minnesota	76-94	2-25	10-L	Benjamin-21	Ruffin-8	Garnett-22	19,623
28	Jan. 3	L	PORTLAND	63-88	2-26	11-L	Brand-23	Brand-10	Stoudamire-16	22,353*
29	Jan. 5	W	WASHINGTON	77-66	3-26	1-W	Kukoc-18	Brand-16	Murray-18	21,869*
30	Jan. 7	W	@Washington	110-103	4-26	2-W	Kukoc-33	Brand-13	Howard-19	12,223
31	Jan. 8	W	BOSTON	96-79	<i>5-26</i>	3-W	Brand-26	Brand-14	Pierce-20	22,252*
32	Jan. 11	Ļ	@New York	88-95	5-27	1-L	Artest-24	Brand/Kukoc-7	L. Johnson-19	19,763
33 34	Jan. 14	L	ATLANTA	83-89 90-93	5-28 5-29	2-L 3-L	Anstey/Kukoc-19 Kukoc-29	Brand-14 Brand-11	Rider-24 Francis-27	22,054* 22,261*
34 35	Jan. 15 Jan. 18	L W	<i>Houston</i> @Miami	9 0-93 92-85 (OT)	5-29 6-29	3-L 1-W	RUKUC-29 Brand-24	Brand-13	Carter/Mourning-20	19.344
36	Jan. 19	Ľ	CHARLOTTE	86-96	6-30	1-V	Brand-24	Rrand-11	Jones-26	21,906*
37	Jan. 13	W	DETROIT	98-92	7-30	1-L 1-W	Kukoc-22	Brand/Simpkins-14	Mills-20	22,191*
38	Jan. 24	w	INDIANA	83-82	8-30	2-W	Brand-28	Brand-8	Rose-18	21,911*
39	Jan. 25	ľ	@Atlanta	89-96	8-31	1-L	Brand-22	Simpkins-11	Rider-28	12.579
40	Jan. 28	Ĺ	SACRAMENTO	90-102	8-32	2-L	Brand-30	Brand-18	Webber-24	22,292*
41	Jan. 29	L	TORONTO	89-106	8-33	3-L	Artest-18	Brand-9	Carter-22	22,104*
42	Feb.1	L	@Portland	81-92	8-34	4-L	Brand-22	Brand-8	B. Grant-19	20,220
43	Feb. 2	W	@Seattle	88-81	9-34	1-W	Kukoc-31	Simpkins-10	Baker-19	12,636
44	Feb. 4	L	aVancouver	76-101	9-35	1-L	Kukoc-27	Perdue-8	Dickerson-20	15,357
45	Feb. 6	W	@L.A.Clippers	100-90	10-35	1-W	Brand-21	Brand-8	Taylor-23	12,973
46	Feb. 8	L	@Sacramento	80-119	10-36	1-L	Brand-25	Brand-10	Webber-22	17,317
47	Feb. 9	Ļ	@Utah	86-113	10-37	2-L	Brand-13	Hawkins-5	Malone-30	19,605
48 49	Feb. 15 Feb. 17	L W	L.A. LAKERS Miami	76-88 83-76	10-38 11-38	3-L 1-W	Artest-16 Brand-26	Brand-8 Brand-10	O'Neal-29	23,208* 22,207*
49 50	reu. 17 Feb. 19	W	MIAMI L.A. CLIPPERS	83-76 74-72	11-38 12-38	1-W 2-W	Carr-19	Branu-IU Brand-18	Mourning-15 Hudson-22	22,241*
50 51	Feb. 22	ï.	VANCOUVER	81-85	12-39	1-L	Brand-25	Brand-9	Dickerson-25	21.874*
52	Feb. 24	ī	aIndiana	83-100	12-40	2-1	Brand-38	Brand/Simpkins-7	Rose-22	18.345
53	Feb. 25	Ĺ	SAN ANTONIO	78-91	12-41	3-L	Hoiberg-18	Brand-12	Robinson-23	22,879*
54	Feb. 27	Ī	a Detroit	90-93	12-42	4-L	Brand-28	Brand-12	Stackhouse-27	13,751
55	Feb. 29	L	@Toronto	80-87	12-43	5-L	Brand-26	Simpkins/Artest-8	Carter-26	18,232
56	Mar. 2	L	CLEVELAND	110-114 (OT)	12-44	6-L	Brand-30	Brand-11	Kemp-25	21,848*
57	Mar. 4	L	PHILADELPHIA	84-95	12-45	7-L	Artest-18	Brand-8	Iverson-29	22,773*
58	Mar. 5	L	@Charlotte	94-100	12-46	8-L	Brand-24	Brand-11	Coleman-26	15,799
59	Mar. 7	W	ATLANTA	89-82	13-46	1-W	Brand-31	Simpkins-9	Henderson-15	21,904*
60	Mar. 8	Ļ	@Orlando	67-103	13-47	1-L	Carr-13	Brand-11	Armstrong-17	13,123
61	Mar. 10	Ĺ	@Boston	74-104	13-48	2-L	Brand-16	Brand-9	Anderson-16	17,123
<i>62</i>	Mar. 13	L	UTAH	79-87	13-49	3-L	Brand-26	Brand-12	Malone-31	22,207*
63 64	Mar. 15 <i>Mar. 17</i>	L L	@Charlotte GOLDEN STATE	74-77	13-50 13-51	4-L 5-L	Carr-18 <i>Brand-26</i>	Brand-12	Wesley/Jones-18	15,964
65	Mar. 17 Mar. 18	L L	aWashington	92-95 (20T) 88-101	1 3-51 13-52	3-L 6-L	Brand-26 Brand-24	Simpkins-12 Simpkins-10	Blaylock-23 Strickland-13	21,898* 20,674
66	Mar. 20	Ĺ	ORLANDO	86-88 (OT)	13-52	7-L	Brand-18	Brand-17	Armstrona-20	20,074 21.813*
67	Mar. 22	ĺ	@New York	67-78	13-54	9-1	Brand-22	Brand-13	Sprewell-21	19.763
68	Mar. 24	W	DENVER	70-68	14-54	1-W	Brand-26	Brand-15	Clark-18	21,808*
69	Mar. 26	ï	@Houston	78-123	14-55	1-L	Brand-24	Artest-8	Williams-24	14,745
70	Mar. 29	Ĺ	CLEVELAND	81-86	14-56	2-L	Brand-27	Anstey-11	Sura-20	21,819*
71	Mar. 30	Ī	@Miami	80-105	14-57	3-L	Brand-17	Brand/Brown-5	Hardaway-16	15,886
72	Apr. 1	L	CHARLOTTE	87-90	14-58	4-L	Brand-24	Brand-8	Campbell-25	21,882*
73	Apr. 2	W	@Cleveland	83-74	15-58	1-W	Brand-23	Brand-14	Murray-16	14,270
74	Apr. 4	L	@Milwaukee	73-92	15-59	1-L	Brand-18	Simpkins-9	Cassell-19	14,064
75	Apr. 6	W	MILWAUKEE	90-88	16-59	1-W	Brand/Hawkins-20	Brand-13	Robinson-24	21,841*
76	Apr. 8	L	TORONTO	79-98	16-60	1-L	Artest-17	Brand-11	Brown/McGrady-19	22,137*
77	Apr. 11	W	NEW JERSEY	100-93	17-60	1-W	Brand-22	Brand-15	Van Horn-25	21,812*
78	Apr. 13	L	WASHINGTON	103-109	17-61	1-L	Brand-44	Brand-12	Hamilton-26	21,881*
79	Apr. 14	L	@Boston	91-106	17-62	2-L	Brand-18	Ruffin-10	Fortson-21	14,899
80	Apr. 16	L	a Toronto	84-85	17-63	3-L	Brand-24	Ruffin-10	Carter-25	19,800
<i>81</i>	Apr. 18	L	PHILADELPHIA ©Dotroit	89-93	17-64	4-L	Brand-26	Brand-10	Snow-20	22,325*
82	Apr. 19	L	@Detroit	91-112	17-65	5-L	Brand-32	Brand-11	Stackhouse-21	16,771
							* home sellout			



LEFT TO RIGHT: (front row): Michael Ruffin, Elton Brand, Hersey Hawkins, Randy Brown, B.J. Armstrong, Ron Artest, Dickey Simpkins. (middle row): Assistant Coach Bill Cartwright. Assistant Coach Phil Johnson. Matt Maloney. Chris Carr. Chris Anstev, Will Perdue, Corey Beniamin, Fred Hoiberg, Head Coach Tim Floyd, Assistant Coach Bill Berry, (back row): Assistant Trainer Walter Blase, Equipment Manager John Ligmanowski, Strength & Conditioning Consultant Al Vermeil, Strength & Conditioning Assistant Frik Helland, Supervisor of European Scouting Ivica Dukan, V.P. of Baskethall Operations Jerry Krause. Assistant V.P. Basketball Operations Jim Stack, Scout Gar Forman, Scout Clarence Gaines, Jr., Strength & Conditioning Assistant Mike Gattone. Head Athletic Trainer Fred Tedeschi.

DRAFT: First round, Flton Brand (Duke) and Bon Artest (St. John's): second round, Michael Buffin (Tulsa) and Lari Ketner (Massachusetts).


RECORD: 17-65 (EIGHTH PLACE)

REGULAR SEASON: Traded Toni Kukoc to Philadelphia as part of a three-way trade with Golden State, receiving the Washington Wizards' first round draft pick in 2000, along with John Starks and Bruce Bowen ... Starks and Bowen both waived ... then franchise-record worst winning percentage (.207) ... set a then-franchise record for fewest turnovers in a game (six) on 03/07/00 at the United Center vs. Atlanta ... Elton Brand became the second player in team history to average at least 20 points and 10 rebounds, joining Artis Gilmore ... Brand also became only the 19th player in NBA history to reach those statistical plateaus as a rookie ... Brand set a team record, hitting 14 straight field goals en route to a career-high 44 points on 04/13/00 versus Washington at the United Center.

PLAYOFFS: Failed to qualify.

HONORS: Home sellout streak extended to 608 games (regular season and playoffs), the longest current streak in the NBA ... the last time the Bulls failed to sell out a home game was 11/17/87, vs. Washington ... Elton Brand named NBA Co-Rookie of the Year (shared with Houston's Steve Francis) ... Brand (first) and Artest (second) named to NBA All-Rookie team ... Brand named MVP at Schick Rookie Challenge at All-Star Break, setting record with 21 rebounds ... Brand named NBA Rookie of the Month for Jan., Feb. and April.

GAME	DATE	W-L	OPPONENT	SCORE BULLS-OPP.	TOTAL RECORD	SK	BULLS HI. SCORER	BULLS HI. Rebounder	OPPONENT HI. SCORER	GAME Atten.
1	Oct. 31	L	SACRAMENTO	81-100	0-1	1-L	Mercer-19	Brand-6	Stojakovic/Webber-23	21,814*
2	Nov. 3	L	NEW JERSEY	82-92	0-2	2-L	Brand-20	Brand-11	Marbury-33	21,908*
3 4	Nov. 4	L L	@Indiana	81-94	0-3	3-L 4-L	Brand-19	Brand-11	Best-25	18,345
5	Nov. 7 Nov. 9	W	WASHINGTON ORLANDO	83-88 95-90	0-4 1-4	4-L 1-W	El-Amin-21 Mercer-23	Brand-14 Ruffin-18	Strickland-21 McGradv-21	21,312** 21,844*
6	Nov. 11	ï	TORONTO	75-98	1-5	1-L	Artest-23	Brand-10	Carter-26	22,387*
7	Nov. 14	L	@Houston	83-110	1-6	2-L	Brand-16	Brand-9	Francis-28	11,724
8	Nov. 16	L	@Denver	85-89	1-7	3-L	Brand-22	Brand-6	Clark/McDyess-16	10,150
9	Nov. 18	L	@Utah	64-109	1-8	4-L	Brand-23	Brand-8	Malone-26	17,839
10 11	Nov. 19 Nov. 21	L L	@L.A. Lakers @Golden State	96-104 77-89	1-9 1-10	5-L 6-L	Mercer-27 Brand-26	Brand-15 Brand-11	Bryant-22 Hughes-25	18,997 11,263
12	Nov. 22	Ĺ	@Sacramento	71-100	1-11	7-L	Brand-16	Brand-10	Webber-29	17,317
13	Nov. 26	ì	@Toronto	89-101	1-12	8-L	Brand-31	Brand-9	Davis/Peterson-18	19,800
14	Nov. 28	L	MINNESOTA	76-96	1-13	9-L	Mercer-20	Brand-13	Szczerbiak-18	22,204*
15	Nov. 30	W	@Atlanta	91-82	2-13	1-W	Mercer-30	Brand-13	Terry-22	10,956
16 17	Dec. 1 Dec. 5	L	NEW YORK aMinnesota	86-91 90-100	2-14 2-15	1-L 2-L	Brand-26 Artest-20	<i>Tarlac-8</i> Tarlac-7	Houston-26 Garnett-25	22,099*
18	Dec. 6	L	CLEVELAND	88-92	2-10 2-16	2-L 3-L	Mercer-34	Fizer/Ruffin-8	Weatherspoon-23	16,170 21,395*
19	Dec. 8	Ĺ	@Dallas	86-105	2-17	4-1	El-Amin-18	Fizer-9	Nash-22	16,600
20	Dec. 9	ì	@San Antonio	81-105	2-18	5-L	Brand-23	Fizer-6	Duncan-17	19,447
21	Dec. 11	L	PHOENIX	80-86	2-19	6-L	Mercer-26	Brand-11	Robinson-24	20,962
22	Dec. 13	W	@Boston	104-86	3-19	1-W	Mercer-27	Artest-10	Walker-15	13,529
23	Dec. 15	Ļ	ATLANTA	74-85	3-20	1-L	Mercer-22	Brand-12	Terry-17	20,455
24 25	Dec. 16 Dec. 19	L	PHILADELPHIA Indiana	91-99 85-90	3-21 3-22	2-L 3-L	Artest-29 Brand-17	Brand-14 Brand-7	lverson-33 Miller-22	22,110* 21.454
2 9 26	Dec. 13 Dec. 21	Ĺ	aOrlando	88-99	3-22	3-L 4-l	Mercer-25	Brand-10	McGrady-31	14,035
27	Dec. 23	Ĺ	@Detroit	93-106	3-24	5-L	Mercer-29	Ruffin-12	Stackhouse-25	13,896
28	Dec. 28	W	SAN ANTONIO	105-104	4-24	1-W	Mercer-33	Brand/Ruffin/Miller-6	Robinson-28	21,793*
29	Dec. 29	L	aNew York	68-95	4-25	1-L	Mercer-19	Brand-9	Sprewell-32	19,763
30	Dec. 31	W	NEW JERSEY	86-77	5-25	1-W	Brand-31	Brand-16	Marbury-18	20,362
31	Jan. 2	L W	MILWAUKEE Washington	70-104	5-26	1-L	Brand-17	Brand-11	Robinson-21	20,569
32 33	Jan. 4 Jan. 8	W L	DALLAS	98-96 91-104	6-26 6-27	1-W 1-L	Brand-30 Brand-23	Brand/Ruffin-9 Brand-10	Whitney-27 Finley-30	21,488 21,344
34	Jan. 9	Ī	@Charlotte	95-102 (30T)	6-28	2-1	Brand-30	Brand/Ruffin/Miller-12	Wesley-28	17.439
35	Jan. 12	Ĺ	CHARLOTTE	85-86	6-29	3-L	Mercer-21	Brand-11	Davis-21	21,112
36	Jan. 14	L	@Miami	81-90	6-30	4-L	Brand-25	Hoiberg-8	Jones-20	16,014
37	Jan. 15	L	@Orlando	104-113	6-31	5-L	Mercer-27	Ruffin-11	Armstrong-32	14,261
38	Jan. 17	Ĺ	@Philadelphia	88-99	6-32	6-L	Brand/Drew-24	Brand-19	Iverson-43	18,674
39 40	Jan. 18 Jan. 20	L L	DETROIT Mow loroou	110-116 103-123	6-33 6-34	7-L 8-L	<i>Mercer-33</i> Brand-28	Brand-14 Brand-10	Stackhouse-36	22,092*
40 41	Jan. 23	Ĺ	aNew Jersey Portland	100-120	6-35	0-L 9-L	Mercer-39	Brand-8	Marbury-33 Anthony-20	13,691 21,467
42	Jan. 24	ī	@Cleveland	86-94	6-36	10-L	Brand-22	Brand-14	Murray-26	15,503
43	Jan. 27	Ĺ	TORONTO	80-90	6-37	11-L	Mercer-23	Brand-9	Davis/A. Williams-15	22,497*
44	Jan. 30	L	@Portland	81-92	6-38	12-L	Mercer-22	Brand/Miller-12	Sabonis-23	19,980
45	Feb. 1	Ļ	@Seattle	91-97	6-39	13-L	Mercer-30	Miller-10	Baker-22	15,797
46 47	Feb. 3 Feb. 5	L L	@Vancouver	84-91 82-102	6-40 6-41	14-L 15-L	Fizer-26 Brand-18	Brand-15 Brand-15	Bibby-26	16,845
48	Feb. 6	Ĺ	@L.A. Clippers @Phoenix	80-97	6-42	16-L	Artest-18	Fizer-13	Olowokandi-21 Robinson-18	11,144 17,197
49	Feb. 13	W	ATLANTA	96-82	7-42	1-W	Fizer/Mercer-19	Brand-15	Wright/Terry-22	21,356
50	Feb. 17	W	MIAMI	89-82	8-42	2-W	Mercer-27	Brand-14	Grant-20	21,876*
51	Feb. 19	L	@Cleveland	84-85	8-43	1-L	Hoiberg-20	Brand-15	Gatling-15	14,614
52	Feb. 20	L	MILWAUKEE	92-101	8-44	2-L	Brand-22	Brand-21	Allen-34	21,558
53 54	Feb. 22 Feb. 24	L W	L.A. CLIPPERS Vancouver	80-93 90-75	8-45 9-45	3-L 1-W	Hoiberg-22 Brand-22	Brand-16 Brand/Miller-12	McInnis-17 Strickland-15	21,959*
55	reu. 24 Feb. 26	Ľ	GOLDEN STATE	90-75 78-84	9-45 9-46	1-W 1-L	Branu-22 Brand-24	Brand-12	Strickianu-io Jamison-24	21,496 20,024
56	Feb. 28	Ĺ	HOUSTON	78-95	9-47	2-L	Brand-21	Miller-10	Francis-21	20,890
57	Mar. 2	W	NEW YORK	81-72	10-47	1-W	Brand-21	Brand-11	Houston-23	21,779*
58	Mar. 3	L	@Milwaukee	122-126 (20T)	10-48	1-L	Brand-31	Brand-9	Cassell-40	18,717
59	Mar. 6	W	CLEVELAND	87-74	11-48	1-W	Fizer-18	Brand-12	Harpring-16	20,903
60	Mar. 9	Ļ	@Detroit	75-108	11-49	1-L	Artest-16	Miller-10	Stackhouse-23	16,765
61 62	Mar. 10 Mar. 12	L L	@Atlanta @Charlotte	90-93 94-102	11-50 11-51	2-L 3-L	Artest/Brand-20 Miller-22	Ruffin-12 Miller-15	Terry-19 Mashburn-28	15,488 17,364
63	Mar. 14	Ĺ	PHILADELPHIA	67-85	11-52	4-L	Fizer-18	Miller-14	Hill-16	22,835*
64	Mar. 16	ī	SEATTLE	80-90	11-53	5-L	Fizer-25	Miller-14	Payton-24	21,970*
65	Mar. 17	L	aNew York	80-101	11-54	6-L	Mercer-18	Miller-16	Sprewell-22	19,763
66	Mar. 20	L	ORLANDO	95-103	11-55	7-L	Hoiberg-19	Miller-12	Williams-22	21,768*
67	Mar. 21	L	@Miami	81-109	11-56	8-L	Crawford-17	Fizer-7	Grant-22	16,383
68 69	Mar. 23 Mar. 25	W L	CHARLOTTE	93-90 (07) 98-102	12-56 12-57	<i>1-W</i> 1-L	Mercer-30 Mercer-29	Miller-12 Miller-12	Mashburn-25 Pierce-36	21,957* 18,624
70	Mar. 26	Ĺ	@Boston DENVER	104-109 (OT)	12-57	2-L	Mercer-30	Brand-11	McDyess-35	21,748*
71	mar. 20 Mar. 29	Ĺ	BOSTON	104-105 (01)	12-59	3-L	Brand-22	Brand-11	Pierce-24	22,233*
72	Mar. 31	Ĺ	MIAMI	90-97	12-60	4-L	Brand-20	Brand-8	Hardaway-21	22,301*
73	Apr. 3	L	DETROIT	83-110	12-61	5-L	Crawford-17	Miller-8	Stackhouse-57	21,749*
74	Apr. 5	L	L.A. LAKERS	88-100	12-62	6-L	Miller-21	Brand/Hoiberg-7	O'Neal-39	23,217*
75 70	Apr. 6	L	@Indiana	93-100	12-63	7-L	Brand-30	Miller-10	Miller-28	18,345
76 77	Apr. 8 Apr. 10	L	@Toronto @Milwaukee	88-100 84-105	12-64 12-65	8-L 9-L	Brand-28 Brand-16	Miller-9 Brand-9	Carter-33 Williams-24	19,800 18,717
77 78	Apr. 10 Apr. 11	W	@Washington	84-105 113-109	12-65 13-65	9-L 1-W	Brand-26	Brand-9 Brand-11	Williams-24 Alexander-28	12,266
79	Apr. 13	ï	UTAH	83-94	13-66	1-L	Artest-27	Brand/Hoiberg-5	Malone-32	22,579*
80	Apr. 15	ī	INDIANA	86-93	13-67	2-L	Brand-17	Brand/Fizer-8	Tabak-16	21,788*
81	Apr. 17	W	aNew Jersey	100-94	14-67	1-W	Guyton-24	Brand-12	Harris-27	17,123
82	Apr. 18	W	@Philadelphia	92-86	15-67	2-W	Brand-31	Hoiberg-6	MacCulloch-21	19,449



LEFT TO RIGHT: (front row): Head Coach Tim Floyd, Jamal Crawford, Ron Artest, Fred Hoiberg, Ron Mercer, Corey Benjamin, Bryce Drew, A.J. Guyton (middle row): Assistant Coach Norm Ellenberger, Elton Brand, Marcus Fizer, Dalibor Bagaric, Brad Miller, Dragan Tarlac, Jake Voskuhl, Steve Goodrich, Assistant Coach Phil Johnson, Michael Ruffin, Assistant Coach Bill Berry (back row): Assistant Coach Bill Cartwright, Head Athletic Trainer Fred Tedeschi, Assistant Athletic Trainer Eric Waters, Strength & Conditioning Assistant Erik Helland, Equipment Manager John Ligmanowski, Strength & Conditioning Consultant Al Vermeil, Strength & Conditioning Assistant Mike Gattone, Supervisor of European Scouting Ivica Dukan, Scout Pete Myers, Scout Gar Forman, Special Assistant to the Executive VP B.J. Armstrong, Executive VP, Basketball Operations Jerry Krause.

DRAFT: First round, Marcus Fizer (lowa State) and Chris Mihm (Texas); second round, A.J. Guyton (Indiana), Jake Voskuhl (Connecticut) and Khalid El-Amin (Connecticut), Mihm's draft rights and cash were sent to Cleveland in exchange for the draft rights to Jamal Crawford.


RECORD: 15-67 (EIGHTH PLACE)

REGULAR SEASON: Signed free agents Ron Mercer (08/02/00) and Brad Miller (09/07/00) ... opened the season with the youngest roster in NBA history – an average of 22.9 years of age – including seven rookies ... Khalid El-Amin was the first Bulls second-round draft choice to start in a home opener since Sam Worthen in 1980 ... broke the franchise record for longest losing streak at the United Center with an eight-game stretch from 11/11/00–12/19/00 (previous record was six games) ... set a new record for consecutive losses with 16 from 01/08/01-02/06/01 (previous record was 13 games in 1976) ... endured the longest road losing streak in franchise history, dropping 25 straight on the road from 12/21/00 through 04/10/01.

PLAYOFFS: Failed to qualify.

HONORS: Home sellout streak ended at 610 games on 11/03/00 vs. New Jersey, marking the third-longest sellout streak in NBA history ... prior to that, the last time the Bulls failed to sell out a home game was 11/17/87, vs. Washington ... Elton Brand (Sophomore team) and Khalid El-Amin (Rookie team) participated in the Schick Rookie Challenge at All-Star Weekend ... Marcus Fizer was named to the NRA's All-Rookie Second Team.

GAME	DATE	W-L	OPPONENT	SCORE BULLS-OPP.	TOTAL RECORD	SK	BULLS HI. SCORER	BULLS HI. Rebounder	OPPONENT HI. SCORER	GAME ATTEN.
1	Oct. 31	L	INDIANA	73-98	0-1	1-L	Miller-24	Oakley-12	O'Neal-25	18,163
2	Nov. 2	L	@Boston	82-96	0-2	2-L	Mercer-22	Oakley-10	Walker-22	14,361
3	Nov. 3	W	NEW YORK	84-79	1-2	1-W	Anthony/Mercer-17	Oakley/Miller-8	Sprewell-17	18,064
4	Nov. 7	L	DETROIT	73-97	1-3	1-L	Hoiberg-11	Oakley-9	Robinson-23	17,023
5	Nov. 8	Ļ	@Minnesota	74-127	1-4	2-L	Mercer-15	Bagaric-6	Smith-17	15,719
6 7	<i>Nov. 10</i> Nov. 13	L I	CHARLOTTE aDenver	85-89 93-101	1-5 1-6	3-L 4-l	Miller-22 Miller-25	<i>Oakley-10</i> Miller-13	Mashburn-26 Van Exel-23	20,406
8	Nov. 14	L L	@L.A. Clippers	102-106	1-b 1-7	4-L 5-L	Miller-19	Miller-16	Brand-20	11,307 14,788
9	Nov. 14 Nov. 16	Ĺ	@Sacramento	71-105	1-8	6-L	Mercer-14	Miller-8	Stoiakovic-21	17,317
10	Nov. 17	Ĺ	@Golden State	88-93	1-9	7-I	Miller-28	Miller-12	Richardson-23	13.076
11	Nov. 21	ì	@Milwaukee	92-96	1-10	8-L	Mercer-31	Miller-15	Cassell/Robinson-22	18,717
12	Nov. 24	L	@New York	71-78	1-11	9-L	Miller-23	Miller-9	Houston-24	19,763
13	Nov. 27	L		68-100	1-12	10-L	Fizer/Miller-13	Oakley-8	Van Horn-19	5,234
14	Nov. 29	W	MIAMI	78-72	2-12	1-W	Mercer-19	Oakley-10	Jones-15	17,003
15	Dec. 1	L	PHILADELPHIA	76-93	2-13	1-L	Guyton-14	Oakley-7	Iverson-30	20,212
16	Dec. 4	W	HOUSTON aOrlando	103-75	3-13	1-W	Mercer-22	Miller-9	Norris-12	18,309
17 18	Dec. 5 Dec. 7	L	a unanoo a Indiana	74-102 83-98	3-14 3-15	1-L 2-L	Mercer-15 Fizer-19	Miller-10	Miller-21 O'Neal-22	13,023 16.568
19	Dec. 8	L W	BOSTON	87-84	ა-10 4-15	2-L 1-W	Miller-20	Fizer/Oakley-7 Miller-16	U NEAI-22 Walker-27	18,573
20	Dec. 11	ï.	NEW JERSEY	93-107	4-15 4-16	1-W	Mercer-18	Oakley-7	Harris-22	16,892
21	Dec. 14	ī	@Boston	101-107	4-17	2-L	Mercer-23	Oakley-8	Pierce-38	14,584
22	Dec. 15	Ĺ	ATLANTA	79-80	4-18	3-L	Mercer-15	Miller-13	Abdur-Rahim-20	18,392
23	Dec. 18	Ī	@Cleveland	84-102	4-19	4-L	Mercer-23	Fizer-12	Person-22	12,389
24	Dec. 20	L	aToronto	91-96	4-20	5-L	Miller-24	Miller-10	Carter-33	19,800
25	Dec. 22	L	MINNESOTA	74-95	4-21	6-L	Fizer-25	Miller-13	Szczerbiak-19	19,121
26	Dec. 26	L	@Memphis	85-107	4-22	7-L	Mercer-22	Miller-9	Gasol-27	16,237
27	Dec. 27	L	@Dallas	74-89	4-23	8-L	Mercer-19	Miller-12	Nowitzki-24	20,018
28	Dec. 29	W	CLEVELAND	103-80	5-23	1-W	Mercer-15	Artest/Oakley-7	Mihm-13	16,342
29 30	Dec. 31 Jan. 2	W L	MILWAUKEE Dallas	90-83 97-107	6-23 6-24	2-W 1-L	Mercer-20 Artest-29	Fizer-14 Artest-8	Cassell-28 Nash-24	17,167 17.824
3 u 31	J an. 2 Jan. 4	L	@Washington	83-89	6-24 6-25	7-L 2-l	Mercer-25	Oaklev-13	Nasii-24 Inrian-29	20.674
32	Jan. 4	Ĺ	UTAH	111-113 (OT)	6-26	3-L	Mercer-29	Oakley-9	Malone-32	18,076
33	Jan. 7	Ĺ	SEATTLE	88-100	6-27	4-L	Artest-26	Artest/Fizer-9	Pavton-26	15.532
34	Jan. 9	ī	TORONTO	73-85	6-28	5-L	Artest-21	Oakley-11	Carter-19	16,227
35	Jan. 11	L	aIndiana	90-97	6-29	6-L	Mercer-22	Miller-7	Rose-38	16,096
36	Jan. 12	W	L.A. LAKERS	106-104 (OT)	7-29	1-W	Mercer-28	Miller-12	Fisher-28	23,147*
37	Jan. 15	L	CHARLOTTE	86-94	7-30	1-L	Artest-22	Fizer-10	Wesley-26	17,635
38	Jan. 17	W	@Atlanta	94-91	8-30	1-W	Mercer-19	Miller-12	Terry-25	8,481
39	Jan. 19	L	WASHINGTON	69-77	8-31	1-L	Artest/Mercer-14	Oakley-12	Whitney-20	23,534*
40	Jan. 21	L	INDIANA	<i>81-93</i>	8-32	2-L	Mercer-18	Oakley-7	R. Miller-20	17,248
41 42	Jan. 22 Jan. 26	L W	@Miami <i>MEMPHIS</i>	79-92 95-92	8-33 9-33	3-L <i>1-W</i>	Artest-24 Miller-32	Miller-7 <i>Miller-12</i>	Jones/Strickland-20 <i>Gasol-26</i>	15,058 18.087
42	Jan. 20 Jan. 29	L	aPhoenix	90-91	9-34	1-W	Artest-25	Fizer/Miller-7	Marion-24	13,745
43	Jan. 30	Ĺ	aUtah	78-90	9-35	2-L	Robinson-18	Chandler-9	Malone-18	18,871
45	Feb. 2	W	@Seattle	97-91	10-35	1-W	Miller-17	Miller-13	Baker-23	16,191
46	Feb. 3	Ü	@Portland	96-101	10-36	1-L	Miller-21	Chandler-9	Wells-19	19,150
47	Feb. 6	W	@L.A. Lakers	97-89	11-36	1-W	Fizer-21	Chandler/Miller-9	Bryant-38	18,997
48	Feb. 12	W	MILWAUKEE	96-92	12-36	2-W	Artest-22	Miller-11	Allen-32	17,624
49	Feb. 13	L	@Charlotte	91-113	12-37	1-L	Guyton-19	Bagaric-11	Nailon-24	9,544
50	Feb. 15	L	NEW JERSEY	81-106	12-38	2-L	Artest-21	Curry-12	Williams-23	19,505
51	Feb. 16	L	CLEVELAND	101-114	12-39	3-L	Fizer-23	Miller-14	Murray-37	18,012
52	Feb. 18	L	@Miami	80-102	12-40	4-L	Chandler/Guyton-13	Hoiberg-8	Mourning-23	15,325
53 54	Feb. 20 Feb. 22	W	NEW YORK PHOENIX	113-109 91-83	13-40 14-40	1-W 2-W	Rose-36 Rose-22	Chandler-14 Chandler-8	Houston-34	19,303 18,381
55	rev. 22 Feb. 23	W	GOLDEN STATE	91-83 105-91	14-40 15-40	2-W 3-W	ruse-22 Fizer-30	Liianuier-8 Hassell-10	Marbury-27 Arenas/Murphy-16	18,381 18,689
56	Feb. 26	Ï.	ORLANDO	97-112	15-40 15-41	1-L	Rose-24	Hoiberg-10	McGrady-25	20,137
57	Feb. 27	ī	a Detroit	89-101	15-42	2-L	Rose-29	Hassell-8	Williamson-24	16.154
58	Mar. 1	W	WASHINGTON	90-81	16-42	1-W	Fizer/Curry-19	Curry-14	Hamilton-30	22,623*
59	Mar. 3	L	@New Jersey	84-92	16-43	1-L	Rose-27	Bagaric-8	Collins-17	13,676
60	Mar. 5	L	a Washington	90-115	16-44	2-L	Rose-31	Curry/Rose-6	Alexander-26	20,674
61	Mar. 6	L	MIAMI	87-92	16-45	3-L	Rose-23	Fizer-9	Strickland-23	17,054
62	Mar. 8	L	L.A. CLIPPERS	90-94	16-46	4-L	Hassell/Rose-21	Curry-8	Olowokandi-30	20,359
63	Mar. 9	L	SAN ANTONIO	73-100	16-47	5-L	Robinson-12	Bagaric-6	Duncan-22	20,489
64	Mar. 11	L	SACRAMENTO	103-107	16-48	6-L	Rose-35	Chandler-12	Stojakovic-29	19,208
65	Mar. 12	L	@Milwaukee	81-110	16-49	7-L	Rose-14	Chandler/Oakley-7	Redd-21	18,205
66 67	Mar. 14 Mar. 16	L W	@San Antonio	86-91	16-50 17-50	8-L 1-W	Fizer-22	Fizer-12	Duncan-24 Moblev-37	19,592
68	Mar. 19	Ľ	@Houston <i>ATLANTA</i>	114-112 (20T) 96-102	17-50 17-51	1-W	Rose-44 Rose-26	Rose-11 Chandler-10	Muuley-a/ Abdur-Rahim-25	12,736 18,558
69	Mar. 22	Ĺ	PORTLAND	93-102	17-52	2-L	Crawford/Curry-18	Best-6	Wallace-19	20,190
70	Mar. 23	Ĺ	@Atlanta	96-112	17-53	3-L	Rose-26	Curry-8	Terry-23	14,761
71	Mar. 26	į	@Orlando	82-96	17-54	4-L	Rose-20	Chandler/Fizer/Rose-6	McGrady-20	15,329
72	Mar. 28	Ĺ	PHILADELPHIA	79-99	17-55	5-L	Rose-16	Fizer-17	Snow-24	20,148
73	Mar. 30	ī	DENVER	84-100	17-56	6-L	Crawford-16	Rose-6	Howard-23	20,734
74	Apr. 3	Ī	@Toronto	104-117	17-57	7-L	Rose-30	Chandler-10	Peterson-26	19,800
75	Apr. 5	L	TORONTO	96-98	17-58	8-L	Rose-35	Chandler-10	Davis-27	19,352
76	Apr. 6	L	@Cleveland	101-120	17-59	9-L	Rose-30	Fizer/Curry-6	Miller-23	20,342
77	Apr. 8	W	BOSTON	105-100	18-59	1-W	Fizer-21	Curry-10	Walker-33	20,312
78	Apr. 10	W	@Detroit	102-101	19-59	2-W	Rose-24	Chandler/Hassell-12	Robinson-27	18,598
79	Apr. 11	W	@New York	104-101 (OT)	20-59	3-W	Bagaric/Chandler-16	Chandler-15	Thomas-26	19,763
80	Apr. 13	L	DETROIT © Dhiladalahia	106-124	20-60	1-L	Rose-26	Curry-9	Atkins-26	22,656*
81 82	Apr. 15	W	@Philadelphia	98-96	21-60	1-W	Rose-32 Rose-27	Chandler-7 Chandler-9	Snow-21 Comphell/Meebburn 20	20,801
02	Apr. 17	L	@Charlotte	106-112	21-61	1-L	U096-51	ondnuiti-d	Campbell/Mashburn-20	10,565



LEFT TO RIGHT: (front row): Assistant Athletic Trainer Eric Waters, Travis Best, Trenton Hassell, Jamal Crawford, Fred Hoiberg, A.J. Guyton, Head Athletic Trainer Fred Tedeschi, (middle row): Eddie Robinson, Jalen Rose, Marcus Fizer, Tyson Chandler, Eddy Curry, Dalibor Bagaric, Norm Richardson. (back row): Strength & Conditioning Assistant Jeff Macy, Strength & Conditioning Coach Erik Helland, Equipment Manager John Ligmanowski, Director of European Scouting Ivica Dukan, Assistant Coach Pete Myers, Head Coach Bill Cartwright, Assistant Coach Bill Berry, Assistant Coach Norm Ellenberger, Scout Gar Forman, Special Assistant to Executive Vice President Basketball Operations B.J. Armstrong, Executive Vice President Baskethall Operations Jerry Krause.

DRAFT: First round, Eddy Curry (Thornwood HS); second round, Trenton Hassell (Austin Peay) and Sean Lampley (California).

RECORD: 21-61 (EIGHTH PLACE)

REGULAR SEASON: Traded Elton Brand to L.A. Clippers on 06/27/01 for the draft rights to Tyson Chandler and Brian Skinner ... signed free agent Eddie Robinson (08/07/01) ... set the franchise record for worst loss with a 53-point loss to the Minnesota Timberwolves on 11/08/01 ... Tim Floyd resigned as Head Coach on Christmas Eve (12/24/01): Bill Berry was named interim coach ... Bill Cartwright was named Head Coach on 12/28/01 ... the team suffered an 18-game road losing streak from 11/02/01–01/11/02 ... on 02/18/02, the Bulls grabbed a franchise-low 25 rebounds at Miami ... the Bulls acquired Jalen Rose, Travis Best and Norm Richardson from the Indiana Pacers for Brad Miller, Ron Artest, Ron Mercer and Kevin Ollie ... the team posted its first three-game winning streak in two years from 02/20/02-02/23/02 ... Jamal Crawford returned to the active roster on 03/03/02 after missing the first 58 games of the season recovering from knee surgery ... the Bulls and Bill Cartwright agreed to a three-year extension on the head coach's contract ... the team's 21-61 record tied them for the worst in the league and qualified them for their fourth consecutive NBA Lottery appearance.

PLAYOFFS: Failed to qualify.

HONORS: Marcus Fizer (Sophomore team) participated in the Schick Rookie Challenge at All-Star Weekend ... rookie Trenton Hassell was named the NBA's "got milk?" Rookie of the Month for Feb.

2002/03 CHICAGO BULLS

GAME	DATE	W-L	OPPONENT	SCORE BULLS-OPP.	TOTAL RECORD	SK	BULLS HI. SCORER	BULLS HI. Rebounder	OPPONENT HI. SCORER	GAME Atten.
1	Oct. 30	W	@Boston	99-96	1-0	1-W	Rose-21	Marshall-9	Pierce-28	18,624
2	Nov. 1	W	NEW ORLEANS	84-79	2-0	2-W	Rose-21	Marshall-12	Mashburn-21	21,246
3	Nov. 2	L	@Atlanta	92-98	2-1	1-L	Rose-24	Chandler/Marshall-8	G. Robinson-30	15,572
4	Nov. 4	L	@Toronto	102-105 (OT)	2-2	2-L	Marshall-32	Marshall-17	A. Williams-25	17,441
5	Nov. 6	L	BOSTON	69-91	2-3	3-L	Chandler-15	Curry-10	A. Walker-22	19,167
6	Nov. 8	L	DALLAS	87-114	2-4	4-L	Rose-24	Baxter/Curry-10	Nowitzki-24	21,028
7	Nov. 9	W	NEW JERSEY	100-93	3-4	1-W	Rose/Williams-26	Marshall-15	Martin-29	22,126*
8	Nov. 13	L	@Milwaukee	101-108	3-5	1-L	Rose-24	Marshall-13	Redd-24	14,036
9	Nov. 15	L	@New Orleans	87-105	3-6	2-L	Rose-23	Chandler-7	Davis/Wesley-22	14,356
10	Nov. 16	W	MEMPHIS	111-93	4-6 4-7	1-W	Marshall/Rose-31	Marshall-17	J. Williams-18	20,653
11 12	Nov. 19 Nov. 20	L	@Sacramento @Golden State	98-111 94-100	4-7 4-8	1-L 2-L	Baxter-17 Rose-34	Marshall-10 Marshall-15	Christie/B. Jackson-22 Jamison-25	17,317 13,721
13	Nov. 20 Nov. 22	L	@L.A. Lakers	73-86	4-8 4-9	2-L 3-L	Marshall-14	Marshall-14	Bryant-21	18,997
14	Nov. 23	Ĺ	autah autah	90-110	4-8 4-10	4-l	Rose-25	Hassell-R	Harpring/Malone-20	18,664
15	Nov. 27	Ĺ	@Boston	82-92	4-10 4-11	4-L 5-I	Marshall-19	E. Robinson-9	Pierce-30	15,389
16	Nov. 27	Ĺ	@Dallas	90-103	4-17	6-L	Rose-31	Marshall-9	Nash-18	19,940
17	Dec. 3	Ĺ	NEW ORLEANS	90-115	4-13	7-L	Rose-19	Curry-9	Wesley-25	16,823
18	Dec. 4	ī	aCleveland	101-111	4-14	8-L	Rose-37	Blount-9	Wagner-29	7.295
19	Dec. 6	ì	@Toronto	89-103	4-15	9-L	Curry-19	Marshall-11	Lenard-23	18,862
20	Dec. 7	W	CLEVELAND	112-104	5-15	1-W	Rose-27	Marshall-6	Ilgauskas-28	17,877
21	Dec. 10	W	ORLANDO	107-87	6-15	2-W	Rose-28	Chandler-7	McGrady-26	17,181
22	Dec. 12	L	DETROIT	76-86	6-16	1-L	Rose-15	Marshall-7	Billups-21	15,691
23	Dec. 14	W	MILWAUKEE	97-95	7-16	1-W	Rose-30	Marshall-18	Allen/Cassell-29	19,196
24	Dec. 16	W	BOSTON	94-83	8-16	2-W	Rose-24	Fizer-17	Pierce-37	15,042
25	Dec. 18	W	TORONTO	96-83	9-16	3-W	Rose-20	Fizer-13	Peterson-22	16,111
26	Dec. 20	L	@Indiana	86-101	9-17	1-L	Fizer-26	Fizer-12	B. Miller-26	16,234
27	Dec. 21	W	INDIANA	110-103	10-17	1-W	Rose-28	Marshall-15	B. Miller-26	20,108
28	Dec. 23	L	aNew Jersey	83-99	10-18	1-L	Fizer/Rose-16	Fizer-9	L. Harris-20	13,231
29	Dec. 27	L	MINNESOTA	100-113	10-19	2-L	Rose-22	Marshall-10	Garnett-25	19,398
30	Dec. 28	L	SAN ANTONIO	95-109	10-20	3-L	Rose-24	Fizer-12	Parker-32	18,172
31	Dec. 31	W	PORTLAND	102-87	11-20	1-W	Rose-32	Chandler-18	Pippen-15	16,392
32 23,049	Jan. 2	L	WASHINGTON	82-107	11-21	1-L	Rose-26	Fizer-8	Stackhouse-28	
33	Jan. 4	W	CLEVELAND	85-79	12-21	1-W	Rose-19	Hassell-9	Ilgauskas-27	21,236
34	Jan. 6	W	UTAH	113-98	13-21	2-W	Rose-31	Marshall-11	Harpring-18	17,663
35	Jan. 8	L	a Washington	98-101	13-22	1-L	Marshall-24	Marshall-9	Hughes-22	20,173
36	Jan. 10	L	aMilwaukee	85-93 (OT)	13-23	2-L	Rose-19	Rose-12	Mason-21	16,567
37	Jan. 13	W	NEW YORK	101-94	14-23	1-W	Rose-28	Chandler-19	Houston-25	18,513
38	Jan. 14	L	aNew York	86-98	14-24	1-L	Rose-23	Marshall-14	Houston-26	18,209
39	Jan. 17	L	@New Orleans	83-90	14-25	2-L	Rose-21	Marshall-12	Wesley-34	14,040
40	Jan. 18	L	@Miami	101-102 (20T)	14-26	3-L	Rose-30	Marshall-15	Allen-23	16,500
41	Jan. 20	W	@Atlanta	115-102	15-26	1-W	Rose-37	Marshall-13	Abdur-Rahim-27	9,961
42	Jan. 22	L	@Orlando	91-94	15-27	1-L	Rose-28	Marshall-8	McGrady-31	13,262
43	Jan. 24	W	WASHINGTON	104-97	16-27	1-W	Fizer-18	Marshall-13	Stackhouse-23	23,215*
44 45	Jan. 26 Jan. 29	W	HOUSTON	100-98	17-27 17-28	2-W	Rose-29	Marshall-10	Francis-26	22,052*
45 46	Jan. 29 Jan. 31	L L	@L.A. Clippers @Portland	75-77 94-107	17-28	1-L 2-L	Rose-25 Fizer-17	Marshall-9 Marshall-8	Maggette-25 Wallace-28	17,548 19,991
40	Feb. 1	Ĺ	@Seattle	77-90	17-29	2-L 3-L	Rose-23	Marshall-8	Lewis-23	16,055
48	Feb. 3	Ĺ	@Phoenix	111-115 (OT)	17-30	4-I	Rose-28	Marshall-18	Marion/Marbury-36	14,113
49	Feh. 4	Ĺ	@Denver	100-102 (OT)	17-32	5-L	Marshall-21	Marshall-8	Howard-30	13,390
50	Feb. 11	Ĺ	DETROIT	79-89	17-33	6-L	Rose-27	Marshall-12	Billups-20	18,303
51	Feb. 12	ī	@Philadelphia	111-119 (OT)	17-34	7-L	Rose-38	Chandler-17	lverson-36	19,119
52	Feb. 14	Ĺ	@New Jersey	72-90	17-35	8-L	Rose/Williams-13	Marshall-11	Kittles-21	14,221
53	Feb. 15	W	DENVER	88-69	18-35	1-W	Rose-27	Chandler-22	Howard-18	22,145*
54	Feb. 18	W	@Cleveland	107-101	19-35	2-W	Rose-28	Marshall-11	Boozer-23	9,023
55	Feb. 19	Ĺ	PHILADELPHIA	82-110	19-36	1-L	Rose-20	Chandler-13	Iverson-28	20,507
56	Feb. 21	Ī	@Orlando	96-110	19-37	2-L	Williams-20	Chandler-10	McGrady-52	17,156
57	Feb. 22	L	@Miami	90-100	19-38	3-L	Rose-31	Chandler-12	Jones-23	14,987
58	Feb. 24	W	PHOENIX	90-87	20-38	1-W	Rose-21	Rose-14	Stoudemire-19	17,057
59	Feb. 26	W	TORONTO	103-95	21-38	2-W	Rose-26	Chandler-12	Lenard-20	18,178
60	Feb. 28	L	ATLANTA	88-110	21-39	1-L	Curry/Williams-16	Curry-7	Robinson/Terry-23	21,867*
61	Mar.1	L	@Washington	93-101	21-40	2-L	Crawford/Rose-21	Hoiberg/Marshall-7	Dixon/Stackhouse-27	20,173
62	Mar. 3	L	ORLANDO	89-104	21-41	3-L	Rose-24	Marshall-11	McGrady-26	19,178
63	Mar. 6	W	GOLDEN STATE	119-105	22-41	1-W	Curry-24	Chandler-14	Arenas-28	17,098
64	Mar. 8 Mar. 11	L	L.A. CLIPPERS	97-103	22-42	1-L	Rose-30	Marshall-15	Maggette-25	22,303*
65		W	L.A. LAKERS	116-99	23-42	1-W	Rose-27	Chandler-12	Bryant-36	23,122*
66	Mar. 12	L	@Memphis	95-124	23-43	1-L	Curry-21 Crawford-23	Curry-10	Gasol-27 Posev-26	15,565
67	Mar. 14	L	@Houston	91-121	23-44	2-L		Blount-7		14,758
68 69	Mar. 16 <i>Mar. 18</i>	W	@San Antonio <i>ATLANTA</i>	97-108 103-78	23-45 24-45	3-L <i>1-W</i>	Marshall-29 Rose-31	Chandler-11 Chandler-11	Parker-25 Robinson-27	18,797 17,023
70	mar. 18 Mar. 22	W	NEW YORK	103-78 100-98	24-45 25-45	1-W 2-W	curry-30	Chandler-13	K. Thomas-20	17,023 22,121*
7 0 71	Mar. 23	Ľ	aDetroit	82-105	25-45 25-46	2-w 1-L	Curry-18	Chandler-9	Hamilton-26	20,415
72	Mar. 26	W	MIAMI	82-74	26-46	1-W	Rose-19	Chandler-16	C. Butler-16	20,410 18,221
73	Mar. 28	Ľ	alndiana	89-140	2 6-40 26-47	1-W	Curry-18	Curry-7	B. Miller-22	15,971
74	Mar. 29		SACRAMENTO	92-107	26-41 26-48	2-L	Curry-24	Curry-14	Stojakovic-27	22,638*
7 5	Apr. 1	Ĺ	SEATTLE	94-101 (OT)	26-49	3-L	Curry-28	Curry-15	Allen/Lewis-26	17,879
76	Apr. 2	ĩ	@Philadelphia	101-108	26-50	4-L	Williams-23	Marshall-11	lverson-24	20,210
77	Apr. 5	W	MILWAUKEE	117-115 (OT)	27-50	1-W	Rose-31	Marshall-13	Payton-24	20,037
78	Apr. 8	W	INDIANA	115-103	28-50	2-W	Crawford-33	Blount-8	J. O'Neal-38	20,198
79	Apr. 9	Ĺ	@Detroit	102-111 (OT)	28-51	1-L	Crawford-26	Marshall-8	Billups-29	18,966
80	Apr. 11	W	NEW JERSEY	95-86	29-51	1-W	Curry-24	Blount/Rose-10	Martin-29	22,087*
81	Apr. 13	L	aMinnesota	95-119	29-52	1-L	Crawford-22	Crawford-6	Szczerbiak-44	18,171
82	Apr. 15	W	PHILADELPHIA	115-106	30-52	1-W	Crawford-33	Blount-8	Iverson-42	22,408*



LEFT TO RIGHT: (front row): Roger Mason, Jr., Jalen Rose, Trenton Hassell, Jay Williams, Jamal Crawford, Fred Hoiberg, Eddie Robinson, Rick Brunson. (middle row): Strength & Conditioning Coach Erik Helland, Equipment Manager John Ligmanowski, Lonny Baxter, Donyell Marshall, Dalibor Bagaric, Tyson Chandler, Eddy Curry, Corie Blount, Marcus Fizer, Assistant Athletic Trainer Eric Waters, Head Athletic Trainer Fred Tedeschi. (back row): Strength & Conditioning Assistant Jeff Macy, Scout Gar Forman, Director of European Scouting Ivica Dukan, Assistant Coach Pete Myers, Head Coach Bill Cartwright, Assistant Coach Bob Thornton, Assistant Coach Bill Berry, Assistant Coach/Advance Scout Mike Wilhelm, Special Assistant to Executive Vice President Basketball Operations B.J. Armstrong, Executive Vice President Basketball Operations Jerry Krause.

DRAFT: First Round, Jay Williams (Duke); second round, Roger Mason, Jr. (Virginia) and Lonny Baxter (Maryland).


RECORD: 30-52 (SIXTH PLACE)

REGULAR SEASON: Signed free agents Corie Blount (07/31/02), Donyell Marshall (08/16/02) and Rick Brunson (09/18/02) ... hired Assistant Coach Bob Thornton (07/08/02) and Assistant Coach/Advance Scout Mike Wilhelm (09/05/02) ... began the season 2-0 for the first time since the 1996-97 season ... garnered a franchise-worst 3-38 road record ... held a 19-game road losing streak from 11/02/02-01/18/03 ... Marcus Fizer suffered a torn ACL at Portland on 01/31/03 and was forced to miss the final 36 games of the season ... Roger Mason, Jr. missed the first 55 games of the season on the injured list while recovering from shoulder surgery ... appeared in a franchise-record nine overtime games (1-8) ... the team's 30-52 record qualified it for a fifth-consecutive NBA Lottery appearance.

PLAYOFFS: Failed to qualify.

HONORS: Tyson Chandler (Sophomore team) participated in the Schick Rookie Challenge at All-Star Weekend ... rookie Jay Williams was named the NBA's "got milk?" Rookie of the Month for Dec. ... Williams also (Freshman team) participated in the Schick Rookie Challenge at All-Star Weekend ... Eddy Curry led the league in field goal percentage with .585 shooting from the floor ... the Bulls drew an average of 19,617 fans through 41 home games (fifth in the NBA in attendance) and had 20 home crowds of 20.000 or more (14-6 record), including 12 sellouts.

GAME	DATE	W-L	OPPONENT	SCORE BULLS-OPP.	TOTAL RECORD	SK	BULLS HI. SCORER	BULLS HI. REBOUNDER	OPPONENT HI. SCORER	GAME ATTEN.
1	Oct. 29	L	WASHINGTON	74-99	0-1	1-L	Rose-15	Baxter/Pippen-7	Hughes-20	18,127
2 3	<i>Oct. 31</i> Nov. 1	W L	ATLANTA @Milwaukee	100-94 68-98	1-1 1-2	1-W 1-I	Curry-22 Crawford-17	Chandler-22 Chandler-14	Terry-24 Smith-19	15,300 18.717
4	Nov. 3	Ĺ	HOUSTON	66-98	1-3	2-L	Crawford-19	Chandler-17	Francis-19	17,792
5	Nov. 5	W	@Orlando	106-100	2-3	1-W	Crawford-29	Marshall-11	McGrady-23	12,576
6	Nov. 7	L	PHILADELPHIA	85-106	2-4	1-L	Curry-21	Curry-9	Iverson-33	22,378*
7	Nov. 8	W	@New Orleans	109-106	3-4	1-W	Rose-34	Curry-9	Davis-35	13,173
8 9	<i>Nov. 10</i> Nov. 12	L W	DENVER @Boston	97-105 89-82	3-5 4-5	1-L 1-W	Curry-20 Rose-20	Curry-9	Anthony-26	16,002 13,852
ย 10	NUV. 12 Nov. 13	Ľ	MINNESOTA	89-92 (OT)	4-0 4-6	1-W	Ruse-25	Curry-14 Curry/Marshall-9	James-18 Sprewell-27	21,722*
11	Nov. 15	ī	SEATTLE	90-98	4-7	2-L	Rose-19	Chandler-11	Lewis-27	22,411*
12	Nov. 18	L	@Phoenix	82-95	4-8	3-L	Gill-23	Marshall-10	Stoudemire-21	14,263
13	Nov. 21	L	@L.A. Lakers	94-101	4-9	4-L	Crawford-23	Marshall-11	Bryant-28	18,997
14	Nov. 23	L	@Sacramento	99-110	4-10	5-L	Crawford-19	Chandler-12	Stojakovic-21	17,317
15 16	Nov. 25 Nov. 26	L L	@Dallas @San Antonio	98-124 98-109	4-11 4-12	6-L 7-L	Chandler-17 Curry-19	Chandler/Fizer-6 Blount-9	Finley-28 Ginobili-17	19,993 16.771
17	Dec. 1	W	MILWAUKEE	97-87	5-12	1-W	Crawford-30	Je, Williams-10	Redd-26	17.140
18	Dec. 4	ĩ	@Philadelphia	82-83	5-13	1-L	Crawford-22	Davis-13	lverson-35	17.716
19	Dec. 6	L	NEW ORLEANS	91-97	5-14	2-L	Crawford-28	Davis-15	Armstrong-23	19,353
20	Dec. 8	L	SAN ANTONIO	82-96	5-15	3-L	Crawford-26	Davis-13	Ginobili-26	18,233
21 22	Dec. 12 Dec. 13	L W	@Milwaukee <i>INDIANA</i>	95-109 86-75	5-16 6-16	4-L 1-W	Fizer-19 Crawford/Hinrich-18	Curry-9 Fizer/Je. Williams-15	Redd-30 Artest-23	17,486 21.872*
23	Dec. 13 Dec. 16	W	ORLANDO	80-75 102-88	0-10 7-16	1-W 2-W	Gill-29	rizer/je. Williams-i5 Fizer-11	McGrady-26	21,872° 18.111
24	Dec. 17	ı"	aDetroit	73-77	7-17	1-L	Crawford-22	Davis-14	Hamilton-20	17,041
25	Dec. 20	Ĺ	CLEVELAND	87-95	7-18	2-L	Crawford-16	Je. Williams-14	James-32	22,282*
26	Dec. 22	L	UTAH	80-92	7-19	3-L	Gill-13	Je. Williams-11	Kirilenko-26	17,604
27	Dec. 23	L	@New Jersey	78-95	7-20	4-L	Hinrich-17	Davis-9	Jefferson-26	13,285
28 29	Dec. 26 Dec. 27	W	@Cleveland WASHINGTON	87-80 100-86	8-20 9-20	1-W 2-W	Crawford-30 Crawford-42	Davis-11 <i>Je. Williams-14</i>	James-18 Hughes-22	20,562
30	Dec. 21	Ľ	MIAMI	83-90	9-21	2-W 1-L	Hinrich-16	Je. Williams-16	nuynes-22 Odom-25	20,458 20,472
31	Dec. 30	ī	@Minnesota	93-98	9-22	2-L	Hinrich-17	Blount/Davis-7	Garnett-28	20.092
32	Jan. 2	W	aNew York	104-99	10-22	1-W	Crawford-28	Davis-10	Van Horn-25	19,763
33	Jan. 3	L	BOSTON	77-88	10-23	1-L	Crawford-16	Je. Williams-12	Pierce-33	22,315*
34	Jan. 5	W	PHOENIX	87-82	11-23	1-W	Hinrich-19	Je. Williams-15	Barbosa-27	16,720
35 36	Jan. 7 Jan. 9	L L	@Miami <i>Portland</i>	95-102 78-87	11-24 11-25	1-L 2-L	Dupree-18 Crawford-21	Dupree-9 Davis-15	Jones-27 Anderson-19	14,413 19,491
37	Jan. 10	W	NEW ORLEANS	89-84	12-25	1-W	Crawford-20	Davis-11	Davis-29	19,664
38	Jan. 13	ï	DETROIT	89-105	12-26	1-L	Hinrich-19	Je. Williams-11	Hamilton-24	17,295
39	Jan. 15	L	@Memphis	93-108	12-27	2-L	Crwfrd/Je. Williams-13	Je. Williams-9	Posey-23	12,239
40	Jan. 17	L	NEW YORK	96-101	12-28	3-L	Crawford/Curry-20	Curry-10	Houston-26	22,202*
41	Jan. 19	L	@Washington	83-93	12-29	4-L 5-I	Crawford-19	Davis-16	Hughes-25	15,407
42 43	Jan. 21 Jan. 23	L L	@Atlanta DALLAS	87-97 93-106	12-30 12-31	0-L 6-L	Gill/Robinson-17 <i>Hinrich-23</i>	Davis-8 Davis-12	Abdur-Rahim/Jackson-22 Nowitzki-26	10,568 18,761
44	Jan. 25	W	TORONTO	96-89	13-31	1-W	Crawford-27	Davis-14	Bosh-23	22,039*
45	Jan. 27	Ĺ	@L.A. Clippers	92-102	13-32	1-L	Robinson-17	Blount-9	Maggette-28	15,298
46	Jan. 28	L	@Denver	99-115	13-33	2-L	Curry-21	Blount/Robinson-5	White-24	15,420
47	Jan. 30	Ļ	@Golden State	81-101	13-34	3-L	Crawford-16	Je. Williams-9	Three Tied-15	18,413
48 49	Jan. 31 Feb. 2	L L	@Portland @Seattle	95-102 (OT) 97-109	13-35 13-36	4-L 5-L	Curry-27 Crawford-31	Davis-14 Je. Williams-7	Wallace-29 Allen-27	17,577 14.372
40 50	Feb. 4	W	aUtah	95-79	14-36	1-W	Curry-23	Curry-12	Stevenson-17	19,911
51	Feb. 6	Ü	aHouston	80-82	14-37	1-L	Curry-21	Davis-11	Yao-22	16.970
52	Feb. 10	L	INDIANA	84-103	14-38	2-L	Curry-23	Davis-9	Artest-26	17,908
53	Feb. 12	W	BOSTON	107-87	15-38	1-W	Crawford-27	Chandler-11	Mihm-14	18,620
54	Feb. 17	W	TORONTO	75-73	16-38	2-W	Crawford-25	Crawford/Davis-11	Carter-21	17,822
55 56	Feb. 20 Feb. 21	L	SACRAMENTO MEMPHIS	83-91 98-105	16-39 16-40	1-L 2-L	Crawford-23 Hinrich-25	Davis-12 Fizer-9	Stojakovic-24 Posey-27	20,172 22,076*
57	Feb. 25	Ĺ	DETROIT	88-107	16-41	3-L	Curry-19	Chandler-8	Hamilton-21	19,814
58	Feb. 26	ī	@Washington	87-95	16-42	4-L	Hinrich-23	Curry-10	Arenas-21	13,109
59	Feb. 28	W	GOLDEN STATE	87-81 (OT)	17-42	1-W	Crawford-27	Curry-14	Richardson-25	21,931*
60	Mar. 1	W	CLEVELAND	92-81	18-42	2-W	Hinrich-22	Chandler/Williams-10	Ilgauskas-19	19,203
61 62	Mar. 3 Mar. 6	L L	@New Orleans @Philadelphia	97-100 (OT) 88-97	18-43 18-44	1-L 2-L	Crawford-34 Curry-24	Chandler-11 Davis-10	Mashburn-27 Thomas-27	14,071 20.647
63	Mar. 9	Ĺ	PHILADELPHIA	81-89	18-45	3-L	Crawford/Curry-18	Johnson-14	Thomas-22	20,047 18.649
64	Mar. 10	ī	@Detroit	65-98	18-46	4-L	Gill-12	Johnson-14	Billups-19	22,076
65	Mar. 12	L	@New Jersey	76-88	18-47	5-L	Crawford-25	Chandler-13	Jefferson-27	18,126
66	Mar. 13	L	L.A. LAKERS	81-88	18-48	6-L	Curry-16	Chandler-16	Bryant-35	23,067*
67	Mar. 16	L	@Cleveland	87-111	18-49	7-L	Crawford-17	Chandler-9	llgauskas-24	17,776
68 69	Mar. 19 <i>Mar. 20</i>	W	@Toronto NEW YORK	96-91 87-81	19-49 20-49	1-W 2-W	Curry-28 Crawford/Curry-25	Davis-14 Curry-14	Garter-3U K. Thomas-17	19,348 21,465
70	Mar. 22	Ľ	@Indiana	77-101	20-43	1-L	Curry-13	Chdler/Dup/Will6	Miller-17	14,676
71	Mar. 23	Ĺ	NEW JERSEY	81-84	20-51	2-L	Crawford-34	Chandler/Johnson-6	Jefferson-20	21,291
72	Mar. 26	L	MILWAUKEE	105-115	20-52	3-L	Pargo-34	Johnson-8	Smith-23	21,246
73	Mar. 27	Ļ	@Atlanta	88-97	20-53	4-L	Fizer-15	Johnson-8	Jackson-27	12,466
74	Mar. 29	L	@Miami	96-105	20-54	5-L	Hinrich-20	Johnson-12	C. Butler-30	16,500
75 76	Mar. 31 <i>Apr. 2</i>	W	@Orlando L.A. CLIPPERS	109-91 114-110 (0T)	21-54 22-54	1-W 2-W	Crawford-27 Curry-27	Dupree/Johnson-7 Davis-17	Howard-26 Maggette-34	13,017 19,443
70 77	Apr. 2 Apr. 3	L L	L.A. GLIPPERS MIAMI	114-110 (U1) 83-97	22-54 22-55	2-W 1-L	Curry-20	Davis-11	mayyette-34 Jones-21	19,443 17,764
78	Apr. 7	Ĺ	@New York	82-96	22-56	2-L	Curry-17	Davis-11	Hardaway-21	19,763
79	Apr. 9	L	ATLANTA	101-116	22-57	3-L	Hinrich-29	Johnson-12	Jackson-36	21,184
80	Apr. 11	W	@Toronto	114-108 (OT)	23-57	1-W	Crawford-50	Curry/Fizer-12	Rose-32	17,362
81 82	Apr. 12 Apr. 14	<i>L</i> L	ORLANDO @Indiana	84-93 96-101	23-58 23-59	1-L 2-L	Fizer-30 Crawford-31	Fizer-20 Fizer-16	Howard-38 Harrington-22	19,778 16,074
UL	ярт. 14	L	aIndiana	au-iul	20-00	4-L	oraminia-91	11261-10	nannyon-22	10,074



LEFT TO RIGHT: (front row): Scottie Pippen, Ronald Dupree, Kendall Gill, Kirk Hinrich, Jamal Crawford, Jannero Pargo, Eddie Robinson, (middle row): Linton Johnson III, Marcus Fizer, Antonio Davis, Eddy Curry, Tyson Chandler, Paul Shirley, Jerome Williams, Chris Jefferies. (back row): Equipment Manager John Ligmanowski, Assistant Athletic Trainer Eric Waters, Head Athletic Trainer Fred Tedeschi, Assistant Coach Pete Myers, Assistant Coach Ron Adams, Head Coach Scott Skiles, Assistant Coach Johnny Bach, Assistant Coach/Advance Scout Mike Wilhelm,

DRAFT: First round, Kirk Hinrich (Kansas); second round, Mario Austin (Mississippi State), Matt Bonner (Florida), Tommy Smith (Arizona State). The Bulls then conveyed Bonner's draft rights to Toronto for a future second-round pick.


RECORD: 23-59 (EIGHTH PLACE)

REGULAR SEASON: Signed free agents Scottie Pippen (07/20/03), Corie Blount (07/31/03) and Kendall Gill (08/20/03) ... hired Assistant Coaches Johnny Bach (07/15/03) and Ron Adams (07/16/03) ... relieved Bill Cartwright of his head coaching duties (11/24/03) ... hired Head Coach Scott Skiles (11/28/03) ... traded Lonny Baxter, Donyell Marshall and Jalen Rose to Toronto for Antonio Davis, Chris Jefferies and Jerome Williams (12/01/03) ... acquired Rick Brunson from Toronto for Roger Mason, Jr. (12/16/03) ... snapped a 26-game road losing streak vs. Western Conference teams with a 95-79 win at Utah (02/04/04) ... the team's 23-59 record qualified it for a sixth-consecutive NBA Lottery appearance.

PLAYOFFS: Failed to qualify.

HONORS: Kirk Hinrich (Freshman team) participated in the Schick Rookie Challenge at All-Star Weekend ... Hinrich also was named to the "got milk?" NBA All-Rookie First Team ... the Bulls drew an average of 19,736 fans through 41 home games (third in the NBA), including 11 sellouts ... the Bulls also hosted the seven largest crowds in the NBA that season, including a season-high draw of 23,067 versus the L.A. Lakers at the United Center (03/13/04).

GAME	DATE	W-L	OPPONENT	SCORE BULLS-OPP.	TOTAL RECORD	SK	BULLS HI. SCORER	BULLS HI. REBOUNDER	OPPONENT HI. SCORER	GAME Atten.
1	Nov. 5	L	NEW JERSEY	106-111 (20T)	0-1	1-L	Hinrich-34	Nocioni-14	Jefferson-26	20,117
2	Nov. 6	L	a Indiana	90-100	0-2	2-L	Deng-25	Chandler/Nocioni-7	Jackson-24	18,022
3	Nov. 9	L	PHOENIX	74-94	0-3	3-L	Deng-18	Cndler/Noci/Harr-8	Stoudemire-26	17,595
4 5	<i>Nov. 13</i> Nov. 16	L	LA CLIPPERS a Sacramento	96-97 106-113	0-4 0-5	4-L 5-I	Curry-20 Piatkowski-24	Chandler-13 Chandler-14	<i>Maggette-23</i> Stojakovic-29	21,764* 17.317
6	Nov. 10 Nov. 17	ì	a Golden State	85-98	0-6	6-L	Hinrich-15	Nocioni-9	Richardson-27	14,866
7	Nov. 19	Ĺ	@ Denver	81-99	0-7	7-L	Nocioni-22	Nocioni-6	Boykins-32	17,171
8	Nov. 21	L	@ LA Lakers	93-102	0-8	8-L	Hinrich-24	Curry-11	Bryant-29	18,997
9	Nov. 22	L	@ Phoenix	82-100	0-9	9-L	Gordon-20	Chandler/Curry-9	Marion/Stoudemire-21	15,285
10	Nov. 24	W	@ Utah	101-99	1-9	1-W	Gordon-22	Chandler-7	Kirilenko-20	18,563
11 12	Nov. 27 <i>Dec. 1</i>	W.	@ Cleveland LA LAKERS	74-96 92-84	1-10 2-10	1-L <i>1-W</i>	Curry-20 Curry/Deng-18	Chandler-9 Chandler-18	James-26 <i>Brvant-28</i>	19,763 18.524
13	Dec. 1	ï.	MIAMI	81-105	2-10	1-H	Hinrich-17	Chandler-9	Laettner-23	18,860
14	Dec. 4	ī	@ Washington	88-95	2-12	2-L	Nocioni-16	Chandler-21	Arenas-34	16,332
15	Dec. 6	L	SAN ANTONIO	75-91	2-13	3-L	Chandler-17	Chandler-12	Parker-17	16,353
16	Dec. 8	W	CLEVELAND	113-85	3-13	1-W	Gordon-21	Chandler/Curry-9	James-19	15,374
17	Dec. 10	L W	PHILADELPHIA	88-93	3-14	1-L 1-W	Deng-17	Griffin/Hinrich-6	Iverson-22	20,823
18 19	Dec. 11 Dec. 13	L L	MINNESOTA Dallas	99-88 93-94	4-14 4-15	1-W 1-L	Gordon-31 Curry-20	Chandler-16 Chandler-11	Cassell-17 Finley-27	20,782 16,191
20	Dec. 15	W	a Memphis	96-88	5-15	1-W	Curry-20	Chandler-11	Gasol-24	14,163
21	Dec. 16	W	MILWAUKEE	85-77	6-15	2-W	Hinrich-28	Chandler-10	Redd-22	14,403
22	Dec. 18	W	INDIANA	85-71	7-15	3-W	Curry-23	Curry-13	Tinsley-33	19,474
23	Dec. 20	W	PORTLAND	92-87	8-15	4-W	Gordon-23	Davis-12	Randolph-26	19,023
24	Dec. 22	W	a Detroit	89-82	9-15	5-W	Gordon-19	Chandler-11	Billups-32	22,076
25	Dec. 26	Ĺ	a Milwaukee	92-99	9-16	1-L	Gordon-19	Chandler-8	Redd-39	15,738
26 27	Dec. 28 Jan. 1	L W	NEW JERSEY Orlando	80-84 105-90	9-17 10-17	2-L 1-W	Hinrich-30 Curry-22	Chandler/Deng-8 Davis-9	Carter-25 Hill-16	22,903* 20,763
28	Jan. 1 Jan. 3	Ľ	DETROIT	80-87	10-17 10-18	1-W	Gordon-27	Chandler-14	Hamilton-28	20,703 18.523
29	Jan. 5	W	a New Orleans	95-89	11-18	1-W	Hinrich-19	Curry/Davis-9	Davis-21	13.369
30	Jan. 7	W	UTAH	84-78	12-18	2-W	Deng-22	Chandler-9	Giricek/Harpring-13	16,887
31	Jan. 8	W	BOSTON	102-91	13-18	3-W	Hinrich-22	Harrington-10	Pierce-20	18,932
32	Jan. 10	W	GOLDEN STATE	94-85	14-18	4-W	Harrington-20	Chandler-8	Claxton-24	17,032
33	Jan. 12	W	PHILADELPHIA	110-78	15-18	5-W	Gordon-31	Nocioni-8	Iverson-21	18,095
34 35	Jan. 15	W	NEW YORK	86-84 88-86	16-18	6-W 7-W	Curry-17	Chandler-10	Marbury-25	22,358*
36	Jan. 17 Jan. 19	W L	a New York a Boston	83-92	17-18 17-19	7-W 1-L	Deng-19 Curry-26	Hinrich-13 Chandler-14	Marbury-25 Pierce-28	19,040 13.109
37	lan. 21	W	ATLANTA	95-85	18-19	1-W	Hinrich-23	Davis-8	Walker-25	18,815
38	Jan. 22	W	a Detroit	100-89	19-19	2-W	Hinrich-24	Davis-8	Hamilton-32	22,076
39	Jan. 24	W	a Atlanta	107-82	20-19	3-W	Curry-19	Harrington-8	Harrington-18	11,659
40	Jan. 25	W	DENVER	111-107	21-19	4-W	Hinrich-23	Chandler-13	Anthony-32	18,911
41	Jan. 27	W	CHARLOTTE	101-93	22-19	5-W	Nocioni-17	Chandler-6	Rush-24	19,439
42	Jan. 29	L	BOSTON	97-101	22-20	1-L	Gordon-31	Davis-14	Davis-24	22,869*
43 44	Feb. 1 Feb. 5	L	a New Jersey a Miami	97-107 97-108	22-21 22-22	2-L 3-L	Hinrich-18 Gordon-25	Griffin-8 Deng-9	Carter-31 O'Neal-26	14,546 20.061
45	Feh. R	W	a Dallas	107-100	23-22	1-W	Deng-30	Chandler-15	Nowitzki-27	10.224
46	Feb. 9	Ü	a Houston	92-105	23-23	1-L	Hinrich-16	Chandler-20	McGrady-24	14,267
47	Feb. 13	W	a Minnesota	87-83	24-23	1-W	Gordon-21	Chandler-11	Sprewell-26	19,420
48	Feb. 15	W	SACRAMENTO	107-102	25-23	2-W	Curry-25	Curry-12	Miller-23	21,789*
49	Feb. 16	W	a Toronto	121-115	26-23	3-W	Hinrich-28	Chandler-8	Bosh-28	15,881
50	Feb. 22	W	MIAMI	105-101 (OT)	27-23	4-W	Gordon-29	Chandler-12	Wade-21	22,682*
51 52	Feb. 23 Feb. 25	L W	© Cleveland WASHINGTON	91-100 97-90	27-24 28-24	1-L <i>1-W</i>	Gordon-21 <i>Hinrich-26</i>	Chandler-7 Davis-10	llgauskas-33 Arenas-36	20,562 22,708*
53	Feb. 26	W	a Charlotte	94-90	29-24	2-W	Davis-20	Harrington-9	Okafor-26	17.495
54	Mar. 1	ï	HOUSTON	89-119	29-25	1-L	Curry-17	Harrington-9	McGrady-32	21,755*
55	Mar. 4	Ī	a San Antonio	99-102	29-26	2-L	Gordon/Harrington-20	Nocioni-7	Duncan-31	18,797
56	Mar. 5	L	a Milwaukee	87-95	29-27	3-L	Hinrich-24	Chandler-12	Mason-20	18,717
57	Mar.7	W	MILWAUKEE	90-85	30-27	1-W	Hinrich-17	Nocioni-8	Redd-26	20,042
58	Mar. 9	W	@ Portland	97-84	31-27	2-W	Curry-25	Chandler-13	Abdur-Rahim-22	14,251
59 60	Mar. 11 Mar. 13	W L	a Seattlea LA Clippers	100-97 78-83	32-27 32-28	3-W 1-L	Gordon-22 Curry-19	Curry-8 Curry-8	Lewis-27 Brand-20	17,072 19.060
<i>61</i>	Mar. 15	Ĺ	SEATTLE	93-99	32-29	2-L	Gordon-21	Davis-9	Lewis-30	21,762*
62	Mar. 16	ĩ	a New Jersev	84-100	32-30	3-L	Gordon/Nocioni-15	Chandler-14	Carter-30	14,244
63	Mar. 18	Ĺ	NEW ORLEANS	90-94	32-31	4-L	Hinrich-27	Chandler-15	Dickau/Magloire-17	22,217*
64	Mar. 19	W	@ Philadelphia	94-88	33-31	1-W	Harrington-24	Davis-9	Iverson-31	20,599
65	Mar. 21	W	ATLANTA	105-91	34-31	2-W	Curry-24	Chandler-13	Childress-17	21,945*
66	Mar. 23	W	@ Toronto	94-85	35-31	3-W	Curry-16	Chandler-11	Rose-30	16,974
67	Mar. 25	W	@ Boston	94-86	36-31	4-W	Curry-16	Chandler-10	Pierce/Walker-18	18,624
68 69	Mar. 26 Mar. 28	W	INDIANA MEMPHIS	100-96 94-86	37-31 38-31	5-W 6-W	Curry-27 Curry-25	Chandler/Pargo-7 Chandler-14	Jackson-34 Wells-30	22,755* 21,395*
70	Mar. 30	W	@ Charlotte	102-99	39-31	7-W	Gordon-35	Chandler-15	Wallace-23	12,606
71	Mar. 31	W	CLEVELAND	102-90 (OT)	40-31	8-W	Gordon-21	Chandler-14	Gooden-27	22,678*
72	Apr. 2	W	CHARLOTTE	112-97	41-31	9-W	Harrington-22	Chandler-15	Okafor-28	22,074*
73	Apr. 5	L	@ Miami	86-104	41-32	1-L	Gordon/Nocioni-14	Chandler/Griffin-8	Wade-39	20,206
74	Apr. 6	W	@ Orlando	102-101 (OT)	42-32	1-W	Hinrich-25	Chandler-22	Francis-28	13,847
75	Apr. 8	W	@ New York	102-94	43-32	2-W	Gordon-22	Chandler-9	Marbury-29	19,763
76	Apr. 9	W	TORONTO	110-97	44-32	3-W	Hinrich-25	Chandler-21	Rose-19	22,281*
77	Apr. 11	L	DETROIT Machington	84-85 (OT)	44-33	1-L	Hinrich-15 Cordon/Hinrigh 91	Chandler-16	Billups-28	22,233* 10 101
78 79	Apr. 13 <i>Apr. 15</i>	W L	Washington ORLANDO	82-93 117-77	44-34 45-34	2-L 1-W	Gordon/Hinrich-21 Duhon/Grdn/Nocni-17	Davis-10 Chandler-14	Hughes-23 <i>Francis-16</i>	18,181 22,442*
80	Apr. 16	W	a Atlanta	114-105	4 3-34 46-34	2-W	Duhon-24	Chandler-11	Delk-18	19.445
81	Apr. 19	W	NEW YORK	92-91	47-34	3-W	Hinrich-34	Nocioni-8	Crawford-24	22,276*
82	Apr. 20	Ĺ	@ Indiana	83-85	47-35	1-L	Pargo-17	Harrington-9	O'Neal-21	18,345



LEFT TO RIGHT: (front row): Adrian Griffin, Chris Duhon, Ben Gordon, Kirk Hinrich, Jannero Pargo, Frank Williams, (middle row): Luol Deng, Eric Piatkowski, Othella Harrington, Jared Reiner, Tyson Chandler, Eddy Curry, Antonio Davis, Andrés Nocioni . (back row): Equipment Manager John Ligmanowski, Strength and Conditioning Coach Erik Helland, Assistant Coach/Advance Scout Mike Wilhelm, Assistant Coach Pete Myers, Assistant Coach Ron Adams, Head Coach Scott Skiles, Assistant Coach Jim Boylan, Head Athletic Trainer Fred Tedeschi, Assistant Athletic Trainer Marc Boff, Assistant Strength and Conditioning Coach Jeff Macv.

DRAFT: First round, Ben Gordon (Connecticut): second round, Jackson Vroman (Iowa State), Chris Duhon (Duke), The Bulls then traded the rights to Vroman, a future first-round pick and cash to Phoenix for No. 7 pick Luol Deng (Duke).


RECORD: 47-35 (SECOND PLACE)

REGULAR SEASON: Re-signed Jamal Crawford and traded him and Jerome Williams to New York in exchange for Othella Harrington, Dikembe Mutombo, Cezary Trybanski and Frank Williams (08/08/04) ... signed free agents Andrés Nocioni (08/11/04) and Jared Reiner (09/30/04) ... acquired Adrian Griffin, Eric Piatkowski and Mike Wilks from Houston in exchange for Dikembe Mutombo (09/08/04) ... Scottie Pippen retired (10/05/04) ... attempted a franchise record 34 three-pointers in season-opening double-overtime loss to New Jersey at the United Center (11/05/04) ... started the season O-9, tying the franchise record for worst start in club history (ties 1967-68 start) ... NBA's best record of 13-3 during Jan. 2005 ... held a franchise record 26-consecutive opponents under 100 points ... had four streaks of at least five wins, including a season-high nine game winning streak ... held opponents to a franchise record and NBA-best .422 from the floor ... sixth team in NBA history to fall 11 games below .500 during the regular season and rebound to finish with a winning record (also 1976-77 Bulls).

PLAYOFFS: Qualified for first time since 1998 ... eliminated in first round by Washington (2-4).

HONORS: Ben Gordon became first rookie to be named NBA's Sixth Man of the Year ... Gordon (Freshman team), Luol Deng (Freshman team) and Kirk Hinrich (Sophomore team) participated in the "got milk?" Rookie Challenge during All-Star Weekend ... Gordon named Eastern Conference "got milk?" Rookie of the Month for Jan., Feb. and March ... Scott Skiles named Eastern Conference Coach of the Month for Jan. ... Gordon and Deng were also named to the "got milk?" NBA All-Rookie First Team ... the Bulls finished second in the NBA in attendance (averaged 20,204) and hosted 19 sellouts at the United Center, including 11 consecutive sellouts to close the regular season.

GAME	DATE	W-L	OPPONENT	SCORE BULLS-OPP.	TOTAL RECORD	SK	BULLS HI. SCORER	BULLS HI. REBOUNDER	OPPONENT HI. SCORER	GAME Atten.
1	Nov. 2	W	CHARLOTTE	109-105 (OT)	1-0	1-W	Duhon-18	Chandler-11	Wallace-28	19,251
2	Nov. 5	L	@New Jersey	99-100	1-1	1-L	Hinrich-26	Deng-9	Carter/Jefferson-28	16,898
3	Nov. 7	L	SAN ANTONIO	95-104 (OT)	1-2	2-L	Deng-19	Sweetney-13	Duncan-24	21,827*
4 5	Nov. 9 Nov. 12	W	GOLDEN STATE Utah	85-84 103-98	2-2 3-2	1-W 2-W	Hinrich-23 Deng-21	Chandler/Sweetney-9 Chandler-11	Davis-17 Okur-33	19,723 22.272*
6	Nov. 12	L	@Golden State	82-100	3-2 3-3	2-w 1-L	Nocioni-17	Chandler-9	Richardson-32	16,454
7	Nov. 16	Ĺ	@Portland	93-96	3-4	2-L	Sweetney-24	Sweetney-14	Randolph-22	12,368
8	Nov. 18	L	@Seattle	84-98	3-5	3-L	Deng-16	Sweetney-11	Allen/Lewis-27	16,429
9	Nov. 20	W	@L.A. Lakers	96-93	4-5	1-W	Duhon-21	Chandler-15	Bryant-43	18,997*
10	Nov. 25	W	@San Antonio	106-99	5-5	2-W	Gordon-19	Chandler-12	Duncan-24	18,797*
11 12	Nov. 26 <i>Nov. 29</i>	W	@Houston <i>ORLANDO</i>	94-89 85-76	6-5 7-5	3-W 4-W	Gordon-18 Deng-21	Nocioni-8 Nocioni-11	Yao-30 <i>Turkoglu-20</i>	18,005* 21,921 *
13	Nov. 30	ľ.	aNew York	101-109	7-6	1-L	Gordon-28	Songaila-6	Crawford-28	17.909
14	Dec. 2	W	@Boston	106-101	8-6	1-W	Deng-28	Chandler-16	Pierce-43	14,393
15	Dec. 3	L	DETROIT	79-92	8-7	1-L	Deng-18	Deng-9	R. Wallace-26	21,875*
16	Dec. 5	L	DALLAS	94-102	8-8	2-L	Gordon-26	Chandler/Sweetney-7	Nowitzki-35	21,733*
17	Dec. 7	W	@Orlando	102-93	9-8	1-W	Pargo-23	Deng-10	Howard-17	12,702
18 19	<i>Dec. 9</i> Dec. 10	L W	L.A. LAKERS aWashington	80-93 118-111	9-9 10-9	1-L 1-W	Hinrich-26	Sweetney-12	Bryant-23	22,410* 18,833
20	Dec. 13	Ľ	MIAMI	97-100	10-8 10-10	1-W	Duhon-24 <i>Hinrich-26</i>	Deng-12 Chandler-10	Arenas-42 O'Neal-30	19,129
21	Dec. 14	W	aToronto	105-94	11-10	1-W	Songaila-18	Deng-9	Bosh-25	16.169
22	Dec. 16	ï	@Detroit	82-110	11-11	1-L	Duhon-13	Chandler-8	R. Wallace-19	22,076*
23	Dec. 17	W	BOSTON	118-86	12-11	1-W	Sweetney-24	Sweetney-7	Davis-21	20,746
24	Dec. 20	L	CHARLOTTE	92-105	12-12	1-L	Duhon/Harrington-16	Chandler-8	Felton-21	21,768*
25	Dec. 22	L	CLEVELAND	100-108	12-13	2-L	Gordon-22	Nocioni-10	James-37	21,874*
26 27	Dec. 23 Dec. 26	L	@Memphis @Cleveland	77-95 91-102	12-14 12-15	3-L 4-L	Nocioni-14 Chdler/Duhon/Noc-15	Chandler-12 Chdlr/Noc/Sweet-7	Miller-27 James-32	15,917 20,562
28	Dec. 28	Ĺ	a Charlotte	80-93	12-13	4-L 5-L	Deng-18	Chandler-9	Ely-20	17,456
29	Dec. 31	Ĺ	PHOENIX	98-107 (OT)	12-17	6-L	Hinrich-25	Deng-14	Marion-28	22.165*
30	Jan. 2	Ĺ	MILWAUKEE	92-93	12-18	7-L	Gordon-28	Deng-10	Redd-29	20,968
31	Jan. 4	L	SEATTLE	97-101	12-19	8-L	Gordon-21	Duhon-9	Lewis-21	19,418
32	Jan. 6	W	@Milwaukee	105-91	13-19	1-W	Hinrich-18	Harrington-11	Redd-25	17,214
33	Jan. 7	W	MEMPHIS Toronto	111-82	14-19	2-W	Hinrich-26 Hinrich-25	Deng/Noc/Song-6	Burks-18	20,378
34 35	Jan. 9 Jan. 11	W L	aMinnesota	113-104 93-99	15-19 15-20	3-W 1-L	Nocioni-23	Nocioni/Sweetney-9 Nocioni-9	Bosh-26 Garnett-28	21,103 15,177
<i>36</i>	Jan. 14	Ĺ	INDIANA	89-91	15-21	2-L	Nocioni-15	Sweetney-11	Jackson-29	22.011*
37	Jan. 16	ī	DENVER	94-97	15-22	3-L	Hinrich-20	Deng-10	Anthony-39	21,793*
38	Jan. 18	W	NEW YORK	106-104 (OT)	16-22	1-W	Gordon-32	Sweetney-11	Crawford-19	21,268
39	Jan. 20	L	HOUSTON	108-109 (20T)	16-23	1-L	Deng-19	Songaila-10	McGrady-35	20,550
40	Jan. 21	W	@Indiana	101-89	17-23	1-W	Nocioni-20	Chandler-14	Jackson-21	18,345*
41	Jan. 25	W	@Toronto	104-88	18-23	2-W	Duhon-26	Chandler-8	Bosh-20	14,198
42 43	Jan. 27 Jan. 28	W	WASHINGTON ATLANTA	90-79 111-99	19-23 20-23	3-W 4-W	Gordon-26 Gordon-23	Chandler-20 Chandler-14	Arenas-23 Johnson-40	21,720* 21,175
44	Jan. 31	Ľ	@Dallas	94-98	20-23	1-L	Hinrich-28	Chandler-16	Howard-22	19,567*
45	Feb. 1	Ĺ	@New Orleans	95-100	20-25	2-L	Hinrich-20	Chandler-13	Paul-25	19.163*
46	Feb. 4	L	@Phoenix	101-118	20-26	3-L	Gordon-39	Chandler-12	Marion-26	18,422*
47	Feb. 6	L	@Utah	107-109 (OT)	20-27	4-L	Gordon-35	Chandler-11	Harpring-28	18,569
48	Feb. 8	W	@Denver	110-107	21-27	1-W	Gordon-30	Chandler-14	Anthony-31	15,038
49 50	Feb. 9 Feb. 12	L W	@Sacramento	80-98 97-91	21-28 22-28	1-L 1-W	Nocioni/Songaila-14 Hinrich/Pargo-17	Chandler-16 Chandler-10	Martin-23 Brand-29	17,317* 17,365
51	Feb. 14	Ľ	@L.A. Clippers SACRAMENTO	101-105 (OT)	22-29	1-L	Gordon-30	Chandler-15	Bibby-31	17,300 19,951
52	Feb. 16	W	PHILADELPHIA	117-84	23-29	1-W	Gordon-21	Sweetney-12	lverson-18	21,962*
53	Feb. 22	W	MILWAUKEE	97-91	24-29	2-W	Hinrich-26	Chandler-12	Redd-30	20,648
54	Feb. 24	L	DETROIT	87-95	24-30	1-L	Gordon-24	Chandler-11	Billups-17	22,442*
55	Feb. 25	L	@Philadelphia	102-108	24-31	2-L	Duhon-17	Allen/Chandler-8	Iverson-38	19,981
56	Feb. 28	W	MINNESOTA	111-100	25-31	1-W	Hinrich-30	Hinrich-13	Garnett-27	19,865
57 58	<i>Mar. 2</i> Mar. 3	L W	CLEVELAND aNew York	91-92 108-101	25-32 26-32	1-L 1-W	Hinrich-25 Hinrich-33	Chandler-15 Deng-15	James-33 Francis-18	20,726 19,763*
59	Mar. 5	Ľ	@Cleveland	72-91	26-33	1-L	Gordon-17	Deng-12	James-37	20,562*
60	Mar. 7	W	NEW JERSEY	95-87	27-33	1-W	Nocioni-24	Chandler-15	Krstić-29	20,837
61	Mar. 8	L	@Detroit	101-106	27-34	1-L	Gordon-28	Chandler-12	Billups-27	22,076*
62	Mar. 10	L	L.A. CLIPPERS	96-107	27-35	2-L	Hinrich-21	Deng-18	Cassell-32	21,975*
63	Mar. 11	W	@Atlanta	95-90	28-35	1-W	Deng-21	Chandler-12	Harrington-32	15,301
64	Mar. 14	W	PORTLAND	95-66 00-10-4	29-35	2-W	Gordon-23	Chandler-8	Randolph-25	20,604
65 66	Mar. 15 <i>Mar. 18</i>	L L	@Milwaukee <i>MIAMI</i>	88-104 84-85	29-36 29-37	1-L 2-L	Nocioni-25	Chandler/Nocioni-9 Nocioni-12	Simmons-26 Wade-15	14,879 22,439 *
67	Mar. 19	l	aWashington	104-113	29-37 29-38	2-L 3-L	Deng-19 Gordon-20	Deng/Schenscher-8	Arenas-29	15,319
68	Mar. 22	Ĺ	@Indiana	85-95	29-39	4-L	Nocioni-17	Nocioni-10	Jackson-24	14,632
69	Mar. 24	W	NEW ORLEANS	96-82	30-39	1-W	Gordon-25	Chandler-21	Paul-13	21,793*
70	Mar. 26	W	@Boston	101-97	31-39	2-W	Deng-20	Chandler-11	Pierce-24	18,624*
71	Mar. 28	L	ORLANDO	93-97	31-40	1-L	Nocioni-26	Nocioni-10	Nelson-24	21,838*
72	Mar. 31	W	@Charlotte	113-107	32-40	1-W	Nocioni-24	Nocioni-11	Jones-28	16,607
73	Apr. 1	W	BOSTON	100-94	33-40	2-W	Hinrich-25	Chandler/Nocioni-11 Nocioni-12	Szczerbiak-28 Jackson-22	21,799*
74 75	Apr. 4 Apr. 5	W	<i>INDIANA</i> @Philadelphia	102-96 99-92	34-40 35-40	3-W 4-W	Gordon-23 Gordon/Nocioni-21	Nocioni-12 Chandler-15	Jackson-22 Iverson-26	21,199 16,475
76	Арг. 8	Ľ	PHILADELPHIA	75-89	35-40	4-W 1-L	Nocioni-19	Chandler/Nocioni-10	Iverson-39	22,479*
77	Apr. 11	W	NEW JERSEY	104-101	36-41	1-W	Gordon-36	Nocioni-17	Carter-43	20,402
78	Apr. 12	W	@Atlanta	96-90	37-41	2-W	Gordon-19	Nocioni-11	J. Smith-22	17,203
79	Apr. 14	W	WASHINGTON	103-101	38-41	3-W	Gordon-32	Deng-8	Arenas-36	20,679
80	Apr. 16	W	@Miami	117-93	39-41	4-W	Deng-26	Nocioni-8	Walker-22	20,248*
81	Apr. 17	W	@Orlando	116-112 (OT)	40-41	5-W	Hinrich-26	Deng-11	Turkoglu-32	17,283*
82	Apr. 19	W	TORONTO	127-106	41-41	6-W	Gordon-24	Nocioni-11	Peterson/Villanueva-29	20,364



LEFT TO RIGHT: (front row): Andrés Nocioni, Chris Duhon, Ben Gordon, Kirk Hinrich, Jannero Pargo, Eddie Basden, (middle row): Luol Deng, Darius Songaila, Malik Allen, Luke Schenscher, Tyson Chandler, Othella Harrington, Michael Sweetney, Eric Piatkowski. (back row): Equipment Manager John Ligmanowski, Strength and Conditioning Coach Erik Helland, Assistant Coach/Advance Scout Mike Wilhelm. Assistant Coach Pete Myers. Assistant Coach Ron Adams. Head Coach Scott Skiles. Lead Assistant Coach Jim Boylan, Head Athletic Trainer Fred Tedeschi, Assistant Athletic Trainer Marc Boff, Assistant Strength and Conditioning Coach Jeff Macy. Inset: Randy Livingston.

DRAFT: No selections in the 2005 NBA Draft.


RECORD: 41-41 (FOURTH PLACE)

REGULAR SEASON: Re-signed head coach Scott Skiles (06/16/05) ... signed free agents Eddie Basden (08/09/05), Malik Allen (09/02/05) and Darius Songaila (09/23/05) and re-signed Othella Harrington (08/24/05). Tyson Chandler (09/21/05) and Jannero Pargo (10/03/05) ... matched Toronto's contract offer for Chris Duhon (08/15/05) ... re-signed Eddy Curry and traded him and Antonio Davis to New York in exchange for Michael Sweetney, Tim Thomas, Jermaine Jackson, a conditional first round draft pick and two second round draft picks (10/04/05) ... exercised the fourth-year option on Kirk Hinrich (10/24/05) ... retired Scottie Pippen's No. 33 (12/09/05) ... Ben Gordon hit nine 3FG at Phoenix (02/04/06), a franchise record and an NBA season-high ... Gordon then went a perfect 9-of-9 on 3FG against Washington (04/14/06), tving his own franchise record for 3FGM in a game and matching the all-time NBA record for most 3FGM in a game without a miss ... team set franchise overtime records for most points scored (20), free throws made (14) and free throws attempted (16) at Orlando (04/17/06) ... held opponents to an NBA-best .426 - the second-consecutive season the team held the league's top defensive field goal percentage ... closed the regular season winning 12 of their final 14 games, including a season-high six game winning streak to end the season ... posted an NBA-best 9-1 mark during the month of April.

PLAYOFFS: Qualified for the second straight season ... eliminated in first round by Miami (2-4).

HONORS: Deng, Gordon and Nocioni (all Sophomore Team) participated in the T-Mobile Rookie Challenge during All-Star Weekend ... Gordon named Eastern Conference Player of the Week for games played April 10-16 ... Scott Skiles named Eastern Conference Coach of the Month for April ... for the second-consecutive season, the Bulls finished second in the NBA in attendance (averaged 21,188) and hosted 20 regular season sellouts at the United Center.

GAME	DATE	W-L	OPPONENT	SCORE BULLS-OPP.	TOTAL RECORD	SK	BULLS HI. SCORER	BULLS HI. Rebounder	OPPONENT HI. SCORER	GAME ATTEN.
1	Oct. 31	W	@Miami	108-66	1-0	1-W	Hinrich-26	Nocioni/Wallace-11	Wade-25	20,229*
2	Nov. 1	L	@Orlando	94-109	1-1	1-L	Gordon-24	Wallace-5	Howard-27	17,451*
3	Nov. 3	L	SACRAMENTO	88-89	1-2	2-L	Deng-29	Wallace-13	Martin-30	22,454*
4	Nov. 6	W	MILWAUKEE	110-85	2-2	1-W	Gordon-37	Brown-11	Redd-30	21,715*
5	Nov. 9	L	@Cleveland	94-113	2-3	1-L	Hinrich-20	Brown-6	Gooden-20	19,947*
6	Nov. 11	W	INDIANA	89-80	3-3	1-W	Hinrich-23 Hinrich-25	Wallace-18	Harrington-19	22,555*
7 8	Nov. 14 Nov. 16	L	@Dallas @Houston	99-111 100-101	3-4 3-5	1-L 2-I	Gordon-37	Deng-10 Hinrich-7	Nowitzki-31 McGrady-21	20,274* 16.764
9	Nov. 17	L I	aSan Antonio	83-100	3-6	2-L 3-I	Gordon-21	Wallace-10	Duncan-21	18,797*
10	Nov. 17 Nov. 19	Ĺ	@L.A. Lakers	72-82	3-7	0-L 4-l	Nocioni-30	Wallace-12	Odom-23	18,997*
11	Nov. 21	Ĺ	a Denver	109-113	3-8	5-L	Hinrich-28	Wallace-16	Smith-36	16,172
12	Nov. 24	Ĺ	@Philadelphia	108-123	3-9	6-L	Deng-28	Nocioni-10	lverson-26	16.795
13	Nov. 25	W	a New York	106-95	4-9	1-W	Deng-24	Deng-9	Crawford-26	19.763*
14	Nov. 28	W	NEW YORK	102-85	5-9	2-W	Gordon-23	Wallace-12	Curry-24	22,272*
15	Dec. 1	W	@NOK Hornets	111-108	6-9	3-W	Nocioni-31	Nocioni-13	Butler-33	19,164*
16	Dec. 2	W	WASHINGTON	112-94	7-9	4-W	Gordon-28	Thomas-10	Butler-21	22,180*
17	Dec. 4	W	BOSTON	100-82	8-9	5-W	Nocioni-20	Nocioni-7	Allen-20	21,794*
18	Dec. 6	W	PHILADELPHIA	121-94	9-9	6-W	Gordon-31	Deng-10	Iverson-25	21,908*
19	Dec. 8 Dec. 9	W	TORONTO Minnesota	93-90	10-9	7-W	Deng-25	Nocioni-14	Garbajosa-17	21,797*
20 21	иес. 9 Dec. 11	L W	MINNESU IA INDIANA	81-91 106-91	10-10 11-10	1-L 1-W	Gordon-21 Gordon-23	Wallace-11 Wallace-13	Garnett-18	22,011* 21.764*
22	Dec. 13	W	SEATTLE	99-84	11-10 12-10	1-W 2-W	Gordon-27	Wallace-20	Granger/Tinsley-21 Lewis-18	21,764*
23	Dec. 15	W	MILWAUKEE	117-111	13-10	2-W	Hinrich-21	Wallace-27	Redd-32	21,972*
24	Dec. 16	W	a Atlanta	106-104 (OT)	14-10	4-W	Hinrich/Nocioni-24	Wallace-15	Johnson/M.Williams-23	17.236
25	Dec. 19	W	L.A. LAKERS	94-89	15-10	5-W	Deng-23	Deng-12	Bryant-19	22,761*
26	Dec. 22	L	@New York	92-103	15-11	1-L	Gordon-27	Wallace-10	Crawford-30	19,763*
27	Dec. 23	W	CHARLOTTE	115-76	16-11	1-W	Gordon-23	Nocioni-11	Ely-13	22,093*
28	Dec. 26	L	@Minnesota	98-100	16-12	1-L	Gordon-27	Deng/Nocioni-8	Garnett-26	16,294
29	Dec. 27	W	MIAMI	109-103	17-12	1-W	Gordon-40	Deng/Wallace-11	Williams-28	22,946*
30	Dec. 29	W	@Toronto	107-97	18-12	2-W	Deng-25	Wallace-10	Ford-20	19,800*
31	Dec. 30	W	CLEVELAND	103-96	19-12	3-W	Deng-32	Brown-10	James-33	22,965*
32 33	Jan. 2 Jan. 5	L L	PHOENIX aNew Jersev	96-97 86-91	19-13 19-14	1-L 2-l	Gordon-41 Deng-22	Wallace-14 Deng/Wallace-11	Stoudemire-24 Carter-21	22,853* 18.569
34	Jan. 6	W	DETROIT	106-89	20-14	2-L 1-W	Deng-30	Wallace-14	Hamilton-27	22,865*
35	Jan. 8	ï	HOUSTON	77-84	20-15	1-L	Gordon-24	Nocioni-11	McGrady-31	21,983*
36	Jan. 10	ī	aWashington	103-113	20-16	2-L	Hinrich-33	Wallace-16	Butler-26	20.173
37	Jan. 11	L	NEW JERSEY	83-86	20-17	3-L	Nocioni-28	Deng/Nocioni-8	Kidd-23	21,931*
38	Jan. 13	W	MEMPHIS	111-66	21-17	1-W	Gordon-24	Sweetney-11	Gasol-16	22,104*
39	Jan. 15	W	SAN ANTONIO	99-87	22-17	2-W	Hinrich-23	Nocioni-11	Ginobili-22	22,218*
40	Jan. 17	W	@Milwaukee	99-90	23-17	3-W	Nocioni-21	Wallace-10	Ilyasova-22	14,386
41 42	Jan. 20 Jan. 22	L L	UTAH @Indiana	85-95 91-98	23-18 23-19	1-L 2-L	Gordon-23	Brown/Wallace-9	Okur-21 O'Neal-22	22,351* 13.233
42 43	Jan. 22	W	ATLANTA	91-86	24-19	2-L 1-W	Gordon-31 Deng-18	Deng-8 Brown-9	Johnson-29	13,233 22,390 *
44	Jan. 25	w	DALLAS	96-85	25-19	2-W	Gordon-30	Wallace-17	Nowitzki-28	21.822*
45	Jan. 27	W	MIAMI	100-97	26-19	3-W	Gordon-34	Wallace-15	Wade-24	22,951*
46	Jan. 31	L	@L.A. Clippers	98-110	26-20	1-L	Hinrich-25	Deng-9	Brand-26	18,390
47	Feb. 2	W	@Seattle	107-101	27-20	1-W	Deng-27	Deng-12	Allen-29	16,291
48	Feb. 3	W	@Portland	88-86	28-20	2-W	Gordon-33	Wallace-12	Randolph-27	19,980*
49	Feb. 5	L	@Utah	95-100	28-21	1-L	Hinrich-26	Wallace-11	Okur-20	19,911*
50	Feb. 8	L	@Sacramento	77-86	28-22	2-L	Deng-20	Wallace-13	Martin-29	17,317*
51 52	Feb. 9 Feb. 11	L W	@Golden State @Phoenix	121-123 (OT) 116-103	28-23 29-23	3-L 1-W	Gordon-24	Wallace-17 Deng-12	Harrington-24 Barbosa/Stoudemire-26	18,168 18.422*
52 53	Feb. 13	Ľ	TORONTO	111-112	29-24	1-W	Deng/Hinrich-29 Deng-30	Wallace-13	Barbusa/Siudueiiiiie-26 Bosh-25	21.776*
54	Feh. 14	Ĺ	aCharlotte	85-100	29-24	2-L	Gordon-20	Deng/Wallace-9	Wallace-32	14,908
55	Feb. 20	W	ATLANTA	106-81	30-24	1-W	Duhon-17	Wallace-14	Childress-16	21,849*
56	Feb. 22	W	@Cleveland	84-78	31-25	2-W	Deng-18	Wallace-19	James-29	20,562*
57	Feb. 23	W	WASHINGTON	105-90	32-25	3-W	Deng-32	Wallace-12	Arenas-36	22,618*
58	Feb. 25	L	@Detroit	93-95	32-26	1-L	Gordon-21	Brown-12	Hamilton-22	22,076*
59	Feb. 26	L	ORLANDO	87-94	32-27	2-L	Gordon-32	Wallace-8	Howard-21	22,031*
60	Feb. 28	W	GOLDEN STATE Nok Hornets	113-83	33-27	1-W	Gordon-22	Wallace-9	Azubuike-23 Paul-16	21,814*
61 62	Mar. 2 Mar. 4	W	aMilwaukee	104-93 126-121 (OT)	34-27 35-27	2-W 3-W	Gordon-27 Gordon-48	Deng/Thomas/Wallace-7 Wallace-12	Redd-52	22,056* 18,134
63	Mar. 7	L	@Miami	103-70	35-28	0-W	Gordon-14	Wallace-9	O'Neal-24	19,600*
64	Mar. 8	W	aOrlando	100-76	36-28	1-W	Gordon-25	Deng-14	Howard-17	17.451*
65	Mar. 11	W	a Boston	94-78	37-28	2-W	Hinrich-26	Wallace-14	Green-15	16.602
66	Mar. 13	W	BOSTON	95-87	38-28	3-W	Thomas-23	Wallace-16	Pierce-24	22,396*
67	Mar. 14	W	@Philadelphia	88-87	39-28	4-W	Deng-20	Wallace-11	Iguodala-19	14,855
68	Mar. 17	L	@Memphis	103-104	39-29	1-L	Gordon-33	Thomas/Wallace-8	Miller-25	14,793
69	Mar. 20	L	L.A. CLIPPERS	89-103	39-30	2-L	Hinrich-29	Wallace-16	Mobley-25	22,426*
70	Mar. 22	W	DENVER	109-108	40-30	1-W	Gordon-25	Deng-14	Iverson-31	22,646*
71	Mar. 25	W	@Indiana	92-90	41-30	2-W	Gordon-31	Wallace-14	O'Neal-39	18,165*
72	Mar. 26	W	PORTLAND	100-89	42-30	3-W	Deng-38 Cordon 35	Wallace-16	Aldridge-20	21,834*
73 74	Mar. 29 Mar. 31	W L	DETROIT CLEVELAND	83-81 108-112 (OT)	43-30 43-31	4-W 1-L	Gordon-25 Gordon-37	Wallace-19 Wallace-12	Prince-26 James-39	22,243* 22,960*
7 4 75	mar. 31 Apr. 1	W	@Atlanta	108-112 (01) 105-97	43-31 44-31	1-L 1-W	Deng-30	Brown/Wallace-9	Smith-24	22 ,960 ° 17,687
76	Apr. 4	W	@Detroit	106-88	45-31	2-W	Hinrich-29	Sefolosha-10	Billups-17	22,076*
77	Apr. 6	w	NEW JERSEY	105-74	46-31	3-W	Gordon-27	Deng-12	Carter-21	22,612*
78	Apr. 8	Ĺ	a Toronto	89-103	46-32	1-L	Gordon-27	Deng/Gordon-7	Parker-27	19,800*
79	Apr. 10	W	NEW YORK	98-69	47-32	1-W	Gordon-23	Wallace-10	Robinson-24	22,296*
80	Apr. 13	W	CHARLOTTE	100-81	48-32	2-W	Gordon-20	Wallace-12	Herrmann-14	22,340*
81	Apr. 15	W	@Washington	101-68	49-32	3-W	Gordon-30	Thomas/Wallace-10	Stevenson-13	20,173*
82	Apr. 18	L	@New Jersey	106-97	49-33	1-L	Hinrich-20	Deng-11	Carter-24	15,108



LEFT TO RIGHT: (front row): Adrian Griffin, Andrés Nocioni, Chris Duhon, Ben Gordon, Kirk Hinrich, Luol Deng, Andre Barrett. (middle row): Malik Allen, Michael Sweetnev, P.J. Brown, Ben Wallace, Martynas Andriuskevicius, Viktor Khryapa, Tyrus Thomas, Thabo Sefolosha. (back row): Equipment Manager John Ligmanowski, Strength and Conditioning Coach Erik Helland, Assistant Coach Ron Adams, Assistant Coach/Advance Scout Mike Wilhelm, Assistant Coach Pete Myers, Head Coach Scott Skiles, Lead Assistant Coach Jim Boylan, Head Athletic Trainer Fred Tedeschi, Assistant Athletic Trainer Marc Boff, Assistant Strength and Conditioning Coach Michael Irr.

DRAFT: First round, LaMarcus Aldridge (Texas), Rodney Carney (Memphis). The Bulls then traded the rights to Aldridge to Portland for No. 4 pick Tyrus Thomas (LSU) and Viktor Khrvapa. The Bulls also traded the rights to Carney, along with New York's 2007 second-round pick and cash, to Philadelphia for No. 13 pick Thabo Sefolosha (Switzerland).


RECORD: 49-33 (THIRD PLACE)

REGULAR SEASON: Named Jim Paxson Consultant (07/05/06) ... waived Othella Harrington (07/07/06). Howard Eisley (07/21/06) and Luke Schenscher (10/30/06) ... signed free agents Ben Wallace (07/13/06) and Adrian Griffin (07/31/06) ... acquired P.J. Brown and J.R. Smith from New Orleans/Oklahoma City in exchange for Tyson Chandler (07/14/06) ... traded J.R. Smith to Denver in exchange for Howard Eisley and two future second-round draft picks (07/20/06) ... acquired Martynas Andriuskevicius from Cleveland in exchange for Eddie Basden (08/18/06) ... named Michael Irr Assistant Strength Coach, Casey Owens Video Coordinator and Adam Tatalovich as Assistant Video Coordinator (08/23/06) ... picked up fourth-year options on Luol Deng, Ben Gordon and Viktor Khrvapa (10/24/06) ... signed Kirk Hinrich to a multi-year extension (10/31/06) ... on opening night at Miami, the Bulls beat the defending champion Heat 108-66, marking the worst opening night defeat for a defending NBA champion in league history ... after starting the season 3-9, the Bulls won 12 of their next 13 games, including streaks of seven and five games ... team posted a 7-1 mark during its longest homestand in franchise history ... team finished with 49 wins in the regular season, the most since the 1998 championship season ... Luol Deng became the 15th player in team history to start all 82 games in a single season ... the Bulls finished second in the NBA in 3FG% (.388) and in opponent FG% (.435).

PLAYOFFS: Qualified for the third straight season ... defeated defending champion Miami 4-0 in the first round ... eliminated in the Eastern Conference Semifinals by Detroit 2-4.

HONORS: Tyrus Thomas competed in the 2007 Sprite Slam Dunk competition at All-Star Weekend in Las Vegas ... Ben Gordon also participated in the All-Star festivities, as he teamed with Bulls great Scottie Pippen and Candice Dupree of the WNBA's Chicago Sky in the Haier Shooting Stars Competition ... Ben Gordon was twice named Eastern Conference Player of the Week (01/29/07 and 04/16/07) ... Ben Wallace and Kirk Hinrich were each named to the All-Defensive Second Team ... Luol Deng was named recipient of the 2006-07 Sportsmanship Award ... Tyrus Thomas was selected to the 2007 T-Mobile NBA All-Rookie Second Team ... the Bulls averaged a league-leading 22.253 per home game and sold out all 41 regular season games and all five playoff games, to extend the franchise's sellout streak to 49 straight games.

GAME		W-L	OPPONENT	SCORE BULLS-OPP.	TOTAL RECORD	SK	BULLS HI. SCORER	BULLS HI. Rebounder	OPPONENT HI. SCORER	GAME ATTEN.
1	Oct. 31 <i>Nov. 2</i>	L	a New Jersey	103-112 (OT)	0-1 0-2	1-L 2-L	Gordon-27 Gordon-25	Deng-11	Jefferson-29	17,342 22,034*
2 3	Nov. 2 Nov. 3	L L	PHILADELPHIA a Milwaukee	85-96 72-78	U-2 0-3	2-L 3-L	Gordon-25 Gordon-15	Thomas-12 Smith-10	<i>Miller-25</i> Redd-27	22,034* 18.717*
4	Nov. 6	Ĺ	L.A. CLIPPERS	91-97	0-4	4-L	Deng-22	Deng-8	Moblev-33	21.742*
5	Nov. 8	W	DETROIT	97-93	1-4	1-W	Thomas-19	Thomas-14	Wallace-36	21,797*
6	Nov. 10	L	TORONTO	71-101	1-5	1-L	Nocioni-20	Sefolosha-6	Delfino-16	22,467*
7	Nov. 15	L	@ Phoenix	102-112	1-6	2-L	Gordon-24	Wallace-10	Barbosa-25	18,422*
8 9	Nov. 17 Nov. 18	W L	@ L.A. Clippers @ L.A. Lakers	92-73 78-106	2-6 2-7	1-W 1-L	Gordon-25 Gordon-20	Wallace-13 Wallace-R	Kaman-21	17,535
9 10	Nov. 20	L L	a c.a. cakers a Denver	91-112	2-1 2-8	1-L 2-L	Noah-16	Wallace-12	Bryant-18 Anthony-26	18,997* 17,106
11	Nov. 24	Ĺ	a New York	78-85	2-9	3-L	Nocioni-23	Wallace-12	Curry-21	19,763*
12	Nov. 25	Ĺ	a Toronto	78-93	2-10	4-L	Deng-21	Deng-9	Calderon-19	19,800*
13	Nov. 27	W	ATLANTA	90-78	3-10	1-W	Deng-22	Thomas/Wallace-12	J. Johnson-21	21,826*
14	Dec. 1	W	CHARLOTTE	111-95	4-10	2-W	Gordon-34	Wallace-19	Richardson-22	21,729*
15 16	<i>Dec. 3</i> Dec. 5	L W	DALLAS a Charlotte	98-103 91-82	4-11 5-11	1-L 1-W	Nocioni-30 Deng-30	Duhon-9 Nocioni-11	Jo. Howard-27 Wallace-22	21,780* 13.227
17	Dec. 7	W	a Detroit	98-91	6-11	2-W	Nocioni-22	Smith-14	Billups-27	22,076*
18	Dec. 8	ï	BOSTON	81-92	6-12	1-L	Nocioni-18	Wallace-14	R. Allen-21	22,778*
19	Dec. 11	W	SEATTLE	123-96	7-12	1-W	Gordon-27	Thomas-9	Durant-16	21,772*
20	Dec. 12	L	a Indiana	102-117	7-13	1-L	Gordon-18	Deng-7	Rush-22	10,381
21	Dec. 14	W	NEW YORK	101-96	8-13	1-W	Deng-29	Hinrich-12	Randolph-27	21,751*
22 23	Dec. 18 Dec. 19	L W	L.A. LAKERS a Washington	91-103 95-84	8-14 9-14	1-L 1-W	Deng-26	Nocioni/Deng-7	<i>Vujacic-19</i> Butler-29	22,310* 14.792
24	Dec. 21	L	@ Boston	82-107	9-15	1-W	Gordon-22 Gordon-19	Gray-10 Thomas-9	Pierce-22	18.624*
25	Dec. 22	Ĺ	HOUSTON	98-116	9-16	2-L	Hinrich-22	Deng-7	McGrady/Wells-20	22,434*
26	Dec. 26	Ĺ	a San Antonio	79-94	9-17	3-L	Smith-19	Smith-11	Parker-28	18,797*
27	Dec. 28	W	MILWAUKEE	103-99	10-17	1-W	Gordon-31	Deng/Wallace-10	Redd-34	22,189*
28	Dec. 30 Dec. 31	W	a New York	100-83	11-17	2-W	Gordon-25	Wallace-10	Robinson-19	19,763*
29 30	<i>иес. 31</i> Jan. 2	L W	<i>ORLANDO</i> a Charlotte	110-112 (07) 109-97	11-18 12-18	1-L 1-W	Gordon-39 Gordon-22	<i>Wallace-12</i> Deng-13	Nelson-22 Richardson-28	22,126* 11,568
<i>31</i>	Jan. 3	Ï.	PORTLAND	109-115 (20T)	12-19	1-L	Gordon-32	Wallace-14	Roy-25	21.756*
32	Jan. 5	W	SACRAMENTO	94-93	13-19	1-W	Nocioni-26	Wallace-11	Miller-22	21,908*
33	Jan. 8	L	NEW YORK	100-105	13-20	1-L	Smith-22	Smith-12	Curry-29	21,838*
34	Jan. 11	W	@ Philadelphia	100-97	14-20	1-W	Nocioni-27	Wallace-8	Iguodala-25	17,046
35	Jan. 13	L	@ Atlanta	84-105	14-21	1-L	Deng-28	Wallace-13	J. Johnson-37	16,065
36 37	Jan. 15 Jan. 16	L W	@ Orlando @ Miami	88-102 126-96	14-22 15-22	2-L 1-W	Smith-13 Gordon-24	Noah-11 Noah-8	Lewis-26 O'Neal/Wade-24	17,519* 19,600*
<i>38</i>	Jan. 18	Ï.	GOLDEN STATE	111-119	15-23	1-L	Gordon-29	Deng-12	Davis-40	21,896*
39	Jan. 19	W	DETROIT	97-81	16-23	1-W	Gordon-33	Sefolosha-13	Billups-27	22,657*
40	Jan. 21	L	a Memphis	90-104	16-24	1-L	Gordon-25	Wallace-13	Gay/Miller-24	18,119*
41	Jan. 23	W	INDIANA	108-95	17-24	1-W	Hinrich-38	Noah-15	Granger-33	21,774*
42 43	Jan. 25 Jan. 27	L L	CHARLOTTE Phoenix	77-90 77-88	17-25 17-26	1-L 2-L	Nocioni-25 Hinrich-31	Sefolosha-10 Thomas-11	Okafor/Wallace-21 Stoudemire-24	21,761* 22,245*
43 44	Jan. 21	W	MINNESOTA	77-00 96-85	17-20 18-26	2-L 1-W	Hinrich-27	Noah-13	Jefferson-20	21.725*
45	Jan. 30	Ĺ	a Minnesota	67-83	18-27	1-L	Hinrich/Sefolosha-14	Noah/Sef./Wallace-8	Jefferson-26	10,910
46	Feb. 2	L	Sacramento	101-105	18-28	2-L	Gordon-33	Wallace-9	Artest-28	15,526
47	Feb. 4	W	@ Seattle	118-108	19-28	1-W	Smith-25	Smith/Wallace-10	Szczerbiak-21	10,935
48	Feb. 6	L	@ Portland	97-100	19-29	1-L	Nocioni/Sefolosha-22	Wallace-8	Roy-28	20,126*
49 50	Feb. 7 Feb. 9	W L	a Golden Statea Utah	114-108 87-97	20-29 20-30	1-W 1-L	Duhon-34 Sefolosha-22	Noah-10 Sefolosha/Wall7	Ellis-25 Boozer-22	19,596* 19,911**
<i>51</i>	Feb. 12	Ĺ	NEW ORLEANS	86-100	20-30 20-31	2-L	Nocioni-28	Wallace-16	Stojakovic/West-27	21,739*
52	Feb. 14	W	MIAMI	99-92	21-31	1-W	Hinrich-24	Sefol./Thomas-12	Wade-30	21,792*
53	Feb. 20	L	a New Jersey	102-110 (OT)	21-32	1-L	Smith-17	Noc./Smith/Wall9	Carter-33	15,150
54	Feb. 22	W	DENVER	135-121	22-32	1-W	Gordon-37	Thomas-11	Smith-43	21,848*
55	Feb. 24	L	@ Houston	97-110	22-33	1-L	Thomas-18	Gooden-8	McGrady-24	18,275*
56 57	Feb. 25 Feb. 27	L W	@ Dallas @ Indiana	94-102 113-107	22-34 23-34	2-L 1-W	Gordon-25 Hughes-29	Deng-9 Gooden-15	Nowitzki-29 Dunleavy-25	20,340* 10.556
58	Feb. 29	Ľ	WASHINGTON	91-97	23-35	1-L	Nocioni-19	Deng-11	Biche/Jmson/Mason-17	21,884*
59	Mar. 2	ī	@ Cleveland	86-95	23-36	2-L	Hughes-23	Gooden-10	James-37	20,562*
60	Mar. 4	W	MEMPHIS	112-97	24-36	1-W	Deng/Gooden-21	Gooden-14	Lowry-24	21,725*
61	Mar. 6	W	CLEVELAND	107-96	25-36	2-W	Deng/Gordon-23	Noah-20	James-39	22,097*
62	Mar. 7	L	@ Boston	93-116	25-37	1-L	Gordon-20	Gray-8	Pierce-22	18,624*
63 64	Mar. 9 <i>Mar. 11</i>	L W	@ Detroit <i>UTAH</i>	109-116 108-96	25-38 26-38	2-L 1-W	Gordon-27 Gooden-24	Gooden-8 Gooden-10	Billups-34 Okur-22	22,076* 21.969*
65	Mar. 14	ï.	PHILADELPHIA	106-30	26-39	1-L	Deng-21	Gooden-9	Iguodala-25	22,069*
66	Mar. 17	ī	@ New Orleans	97-108	26-40	2-L	Gordon-31	Gooden-12	Paul-37	14,337
67	Mar. 18	W	NEW JERSEY	112-96	27-40	1-W	Deng-20	Gooden-11	Carter-22	22,070*
68	Mar. 20	L	SAN ANTONIO	80-102	27-41	1-L	Deng-18	Gordon-8	Parker-23	22,353*
69	Mar. 22	L	INDIANA	101-108	27-42	2-L	Deng-28	Gooden/Hughes-10	Dunleavy-25	21,752*
70 71	Mar. 25 Mar. 26	W L	ATLANTA Philadelphia	103-94 99-121	28-42 28-43	<i>1-W</i> 1-L	Gooden-31 Sefolosha-20	Gooden-16 Gooden-8	Childress-22 Williams-23	21,806* 18,620
71 72	Mar. 26 Mar. 28	L	a Priliadelphia a Atlanta	99-121 103-106	28-43 28-44	1-L 2-L	Seroiosna-zu Deng-19	Noah-7	Williams-23 Bibby-30	17,223
73	Mar. 29	w	MILWAUKEE	114-111	29-44	1-W	Hughes-19	Noah-15	Redd-33	21,983*
74	Apr. 1	ï	BOSTON	92-106	29-45	1-L	Thomas-24	Noah-8	R. Allen-22	22,225*
75	Apr. 3	W	@ Cleveland	101-98	30-45	1-W	Hughes-25	Hughes-8	James-33	20,562*
76	Apr. 5	L	WASHINGTON	87-99	30-46	1-L	Gordon-18	Sefolosha-7	Haywood-25	21,929*
77	Apr. 8	L	@ Miami	88-95	30-47	2-L	Deng-25	Noah-13	Powell-18	19,175
78 79	Apr. 9	W	@ Orlando <i>CLEVELAND</i>	83-115 100-95	30-48 31-48	3-L <i>1-W</i>	Hinrich-19 Dena-21	Deng-7 Thomas-14	Howard-30 <i>James-34</i>	17,519* 22,084*
79 80	Apr. 11 Apr. 13	L W	CLEVELANU ORLANDO	100-95 84-104	31-48 31-49	1-W 1-L	veng-21 Nocioni-22	Inomas-14 Deng-7	James-34 Turkoglu-24	22,084* 21,973*
81	Apr. 14	W	@ Milwaukee	151-135	32-49	1-W	Deng-32	Sefolosha/Thomas-8	Bogut-25	16,212
82	Apr. 16	W	TORONTO	107-97	33-49	2-W	Thomas-26	Gray-22	Ford-18	21,909*



LEFT TO RIGHT: (front row): Chris Duhon, Andrés Nocioni, Ben Gordon, Kirk Hinrich, Larry Hughes, Thabo Sefolosha. (middle row): Assistant Athletic Trainer Marc Boff, Luol Deng, Tyrus Thomas, Aaron Gray, Joakim Noah, Drew Gooden, Demitrius Nichols, Head Athletic Trainer Fred Tedeschi. (back row): Equipment Manager John Ligmanowski, Strength and Conditioning Coach Erik Helland, Assistant Coach Mike Brown, Assistant Coach Ron Adams, Assistant Coach Pete Myers, Head Coach Jim Boylan, Assistant Coach/ Advance Scout Mike Wilhelm, Assistant Strength and Conditioning Coach Michael Irr, Video Coordinator Adam Tatalovich.

DRAFT: First round, Joakim Noah (Florida); second round, Aaron Gray (Pittsburgh), James On Curry (Oklahoma State).

RECORD: 33-49 (FOURTH PLACE)


REGULAR SEASON: Re-signed free agent Andrés Nocioni and signed free agent Joe Smith (07/18/07) ... exercised third-year options on Thabo Sefolosha and Tyrus Thomas (10/19/07) ... relieved Scott Skiles of head coaching duties (12/24/07) ... named Jim Bovlan Interim Head Coach (12/27/07) ... named Michael Brown Assistant Coach (01/29/08) ... waived Viktor Khryapa (02/06/08) ... acquired Drew Gooden, Larry Hughes, Shannon Brown and Cedric Simmons from Cleveland in exchange for Ben Wallace, Joe Smith and Chicago's 2009 regular second round draft pick; also traded Adrian Griffin to Seattle (02/21/08) ... the team's 33-49 record qualified it for the NBA Lottery.

PLAYOFFS: Failed to qualify.

HONORS: Chris Duhon participated in the All-Star festivities in New Orleans, as he teamed with former Bull B.J. Armstrong and Candice Dupree of the WNBA's Chicago Sky in the Haier Shooting Stars Competition ... the Bulls ranked second in the NBA in attendance with an average of 21.988 fans per game and sold out all 41 regular season games, to extend the franchise's sellout streak to 90 consecutive games.

GAME	DATE	W-L	OPPONENT	SCORE BULLS-OPP.	TOTAL RECORD	SK	BULLS HI. SCORER	BULLS HI. REBOUNDER	OPPONENT HI. SCORER	GAME ATTEN.
1	Oct. 28	W	MILWAUKEE	108-95	1-0	1-W	Deng-21	Thomas-10	Redd-30	21,762*
2	Oct. 31	L	a Boston	80-96	1-1	1-L	Rose-18	Noah-13	Garnett-18	18,624
3	<i>Nov. 1</i> Nov. 3	W	MEMPHIS © Orlando	96-86 93-96	2-1 2-2	<i>1-W</i> 1-L	Rose-26	Gooden-20	Gay-20	21,785*
4 5	Nov. 5	L L	@ Orlando @ Cleveland	93-96	2-2 2-3	1-L 2-L	Gooden-21 Gordon-31	Deng/Nocioni-7 Gooden-9	Howard-20 James-41	15,606 20.562
6	Nov. 7	W	PHOENIX	100-83	3-3	1-W	Gordon-23	Noah-14	Stoudemire-26	21,967*
7	Nov. 8	ï	CLEVELAND	97-106	3-4	1-L	Gordon-29	Thomas-8	James-41	21,965*
8	Nov. 11	L	ATLANTA	108-113	3-5	2-L	Rose-26	Deng/Gray/Rose-10	Horford-27	21,738*
9	Nov. 13	W	DALLAS	98-91	4-5	1-W	Gordon-35	Deng/Rose-9	Howard-21	21,751*
10	Nov. 15	W	INDIANA	104-91	5-5	2-W	Rose-23	Nocioni-11	Ford-16	21,759*
10	Nov. 18	L	@ L.A. Lakers	109-116 74-116	5-6 5-7	1-L 2-L	Rose-25	Nocioni-8 Thomas-7	Gasol-34	18,997
12 13	Nov. 19 Nov. 21	L W	@ Portland @ Golden State	74-116 115-110	6-7	2-L 1-W	Nocioni-13 Hughes-26	Gooden-16	Roy-20 Jackson-32	20,599 19.596
14	Nov. 23	Ľ	a Denver	101-114	6-8	1-L	Gordon-28	Noah-9	Martin-26	16,202
15	Nov. 24	W	a Utah	101-100	7-R	1-W	Rose-25	Thomas-8	Okur-26	19,911
16	Nov. 26	L	a San Antonio	88-98	7-9	1-L	Gordon-23	Gooden-12	Duncan-21	17,837
17	Nov. 30	W	a Philadelphia	103-92	8-9	1-W	Gordon-21	Gooden-12	Brand-21	13,561
18	Dec. 2	L	PHILADELPHIA	95-103 (OT)	8-10	1-L	Rose-24	Thomas-13	Miller-28	20,485
19 20	Dec. 3 Dec. 6	L W	a Milwaukee Washington	90-97 117-110	8-11 9-11	2-L 1-W	Gordon-22 Deng-26	Gooden-9 Gooden-10	Villanueva-23 Butler-27	13,684 21,741*
20 21	Dec. 9	W	NEW YORK	105-100	9-11 10-11	1-W 2-W	Gooden-22	Gooden-16	Harrington-28	19.519
22	Dec. 12	ľ	a Memphis	96-103	10-12	1-L	Gordon-26	Gooden-13	Gav-29	17.132
23	Dec. 13	W	NEW JERSEY	113-104	11-12	1-W	Gordon-29	Noah-8	Carter-39	21,751*
24	Dec. 16	L	a Charlotte	101-110 (OT)	11-13	1-L	Gordon-25	Gooden/Thomas-9	Augustin-29	11,225
25	Dec. 17	W	L.A. CLIPPERS	115-109 (OT)	12-13	1-W	Gordon/Nocioni-22	Gooden-11	Randolph-30	20,102
26	Dec. 19	L	a Boston	108-126	12-14	1-L	Deng-19	Gray-8	R. Allen-27	18,624
27 28	Dec. 20 Dec. 23	W	UTAH @ Detroit	106-98 98-104	13-14 13-15	<i>1-W</i> 1-L	Gordon-26	Noah-9 Thomas-12	Okur-23	22,046* 22,076
28	Dec. 26	L L	a Miami	98-104 77-90	13-15	1-L 2-L	Hughes-19 Gordon-15	Grav-11	Stuckey-40 Wade-28	19,600
30	Dec. 27	i	a Atlanta	117-129	13-17	3-1	Gordon-33	Thomas-9	Johnson-41	18.031
31	Dec. 29	W	a New Jersey	100-87	14-17	1-W	Gordon-24	Nocioni-8	Carter-31	18,786
32	Dec. 31	L	ORLANDO	94-113	14-18	1-L	Noah-19	Noah-11	Lewis-21	21,861*
33	Jan. 2	L	a Cleveland	92-117	14-19	2-L	Gordon-22	Noah-10	Varejao-26	20,562
34	Jan. 3	L	MINNESOTA	92-102	14-20	3-L	Rose-22	Gray-9	Foye-21	20,516
35 36	Jan. 6 Jan. 9	W	SACRAMENTO Washington	99-94 98-86	15-20 16-20	1-W 2-W	Gordon-24 Gordon-22	Gooden-10 Gooden-11	Martin-29 Young-28	18,060
30 37	Jan. 9 Jan. 10	L L	OKLAHOMA CITY	98-80 98-109 (OT)	16-20 16-21	2-W 1-L	Gordon-22	Gooden-12	Pouny-28 Durant-28	20,125 20,469
38	Jan. 12	Ĺ	PORTLAND	95-109	16-22	2-L	Gooden-22	Gooden-9	Outlaw-33	18,996
39	Jan. 14	W	a Toronto	102-98	17-22	1-W	Rose-25	Deng-14	Bargnani-31	18,494
40	Jan. 15	W	CLEVELAND	102-93 (OT)	18-22	2-W	Deng-22	Deng-8	James-28	21,297
41	Jan. 17	L	SAN ANTONIO	87-92	18-23	1-L	Gordon-20	Nocioni-15	Ginobili-21	22,100*
42	Jan. 19	Ļ	a New York	98-102	18-24	2-L	Deng/Rose-20	Noah-18	Richardson-24	18,807
43 44	Jan. 20 Jan. 23	L L	ATLANTA Toronto	102-105 94-114	18-25 18-26	3-L 4-L	Gordon-21 Gordon-19	Noah-11 Gray-7	Bibby-31 Calderon-23	20,389 20,886
44 45	Jan. 25 Jan. 25	Ĺ	a Minnesota	108-109 (OT)	18-27	4-L 5-L	Gordon-23	Noah-10	Jefferson-39	16.009
46	Jan. 28	W	@ L.A. Clippers	95-75	19-27	1-W	Deng-23	Thomas-10	Gordon-19	15,637
47	Jan. 30	W	@ Sacramento	109-88	20-27	2-W	Deng/Gordon-20	Thomas-10	Martin-27	13,356
48	Jan. 31	W	a Phoenix	122-111	21-27	3-W	Gordon/Rose-26	Deng-10	Barbosa-32	18,422
49	Feb. 3	Ĺ	@ Houston	100-107	21-28	1-L	Deng-28	Thomas-13	Yao-28	16,653
50 51	Feb. 4 Feb. 7	W	a New Orleans a Dallas	107-93 114-115 (OT)	22-28 22-29	1-W 1-I	Rose-21 Gordon-28	Thomas-10 Thomas-12	Stojakovic/West-24 Nowitzki-44	16,270 20,349
52	Feb. 10	W	DETROIT	107-102	23-29	1-W	Gordon-24	Noah-16	Hamilton-30	20,348 21,896 *
53	Feb. 12	ï	MIAMI	93-95	23-30	1-L	Gordon-34	Noah-11	Wade-24	21,801*
54	Feb. 18	W	@ Milwaukee	113-104	24-30	1-W	Hinrich-31	Noah-9	Jefferson-32	15,309
55	Feb. 20	W	DENVER	116-99	25-30	2-W	Gordon-37	Deng/Thomas-12	Billups-25	21,970*
56	Feb. 22	L	a Indiana	91-98	25-31	1-L	Gordon-28	Noah-12	Murphy-27	17,083
57	Feb. 24	W	ORLANDO	120-102	26-31	1-W	Rose-22	Noah-8	Howard-26	21,902*
58 59	Feb. 25 Feb. 27	L L	New JerseyWashington	99-111 90-113	26-32 26-33	1-L 2-I	Gordon-17 Salmons-25	Ty. Thomas-11 Miller-11	Harris-42 Jamison-27	14,075 18.114
<i>60</i>	Feb. 28	W	HOUSTON	105-102	27-33	1-W	Rose-22	Noah-15	Artest-32	22,394*
61	Mar. 3	ľ	a Charlotte	80-96	27-34	1-L	Gordon/Tv. Thomas-14	Tv. Thomas-12	Bell/Felton-18	14.216
62	Mar. 4	W	GOLDEN STATE	110-88	28-34	1-W	Salmons-23	Noah-17	Jackson-19	20,108*
63	Mar. 6	W	MILWAUKEE	117-102	29-34	2-W	Gordon-34	Noah-13	Jefferson-27	21,186
64	Mar. 9	L	Miami	127-130 (20T)	29-35	1-L	Gordon-43	Noah-15	Wade-48	19,600
65	Mar. 11	Ļ	@ Orlando	79-107	29-36	2-L	Salmons-18	Salmons-8	Battle-18	17,461
66 67	Mar. 13 <i>Mar. 14</i>	L	@ Philadelphia NEW ORLEANS	101-104 <i>97-79</i>	29-37 30-37	3-L <i>1-W</i>	Rose-20	Noah-9 <i>Miller/Noah-9</i>	Young-31 <i>Paul-29</i>	17,563 22,135*
68	mar. 14 Mar. 17	W	BOSTON	127-121	31-37	1-W 2-W	Gordon-27 Salmons-38	Miller-14	Pierce-37	22,133*
69	Mar. 18	W	a Oklahoma City	103-96	32-37	3-W	Rose-25	Tv. Thomas-11	Durant-28	19,136
70	Mar. 21	Ĺ	L.A. LAKERS	109-117	32-38	1-L	Salmons-30	Ty. Thomas-16	Bryant-28	23,011*
71	Mar. 23	W	a Washington	101-99	33-38	1-W	Gordon-21	Noah-12	Jamison-34	15,421
72	Mar. 24	W	DETROIT	99-91	34-38	2-W	Hinrich-24	Ty. Thomas-12	Bynum/Prince-20	20,502
73	Mar. 26	W	MIAMI	106-87	35-38	3-W	Salmons-27	Ty. Thomas-12	Wade-31	21,908*
74	Mar. 28	W	INDIANA Toronto	112-106	36-38	4-W	Gordon-25	Rose-9	Granger-32	20,756
75 76	Mar. 29 Mar. 31	L L	@ Toronto @ Indiana	129-134 (OT) 105-107	36-39 36-40	1-L 2-L	Gordon-37 Rose-24	Miller-10 Rose-11	Bosh-31 Granger-31	18,949 15,687
<i>77</i>	Apr. 4	W	NEW JERSEY	103-107 103-94	37-40	1-W	Gordon-18	Noah-10	Lopez-20	21,424
78	Apr. 7	W	NEW YORK	110-103	38-40	2-W	Hinrich-25	Miller-12	Chandler-26	20,764
79	Apr. 9	W	PHILADELPHIA	113-99	39-40	3-W	Gordon/Ty. Thomas-24	Gordon/Noah-7	Miller-20	20,791
80	Apr. 11	W	CHARLOTTE	113-106	40-40	4-W	Gordon-39	Noah-10	Felton-26	20,265
81	Apr. 13	W	a Detroit	91-88	41-40	5-W	Rose-24	Noah-13	Hamilton-25	22,076*
82	Apr. 15	L	TORONTO	98-109	41-41	1-L	Gordon-23	Miller-11	Marion-34	20,677

* home sellout NOTE: United Center capacity changed to 20,917 in 2008-09



LEFT TO RIGHT: (front row): John Salmons, Kirk Hinrich, Derrick Rose, Ben Gordon, Lindsey Hunter, Anthony Roberson. (middle row): Head Athletic Trainer Fred Tedeschi, Luol Deng, Brad Miller, Aaron Grav, Joakim Noah, Linton Johnson III, Tyrus Thomas, Assistant Athletic Trainer Jeff Tanaka, (back row): Equipment Manager John Ligmanowski, Assistant Strength and Conditioning Coach Joshua Bonhotal, Assistant Coach/Player Development Dave Severns, Assistant Coach Pete Myers, Assistant Coach Del Harris, Head Coach Vinny Del Negro, Assistant Coach Bernie Bickerstaff, Assistant Coach Bob Ociepka, Assistant Coach Mike Wilhelm, Video Coordinator Adam Tatalovich, Strength and Conditioning Coach Erik Helland, Inset: Tim Thomas.

DRAFT: First round, Derrick Rose (Memphis): Second round, Sonny Weems (Arkansas). In a three-team deal, the Bulls then traded the rights to Weems to Denver, along with Denver's 2009 regular second-round pick, the New York Knicks' 2009 regular second-round pick (acquired from New York in a trade on 10/04/05), and Chicago's 2010 regular second-round draft pick to Portland, for No. 36 pick Omer Asik (Turkey).


RECORD: 41-41 (SECOND PLACE)

REGULAR SEASON: Named Vinny Del Negro Head Coach (06/11/08) ... signed draft pick Derrick Rose (07/02/08) ... named Del Harris. Bernie Bickerstaff and Bob Ociepka assistant coaches (07/03/08) ... re-signed Luol Deng (07/31/08) ... re-signed Ben Gordon (10/01/08) ... signed Lindsey Hunter (11/13/08) ... acquired Brad Miller and John Salmons from Sacramento, in exchange for Andrés Nocioni, Drew Gooden, Cedric Simmons and Michael Ruffin (02/18/09) ... received Tim Thomas, Jerome James and Anthony Roberson from the New York Knicks for Larry Hughes (02/19/09) ... traded Thabo Sefolosha to Oklahoma City, in exchange for a 2009 first-round draft pick (02/19/09) ... Bulls legends Norm Van Lier and Johnny "Red" Kerr passed away on the same day (02/26/09) ... the team's 41-41 record earned Chicago the seventh seed in the Eastern Conference Playoffs.

PLAYOFFS: Qualified for the first time since 2007, and the fourth time in five seasons ... eliminated in the first round by the Boston Celtics (3-4).

HONORS: Derrick Rose earned Eastern Conference T-Mobile Rookie of the Month honors for the months of November. December and March, and became the first Bull since Ren Gordon in 2004-05 to claim the accolade three times in a single season ... Johnny "Red" Kerr received the 2009 John W. Bunn Lifetime Achievement Award from the Naismith Memorial Basketball Hall of Fame ... Derrick Rose won the PlayStation Skills Challenge at All-Star Weekend in Phoenix ... Rose joined Michael Jordan and Elton Brand (co-ROY) as the third Bulls player to win the Rookie of the Year Award when he was named the 2008-09 T-Mobile NBA Rookie of the Year winner ... Rose was also a unanimous selection to the 2008-09 T-Mobile NBA All-Rookie First Team ... the Bulls ranked second in the NBA in attendance with an average of 21.187 fans per game, and sold out 21 regular season games.

3 4 5 6 5 1 1 1 1 1	2	Oct. 29		OPPONENT	BULLS-OPP.	RECORD	SK	HI. SCORER	HI. REBOUNDER	HI. SCORER	GAME Atten.
3 4 5 6 5 1 1 1 1 1		Oct. 30	W	SAN ANTONIO a Boston	92-85 90-118	1-0 1-1	<i>1-W</i> 1-L	Deng-17 Noah-16	Noah-10 Noah-10	Duncan-28 House/Pierce-22	21,412* 18.624
4 6 6 5 1 1 1 1 1	3	Nov. 1	Ĺ	a Miami	90-118 87-95	1-7	1-L 2-I	Deng-26	Deng-8	Wade-25	15,865
6 6 5 1 1 1 1 1	4	Nov. 3	W	MIILWAUKEE	83-81	2-2	1-W	Deng-24	Deng-20	Jennings-25	19,789
3 1 1 1 1	5	Nov. 5	W	@ Cleveland	86-85	3-2	2-W	Deng-15	Noah-11	James-25	20,562
1 1 1 1 1	6	Nov.7	W	CHARLOTTE	93-90	4-2	3-W	Salmons-27	Noah-16	Diaw-20	21,108*
1 1 1 1 1		Nov. 10	L	DENVER	<i>89-90</i>	4-3	1-L	Rose-22	Noah-21	Anthony-20	21,409*
1 1 1 1 1		Nov. 11 <i>Nov. 14</i>	W	@ Toronto Philadelphia	89-99 94-88	4-4 5-4	2-L 1-W	Deng/Gibson-18 Deng/Hinrich-19	Noah-11 <i>Noah-12</i>	Bosh-28 <i>Iguodala-24</i>	16,310 21,837*
1 1	9 10	Nov. 17	W	a Sacramento	101-87	6-4	7-W	Salmons-23	Noah-12 Noah-14	Greene-24	12.634
1	11	Nov. 19	ï	a L.A. Lakers	93-108	6-5	1-L	Rose-20	Noah-15	Gasol-24	18.997
1	12	Nov. 21	Ĺ	a Denver	93-112	6-6	2-L	Rose-28	Gibson-12	Anthony-30	19,359
	13	Nov. 23	L	@ Portland	98-122	6-7	3-L	Deng-25	Noah-8	Aldridge/Oden-24	20,383
	14	Nov. 26	L	@ Utah	86-105	6-8	4-L	Deng-26	Noah-9	Boozer-28	18,045
	15	Nov. 30	L	a Milwaukee	97-99	6-9	5-L	Salmons-23	Noah-17	Bogut-22	13,684
	16 17	Dec. 2 Dec. 4	W	DETROIT © Cleveland	92-85 87-101	7-9 7-10	<i>1-W</i> 1-L	Salmons-22 Gihson-14	Noah-14 Gibson-13	Gordon-18 James-23	21,523* 20.565
	18	Dec. 5	Ĺ	TORONTO	78-110	7-10 7-11	2-L	Salmons/Pargo-13	Noah-7	Bosh-25	20,000 20,481
	19	Dec. 8	Ĺ	NEW JERSEY	101-103	7-12	3-L	Deng/Rose-27	Deng/Noah-9	Lonez-25	17,872
	20	Dec. 9	ī	a Atlanta	83-118	7-13	4-L	Rose-19	Noah-11	Crawford-29	16,808
2	21	Dec. 11	W	GOLDEN STATE	96-91 (OT)	8-13	1-W	Deng-21	Noah-14	Ellis-27	18,803
	22	Dec. 12	L	BOSTON	80-106	8-14	1-L	Rose-19	Noah-13	Rondo-16	21,257*
	23	Dec. 15	L	L.A. LAKERS	87-96	8-15	2-L	Deng/Rose-21	Noah-20	Bryant-42	21,416*
	24	Dec. 17	W	NEW YORK	98-89	9-15	1-W	Deng-24	Deng-13	Duhon/Gall./Hrington.	
	25 26	Dec. 19 Dec. 21	W L	ATLANTA Sacramento	101-98 (OT) 98-102	10-15 10-16	2-W 1-L	Rose-32 Dena-26	Deng-12 Noah-10	Johnson-40 Evans-23	21,381* 19.631
	2 0 27	Dec. 22	Ĺ	a New York	81-88	10-70	2-1	Rose-26	Nnah-21	Harrington-20	19,763
	28	Dec. 26	W	NEW ORLEANS	96-85	11-17	1-W	Thomas-21	Noah-18	D. Brown-22	22,088*
	29	Dec. 29	W	INDIANA	104-95	12-17	2-W	Rose-28	Thomas-15	Hibbert-17	21,887*
	30	Dec. 31	W	a Detroit	98-87	13-17	3-W	Rose-22	Noah-21	Stuckey-22	22,076
	31	Jan. 2	W	ORLANDO	101-93	14-17	4-W	Rose-30	Gibson-12	Barnes-23	21,162*
	32	Jan. 4	L	OKLAHOMA CITY	85-98	14-18	1-L	Rose-19	Noah-14	Westbrook-29	18,838
	33 34	Jan. 5 Jan. 8	L	@ Charlotte	108-113	14-19	2-L 3-I	Rose-24	Deng-9	Wallace-32	13,749
	34 35	Jan. 8 Jan. 9	W.	a Milwaukee MINNESOTA	93-96 110-96	14-20 15-20	J-L 1-W	Rose-25 <i>Hinrich/Noah-20</i>	Noah-18 <i>Gibson/Noah-9</i>	Bogut-27 Gomes-15	18,717 20,255
	36	Jan. 11	w	DETROIT	120-87	16-20	2-W	Deng-27	Noah-11	Hamilton-17	21,014*
	37	Jan. 14	W	a Boston	96-83	17-20	3-W	Deng-25	Noah-11	Pierce-20	18.624
	38	Jan. 15	W	WASHINGTON	121-119 (20T)	18-20	4-W	Rose-37	Noah-15	Jamison-34	20,304
	39	Jan. 18	L	a Golden State	97-114	18-21	1-L	Salmons-25	Noah-16	Ellis-36	19,208
	40	Jan. 20	L	a L.A. Clippers	97-104	18-22	2-L	Rose-23	Noah-15	Davis-23	16,794
	41	Jan. 22	W	a Phoenix	115-104	19-22	1-W	Rose-32	Gibson/Noah-8	Stoudemire-23	18,422
	42 43	Jan. 23 Jan. 25	W	Houston Con Antonio	104-97 98-93	20-22 21-22	2-W 3-W	Miller-25 Rose-27	Gibson-14	Landry-22	18,119
	43 44	Jan. 25 Jan. 27	W	a San Antonioa Oklahoma City	96-93 96-86	21-22	3-W 4-W	Rose-26	Deng-9 Gibson-15	Parker-20 Durant-28	18,581 17,562
	44 45	Jan. 29	W	a New Orleans	108-106 (OT)	23-22	5-W	Deng-26	Noah-18	West-29	16.578
	46	Feb. 2	ï	L.A. CLIPPERS	82-90	23-23	1-L	Deng-18	Thomas-9	Gordon-24	19,335
	47	Feb. 3	Ī	@ Philadelphia	103-106 (OT)	23-24	2-L	Rose-30	Deng-11	Brand-26	13,295
	48	Feb. 5	L	@ Atlanta	81-91	23-25	3-L	Deng-20	Hinrich-9	Johnson/Josh Smith-18	18,729
	49	Feb. 6	W	MIAMI	95-91	24-25	1-W	Deng-25	Miller-8	O'Neal-24	22,352*
	50	Feb. 9	W	@ Indiana	109-101	25-25	2-W	Deng-23	Deng-11	Granger-27	12,945
	51 52	Feb. 10 Feb. 16	L W	ORLANDO New York	87-108 118-85	25-26 26-26	1-L 1-W	Deng-23 Rose-29	Deng-7 Gibson-10	Howard-18 Lee-24	21,566* 20,989*
	52 53	Feb. 17	W	a New York	115-109	2 7-26 27-26	7-W	Rose-27	Gibson-16	Harrington-27	19.763
	54	Feb. 19	W	a Minnesota	100-94	28-26	3-W	Hinrich-20	Miller-10	Brewer-19	18,183
	55	Feb. 20	W	PHILADELPHIA	122-90	29-26	4-W	Gibson-20	Gibson-13	Iguodala-23	22,147*
	56	Feb. 22	L	Washington	95-101	29-27	1-L	Rose-22	Gibson-8	Blatche-25	14,113
	57	Feb. 24	W	INDIANA	120-110	30-27	1-W	Deng-31	Gibson-11	Rush-21	20,363
	58	Feb. 26	W	PORTLAND	115-111 (OT)	31-27	2-W	Rose-33	Noah-11	Aldridge-32	21,508*
	59 60	Feb. 27 <i>Mar. 1</i>	L L	@ Indiana <i>Atlanta</i>	90-100 92-116	31-28 31-29	1-L 2-L	Rose-27 Rose-24	Deng-18 <i>Gibson-13</i>	Granger-30 Crawford-21	18,165 19,011
	ou 61	mar. 1 Mar. 4	Ĺ	MEMPHIS	96-105	31-29 31-30	2-L 3-L	Deng-23	Miller-7	Randolph-31	19,187
	62	Mar. 6	ī	DALLAS	116-122	31-31	4-L	Rose-34	Gibson-11	Nowitzki-27	21.737*
	63	Mar. 9	Ĺ	UTAH	108-132	31-32	5-L	Rose-25	Hinrich/Warrick-5	Williams-28	18,451
	64	Mar. 11	L	@ Orlando	82-111	31-33	6-L	Johnson-13	Gibson-9	Carter-23	17,461
	65	Mar. 12	L	a Miami	95-108	31-34	7-L	Johnson/Pargo-20	Miller-11	O'Neal-25	19,600
	66	Mar. 16	L	@ Memphis	97-104	31-35	8-L	Murray-25	Miller-11	Mayo-24	15,413
	67	Mar. 17	L	@ Dallas	106-113	31-36	9-L	Law-22	Richard-9	Butler-27	20,406
	68 69	Mar. 19 Mar. 20	L W	a Philadelphia	85-92 98-84	31-37 32-37	10-L 1-W	<i>Gibson-20</i> Rose-23	<i>Gibson-13</i> Gibson-7	James-29 Speciality 17	23,129* 16,098
	ออ 70	Mar. 22	W	HOUSTON	98-88	33-37	2-W	Rose-27	Gibson/Miller-12	Speights-17 Scola-22	19,834
	70 71	mar. 25	ï	MIAMI	74-103	33-38	1-L	Warrick-14	Gibson-10	0'Neal-24	21,592*
	72	Mar. 27	W	NEW JERSEY	106-83	34-38	1-W	Pargo-27	Gibson-13	Williams-16	20,592
7	73	Mar. 28	W	a Detroit	110-103	35-38	2-W	Murray-23	Gibson-10	Hamilton-29	22,076
	74	Mar. 30	L	PHOENIX	105-111	35-39	1-L	Murray/Rose-23	Gibson/Noah-10	Richardson-27	21,169*
	75	Apr. 2	W	@ Washington	95-87	36-39	1-W	Rose-24	Gibson-16	Blatche-18	18,002
	76 77	Apr. 3	W	CHARLOTTE	96-88	37-39	2-W	Rose-26	Noah-16	Diaw-18	20,996*
	77 78	Apr. 6	L W	MILWAUKEE CLEVELAND	74-79 100.100	37-40	1-L 1-W	Deng-16 Rose-24	Deng/Noah-10 Noah-15	Salmons-26 M.Williams-35	20,268 21,707*
	7 8 79	Apr. 8 Apr. 9	L	a New Jersey	109-108 116-127 (20T)	38-40 38-41	1-W	Miller-27	Miller-10	M.Williams-35 Williams-27	15,909
	80	Apr. 11	W	a Toronto	104-88	39-41	1-W	Rose-26	Noah-19	Bargnani/Weems-18	19,515
	81	Apr. 13	w	BOSTON	101-93	40-41	2-W	Rose-39	Noah-16	Pierce-28	20,649
	82	Apr. 14	W	@ Charlotte	98-89	41-41	3-W	Rose-27	Gibson/Noah-13	Thomas-16	17,439



LEFT TO RIGHT: (front row): Acie Law, Ronald "Flip" Murray, Kirk Hinrich, Derrick Rose, Janerro Pargo, Joe Alexander, Devin Brown, (middle row): Head Athletic Trainer Fred Tedeschi, Luol Deng, Hakim Warrick, Tai Gibson, Brad Miller, Joakim Noah, Jerome James, James Johnson, Chris Richard, Assistant Athletic Trainer Jeff Tanaka. (back row): Equipment Manager John Ligmanowski, Video Coordinator Adam Tatalovich, Player Developemnt Assistant Lindsey Hunter, Player Development Assistant Sidney Green, Assistant Coach/Player Development Dave Severns, Assistant Coach Bob Ociepka, Assistant Coach Pete Myers, Head Coach Vinny Del Negro, Assistant Coach Bernie Bickerstaff, Assistant Coach Mike Wilhelm, Director of Player Development Randy Brown, Assistant Strength and Conditioning Coach Joshua Bonhotal, Strength and Conditioning Coach Erik Helland.

DRAFT: First round, James Johnson (Wake Forest), Taj Gibson (Southern California).


RECORD: 41-41 (THIRD PLACE)

REGULAR SEASON: Signed draft picks James Johnson and Tai Gibson (07/09/09) ... signed Jannero Pargo (07/13/09) ... traded Aaron Gray to New Orleans for Devin Brown (01/25/10) ... traded John Salmons and Bulls' second round picks in 2011 and 2012 to Milwaukee for Hakim Warrick and Joe Alexander (02/18/10) ... traded Tvrus Thomas to Charlotte for Ronald "Flip" Murray, Acie Law and a future first round draft pick (02/18/10) ... Chicago won its final five games of a West Coast road trip at Phoenix, at Houston, at San Antonio, at Oklahoma City and at New Orleans to become the first team in NBA history to win five straight games on the road versus teams with winning records ... Kirk Hinrich broke Ben Gordon's franchise record for most three-point field goals made against Philadelphia (02/20/10) ... rookie Tai Gibson and Brad Miller were the only Bulls who appeared in all 82 regular season games ... Chicago led the NBA in rebounds with 44.54 per game ... the Bulls set a franchise record for fewest turnovers in a game with four turnovers against Philadelphia (02/20/10) ... Chicago went 5-2 in overtime games ... the Bulls went 7-3 in their final 10 games to earn the eighth seed in the Eastern Conference Playoffs.

PLAYOFFS: Qualified for the fifth time in six seasons ... eliminated in the first round by the Cleveland Cavaliers (1-4).

HONORS: Derrick Rose was Chicago's first All-Star selection since Michael Jordan in 1998; Rose finished with eight points, four assists and three steals in 15 minutes ... Rose was also named Eastern Conference Player of the Month in April ... Rose was one of four players in the NBA (LeBron James, Chris Paul and Dwyane Wade) who averaged at least 20.0 ppg, 6.0 apg and 3.8 rpg ... Rose and Taj Gibson were selected to play in the T-Mobile Rookie Challenge at All-Star Weekend in Dallas (Rose sat out the game and played in the All-Star Game the following day) ... Gibson earned T-Mobile NBA All-Rookie First Team honors; Gibson led all rookies in rpg (7.5), FG% (.494), double-doubles (18) and was second in bog (1.27) ... the Bulls ranked first in the NBA in attendance with an average of 20.726 fans per game, including 23 sellouts.

				SCORE	TOTAL		BULLS	BULLS	OPPONENT	GAME
GAME	DATE	W-L	OPPONENT	BULLS-OPP.	RECORD	SK	HI. SCORER	HI. REBOUNDER	HI. SCORER	ATTEN.
1	Oct. 27	L	@ Oklahoma City	95-106	0-1	LI	Rose-28	Noah-19	Durant-30	18.203
2	Oct. 30	W	DETROIT	101-91	1-1	W1	Rose-39	Noah-17	Gordon-21	21.038*
3	Nov. 1	w	PORTLAND	110-98	2-1	W2	Dena-40	Noah-10	Aldridge-33	21,057*
4	Nov. 4	ï.	NEW YORK	112-120	2-1	L1	Rose-24	Noah-13	Douglas-30	21,203*
5	Nov. 5	Ĺ	a Boston	105-110 (OT)	2-2	L2	Noah-26	Noah-12	Allen-25	18,624
		W	DENVER	94-92	2-3 3-3	W1	Rose-18		Anthony-32	
6	Nov. 8							Noah-19		21,355*
7	Nov. 11 Nov. 13	W	GOLDEN STATE	120-90	4-3	W2	Deng-26	Deng-11	Ellis-24	21,140*
8		W	WASHINGTON	103-96	5-3	W3	Rose-24	Deng/Noah-9	Arenas-30	21,610*
9	Nov. 16	W	@ Houston	95-92	6-3	W4	Rose-33	Deng-10	Scola-27	18,158
10	Nov. 17	L	a San Antonio	94-103	6-4	L1	Rose-33	Noah-14	Parker-21	18,581
11	Nov. 19	W	@ Dallas	88-83	7-4	W1	Rose-22	Gibson-18	Nowitzki-36	20,133
12	Nov. 23	L	@ L.A. Lakers	91-98	7-5	L1	Rose-30	Noah-13	Brown/Odom-21	18,997
13	Nov. 24	W	a Phoenix	123-115 (20T)	8-5	W1	Rose-35	Noah-15	Hill-27	18,422
14	Nov. 26	L	a Denver	97-98	8-6	L1	Watson-33	Noah-16	Anthony-22	19,155
15	Nov. 27	W	 Sacramento 	96-85	9-6	W1	Rose-30	Brewer-10	Thompson-18	13,504
16	Dec. 1	L	ORLANDO	78-107	9-7	L1	Noah-16	Deng/Gibson-4	Nelson-24	21,435*
17	Dec. 3	L	a Boston	92-104	9-8	L2	Rose-20	Noah-10	Garnett-20	18,624
18	Dec. 4	W	HOUSTON	119-116 (OT)	10-8	W1	Rose-30	Noah-12	Scola-27	21,232*
19	Dec. 6	W	OKLAHOMA CITY	99-90	11-8	W2	Boozer-29	Boozer/Noah-12	Durant-29	21.184*
20	Dec. 8	W	a Cleveland	88-83	12-R	W3	Rose-29	Noah-14	Jamison-21	20,562
21	Dec. 10	W	L.A. LAKERS	88-84	13-8	W4	Rose-29	Boozer-11	Bryant-23	22,760*
22	Dec. 11	W	MINNESOTA	113-82	14-8	W5	Rose-21	Gibson/Noah-10	Love-23	21,102*
23	Dec. 13	W	INDIANA	92-73	15-8	W6	Boozer-22	Boozer-18	Ford/Rush-13	21,287*
24	Dec. 15	W	@ Toronto	110-93	16-8	W7	Boozer 22 Boozer-34	Boozer-12	Barbosa-21	17.750
25	Dec. 18	ï	L.A. CLIPPERS	99-100	16-9	LI	Rose-34	Deng-8	Griffin-29	21,760*
26	Dec. 10 Dec. 21	W	PHILADELPHIA	121-76	10-3 17-9	W1	Deng/Rose-22	Boozer-11	Iguodala-17	21,521*
27	Dec. 22	W	a Washington	87-80	18-9	W2	Boozer-30	Boozer-10		18.011
28					18-10				Young-22	
	Dec. 25	L W	a New York	95-103		L1	Boozer-26 Boozer-31	Boozer-19	Felton/Stoudemire-20	19,763
29	Dec. 26		a Detroit	95-92 (OT)	19-10	W1		Rose-12	Prince-17	20,765
30	Dec. 28	W	MILWAUKEE	90-77	20-10	W2	Boozer/Deng-24	Boozer-9	Salmons-18	22,091*
31	Dec. 31	W	NEW JERSEY	90-81	21-10	W3	Boozer-20	Boozer-15	Lopez-19	21,792*
32	Jan.1	W	CLEVELAND	100-91	22-10	W4	Rose-28	Thomas-13	Hickson-21	21,416*
33	Jan. 4	W	TORONTO	111-91	23-10	W5	Deng-24	Gibson-14	Bargnani-23	21,290*
34	Jan. 5	L	a New Jersey	94-96	23-11	L1	Rose-21	Boozer-9	Humphries-20	15,025
35	Jan. 7	L	@ Philadelphia	99-105	23-12	L2	Boozer-31	Boozer-13	Meeks-24	15,303
36	Jan. 8	W	BOSTON	90-79	24-12	W1	Rose-36	Boozer-10	Pierce-21	22,663*
37	Jan. 10	W	DETROIT	95-82	25-12	W2	Rose-29	Boozer-11	Prince-15	21,407*
38	Jan. 12	L	@ Charlotte	91-96	25-13	L1	Boozer-23	Boozer-14	Augustin-22	12,468
39	Jan. 14	W	a Indiana	99-86	26-13	W1	Rose-29	Thomas-18	Granger-22	18.165
40	Jan. 15	W	MIAMI	99-96	27-13	W2	Rose-34	Boozer-10	Wade-33	23,017*
41	Jan. 17	W	a Memphis	96-84	28-13	W3	Deng-28	Rose-10	Randolph-21	18,119
42	Jan. 18	Ĺ	CHARLOTTE	82-83	28-14	L1	Rose-33	Thomas-10	Augustin-15	21,263*
43	Jan. 20	w	DALLAS	82-77	29-14	W1	Rose-26	Deng-12	Nowitzki-19	21,397*
44	Jan. 22	w	CLEVELAND	92-79	30-14	W2	Rose-24	Deng-12	Jamison-31	21,389*
45	Jan. 24	w	MILWAUKEE	92-83	31-14	W3	Thomas-22	Boozer/Thomas-9	Douglas-Roberts-30	21,126*
46	Jan. 28	W	ORLANDO	99-90	32-14	W4	Deng-26	Boozer-16	Howard-40	21,676*
47	Jan. 29	w	INDIANA	110-89	33-14	W5	Boozer-24	Boozer-10	McRoberts-20	21,611*
48	Feh. 2	W	@ L.A. Clippers	106-88	34-14	WA	Rose-32	Gibson-12	Griffin-32	19.368
49	Feb. 5	Ľ	@ Golden State	90-101	34-14	L1	Boozer-21	Boozer-10		19,596
48 50									Ellis-33	
	Feb. 7	L W	@ Portland	103-109	34-16	L2	Rose-36	Boozer-12	Aldridge-42	20,534
51	Feb. 9		@ Utah	91-86	35-16	W1	Rose-29	Asik/Deng-7	Jefferson-26	19,911
52	Feb. 12	W	@ New Orleans	97-88	36-16	W2	Rose-23	Asik/Thomas-11	Thornton-24	17,831
53	Feb. 15	W	CHARLOTTE	106-94	37-16	W3	Deng-24	Boozer-9	Henderson-22	21,391*
54	Feb. 17	W	SAN ANTONIO	109-99	38-16	W4	Rose-42	Thomas-9	Parker-26	22,172*
55	Feb. 23	L	@ Toronto	113-118	38-17	L1	Rose-32	Noah-16	Bargnani/DeRozan-24	18,105
56	Feb. 24	W	MIAMI	93-89	39-17	W1	Rose-26	Asik-11	Wade-34	23,024*
57	Feb. 26	W	a Milwaukee	83-75	40-17	W2	Deng-19	Noah-17	Mbah a Moute-16	18,717
58	Feb. 28	W	Washington	105-77	41-17	W3	Deng/Rose-21	Noah-11	Blatche-15	17,873
59	Mar. 2	L	a Atlanta	80-83	41-18	L1	Deng-15	Noah-12	Horford-31	16,928
60	Mar. 4	W	@ Orlando	89-81	42-18	W1	Rose-24	Asik-13	Howard-20	19,207
61	Mar. 6	W	a Miami	87-86	43-18	W2	Rose-27	Boozer-10	James-26	19,763
62	Mar.7	W	NEW ORLEANS	85-77	44-18	W3	Rose-24	Noah-13	Jack-23	21,997*
63	Mar. 9	W	@ Charlotte	101-84	45-18	W4	Korver/Rose-20	Noah-13	Henderson-20	15,286
64	Mar. 11	W	ATLANTA	94-76	46-18	W5	Rose-34	Thomas-13	Johnson-16	22,123*
65	Mar. 12	W	UTAH	118-100	47-18	W6	Deng/Rose-26	Noah/Thomas-9	Jefferson-33	22,885*
66	Mar. 15	W	WASHINGTON	98-79	48-18	W7	Rose-23	Thomas-15	Crawford-27	22,103*
67	Mar. 17	W	a New Jersev	84-73	49-18	WB	Rose-21	Asik-16	Lonez-22	18.351
68	Mar. 18	ï	@ Indiana	108-115 (OT)	49-19	11	Rose-42	Gibson-16	Hansbrough-29	18,165
69	Mar. 21	W	SACRAMENTO	132-92	50-19	W1	Korver/Rose-18	Noah-9	Thornton-25	21,873*
70	Mar. 22	W	a Atlanta	114-81	51-19	W2	Rose-30	Gibson-8	Teaque-20	18,203
71	Mar. 25	w	MEMPHIS	99-96	52-19	W3	Rose-24	Boozer-9	Randolph-16	22.274*
72	Mar. 26	W	a Milwaukee	95-87	53-19	W4	Rose-30	Boozer/Noah-11	Salmons-25	18,717
73								Noah-13		22.210*
	Mar. 28	L	PHILADELPHIA Minnocoto	85-97	53-20	L1	Rose-31		Young-21	
74	Mar. 30	W	@ Minnesota	108-91	54-20	W1	Boozer-24	Boozer-14	Love-16	19,207
75	Apr. 1	W	@ Detroit	101-96	55-20	W2	Rose-27	Boozer/Thomas-B	Hamilton-30	22,076
76	Apr. 2	W	TORONTO	113-106	56-20	W3	Rose-36	Boozer-10	Bayless/DeRozan-26	22,228*
77	Apr. 5	W	PHOENIX	97-94	57-20	W4	Rose-19	Boozer/Gibson-9	Carter-23	21,873*
78	Apr. 7	W	BOSTON	97-81	58-20	W5	Rose-30	Boozer-12	Pierce-15	23,067*
79	Apr. 8	W	@ Cleveland	93-82	59-20	W6	Boozer-24	Boozer-11	Hickson-22	20,562
80	Apr. 10	W	@ Orlando	102-99	60-20	W7	Rose-39	Gibson-11	Anderson-28	19,181
81	Apr. 12	W	a New York	103-90	61-20	W8	Rose-26	Boozer-22	Anthony-21	19,769
82	Apr. 13	W	NEW JERSEY	97-90	62-20	W9	Korver-19	Noah-10	Farmar-21	22,420*



LEFT TO RIGHT: (front row): Jannero Pargo, Ronnie Brewer, C.J. Watson, Derrick Rose, Keith Bogans, John Lucas III, Kyle Korver. (middle row): Luol Deng, Tai Gibson, Kurt Thomas, Omer Asik, Joakim Noah, Carlos Boozer, Brian Scalabrine, Rasual Butler, (back row): Equipment Manager John Ligmanowski, Assistant Strength and Conditioning Coach Joshua Bonhotal, Strength and Conditioning Coach Erik Helland, Assistant Coach Adrian Griffin, Assistant Coach Andy Greer, Assistant Coach Ron Adams, Head Coach Tom Thibodeau, Assistant Coach Rick Brunson, Assistant Coach Ed Pinkney, Video Coordinator Jim Sann, Assistant Athletic Trainer Leff Tanaka, Head Athletic Trainer Fred Tedeschi.

DRAFT: First round, Kevin Seraphin (France). Traded Kirk Hinrich, the draft rights to Seraphin and cash considerations to Washington, in exchange for the draft rights to Vladimir Veremeenko (Belarus).


RECORD: 62-20 (FIRST PLACE)

REGULAR SEASON: Finished the regular season with a nine-game win streak, and an NBA-best record of 62-20 (Chicago's best record since 1997-98) ... Chicago's 62 wins were a 21-game improvement from the team's 41-41 record in 2010-11 (the third-best single-season turnaround in team history) ... Tom Thibodeau's 62 wins in his first season as an NBA head coach tied Paul Westphal's league mark for the most wins by a first-year head coach ... Derrick Rose scored 2.026 points (25.0 ppg) to become the third Bull in franchise history (Michael Jordan 11 times, Bob Love twice) to score 2,000 or more points in a single season ... Rose also posted 623 assists and 330 rebounds to become the fifth player in NBA history to record 2,000 points, 600 assists and 300 rebounds in a single season ... the Bulls posted an NBA-best home mark of 36-5, and went 26-15 on the road, for their first winning road record since 1997-98 ... Chicago went 8-0 during the month of April for its first undefeated month since January 1996, when the Bulls went 14-0 ... Chicago ranked first in opponent field goal percentage (.430) and second in opponent points per game (91.3) ... Chicago sold out every home game on the year, and for the second straight season, the Bulls led the NBA in home attendance (21,791 fans per game) ... assigned the contract of James Johnson to the Toronto Rantors in exchange for Miami's 2011 first-round draft pick which was held by Toronto (02/22/11).

PLAYOFFS: Qualified for the sixth time in seven seasons ...advanced to the Eastern Conference Finals for the first time since 1998, where Chicago lost to the Miami Heat (1-4) ... defeated the Indiana Pacers in the first round (4-1) ... eliminated the Atlanta Hawks (4-2) in the Eastern Conference Semifinals.

HONORS: Derrick Rose became the youngest MVP in NBA history (22 years-191 days), as he became just the second Bull in team history (Michael Jordan, five times) to be named league MVP ... Rose also earned All-NBA First Team honors ... Joakim Noah was selected to the NBA's All-Defensive Second Team ... in February. Rose was voted in by NBA fans as a starter for the NBA All-Star Game in Los Angeles; Rose recorded 11 points, five assists and three rebounds in 29:57 of All-Star Game action ...Taj Gibson was selected to play in the T-Mobile Rookie Challenge at All-Star Weekend ... Tom Thibodeau was named the NBA Coach of the Year ... General Manager Gar Forman, along with Miami's Pat Riley, was a co-recipient for NBA Executive of the Year ... Thibodeau was named Eastern Conference Coach of the Month in January and March ... Rose claimed Eastern Conference Player of the Month honors in March.

				SCORE	TOTAL		BULLS	BULLS	OPPONENT	GAME
GAME		W-L	OPPONENT	BULLS-OPP.	RECORD	SK	HI. SCORER	HI. REBOUNDER	HI. SCORER	ATTEN.
1	Dec. 25	W	@ L.A. Lakers	88-87	1-0	W1	Rose-22	Noah-9	Bryant-28	18,997*
2	Dec. 26	L	a Golden State	91-99	1-1	L1	Deng-22	Deng/Noah-10	Ellis-26	19,596*
3	Dec. 29	W	@ Sacramento	108-98	2-1	W1	Rose-19	Boozer-15	Thornton-20	17,317*
4	Dec. 30	W	@ L.A. Clippers	114-101	3-1	W2	Rose-29	Deng/Noah/Rose-8	Griffin-34	19,426*
5	Jan. 1	W	MEMPHIS	104-64	4-1	W3	Boozer/Brewer-17	Boozer-11	Davis/Young-10	22,763*
6 7	Jan. 3 Ian. 4	W	ATLANTA a Detroit	76-74 99-83	5-1 6-1	W4	Rose-30 Roozer-19	Asik/Boozer-9 Nnah-11	Horford-16 Monroe-19	22,166*
8	Jan. 4 Jan. 6	W	a Orlando	99-83 97-83	b-I 7-1	W5 W6	Deng/Rose-21	Noan-II Boozer-13	Monroe-19 Howard-28	9,125 18.912*
9	Jan. 7	L	a Atlanta	94-109	7-1 7-2	Wb L1	Lucas III-16	Asik-13	Smith-25	17.112
10	Jan. 9	W	DETROIT	92-68	8-2	W1	Roozer-23	Roozer/Noah-8	Monroe-14	21.530*
11	Jan. 10	W	a Minnesota	111-100	9-2	W2	Rose-31	Deng/Noah-11	Ridnour-22	19.356*
12	Jan. 11	w	WASHINGTON	78-64	10-2	W3	Lucas III-25	Dena-15	Crawford-14	21.366*
13	Jan. 13	W	a Boston	88-79	11-2	W4	Rose-25	Deng-16	Allen-16	18.624*
14	Jan. 14	W	TORONTO	77-64	12-2	W5	Rose-18	Boozer-13	Barbosa/DeRozan-15	21,962*
15	Jan. 16	Ĺ	a Memphis	86-102	12-3	11	Deng-20	Boozer-7	Gav-24	18.119*
16	Jan. 17	W	PHOENIX	118-97	13-3	W1	Boozer-31	Noah-12	Nash-25	21,347*
17	Jan. 20	W	@ Cleveland	115-75	14-3	W2	Deng-21	Boozer-14	Varejao-14	17,871
18	Jan. 21	W	CHARLOTTE	95-89	15-3	W3	Boozer-23	Asik-15	Henderson-22	21,861*
19	Jan. 23	W	NEW JERSEY	110-95	16-3	W4	Hamilton/Rose-22	Noah-10	Farmar-22	21,572*
20	Jan. 25	L	INDIANA	90-95	16-4	L1	Rose-24	Noah-13	Granger-22	21,755*
21	Jan. 27	W	MILWAUKEE	107-100	17-4	W1	Rose-34	Noah-16	Jennings-25	22,368*
22	Jan. 29	L	a Miami	93-97	17-5	L1	Rose-34	Noah-11	James-35	20,054*
23	Jan. 30	W	a Washington	96-88	18-5	W1	Rose-35	Noah-13	Wall-20	18,357
24	Feb. 1	L	a Philadelphia	82-98	18-6	L1	Watson-20	Boozer-9	Iguodala/Young-19	18,325
25	Feb. 2	W	a New York	105-102	19-6	W1	Rose-32	Boozer/Noah-9	Stoudemire-34	19,763*
26	Feb. 4	W	@ Milwaukee	113-90	20-6	W2	Rose-26	Deng/Noah-9	Gooden-24	18,717*
27 28	Feb. 6	W	@ New Jersey	108-87 90-67	21-6 22-6	W3 W4	Boozer-24 Boozer-18	Noah-12	D. Williams-25	15,327
28 29	Feb. 8 Feb. 10	W	New Orleans Charlette	90-67 95-64	22-6 23-6	W4 W5	Noah-17	Noah-10 Noah-14	Kaman-17 Brown-10	15,456
30	Feb. 12	W I	a Charlotte a Boston	91-95	23-b 23-7	wa I1	Nuali-1/ Boozer/Watson-22	Nuan-14 Nnah-9	Rondo-32	19,379* 18.624*
31	Feb. 14	W	SACRAMENTO	121-115	24-7	W1	DUUZEI/WAISUIFZZ Dena-23	Nuali-8 Noah-11	Cousins-28	10,024 21.936 *
32	Feb. 16	W	BOSTON	89-80	25-7	W2	Boozer/Deng-23	Noah-16	Garnett-18	22,592*
33	Feb. 18	ï	NEW JERSEY	85-97	25-8	LI	Boozer/James-16	Gibson/Noah-9	D. Williams-29	22,300*
34	Feb. 20	w	ATLANTA	90-79	26-8	W1	Rose-23	Noah-16	Pargo-19	22.033*
35	Feb. 22	W	MILWAUKEE	110-91	27-8	W2	Boozer-20	Noah-13	Jennings-20	21,507*
36	Feb. 28	W	NEW ORLEANS	99-95	28-8	W3	Rose-32	Noah-16	Kaman-17	21,919*
37	Feb. 29	W	@ San Antonio	96-89	29-8	W4	Rose-29	Noah-13	Neal-21	18,581*
١٥		W	a Cleveland	112-91	30-8	W5	D 04			
38	Mar. 2		@ OIG V GIUITU				Deng-24	Boozer-11	Jamison-22	20,562*
	Mar. 2 Mar. 4	W	a Philadelphia	96-91	31-8	W6	Deng-24 Rose-35	Boozer-11 Noah-18	Jamison-22 Young-17	20,562* 19,683
38 39 40	Mar. 4 <i>Mar. 5</i>	W	a Philadelphia INDIANA	92-72	31-8 32-8	W6 <i>W7</i>	Rose-35 <i>Deng-20</i>	Noah-18 <i>Noah-17</i>	Young-17 George-21	19,683 22,106*
38 39 40 41	Mar. 4 Mar. 5 Mar. 7	W	a Philadelphia <i>INDIANA</i> a Milwaukee	92-72 106-104	31-8 32-8 33-8	W6 W7 W8	Rose-35 Deng-20 Rose-30	Noah-18 Noah-17 Noah-10	Young-17 George-21 Ilyasova-32	19,683 22,106* 15,389
38 39 40 41 42	Mar. 4 <i>Mar. 5</i> Mar. 7 <i>Mar. 8</i>	W W L	a Philadelphia INDIANA a Milwaukee ORLANDO	92-72 106-104 94-99	31-8 32-8 33-8 33-9	W6 <i>W7</i> W8 <i>L1</i>	Rose-35 Deng-20 Rose-30 Boozer-26	Noah-18 Noah-17 Noah-10 Noah-10	Young-17 George-21 Ilyasova-32 Howard-29	19,683 22,106* 15,389 22,127*
38 39 40 41 42 43	Mar. 4 <i>Mar. 5</i> Mar. 7 <i>Mar. 8</i> <i>Mar. 10</i>	W W L W	a Philadelphia Indiana a Milwaukee Orlando Utah	92-72 106-104 94-99 111-97	31-8 32-8 33-8 33-9 34-9	W6 W7 W8 L1 W1	Rose-35 Deng-20 Rose-30 Boozer-26 Boozer-27	Noah-18 Noah-17 Noah-10 Noah-10 Boozer-8	Young-17 George-21 Ilyasova-32 Howard-29 Millsap-26	19,683 22,106* 15,389 22,127* 22,158*
38 39 40 41 42 43 44	Mar. 4 <i>Mar.</i> 5 Mar. 7 <i>Mar.</i> 8 <i>Mar.</i> 10 <i>Mar.</i> 12	W W L W	Philadelphia INDIANA Milwaukee ORLANDO UTAH NEW YORK	92-72 106-104 94-99 111-97 104-99	31-8 32-8 33-8 33-9 34-9 35-9	W6 W7 W8 L1 W1 W2	Rose-35 Deng-20 Rose-30 Boozer-26 Boozer-27 Rose-32	Noah-18 Noah-17 Noah-10 Noah-10 Boozer-8 Gibson-13	Young-17 George-21 Ilyasova-32 Howard-29 Millsap-26 Anthony-21	19,683 22,106* 15,389 22,127* 22,158* 22,863*
38 39 40 41 42 43 44 45	Mar. 4 Mar. 5 Mar. 7 Mar. 8 Mar. 10 Mar. 12 Mar. 14	W W L W W	 Philadelphia INDIANA Milwaukee ORLANDO UTAH NEW YORK MIAMI 	92-72 106-104 94-99 111-97 104-99 106-102	31-8 32-8 33-8 33-9 34-9 35-9 36-9	W6 W7 W8 L1 W1 W2 W3	Rose-35 Deng-20 Rose-30 Boozer-26 Boozer-27 Rose-32 Lucas III-24	Noah-18 Noah-17 Noah-10 Noah-10 Boozer-8 Gibson-13 Boozer/Gibson-8	Young-17 George-21 Ilyasova-32 Howard-29 Millsap-26 Anthony-21 Wade-36	19,683 22,106* 15,389 22,127* 22,158* 22,863* 23,028*
38 39 40 41 42 43 44 45 46	Mar. 4 Mar. 5 Mar. 7 Mar. 8 Mar. 10 Mar. 12 Mar. 14 Mar. 16	W W L W W	@ Philadelphia Indiana @ Milwaukee Orlando Utah New York Miami Portland	92-72 106-104 94-99 111-97 104-99 106-102 89-100	31-8 32-8 33-9 34-9 35-9 36-9 36-10	W6 W7 W8 L1 W1 W2 W3 L1	Rose-35 Deng-20 Rose-30 Boozer-26 Boozer-27 Rose-32 Lucas III-24 Boozer-22	Noah-18 Noah-17 Noah-10 Noah-10 Boozer-8 Gibson-13 Boozer/Gibson-8 Boozer-14	Young-17 George-21 Hyasova-32 Howard-29 Millsap-26 Anthony-21 Wade-36 Aldridge-21	19,683 22,106* 15,389 22,127* 22,158* 22,863* 23,028* 22,022*
38 39 40 41 42 43 44 45 46 47	Mar. 4 Mar. 5 Mar. 7 Mar. 8 Mar. 10 Mar. 12 Mar. 14 Mar. 16 Mar. 17	W W L W W L	@ Philadelphia Indiana @ Milwaukee Orlando Utah New York Miami Portland Philadelphia	92-72 106-104 94-99 111-97 104-99 106-102 89-100	31-8 32-8 33-9 34-9 35-9 36-9 36-10 37-10	W6 W7 W8 L1 W1 W2 W3 L1	Rose-35 Deng-20 Rose-30 Boozer-26 Boozer-27 Rose-32 Lucas III-24 Boozer-22 Watson-20	Noah-18 Noah-17 Noah-10 Noah-10 Boozer-8 Gibson-13 Boozer/Gibson-8 Boozer-14 Noah-11	Young-17 George-21 Ilyssova-32 Howard-29 Millsap-26 Anthony-21 Wade-36 Aldridge-21 Holiday-30	19,683 22,106* 15,389 22,127* 22,158* 22,863* 23,028* 22,022* 22,225*
38 39 40 41 42 43 44 45 46 47 48	Mar. 4 Mar. 5 Mar. 7 Mar. 8 Mar. 10 Mar. 12 Mar. 14 Mar. 16 Mar. 17 Mar. 19	W W L W W L W	Philadelphia Indiana Milwaukee Orlando Utah New York Miami Portland Philadelphia Grlando	92-72 106-104 94-99 111-97 104-99 106-102 89-100 89-80 85-59	31-8 32-8 33-9 33-9 34-9 35-9 36-9 36-10 37-10 38-10	W6 W7 W8 L1 W1 W2 W3 L1 W1	Rose-35 Deng-20 Rose-30 Boozer-26 Boozer-27 Rose-32 Lucas III-24 Boozer-22 Watson-20 Boozer-24	Noah-18 Noah-17 Noah-10 Noah-10 Boozer-8 Gibson-13 Boozer-14 Noah-11 Boozer-13	Young-17 George-21 Ilyasova-32 Howard-29 Millsap-26 Almony-21 Wade-36 Aldridge-21 Holiday-30 Howard-18	19,683 22,106* 15,389 22,127* 22,158* 22,863* 23,028* 22,022* 22,225* 18,998*
38 39 40 41 42 43 44 45 46 47 48 49	Mar. 4 Mar. 5 Mar. 7 Mar. 8 Mar. 10 Mar. 12 Mar. 14 Mar. 16 Mar. 17 Mar. 19 Mar. 21	W W W W W W W W	a Philadelphia INDIANA a Milwaukee ORLANDO UTAH NEW YORK MIAMI PORTLAND PHILADELPHIA a Orlando a Toronto	92-72 106-104 94-99 111-97 104-99 106-102 89-100 89-80 85-59 94-82	31-8 32-8 33-9 34-9 35-9 36-9 36-10 37-10 38-10 39-10	W6 W7 W8 L1 W1 W2 W3 L1 W1 W2	Rose-35 Deng-20 Rose-30 Boozer-26 Boozer-27 Rose-32 Lucas III-24 Boozer-22 Watson-20 Boozer-24 Deng-17	Noah-18 Noah-17 Noah-10 Noah-10 Boozer-8 Gibson-13 Boozer-Gibson-8 Boozer-14 Noah-11 Boozer-13 Boozer-10	Young-17 George-21 Ilyasova-32 Howard-29 Millsap-26 Anthony-21 Wade-36 Aldridge-21 Holiday-30 Belfay-30 Belfazan-23	19,683 22,106* 15,389 22,127* 22,158* 22,863* 23,028* 22,022* 22,225* 18,998* 17,869
38 39 40 41 42 43 44 45 46 47 48 49	Mar. 4 Mar. 5 Mar. 7 Mar. 8 Mar. 10 Mar. 12 Mar. 14 Mar. 16 Mar. 17 Mar. 19	W W W W W W W W W W W W	Philadelphia Indiana Milwaukee Orlando Utah New York Miami Portland Philadelphia Grlando	92-72 106-104 94-99 111-97 104-99 106-102 89-100 89-80 85-59 94-82 102-101 (07)	31-8 32-8 33-9 33-9 34-9 35-9 36-9 36-10 37-10 38-10	W6 W7 W8 L1 W1 W2 W3 L1 W1 W2 W3	Rose-35 Deng-20 Rose-30 Boozer-26 Boozer-27 Rose-32 Lucas III-24 Boozer-22 Watson-20 Boozer-24	Noah-18 Noah-17 Noah-10 Noah-10 Boozer-8 Gibson-13 Boozer-14 Noah-11 Boozer-13	Young-17 George-21 Ilyasova-32 Howard-29 Millsap-26 Almony-21 Wade-36 Aldridge-21 Holiday-30 Howard-18	19.683 22,106* 15.389 22,127* 22,158* 22,863* 23,028* 22,022* 22,225* 18,998* 17,869 21,841*
38 39 40 41 42 43 44 45 46 47 48 49	Mar. 4 Mar. 5 Mar. 7 Mar. 8 Mar. 10 Mar. 12 Mar. 14 Mar. 16 Mar. 17 Mar. 19 Mar. 21 Mar. 24	W W W W W W W W	® Philadelphia Indiana ® Milwaukee Orlando Utahan New York Miami Portland Philadelphia ® Orlando I orondo	92-72 106-104 94-99 111-97 104-99 106-102 89-100 89-80 85-59 94-82	31-8 32-8 33-9 34-9 35-9 36-9 36-10 37-10 38-10 40-10	W6 W7 W8 L1 W1 W2 W3 L1 W1 W2	Rose-35 Deng-20 Rose-30 Boozer-27 Rose-32 Lucas III-24 Boozer-22 Boozer-24 Boozer-24	Noah-18 Noah-17 Noah-10 Noah-10 Boozer-8 Gilbson-13 Boozer-14 Noah-11 Boozer-13 Boozer-13 Boozer-13 Boozer-10	Young-17 George-21 Ilyasova-32 Howard-29 Millsap-26 Millsap-26 Aldridge-21 Holiday-30 Howard-18 Calderon/J. Johnson-20	19,683 22,106* 15,389 22,127* 22,158* 22,863* 23,028* 22,022* 22,225* 18,998* 17,869
38 39 40 41 42 43 44 45 46 47 48 49 50	Mar. 4 Mar. 5 Mar. 7 Mar. 8 Mar. 10 Mar. 12 Mar. 14 Mar. 16 Mar. 17 Mar. 19 Mar. 21 Mar. 24 Mar. 26	W W L	® Philadelphia INDIANA ® Mitwakee ORLANDO UTAH NEW YORK MIAMI ® Idrando @ Idrando @ Toronto DENVER	92-72 106-104 94-99 111-97 104-99 106-102 89-100 89-80 85-59 94-82 102-101 (01) 91-108	31-8 32-8 33-9 34-9 35-9 36-10 37-10 38-10 40-10 40-11	W6 W7 W8 L1 W1 W2 W3 L1 W1 W2 W3	Rose-35 Deng-20 Rose-30 Boozer-26 Boozer-27 Rose-32 Lucas III-24 Boozer-22 Watson-20 Boozer-24 Deng-17 Boozer-24 Lucas III/Watson-17	Noah-18 Noah-17 Noah-10 Noah-10 Noah-10 Soozer-8 Gisson-13 Soozer-(identification) Soozer-14 Noah-11 Boozer-13 Deng-10 Boozer/Gibson-7	Young-17 George-21 Ilyasova-32 Howard-29 Millsap-26 Alloridge-21 Holiday-30 Howard-18 DeRozan-23 Lawson-27	19,683 22,106* 15,389 22,127* 22,158* 22,863* 23,028* 22,022* 22,225* 18,998* 17,869 21,841* 22,274*
38 39 40 41 42 43 44 45 46 47 48 49 50 51	Mar. 4 Mar. 5 Mar. 7 Mar. 8 Mar. 10 Mar. 12 Mar. 14 Mar. 16 Mar. 17 Mar. 19 Mar. 21 Mar. 24 Mar. 28	W W L W W L W W L W	® Philadelphia INDIANA INDIANA INDIANA INDIANA OLITAN NEW YORK MIAMI PORTLAND PHILADELPHIA ® Toronto TORONTO DENVER ® Alfanta	92-72 106-104 94-99 111-97 104-99 106-102 89-100 89-80 85-59 94-82 102-101 (01) 91-108 98-77	31-8 32-8 33-9 33-9 35-9 36-9 36-10 37-10 38-10 39-10 40-10 40-11 41-11	W6 W7 W8 L1 W1 W2 W3 L1 W1 W2 W3 W4 L1	Rose-35 Deng-20 Rose-30 Boozer-26 Boozer-27 Rose-32 Lucas III-24 Boozer-22 Watson-20 Boozer-24 Deng-17 Boozer-24 Lucas III/Watson-17 Deng-27	Noah-18 Noah-17 Noah-10 Noah-10 Noah-10 Boozer-8 dibson-13 Boozer-(Gibson-8 Boozer-14 Noah-11 Boozer-13 Deng-10 Boozer/Deng-10 Boozer-(Jibson-7 Boozer-9 Boozer-9	Young-17 George-21 Ilyasova-32 Howard-29 Millsap-26 Anthony-21 Wade-36 Aldridge-21 Holiday-30 Howard-18 DEBROZEN-23 Calderon/J. Johnson-20 Lawson-27 Smith-19	19,683 22,106* 15,389 22,127* 22,158* 22,863* 23,028* 22,222* 18,998* 17,869 21,841* 22,274* 16,290
38 39 40 41 42 43 44 45 46 47 48 49 50 51 52 53	Mar. 4 Mar. 5 Mar. 7 Mar. 8 Mar. 10 Mar. 12 Mar. 14 Mar. 16 Mar. 19 Mar. 21 Mar. 22 Mar. 28 Mar. 30	W W L W W L W W L L W W L L W W L L W W L L W W L	® Philadelphia INDIANA INDIANA ORLANDO UTAH NEW YORK MIAMI PORTLAND PHILADELPHIA ® Orlando ® Toronto TORONTO DENVER Allanta DETROIT	92-72 106-104 94-99 111-97 104-99 106-102 89-80 85-59 94-82 102-101 (81) 91-108 89-77 83-71	31-8 32-8 33-9 34-9 35-9 36-10 37-10 38-10 40-10 40-11 41-11	W6 W7 W8 L1 W1 W2 W3 L1 W1 W2 W3 W4 L1 W1 W1	Rose-35 Deng-20 Rose-30 Boozer-27 Rose-32 Lucas III-24 Boozer-20 Boozer-24 Deng-17 Boozer-24 Lucas III/Watson-17 Deng-22 Deng-20	Noah-18 Noah-17 Noah-10 Noah-10 Noah-10 Boozer-8 Gibson-13 Boozer-14 Noah-11 Boozer-13 Boozer-19	Young-17 George-21 Ilyasova-32 Howard-29 Milisap-26 Milisap-26 Aldridge-21 Holiday-30 Howard-18 DeRozan-23 Calderon/I. Johnson-20 Lawson-27 Smilght-16	19,683 22,106* 15,389 22,127* 22,158* 22,863* 23,028* 22,022* 18,998* 17,689 21,841* 22,274* 16,290 22,385*
38 39 40 41 42 43 44 45 46 47 48 49 50 51 52 53 54 55 56	Mar. 4 Mar. 5 Mar. 7 Mar. 8 Mar. 10 Mar. 12 Mar. 14 Mar. 19 Mar. 21 Mar. 24 Mar. 28 Mar. 30 Apr. 1 Apr. 2 Apr. 5	W W L W W L L W W L L W W L L W W L L W W L L W W L L W W L L W W L L W W M L L W W M L L W W M M M M	® Philadelphia INDIANA	92-72 106-104 94-99 111-97 104-99 106-102 89-80 85-59 94-82 102-101 (01) 91-08 89-17 83-71 78-92 93-99 93-86	31-8 32-8 33-9 34-9 35-9 36-10 39-10 40-11 41-11 42-11 42-12 42-13 43-13	W6 W7 W8 L1 W1 W2 W3 L1 W1 W2 W3 W4 L1 W1 W1 W1 L1 L2 W1	Rose-35 Deng-20 Rose-30 Boozer-26 Boozer-27 Rose-32 Lucas III-24 Boozer-22 Boozer-24 Deng-17 Deng-22 Deng-20 Lucas III-19 Deng-24 Deng-24 Deng-26	Noah-18 Noah-17 Noah-10 Noah-10 Noah-10 Noah-10 Boozer-8 Gibson-13 Boozer-14 Noah-11 Boozer-13 Boozer-10 Boozer-10 Boozer-10 Boozer-10 Boozer-20 Boozer-20 Boozer-11 Boozer-11 Boozer-11 Boozer-11 Boozer-11 Boozer-11 Boozer-11	Young-17 George-21 Ilyasova-32 Howard-29 Millsap-26 Millsap-26 Aldridge-21 Holiday-30 Howard-18 DeRozar-23 Calderon/I. Johnson-20 Lawson-27 Smith-19 Knight-16 Westbrook-27 Dragic-21	19,683 22,106* 15,389 15,389 22,127* 22,128* 22,863* 22,0225* 18,998* 17,889 21,841* 22,274* 16,290 22,385* 18,293* 21,936* 22,1936* 22,423*
38 39 40 41 42 43 44 45 46 47 48 49 50 51 52 53 54 55 56 57	Mar. 4 Mar. 5 Mar. 7 Mar. 8 Mar. 10 Mar. 12 Mar. 16 Mar. 19 Mar. 24 Mar. 28 Mar. 28 Mar. 30 Apr. 1 Apr. 5 Apr. 8	W W W W W W W W W W U L W W L W W L	R Philadelphia INDIANA	92-72 106-104 94-99 111-97 106-102 89-100 89-80 85-59 94-82 102-101 (0T) 91-708 98-71 78-92 93-99 93-86 99-100 (0T)	31-8 32-8 33-9 33-9 35-9 36-10 37-10 38-10 40-10 40-11 41-11 42-11 42-12 42-13 43-13 43-14	W6 W7 W8 L1 W1 W2 W3 L1 W1 W2 W3 W4 L1 W1 W1 W1 W1 W1	Rose-35 Deng-20 Rose-30 Boozer-26 Boozer-27 Rose-32 Lucas III-24 Boozer-22 Watson-20 Bouzer-24 Deng-17 Boozer-24 Lucas III/Watson-17 Deng-22 Deng-20 Lucas III-19 Deng-24 Deng-26 Rose-29	Noah-18 Noah-17 Noah-10 Noah-10 Noah-10 Noah-10 Boozer-8 Gibson-13 Boozer-(Gibson-8 Boozer-14 Noah-11 Boozer-13 Boozer-10 Boozer/Deng-10 Boozer/Gibson-7 Boozer-14 Boozer-14 Boozer-14 Boozer-14 Boozer-16	Young-17 George-21 Ilyasova-32 Howard-29 Millsap-26 Anthony-21 Wade-36 Aldridge-21 Holiday-30 Howard-18 DeBozar-23 Calderon/J. Johnson-20 Lawson-27 Smith-18 Westbrook-27 Dragic-21 Pierce-22 Anthony-43	19,683 22,106* 15,389 15,389 22,127* 22,158* 22,863* 23,028* 22,022* 18,998* 17,869 21,841* 22,274* 16,290 22,385* 18,203* 21,936* 21,936* 19,936*
38 39 40 41 42 43 44 45 46 47 48 49 50 51 52 53 54 55 56 57 58	Mar. 4 Mar. 5 Mar. 7 Mar. 8 Mar. 10 Mar. 12 Mar. 14 Mar. 16 Mar. 19 Mar. 21 Mar. 24 Mar. 28 Mar. 30 Apr. 1 Apr. 5 Apr. 8 Apr. 10	W W L W W L W W L W W L W W L W W L W W L W W L W W L W W L W W L W	® Philadelphia INDIANA	92-72 (108-104) 94-99 111-97 104-99 106-102 89-80 98-80 94-82 102-101 (07) 93-108 98-77 83-71 78-82 93-99 93-86 99-100 (07) 98-86	31-8 32-8 33-9 33-9 35-9 36-10 38-10 38-10 40-10 40-11 42-11 42-12 42-13 43-14 44-14	W6 W7 W8 L1 W1 W2 W3 L1 W1 W2 W3 W4 L1 W1 W1 W1 L1 W1	Rose-35 Deng-20 Rose-30 Boozer-26 Boozer-27 Rose-32 Lucas III-24 Boozer-22 Watson-20 Boozer-24 Lucas III/Watson-17 Boozer-24 Lucas III/Watson-17 Deng-20 Lucas III-19 Deng-26 Rose-28 Hamilton-20	Noah-18 Noah-17 Noah-10 Noah-10 Noah-10 Boozer-8 Gibson-13 Boozer-14 Noah-11 Boozer-13 Decer-16 Boozer-19 Boozer-16 Boozer-17 Boozer-18	Young-17 George-21 Ilyasova-32 Howard-29 Millsap-26 Anthony-21 Wade-36 Aldridge-21 Holiday-30 Howard-18 DeBozan-23 Calderon/J. Johnson-20 Lawson-27 Smith-19 Knight-16 Westbrook-27 Dragic-21 Pierce-22 Anthony-43 Anthony-29	19,683 22,106* 15,389 22,127* 22,158* 22,863* 22,022* 22,225* 18,998* 12,841* 22,274* 16,290 18,203* 21,936* 22,438* 22,431*
38 39 40 41 42 43 44 45 46 47 48 49 50 51 52 53 54 55 56 57 58 59	Mar. 4 Mar. 5 Mar. 7 Mar. 8 Mar. 10 Mar. 12 Mar. 14 Mar. 16 Mar. 19 Mar. 21 Mar. 21 Mar. 24 Mar. 20 Apr. 1 Apr. 2 Apr. 1 Apr. 1 Apr. 10 Apr. 10 Apr. 10 Apr. 10 Apr. 10	W W L W W L L W W L L W W L L W W L L W W L L W W L L W W L L W W L L W W M L L W W W M M M M	® Philadelphia INDIANA INDIANA INDIANA INDIANA UTAH NEW YORK MIAMI PORTIAND PHILADELPHIA ® Orando TORONTO TORONTO B (1 Otahama City Houston Beston New York MIAMI NEW YORK MIAMI NI	92-72 105-104 94-99 111-97 104-99 106-102 89-80 89-80 89-80 94-82 93-99 93-97 176-82 93-99 93-86 99-100 99-86 99-100	31-8 32-8 33-9 34-9 35-9 36-10 37-10 40-10 40-10 40-11 42-11 42-12 42-13 43-14 44-14	W6 W7 W8 L1 W1 W2 W3 L1 W1 W2 W3 W4 L1 W1 W1 W2 U1 L2 W1 L1 W1 W1 W2	Rose-35 Deng-20 Rose-30 Boozer-26 Boozer-27 Rose-32 Lucas III-24 Boozer-22 Watson-20 Boozer-24 Deng-17 Boozer-24 Lucas III-Watson-17 Deng-22 Deng-20 Lucas III-9 Deng-24 Deng-24 Boozer-19 Hamilton-20 Boozer-19	Noah-18 Noah-17 Noah-10 Noah-10 Noah-10 Noah-10 Boozer-8 Gibson-13 Boozer-(Gibson-8 Boozer-14 Noah-11 Boozer-13 Boozer-16 Boozer-17 Boozer-18 Boozer-18 Boozer-18 Boozer-18 Boozer-18 Boozer-18 Boozer-18 Boozer-18 Boozer-18	Young-17 George-21 llyasova-32 Howard-29 Millsap-26 Anthony-21 Wade-36 Aldridge-21 Holiday-30 Howard-18 DeRozan-23 Calderon/1, Johnson-20 Lawson-27 Smith-19 Knight-16 Westbrook-27 Dragic-21 Pierce-22 Anthony-43 Anthony-29 James-30	19,683 22,106* 15,389 15,389 22,127* 22,128* 22,863* 22,022* 22,225* 18,998* 17,869 17,869 22,385* 18,293* 21,936* 22,423* 19,763* 19,763* 22,131* 23,015*
38 39 40 41 42 43 44 45 46 47 48 49 50 51 52 53 54 55 56 57 58 59 60	Mar. 4 Mar. 5 Mar. 7 Mar. 10 Mar. 12 Mar. 14 Mar. 19 Mar. 21 Mar. 21 Mar. 22 Mar. 28 Mar. 30 Apr. 1 Apr. 2 Apr. 8 Apr. 10 Apr. 11 Apr. 12 Apr. 15	W W L W W W L L W W L L W W L L W W L L W W L L W W L L W W L L W	® Philadelphia INDIANA	92-72 106-104 94-99 111-97 106-102 89-100 89-80 65-59 94-82 102-101 (017) 91-108 93-86 93-86 95-86 (017) 1003-4 (017)	31-8 32-8 33-9 34-9 35-9 36-9 36-10 39-10 40-11 41-11 42-12 42-13 43-14 44-14 45-14	W6 W7 W8 L1 W1 W2 W3 L1 W1 W2 W3 W4 L1 W1 W1 W2 U1 L2 W1 U1 W1 W2 W3	Rose-35 Deng-20 Rose-30 Boozer-26 Boozer-27 Rose-32 Lucas III-24 Boozer-22 Watson-20 Boozer-24 Deng-17 Boozer-24 Lucas III/Watson-17 Deng-22 Deng-20 Lucas III-19 Deng-24 Deng-26 Rose-29 Hamilton-20 Boozer-19 Boozer-19	Noah-18 Noah-17 Noah-10 Noah-10 Noah-10 Boozer-8 dibson-13 Boozer-(Gibson-8 Boozer-14 Noah-11 Boozer-13 Deng-10 Boozer/Bibson-7 Boozer-16 Boozer-13 Boozer-14 Boozer-13 Boozer-14 Boozer-16 Boozer-16 Boozer-16 Boozer-16 Boozer-16 Boozer-16 Boozer-16 Boozer-16 Boozer-17	Young-17 George-21 Ilyasova-32 Howard-29 Millsap-26 Anthony-21 Wade-36 Aldridge-21 Holiday-30 Howard-18 DERozan-23 Calderon/J. Johnson-20 Lawson-27 Smith-19 Knight-16 Westhrook-27 Dragic-21 Pierce-22 Anthony-43 Anthony-29 James-30 Stuckey-32	19,683 22,106* 15,389 22,127* 22,158* 22,828* 22,022* 22,225* 18,998* 17,889 21,841* 22,274* 18,203* 21,936* 22,423* 19,763* 22,131* 23,015*
38 39 40 41 42 43 44 45 50 51 52 53 55 56 57 58 60 61	Mar. 4 Mar. 5 Mar. 7 Mar. 8 Mar. 10 Mar. 12 Mar. 14 Mar. 19 Mar. 21 Mar. 21 Mar. 28 Mar. 30 Apr. 1 Apr. 5 Apr. 10 Apr. 15 Apr. 15 Apr. 16	W W L W W L W W L W W L W W L W W L W W L W W L W W L W W L W W W L W W W W L W	R Philadelphia INDIANA	32.72 106-104 34-99 311-97 104-99 106-102 89-100 85-59 94-82 102-101 (07) 91-108 98-77 78-92 33-86 99-100 (07) 99-86 99-86 (07) 100-94 (07) 84-87 84-87	31-8 32-8 33-9 34-9 35-9 36-10 38-10 38-10 40-11 41-11 42-11 42-11 42-13 43-13 43-14 45-14 46-15	W6 W7 W8 L1 W1 W2 W3 L1 W1 W2 W3 W4 L1 W1 W2 U1 L2 W1 L1 W1 W2 U1 L2 W1 L1 W1 W2 U1 L2 W1 L1 W1	Rose-35 Deng-20 Rose-30 Boozer-26 Boozer-27 Rose-32 Lucas III-24 Boozer-22 Watson-20 Boozer-24 Deng-27 Deng-20 Lucas III-19 Deng-20 Lucas III-19 Deng-26 Rose-29 Hamilton-20 Boozer-19 Rose-24 Hamilton-20 Boozer-19 Rose-24 Hamilton-22	Noah-18 Noah-17 Noah-10 Noah-10 Noah-10 Noah-10 Noah-10 Noah-10 Noah-11 Noah-11 Noah-11 Noah-11 Noah-11 Noah-11 Noah-11 Noah-12 Glisson-1 Noah-12 Glisson-1 Noah-12 Noah-12 Noah-12 Noah-12 Noah-12 Noah-12 Noah-12 Noah-11	Young-17 George-21 Hyasova-32 Howard-29 Milisap-26 Anthony-21 Wade-36 Aldridge-21 Holiday-30 Howard-18 Calderon/J. Johnson-20 Lawson-27 Smith-19 Knight-16 Westbrook-27 Dragic-21 Pierce-22 Anthony-43 Anthony-29 James-30 Stuckey-32 Seraphin-21	19.683 22.108 22.127* 22.158* 22.022* 22.228* 22.228* 17.869 18.998* 17.869 22.328* 19.203* 19.203* 19.763* 19.763* 19.763* 19.763* 19.763*
38 39 40 41 42 43 44 45 46 47 48 50 51 55 55 56 60 61 62	Mar. 4 Mar. 5 Mar. 7 Mar. 10 Mar. 12 Mar. 14 Mar. 19 Mar. 21 Mar. 24 Mar. 28 Mar. 28 Mar. 28 Mar. 30 Apr. 1 Apr. 5 Apr. 10 Apr. 12 Apr. 16 Apr. 16 Apr. 16	W W L W W L L W W L L W W L L W W L L W W L L W W L L W W L L W W W L L W	® Philadelphia INDIANA	92-72 106-104 94-99 111-97 104-99 106-102 89-80 89-80 88-80 88-80 98-80 98-71 78-92 93-99 93-86 99-100 (01) 99-86 99-100 (01) 99-86 99-80 (07) 100-94 (01) 84-87	31-8 32-8 33-9 34-9 35-9 36-9 36-10 38-10 40-10 40-11 42-11 42-11 42-13 43-13 43-14 44-14 46-14 46-15 47-15	W6 W7 W8 L1 W2 W3 L1 W12 W3 W4 L1 W1 W2 W1 W1 W1 W2 U1 L1 W1	Rose-35 Deng-20 Rose-30 Boozer-26 Rose-32 Lucas III-24 Boozer-22 Watson-20 Boozer-24 Lucas IIII/Watson-17 Deng-22 Deng-20 Lucas IIII/Watson-17 Deng-24 Deng-24 Deng-25 Rose-29 Hamilton-20 Rose-29 Hamilton-21 Rose-24 Hamilton-22 Hamilton-22	Noah-18 Noah-17 Noah-10 Noah-10 Noah-10 Noah-10 Boozer-8 Gibson-3 Boozer-(Gibson-8 Boozer-14 Noah-11 Boozer-13 Boozer-13 Boozer-16 Boozer-16 Boozer-17 Boozer-17 Boozer-17 Boozer-18 Boozer-18 Boozer-18 Boozer-19 Boozer-11 Noah-17	Young-17 George-21 Ilyasova-32 Howard-29 Millsap-26 Anthony-21 Wade-36 Aldridge-21 Holiday-30 Howard-18 DeBozan-23 Calderon/I. Johnson-20 Lawson-27 Smith-19 Knight-16 Westbrook-27 Dragic-21 Pierce-22 Anthony-43 Anthony-29 James-30 Stuckey-32 Seraphin-21 Walker-16	19,683 22,106* 15,389 22,127* 22,158* 22,828* 22,022* 22,225* 18,298* 17,869 22,385* 18,203* 19,763* 22,131* 22,131* 23,015* 17,450 22,307*
38 39 40 41 42 43 44 45 50 51 52 55 56 60 61 62 63	Mar. 4 Mar. 5 Mar. 8 Mar. 10 Mar. 12 Mar. 14 Mar. 16 Mar. 17 Mar. 21 Mar. 24 Mar. 28 Mar. 28 Mar. 28 Mar. 30 Apr. 1 Apr. 8 Apr. 10 Apr. 10	W W L W W L L W W L L W W L L W W L L W W L L W W L L W W W L L W W W L L W W W L L W W W L L W W L W L W L W W L W L W W L W W L W W L W W L W W L W W W L W L W W W L W W W L W W W L W W W W L W W W W W L W W W W W W W W L W	® Philadelphia INDIANA INDIANA Milwaukee ORLANDO UTAH MEW YORK MIANI PORTLAND PHILADELPHIA ® Orlando ® Toronto TORONTO DENVER BALBATI BOSTON BOSTON BOSTON WASHINGTON © Deltoit WASHINGTON © Manital	92-72 106-102 93-90 101-97 106-102 89-100 89-80 85-80 88-71 83-71 78-82 93-86 98-86 99-86 99-86 99-86 99-86 100-94 100-98 100-98 100-98 100-98	31-8 32-8 33-9 33-9 35-9 36-9 36-10 38-10 40-10 40-11 42-11 42-11 42-13 43-14 44-14 45-14 45-14 45-15 47-16	W6 W7 W8 L1 W1 W2 W3 L1 W1 W2 W3 L1 W1 W1 W1 W2 W3 L1 W1 W1 U1 L1 W1 W2 W3 L1 W1	Rose-35 Deng-20 Rose-30 Boozer-26 Boozer-27 Rose-32 Lucas III-24 Boozer-22 Watson-20 Boozer-24 Deng-17 Boozer-24 Lucas III/Watson-17 Deng-22 Deng-20 Lucas III-19 Deng-24 Deng-24 Hamilton-20 Boozer-19 Rose-24 Hamilton-22 Lucas III-16	Noah-18 Noah-17 Noah-10 Noah-10 Noah-10 Noah-10 Boozer-8 Gibson-13 Boozer-14 Noah-11 Boozer-13 Deag-10 Boozer/Gibson-7 Boozer-16 Boozer-16 Boozer-16 Boozer-17 Boozer-18 Boozer-14 Boozer-17 Boozer-18 Boozer-13	Young-17 George-21 Ilyasova-32 Howard-29 Millsap-26 Anthony-21 Wade-36 Aldridge-21 Holiday-30 Howard-18 DeBrozan-23 Calderon/J. Johnson-20 Lawson-27 Smith-19 Knight-16 Knestbrook-27 Dragic-21 Pierce-22 Anthony-43 Anthony-29 James-30 Stuckey-32 Seraphin-21 Walker-16 James-27	19,683 22,105 15,389 22,127* 22,158 22,663* 23,028* 22,022* 18,998* 17,889 17,889 12,324* 16,290 22,385* 18,203* 22,131* 23,015* 17,450 22,307* 14,221
38 39 40 41 42 43 44 45 46 47 48 49 50 51 52 53 54 60 61 62 63 64	Mar. 4 Mar. 5 Mar. 10 Mar. 21 Mar. 24 Mar. 26 Apr. 10 Apr. 22 Apr. 12 Apr. 12 Apr. 14 Apr. 15 Apr. 16 Apr. 16 Apr. 17 Apr. 19 Apr. 10 Apr. 10 Apr. 10 Apr. 11 Apr. 20 Apr. 10	W U L W W L L W W L L W W L L W W L L W W L L W W L L W W L L W W L L W W L W W L W W L W W L W W L W	RPhiladelphia INDIANA INDIANA INDIANA INDIANA INDIANA UTAH NEW YORK MIAMI REW YORK MIAMI ROBENPIA ROBE	92-72 106-104 94-99 111-97 104-99 106-102 89-100 89-80 85-59 94-82 102-101 107-108 98-77 78-82 93-99 93-86 99-100 100-34 101 100-88 72-83 93-86 93-8	31-8 32-8 33-9 34-9 35-9 36-9 36-10 39-10 39-10 40-11 42-11 42-11 42-12 42-13 43-14 45-14 46-14 46-15 47-15 47-16	W6 W7 W8 L1 W1 W2 L1 W1 W1 W2 L1 W1 L1 W1 W2 L1 W1 L1 W1 W1 W1 W1 W1 W1	Rose-35 Deng-20 Rose-30 Boozer-26 Boozer-27 Rose-32 Lucas III-24 Boozer-22 Watson-20 Boozer-24 Deng-17 Boozer-24 Lucas III/Watson-17 Deng-22 Lucas III-19 Deng-24 Beng-26 Rose-29 Hamilton-20 Hamilton-22 Hamilton-22 Lucas III-19 Deng-26 Rose-29 Lucas III-19 Deng-26 Lucas III-19 Deng-26 Rose-29 Lucas III-19 Deng-26 Lucas III-19 Deng-26 Rose-29 Lucas III-19 Deng-26 Lucas III-19 Deng-26 Lucas III-19 Deng-27	Noah-18 Noah-17 Noah-10 Noah-10 Noah-10 Noah-10 Noah-10 Noah-10 Noah-11 Noah-11 Noah-11 Noah-11 Noah-12 Noah-12 Noah-12 Noah-12 Noah-12 Noah-14	Young-17 George-21 Ilyasova-32 Howard-29 Milisap-26 Anthony-21 Wade-36 Aldridge-21 Holiday-30 Howard-18 DeRozan-23 Calderon/1. Johnson-20 Lawson-27 Smith-19 Knight-16 Westbrook-27 Dragic-21 Pierce-22 Anthony-43 Anthony-43 Anthony-29 James-30 Stuckey-32 Suraphin-21 Walker-16 James-27 Mowitzki-17	19,683 22,108 15,389 22,127 22,158 22,863* 23,028* 22,025* 18,998* 17,869 21,841* 22,274* 18,1936* 22,385* 18,103* 19,763* 19,763* 19,763* 12,423* 19,763* 12,433* 19,763* 12,423* 10,4221 20,008* 22,945*
38 39 40 41 42 43 44 45 50 51 52 55 56 60 61 62 63	Mar. 4 Mar. 5 Mar. 8 Mar. 10 Mar. 12 Mar. 14 Mar. 16 Mar. 17 Mar. 21 Mar. 24 Mar. 28 Mar. 28 Mar. 28 Mar. 30 Apr. 1 Apr. 8 Apr. 10 Apr. 10	W W L W W L L W W L L W W L L W W L L W W L L W W L L W W W L L W W W L L W W W L L W W W L L W W L W L W L W W L W L W W L W L W W L W W L W W L W W L W W L W W W L W W W L W W W L W W W W L W W W W L W W W W W L W W W W L W	® Philadelphia INDIANA INDIANA Milwaukee ORLANDO UTAH MEW YORK MIANI PORTLAND PHILADELPHIA ® Orlando ® Toronto TORONTO DENVER BALBATI BOSTON BOSTON BOSTON WASHINGTON © Deltoit WASHINGTON © Manital	92-72 106-102 93-90 101-97 106-102 89-100 89-80 85-80 88-71 83-71 78-82 93-86 98-86 99-86 99-86 99-86 99-86 100-94 100-98 100-98 100-98 100-98	31-8 32-8 33-9 33-9 35-9 36-9 36-10 38-10 40-10 40-11 42-11 42-11 42-13 43-14 44-14 45-14 45-14 45-15 47-16	W6 W7 W8 L1 W1 W2 W3 L1 W1 W2 W3 L1 W1 W1 W1 W2 W3 L1 W1 W1 U1 L1 W1 W2 W3 L1 W1	Rose-35 Deng-20 Rose-30 Boozer-26 Boozer-27 Rose-32 Lucas III-24 Boozer-22 Watson-20 Boozer-24 Deng-17 Boozer-24 Lucas III/Watson-17 Deng-22 Deng-20 Lucas III-19 Deng-24 Deng-24 Hamilton-20 Boozer-19 Rose-24 Hamilton-22 Lucas III-16	Noah-18 Noah-17 Noah-10 Noah-10 Noah-10 Noah-10 Boozer-8 Gibson-13 Boozer-14 Noah-11 Boozer-13 Deag-10 Boozer/Gibson-7 Boozer-16 Boozer-16 Boozer-16 Boozer-17 Boozer-18 Boozer-14 Boozer-17 Boozer-18 Boozer-13	Young-17 George-21 Ilyasova-32 Howard-29 Millsap-26 Anthony-21 Wade-36 Aldridge-21 Holiday-30 Howard-18 DeBrozan-23 Calderon/J. Johnson-20 Lawson-27 Smith-19 Knight-16 Knestbrook-27 Dragic-21 Pierce-22 Anthony-43 Anthony-29 James-30 Stuckey-32 Seraphin-21 Walker-16 James-27	19,683 22,105 15,389 22,127* 22,158 22,663* 23,028* 22,022* 18,998* 17,889 17,889 12,324* 16,290 22,385* 18,203* 22,131* 23,015* 17,450 22,307* 14,221



LEFT TO RIGHT: (front row): Ronnie Brewer, Mike James, C.J. Watson, Derrick Rose, Richard Hamilton, Jimmy Butler, John Lucas III. (middle row): Equipment Manager John Ligmanowski, Strength and Conditioning Coach Erik Helland, Kyle Korver, Luol Deng, Carlos Boozer, Joakim Noah, Omer Asik, Brian Scalabrine, Taj Gibson, Head Athletic Trainer Fred Tedeschi, Assistant Athletic Trainer Jeff Tanaka. (back row): Assistant Video Coordinator Daisuke Yoshimoto, Assistant Strength and Conditioning Coach Nick Papendieck, Assistant Coach Mike Wilhelm, Assistant Coach Adrian Griffin, Assistant Coach Ron Adams, Head Coach Tom Thibodeau, Assistant Coach Andy Greer, Assistant Coach Ed Pinkney, Assistant Coach Rick Brunson, Strength & Conditioning Intern Geoff Puls, Video Intern Jim Topor.

DRAFT: First round, Jimmy Butler (Marquette).


RECORD: 50-16 (FIRST PLACE)

REGULAR SEASON: For the fourth year in a row, and seventh time in eight seasons, the Chicago Bulls qualified for the NBA playoffs ... Chicago led the NBA in wins for the second straight season (50-16), and claimed the top seed in the Eastern Conference for the second consecutive year ... Derrick Rose led the Bulls with 21.8 ppg and 7.9 apg, while Luol Deng posted 15.3 ppg and 6.5 rpg in 39.4 mpg (first in the NBA) ... Chicago finished the season with the best road record in the NBA (24-9, .727) ... Chicago was the only undefeated team in the NBA (21-0) when it scored 100 or more points in a game ... at 8-5, the Bulls were one of two teams in the NBA (along with San Antonio: 17-10) that owned a winning record when its opponent scored 100-or-more points in a contest ... on the year, the Bulls set a franchise record for opponent scoring in a single season (88.2 ppg) ... on March 19 at Orlando, Chicago held the Magic to an opponent franchise record-low 59 points.

PLAYOFFS: Qualified for the seventh time in eight seasons ... eliminated in the first round by the Philadelphia 76ers (2-4).

HONORS: Derrick Rose and Luol Deng were selected to the 2012 NBA All-Star Game in Orlando: it marked the first time since 1997 that Chicago had two players (Michael Jordan and Scottie Pippen) participate in the All-Star Game ... Head Coach Tom Thibodeau and his staff coached the Eastern Conference All-Stars, while Assistant Coach Ron Adams coached the TEAM SHAO squad in the Rising Stars Challenge ... with Chicago's win at Orlando on March 19. Tom Thibodeau reached the 100-win plateau in his 130th career game as a head coach (the fastest to do so in NBA history) ... Derrick Rose was named Eastern Conference Player of the Week twice and Tom Thibodeau earned Eastern Conference Coach of the Month honors three times ... Luol Deng was selected to the NBA's All-Defensive Second Team.

GAME	DATE	W-L	OPPONENT	SCORE BULLS-OPP.	TOTAL RECORD	SK	BULLS HI. SCORER	BULLS HI. REBOUNDER	OPPONENT HI. SCORER	GAME ATTEN.
1	Oct. 31	W	SACRAMENTO	93-87	1-0	W1	Noah-23	Deng-12	Evans-21	21,313*
2	Nov. 2	W	@ Cleveland	115-86	2-0	W2	Boozer/Hamilton-19	Boozer-7	Irving-15	20,562*
3	Nov. 3	L	NEW ORLEANS	82-89	2-1	L1	Deng-19	Noah-11	Vasquez-18	21,758*
4	Nov. 6	W	ORLANDO	99-93	3-1	W1	Deng-23	Noah-9	Afflalo-28	21,216*
5	Nov. 8	L	OKLAHOMA CITY	91-97	3-2	L2	Deng-27	Noah-13	Durant-24	21,737*
6 7	Nov. 10 Nov. 12	W	MINNESOTA Boston	87-80 95-101	4-2 4-3	W1 L1	Robinson-18 Deng-26	Boozer-9 Deng/Noah-11	Pekovic-18 Rondo-20	21,974* 21.712*
8	Nov. 12	W	a Phoenix	112-106 (OT)	4-3 5-3	W1	Boozer-28	Boozer-14	Scola-24	15,305
9	Nov. 14 Nov. 17	Ľ	@ L.A. Clippers	80-101	5-4	L1	Boozer-22	Boozer-12	Griffin-26	19.060*
10	Nov. 18	Ĺ	a Portland	94-102	5-5	L2	Robinson-18	Noah-15	Batum/Matthews-21	20.242*
11	Nov. 21	Ĺ	@ Houston	89-93	5-6	L3	Robinson-21	Boozer-15	Harden-28	15,950
12	Nov. 24	W	a Milwaukee	93-86	6-6	W1	Boozer/Hamilton-22	Boozer-19	Jennings-23	14,812
13	Nov. 26	L	MILWAUKEE	92-93	6-7	L1	Hamilton-30	Boozer-11	Ilyasova-18	21,485*
14	Nov. 28	W	DALLAS	101-78	7-7	W1	Deng-22	Noah-10	Marion-18	21,575*
15	Dec. 1	W	PHILADELPHIA	93-88	8-7	W2	Deng-25	Noah-13	Holiday-23	21,607*
16	Dec. 4	L	INDIANA	76-80	8-8	L1	Robinson-19	Boozer-10	George-34	21,152*
17	Dec. 5	W	@ Cleveland	95-85	9-8	W1 W2	Belinelli-23	Noah-15	Sloan-14	17,893
18 19	Dec. 7 Dec. 8	W	a Detroit New York	108-104 93-85	10-8 11-8	W2 W3	Noah-30 <i>Belinelli/Deng-22</i>	Noah-23 <i>Noah-11</i>	Stuckey-24 Felton-27	17,142 21.852*
20	Dec. 11	Ľ	L.A. CLIPPERS	93-03 89-94	11-0 11-9	W3 L1	Boozer-24	Boozer-13	Griffin-22	21,032*
21	Dec. 12	W	a Philadelphia	96-89	12-9	WI	Noah-21	Deng-12	Holiday-26	15,738
22	Dec. 15	w	BROOKLYN	83-82	13-9	W2	Belinelli-19	Noah-10	Williams-24	21,866*
23	Dec. 17	Ĺ	a Memphis	71-80	13-10	LI	Boozer-16	Boozer-13	Conlev-17	17.305
24	Dec. 18	W	BOSTON	100-89	14-10	W1	Boozer/Deng-21	Noah-13	Rondo-26	21,825*
25	Dec. 21	W	@ New York	110-106	15-10	W1	Deng-29	Deng-13	Anthony-29	19,033*
26	Dec. 22	L	@ Atlanta	75-92	15-11	L1	Deng-11	Noah-9	Horford-20	17,782
27	Dec. 25	L	HOUSTON	97-120	15-12	L2	Robinson-27	Noah-9	Harden-26	22,310*
28	Dec. 29	W	WASHINGTON	87-77	16-12	W1	Belinelli-17	Boozer-12	Beal-14	22,447*
29	Dec. 31	L	CHARLOTTE	81-91	16-13	L1	Deng-20	Boozer-14	Walker-18	21,986*
30 31	Jan. 2	W	@ Orlando	96-94	17-13	W1 W2	Boozer-31 Roozer-27	Boozer/Gibson-11	Nelson-32	18,846*
31 32	Jan. 4 Jan. 7	W	a Miami Cleveland	96-89 118-92	18-13 19-13	W2 W3	B002er-27 B00zer-24	Boozer/Noah-12 Boozer/Noah-11	James-30	20,138*
32 33	Jan. 7 Jan. 9	L V	MILWAUKEE	118-92 96-104	19-13 19-14	L1	Boozer-24 Boozer-22	Noah-12	Waiters-18 Jennings-35	21,355* 21,570*
34	Jan. 11	W	a New York	108-101	20-14	W1	Deng-33	Noah-R	Anthony-39	19,033*
<i>35</i>	Jan. 12	ï	PHOFNIX	81-97	20-15	LI	Boozer-15	Noah-13	Scola-22	21,874*
36	Jan. 14	W	ATLANTA	97-58	21-15	W1	Boozer-20	Noah-16	Scott-10	21,430*
37	Jan. 16	W	a Toronto	107-105 (OT)	22-15	W2	Boozer-36	Noah-14	Anderson-27	18.674
38	Jan. 18	W	a Boston	100-99 (OT)	23-15	W3	Hamilton-20	Boozer-20	Rondo-30	18.624
39	Jan. 19	L	MEMPHIS	82-85 (OT)	23-16	L1	Butler-18	Boozer-14	Gasol-19	22,124*
40	Jan. 21	W	L.A. LAKERS	95-83	24-16	W1	Hinrich-22	Noah-13	Nash-18	22,550*
41	Jan. 23	W	DETROIT	85-82	25-16	W2	Butler-18	Noah-18	Knight-13	21,567*
42	Jan. 25	W	GOLDEN STATE	103-87	26-16	W3	Hinrich-25	Noah-16	Lee-23	21,756*
43	Jan. 26	l	@ Washington	73-86	26-17	L1	Robinson-19	Noah-17	Nene-16	20,308
44	Jan. 28	W	CHARLOTTE	93-85	27-17	W1	Butler-19	Noah-18	Gordon/Walker-18	21,308*
45 46	Jan. 30 Feh. 1	W	a Milwaukee a Brooklyn	104-88 89-93	28-17 28-18	W2	Robinson-24 Belinelli/Deng-18	Deng-13 Gibson-9	llyasova-18 Lopez-20	17,640 17.732*
40	Feb. 2	W	@ Atlanta	93-76	29-18	W1	Deng-25	Gibson-19	Smith-19	17,898
48	Feb. 4	Ľ	a Indiana	101-111	29-19	LI	Belinelli-24	Gibson-11	West-29	18.165*
49	Feb. 7	ì	a Denver	96-128	29-20	12	Cook-19	Deng-8	Chandler-24	19.325*
50	Feb. 8	W	a Utah	93-89	30-20	W1	Boozer-19	Noah-11	Jefferson-32	19,911*
51	Feb. 11	L	SAN ANTONIO	89-103	30-21	L1	Robinson-20	Noah-15	Leonard-26	21,955*
52	Feb. 13	L	@ Boston	69-71	30-22	L2	Belinelli-12	Noah-16	Bass-14	18,624*
53	Feb. 19	W	New Orleans	96-87	31-22	W1	Deng-20	Noah-17	Gordon-20	13,612
54	Feb. 21	L	MIAMI	67-86	31-23	L1	Robinson-14	Boozer-11	James-26	22,640*
55	Feb. 22	W	@ Charlotte	105-75	32-23	W1	Gibson-17	Boozer-10	Walker-27	17,870
56	Feb. 24	Ļ	@ Oklahoma City	72-102	32-24	L1	Deng/Robinson-13	Noah-9	Westbrook-23	18,203*
57 58	Feb. 26 Feb. 28	L W	CLEVELAND Philadelphia	98-101 93-82	32-25 33-25	L2 W1	Boozer-27 Noah-23	Noah-9 Noah-21	Waiters-25 Holiday-22	21,501* 21,576*
58 59	reu. 28 Mar. 2	W	PHILAUELPHIA BROOKLYN	93-82 96-85	33-25 34-25	W1 W2	Noah-21	Noan-21 Noah-10	Honday-22 Lopez-22	21,576* 22,414*
60	Mar. 3	L	a Indiana	92-97	34-23 34-26	WZ L1	Belinelli/Butler-20	Noah-10	West-31	17.533
61	Mar. 6	Ĺ	a San Antonio	83-101	34-27	12	Belinelli-21	Noah-13	Duncan/Ginobili-18	18.581*
62	Mar. 8	W	UTAH	89-88	35-27	W1	Belinelli/Boozer-22	Noah-13	Jefferson-23	21,842*
63	Mar. 10	L	@ L.A. Lakers	81-90	35-28	L1	Robinson-19	Noah-17	Bryant-19	18,997*
64	Mar. 13	L	Sacramento	79-121	35-29	L2	Boozer-21	Noah-9	Evans-26	14,426
65	Mar. 15	W	a Golden State	113-95	36-29	W1	Deng-23	Noah-13	Jack-20	19,596*
66	Mar. 18	L	DENVER	118-119 (OT)	36-30	L1	Robinson-34	Noah-12	Chandler-35	22,138*
67	Mar. 21	L	PORTLAND	89-99	36-31	L2	Noah-18	Boozer-11	Aldridge-28	21,946*
68	Mar. 23	W	INDIANA	87-84 104.07	37-31	W1	Deng-20	Boozer-10	George-23	22,494*
69	Mar. 24 <i>Mar. 27</i>	W	a Minnesota	104-97	38-31	W2	Robinson-22	Boozer-12	Williams-28	17,330
70 71		W	MIAMI @ Dallas	101-97 98-100	39-31 39-32	W3	Deng-28 Donzor/Dong/Dohin 25	Boozer-17	<i>James-32</i> Nowtizki-35	23,014* 20,502*
72	Mar. 30 <i>Mar. 31</i>	W.	DETROIT	98-100 95-94	39-32 40-32	L1 <i>W1</i>	Boozer/Deng/Robin25 Deng-28	Boozer-11 Deng-9	NOWIIZKI-35 Stuckey-25	20,502** 21,864*
73	Mar. 31 Apr. 2	L	@ Washington	9 3-94 86-90	40-32 40-33	L1	иепу-28 Вооzer-19	Boozer/Mohammed-12	Wall-27	2 1,864 • 17.319
74	Apr. 4	W	a wasiingiin a Brooklyn	92-90	40-33 41-33	W1	Boozer-29	Roozer/Muhahilileu-12 Roozer-18	Williams-30	17,319
7 5	Apr. 5	W	ORLANDO	87-86	41-33 42-33	W2	Deng/Robinson-19	Mohammed-11	Williams-50 Udrih-27	22,268*
76	Apr. 7	ľ	a Detroit	85-99	42-33	LI	Boozer-21	Boozer-10	Knight-20	19,577
77	Apr. 9	Ĺ	TORONTO	98-101	42-35	L2	Butler-28	Boozer-11	DeRozan-20	21.487*
78	Apr. 11	W	NEW YORK	118-111 (OT)	43-35	W1	Robinson-35	Boozer-15	Anthony-36	22,464*
79	Apr. 12	ľ	a Toronto	88-97	43-36	LI	Boozer-19	Mohammed-13	Johnson-24	19,800*
80	Apr. 14	L	@ Miami	93-105	43-37	L2	Deng-19	Boozer-20	James-24	19,810*
81	Apr. 15	W	@ Orlando	102-84	44-37	W1	Boozer-22	Butler-10	Vucevic-14	17,297
82	Apr. 17	W	WASHINGTON	95-92	45-37	W2	Boozer-19	Boozer-15	Price-24	22,421*



LEFT TO RIGHT: (front row): Marquis Teague, Marco Belinelli, Nate Robinson, Derrick Rose, Kirk Hinrich, Richard Hamilton, Daequan Cook. (middle row): Assistant Athletic Trainer Jeff Tanaka, Head Athletic Trainer Fred Tedeschi, Luol Deng, Malcom Thomas, Carlos Boozer, Joakim Noah, Nazr Mohammed, Vladimir Radmanovic, Taj Gibson, Jimmy Butler, Equipment Manager John Ligmanowski, Strength and Conditioning Coach Erik Helland. (back row): Assistant Coach Ed Pinckney, Assistant Coach Mike Wilhelm, Assistant Coach Adrian Griffin, Assistant Coach Ron Adams, Head Coach Tom Thibodeau, Assistant Coach Andy Greer, Video Coordinator Daisuke Yoshimoto, Assistant Strength and Conditioning Coach Nick Papendieck, Assistant Video Coordinator Jim Topor, Strength and Conditioning Intern Matt Johnson.

DRAFT: First round, Marquis Teaque (Kentucky).


RECORD: 45-37 (SECOND PLACE)

REGULAR SEASON: For the fifth year in a row, and the eighth time in nine seasons, the Chicago Bulls qualified for the NBA playoffs ... Chicago won 45 or more games for the third straight season and claimed the fifth seed in the Eastern Conference playoffs ... Luol Deng led the team with 16.5 ppg and, for the second season in a row, he led the NBA with 38.7 mpg ... the Bulls ranked third in the NBA in scoring defense (92.9 ppg) ... Carlos Boozer finished fifth in the NBA, and second in the East, with 44 double-doubles (the most by a Bull since Charles Oakley in 1987-88) ... the Bulls snapped Miami's 27-game win streak (the second-longest streak in NBA history) with their 101-97 win on 03/27/13 ... on Jan. 14 versus Atlanta, Chicago held the Hawks to a franchise record-low 58 points ... the Bulls led the NBA in home attendance for the fourth straight season with an average of 21.877 fans per game, as they sold out every home game.

PLAYOFFS: Qualified for the seventh time in eight seasons ... advanced to the Eastern Conference Semifinals after defeating the Brooklyn Nets in Game 7 on the road. 99-93: the win was the franchise's first-ever Game 7 road triumph ... eliminated in the Eastern Conference Semifinals by the Miami Heat (1-4).

HONORS: Luol Deng and Joakim Noah were selected to the 2013 NBA All-Star Game in Houston; it was the second straight season that Chicago placed two players in the NBA's mid-season showcase (Luol Deng and Derrick Rose in 2012) ... Carlos Boozer and Nate Robinson each earned Eastern Conference Player of the Week honors and Tom Thibodeau won Eastern Conference Coach of the Month for the month of January ... Joakim Noah was selected to the NBA's All-Defensive First Team.

GAME		W-L	OPPONENT	SCORE BULLS-OPP.	TOTAL RECORD	SK	BULLS HI. SCORER	BULLS HI. REBOUNDER	OPPONENT HI. SCORER	GAME ATTEN.
1	Oct. 29	L	at Miami	95-107	0-1	L1	Boozer-31	Noah-11	James-17	19,964
2	Oct. 31	W	NEW YORK	82-81	1-1	W1	Rose-18	Noah-15	Anthony-22	22,022*
3	Nov. 2	L	at Philadelphia	104-107	1-2	L1	Boozer-22	Boozer-10	Carter-Williams-26	15,782
4	Nov. 6	L	at Indiana	80-97	1-3	L2	Deng/Rose-17	Boozer-9	George-21	18,165
5	Nov. 8	W	UTAH	97-73	2-3	W1	Deng-19	Deng-11	Hayward-15	21,946*
6	Nov. 11	W	CLEVELAND	96-81	3-3	W2	Boozer-17	Gibson-8	Irving-16	21,778*
7	Nov. 15	W	at Toronto	96-80	4-3	W3	Deng-19	Noah-9	DeRozan-37	19,800
8	Nov. 16	W	INDIANA	110-94	5-3	W4	Deng-23	Gibson-8	Hibbert-14	22,158*
9	Nov. 18	W	CHARLOTTE	86-81	6-3	W5	Deng-21	Boozer-17	Taylor-20	21,628*
10	Nov. 21	L	at Denver	87-97	6-4	L1	Rose-19	Deng-13	Hamilton-17	18,423
11	Nov. 22	L	at Portland	95-98	6-5	L2	Rose-20	Deng-14	Matthews-28	20,618
12 13	Nov. 24	L	at L.A. Clippers	82-121	6-6 6-7	L3	Deng-22 Boozer-26	Mohammed-11 Ronzer-16	Dudley-21	19,245
14	Nov. 25	L W	at Utah	83-89 (OT)		L4 W1			Williams-17	18,936
15	Nov. 27 Nov. 30	W	at Detroit at Cleveland	99-79 93-97	7-7 7-R	WI II	Deng-27 Deng-27	Gibson-8 Noah-8	Stuckey-25 Bynum/Waiters-20	14,228 17.296
16	Dec. 2	Ĺ	NEW ORLEANS	128-131 (30T)	7-0 7-9	L2	Deng-37	Gibson-14	Anderson-36	21,615*
10 17	Dec. 2 Dec. 5	W	MIAMI	120-131 (301)	7-9 8-9	W1	Boozer-27	Noah-15	James-21	22,125*
18	Dec. 7	ï	DETROIT	75-92	8-10	L1	Gibson-21	Gibson-10	Jennings-33	21.737*
19	Dec. 10	Ĺ	MILWAUKEE	74-78	8-11	L2	Dunieavv-24	Boozer-12	Henson-25	21,303*
20	Dec. 10	Ĺ	at New York	78-83	8-12	L3	Dunleavy-20	Ronzer-12	Anthony-30	19,812
21	Dec. 13	W	at Milwaukee	91-90	9-12	WI	Noah-21	Noah-18	Neal-17	15,219
22	Dec. 14	ï	TORONTO	77-99	9-13	LI	Dena-17	Noah-12	Lowry-16	21,386*
23	Dec. 14	ī	ORLANDO	82-83	9-14	L2	Deng-26	Boozer-13	Afflalo-23	21,200*
24	Dec. 18	Ĺ	at Houston	94-109	9-15	L3	Butler-20	Noah-10	Howard-23	18,242
25	Dec. 19	Ĺ	at Oklahoma City	95-107	9-16	L4	Noah-23	Noah-12	Durant-32	18,203
26	Dec. 21	W	CLEVELAND	100-84	10-16	W1	Boozer-19	Noah-18	Bvnum-19	21.658*
27	Dec. 25	W	at Brooklyn	95-78	11-16	W2	Gibson-20	Gibson/Noah-8	Williams-18	17.732
28	Dec. 28	ï	DALLAS	83-105	11-17	LI	Noah-20	Noah-10	Ellis-22	22,099*
29	Dec. 30	W	at Memphis	95-91	12-17	W1	Butler-26	Ronzer/Noah-10	Conley-26	17.688
30	Dec. 31	ï	TORONTO	79-85	12-18	LI	Dena-16	Noah-16	Valanciunas-15	21,507*
31	Jan. 2	w	BOSTON	94-82	13-18	W1	Noah-17	Noah-11	Crawford-22	21,721*
32	Jan. 4	w	ATLANTA	91-84	14-18	W2	Dunieavy-20	Gibson/Noah-12	Millsap/Teague-16	21,539*
33	Jan. 7	W	PHOENIX	92-87	15-18	W3	Gibson-19	Noah-16	Dragic-21	21,181*
34	Jan. 10	W	at Milwaukee	81-72	16-18	W4	Boozer-19	Boozer-13	Mayo-16	15.148
35	Jan. 11	w	CHARLOTTE	103-97	17-18	W5	Augustin-20	Noah-14	Henderson-30	21,413*
36	Jan. 13	ï	WASHINGTON	88-102	17-19	L1	Boozer-19	Noah-16	Nene/Wall-19	21,287*
37	Jan. 15	W	at Orlando	128-125 (30T)	18-19	W1	Noah-26	Noah-19	Oladipo-35	16,489
38	Jan. 17	ï	at Washington	93-96	18-20	LI	Hinrich-18	Noah-12	Wall-23	17.005
39	lan. 18	W	PHILADELPHIA	103-78	19-20	W1	Noah-21	Noah-16	Young-12	21,710*
40	Jan. 20	W	L.A. LAKERS	102-100 (OT)	20-20	W2	Augustin-27	Noah-21	Young-31	21,626*
41	Jan. 22	W	at Cleveland	98-87	21-20	W3	Augustin-27	Noah-18	Irving-26	16,890
42	Jan. 24	Ĺ	L.A. CLIPPERS	95-112	21-21	L1	Boozer-22	Noah-13	Griffin-26	21.755*
43	Jan. 25	W	at Charlotte	89-87	22-21	W1	Augustin-28	Nnah-10	Jefferson-32	18,252
44	Jan. 27	Ĺ	MINNESOTA	86-95	22-22	L1	Boozer-20	Boozer-14	Love-31	21,637*
45	Jan. 29	W	at San Antonio	96-86	23-22	W1	Butler-19	Boozer-12	Parker-20	18,581
46	Feb. 1	Ü	at New Orleans	79-88	23-23	LI	Augustin-23	Noah-16	Davis-24	17.799
47	Feb. 3	Ĺ	at Sacramento	70-99	23-24	L2	Butler-17	Boozer-9	Cousins-25	15,178
48	Feb. 4	W	at Phoenix	101-92	24-24	W1	Boozer-19	Noah-14	Dragic-24	16,636
49	Feb. 6	L	at Golden State	87-102	24-25	L1	Gibson-26	Gibson-13	Curry-34	19,596
50	Feb. 9	W	at L.A. Lakers	92-86	25-25	W1	Noah-20	Noah-13	Kaman-27	18.997
51	Feb. 11	W	ATLANTA	100-85	26-25	W2	Gibson-24	Noah-16	Millsap-15	21,325*
52	Feb. 13	W	BROOKLYN	92-76	27-25	W3	Gibson-16	Noah-13	Pierce-15	21,500*
53	Feb. 19	W	at Toronto	94-92	28-25	W4	Boozer-20	Dunleavy-11	DeRozan-32	17.704
54	Feb. 21	W	DENVER	117-89	29-25	W5	Augustin-24	Noah-11	Foye-23	21.621*
55	Feb. 23	L	at Miami	79-93	29-26	L1	Gibson/Noah-20	Noah-15	Bosh-28	19,848
56	Feb. 25	W	at Atlanta	107-103	30-26	W1	Dunleavy-22	Noah-12	Teague-26	12,418
57	Feb. 26	W	GOLDEN STATE	103-83	31-26	W2	Gibson-21	Noah-17	Crawford-16	21,701*
58	Feb. 28	W	at Dallas	100-91	32-26	W3	Gibson-20	Gibson-15	Ellis-20	20.398
59	Mar. 2	W	NEW YORK	109-90	33-26	W4	Augustin-23	Noah-12	Anthony-21	21,739*
60	Mar. 3	L	at Brooklyn	80-96	33-27	L1	Augustin-16	Boozer-13	Williams-20	17,732
61	Mar. 5	W	at Detroit	105-94	34-27	W1	Augustin-26	Butler-12	Monroe-27	14,007
62	Mar. 7	L	MEMPHIS	77-85	34-28	L1	Gibson-18	Noah/Boozer-8	Gasol-18	21,318*
63	Mar. 9	W	MIAMI	95-88 (OT)	35-28	W1	Augustin-22	Noah-12	Wade-25	22,028*
64	Mar. 11	L	SAN ANTONIO	96-104	35-29	L1	Augustin-24	Noah-8	Ginobili-22	21,634*
65	Mar. 13	W	HOUSTON	111-87	36-29	W1	Dunleavy-21	Noah-10	Lin-21	21,747*
66	Mar. 15	W	SACRAMENTO	94-87	37-29	W2	Noah-23	Noah-11	Thomas-26	22,012*
67	Mar. 17	L	OKLAHOMA CITY	85-97	37-30	L1	Gibson-16	Noah-12	Durant-35	22,261*
68	Mar. 19	W	at Philadelphia	102-94	38-30	W1	Augustin-20	Gibson-13	Young-24	13,222
69	Mar. 21	Ĺ	at Indiana	79-91	38-31	LI	Augustin/Butler-17	Noah-13	Scola-19	18,165
70	Mar. 22	W	PHILADELPHIA	91-81	39-31	W1	Noah-20	Gibson-10	Young-28	21,799*
71	Mar. 24	W	INDIANA	89-77	40-31	W2	Gibson-23	Boozer-10	George-21	21,803*
72	Mar. 28	ï	PORTLAND	74-91	40-32	L1	Boozer-16	Boozer-12	Williams-18	22,055*
73	Mar. 30	W	at Boston	107-102	41-32	W1	Augustin-33	Gibson/Noah-8	Rondo-17	18,624
74	Mar. 31	W	BOSTON	94-80	42-32	W2	Dunleavy-22	Gibson-11	Bass/Bayless-18	21,494*
75	Apr. 2	W	at Atlanta	105-92	43-32	W3	Augustin-23	Noah-10	Millsap-22	17,029
76	Apr. 4	W	MILWAUKEE	102-90	44-32	W4	Butler/Hinrich-17	Noah-13	Knight-22	21,996*
77	Apr. 5	W	at Washington	96-78	45-32	W5	Augustin-25	Noah-12	Wall-20	19,661
78	Apr. 9	W	at Minnesota	102-87	46-32	W6	Augustin-21	Noah-13	Love-17	13,447
79	Apr. 11	W	DETROIT	106-98	47-32	W7	Augustin-24	Noah-12	Drummond-26	22,219*
80	Apr. 13	ĩ	at New York	89-100	47-33	L1	Butler-17	Noah-17	Hardaway Jr20	19,812
81	Apr. 14	W	ORLANDO	108-95	48-33	W1	Dunleavy-22	Boozer-12	O'Quinn-20	22,087*
82	Apr. 16	ľ	at Charlotte	86-91 (OT)	48-34	L1	Augustin-17	Noah-13	Walker-22	17,627
		-		, ,			g			,



LEFT TO RIGHT: (front row): Mike Dunleavy. Kirk Hinrich. D.J. Augustin. Derrick Rose. Jimmer Fredette. Ronnie Brewer. (middle row): Equipment Manager John Ligmanowski, Director of Sports Performance Jennifer Swanson, Tony Snell, Tornike Shengelia, Carlos Boozer, Joakim Noah, Nazr Mohammed, Tai Gibson, Jimmy Butler, Head Athletic Trainer Fred Tedeschi, Assistant Athletic Trainer Jeff Tanaka, (back row): Video Coordinator Daisuke Yoshimoto, Assistant Video Coordinator Paul Miller, Assistant Coach Mike Wilhelm, Assistant Coach Andy Greer, Head Coach Tom Thibodeau, Assistant Coach Adrian Griffin, Assistant Coach Ed Pinckney, Head Strength Coach Nick Papendieck, Assistant Strength Coach Matt Johnson, Strength Coach Intern Daniel Marshall.

DRAFT: First round: Tony Snell (New Mexico): Second round: Erik Murphy (Florida).


RECORD: 48-34 (SECOND PLACE)

REGULAR SEASON: For the sixth season in a row, and the ninth time in 10 seasons, the Chicago Bulls qualified for the NBA playoffs ... Chicago earned the fourth seed in the East with 48 victories—it marked the fourth consecutive season that the Bulls won at least 45 games ... Joakim Noah ranked sixth in the NBA with a team-high 11.3 rpg; Noah also posted 5.4 apg, the most assists by an NBA center since 1979-80 (Sam Lacey averaged 5.7 apg) ... with 431 assists and 121 blocks, Noah became the ninth player in NBA history to record at least 400 assists and 100 blocks in a single season ... Noah also finished second in the league with four triple-doubles ... Jimmy Butler led the league with 38.7 mpg and ranked fourth with 1.90 spg ... Chicago led the NBA in opponent scoring, as it allowed a league-low 91.8 ppg and it finished second in the league in opponent field goal percentage, as the team yielded .430 shooting ... Tom Thibodeau earned his 200th career victory with a win at Atlanta (04/02/14) ... the Bulls led the NBA in home attendance for the fifth straight season with an average of 21,716 fans per game and extended their home sellout streak to 164 games.

PLAYOFFS: Qualified for the ninth time in 10 seasons ... eliminated in the First Round of the Eastern Conference Playoffs by the Washington Wizards (1-4).

HONORS: Joakim Noah was selected as a reserve to the 2014 NBA All-Star Game in New Orleans; for Noah, it was his second straight All-Star nod ... Noah was chosen NBA Defensive Player of the year by the media and became the second Bull to claim the award (Michael Jordan in 1987-88) ... Noah also earned All-NBA First Team and NBA All-Defensive First Team honors, while Jimmv Butler was chosen to the NBA's All-Defensive Second Team.

GAME	DATE	W-L	OPPONENT	SCORE BULLS-OPP.	TOTAL RECORD	SK	BULLS HI. SCORER	BULLS HI. Rebounder	OPPONENT HI. SCORER	GAME ATTEN.
1	Oct. 29	W	@ New York	104-80	1-0	W1	Gibson-22	Gasol-11	Anthony-14	19,812*
2	Oct. 31	L	CLEVELAND	108-114 (OT)	1-1	L1	Hinrich/Rose-20	Noah-13	James-36	22,879*
3	Nov. 1	W	a Minnesota	106-105	2-1	W1	Butler-24	Noah-11	Martin-33	19,356*
4 5	<i>Nov. 4</i> Nov. 5	W	ORLANDO a Milwaukee	98-90 95-86	3-1 4-1	W2 W3	Butler-21 Gibson-23	Gasol-13 Gasol-14	Harris-21	21,809*
6	Nov. 7	W	a Milwaukee a Philadelphia	118-115	4-1 5-1	W4	Dunleavy-27	Gasol-12	Antetokounmpo-13 Wroten-31	13,098 16.820
7	Nov. 8	Ľ	BOSTON	101-110	5-2	L1	Brooks-26	Noah-11	Turner-19	22.104*
8	Nov. 10	W	DETROIT	102-91	6-2	W1	Rose-24	Gasol-15	Smith-19	21,431*
9	Nov. 13	W	a Toronto	100-93	7-2	W2	Gasol-27	Gasol-11	Lowry-20	19.800*
10	Nov. 15	Ĺ	INDIANA	90-99	7-3	LI	Butler-32	4 tied-6	Hill/Price/Scola-21	22,248*
11	Nov. 17	W	@ L.A. Clippers	105-89	8-3	W1	Butler-22	Noah-16	Crawford-24	19,319*
12	Nov. 20	L	a Sacramento	88-103	8-4	L1	Butler-23	Noah-11	Cousins-22	17,317*
13	Nov. 21	L	a Portland	87-105	8-5	L2	Mirotic-24	Mirotic-11	Lillard-21	19,866*
14	Nov. 24	W	@ Utah	97-95	9-5	W1	Butler-25	Gasol-9	Favors-21	18,904
15	Nov. 25	L	a Denver	109-114	9-6	L1	Butler-32	Gasol-11	Lawson-20	17,033
16 17	Nov. 28	W	@ Boston	109-102	10-6	W1 W2	Butler-22	Gasol-15	Sullinger-23	18,203
18	Nov. 30 <i>Dec. 2</i>	Ľ	@ Brooklyn DALLAS	102-84 129-132 (20T)	11-6 11-7	L1	Butler-26 Gasol-29	Gasol-13 Gasol/Noah-14	Bogdanovic-13 <i>Ellis-38</i>	17,732* 22.042*
19	Dec. 2	W	a Charlotte	102-95	12-7	W1	Gasol-19	Gasol-15	Walker-23	16.887
20	Dec. 6	ï	GOLDEN STATE	102-112	12-8	LI	Butler-24	Gasol-20	Green-31	22,353*
21	Dec. 10	W	BROOKLYN	105-80	13-8	W1	Rose-23	Gasol-16	Williams-17	21.646*
22	Dec. 12	w	PORTLAND	115-106	14-8	W2	Rose-31	Gasol/Gibson-10	Aldridge/Lillard-35	21,725*
23	Dec. 14	W	a Miami	93-75	15-8	W3	Dunleavy-22	Gasol/Gibson-9	Deng/Wade-17	19,600*
24	Dec. 15	L	a Atlanta	86-93	15-9	L1	Butler-22	Gibson-17	Horford-21	16,805
25	Dec. 18	W	NEW YORK	103-97	16-9	W1	Butler-35	Noah-13	Hardaway Jr23	21,875*
26	Dec. 19	W	@ Memphis	103-97	17-9	W2	Butler-31	Noah-13	Conley-21	18,119*
27	Dec. 22	W	TORONTO	129-120	18-9	W3	Rose-29	Butler-11	Lowry-34	21,846*
28	Dec. 23	W	Washington	99-91	19-9	W4	Rose-25	Noah-11	Wall-18	20,356*
29	Dec. 25	W	L.A. LAKERS	113-93	20-9	W5	Gasol-23	Gasol-13	Johnson-19	22,865*
30	Dec. 27	W	NEW ORLEANS	107-100	21-9	W6	Butler-33	Gibson-10	Davis-29	21,935*
31 32	Dec. 29 Dec. 30	W L	a Indiana	92-90	22-9	W7	Butler-27	Dunleavy-10	Copeland-17	18,165*
32 33	Jan. 1	W	BROOKLYN Denver	82-96 106-101	22-10 23-10	L1 W1	Dunleavy-23 Butler-26	Noah-12 Noah-11	Lopez-29 Chandler-22	22,032* 21,794*
34	Jan. 1 Jan. 3	W	BOSTON	100-101 109-104 (OT)	23-10 24-10	W2	Gasol-29	Gasol-16	Turner-29	21,734*
35	Jan. 5	W	HOUSTON	114-105	25-10 25-10	W2 W3	Gasol-27	Gasol-14	Smith-21	21,520
36	Jan. 7	ï	UTAH	77-97	25-10	L1	Butler-16	Butler-11	Favors-20	21,379*
37	Jan. 9	ī	a Washington	86-102	25-12	L2	Rose-19	Gasol-13	Gortat-21	20,356*
38	Jan. 10	W	MILWAUKEE	95-87	26-12	W1	Gasol-46	Gasol-18	Kniaht-20	21,781*
39	Jan. 12	Ĺ	ORLANDO	114-121	26-13	L1	Gasol-28	Gasol-14	Oladipo/Vucevic-33	21,302*
40	Jan. 14	L	WASHINGTON	99-105	26-14	L2	Rose-32	Gasol-8	Pierce-22	21,498*
41	Jan. 16	W	@ Boston	119-103	27-14	W1	Rose-29	Gasol-11	Sullinger-20	18,624*
42	Jan. 17	L	ATLANTA	99-107	27-15	L1	Rose-23	Gasol-15	Korver-24	22,024*
43	Jan. 19	L	a Cleveland	94-108	27-16	L2	Butler-20	Gasol-11	James-26	20,562*
44	Jan. 22	W	SAN ANTONIO	104-81	28-16	W1	Rose-22	Gasol-17	Leonard-16	21,648*
45	Jan. 23	W	@ Dallas	102-98	29-16	W2	Rose/Butler-20	Gasol-16	Nowitzki-24	20,408*
46 47	Jan. 25	L W	MIAMI	84-96	29-17	L1	Rose-19	Gasol-17	Wade-26	21,918*
48	Jan. 27 Jan. 29	W L	 Golden State L.A. Lakers 	113-111 (OT) 118-123 (2OT)	30-17 30-18	W1 L1	Rose-30 Butler-35	Gasol-16 Noah-17	Thompson-30 Hill-26	19,596* 18,997*
49	Jan. 30	Ĺ	@ Phoenix	93-99	30-10	L2	Rose-23	Gasol-19	Bledsoe-23	18,055*
50	Feb. 4	Ĺ	a Houston	90-101	30-20	L3	Butler-27	Noah-19	Harden-27	18.325*
51	Feh. 7	W	a New Orleans	107-72	31-20	W1	Gasol/Rose-20	Gasol-15	Evans-15	18.402*
52	Feb. 8	W	a Orlando	98-97	32-20	W2	Butler-27	Gasol-15	Oladipo-18	16,944
53	Feb. 10	W	SACRAMENTO	104-86	33-20	W3	Gasol-26	Gasol-16	Gay-24	21,560*
54	Feb. 12	W	CLEVELAND	113-98	34-20	W4	Rose-30	Noah-15	James-31	21,920*
55	Feb. 20	L	@ Detroit	91-100	34-21	L1	Butler-30	Noah-14	Butler/Monroe-20	19,053
56	Feb. 21	W	PHOENIX	112-107	35-21	W1	Gasol-22	Gasol-14	Tucker-20	22,292*
57	Feb. 23	W	MILWAUKEE	87-71	36-21	W2	Snell-20	Noah-16	Middleton-17	21,434*
58	Feb. 25	L	CHARLOTTE	86-98	36-22	L1	Gasol-25	Gasol-13	Kidd-Gilchrist-18	21,509*
59 60	Feb. 27 Mar. 1	W	MINNESOTA L.A. CLIPPERS	96-89 86-96	37-22 37-23	W1	Butler-28 Mirotic-29	Noah/Butler-12 Gasol-15	Martin-18	21,635*
61	mar. i Mar. 3	L W	L.A. CLIPPERS Washington	86-96 97-92	37-23 38-23	L1 W1	Mirotic-29 Mirotic-23	6asoi-15 Noah-12	Paul-28 Wall-21	21,680* 21,468*
62	mar. 5 Mar. 5	W	OKLAHOMA CITY	37-32 108-105	39-23	W1 W2	Mirotic-26	Noah/Gasol-12	Westbrook-43	21,400*
63	Mar. 6	,,,	a Indiana	84-98	39-23	11	Gasol-18	Gasni-10	S. Hill-16	18.165*
64	Mar. 8	Ĺ	@ San Antonio	105-116	39-25	L2	Gasol-23	Gasol-15	Parker-32	18,581*
65	Mar. 9	Ĺ	MEMPHIS	91-101	39-26	L3	Snell-21	Mirotic-12	Gasol-23	21,815*
66	Mar. 11	W	a Philadelphia	104-95 (OT)	40-26	W1	Brooks-31	Gasol-16	Smith-23	12.400
67	Mar. 13	Ü	a Charlotte	91-101	40-27	LI	Brooks-24	Mirotic-9	Henderson-20	19.183*
68	Mar. 15	L	@ Oklahoma City	100-109	40-28	L2	Mirotic-27	Gasol-8	Westbrook-36	18,203*
69	Mar. 18	W	INDIANA	103-86	41-28	W1	Mirotic-25	Gasol-14	S. Hill-13	21,753*
70	Mar. 20		TORONTO	108-92	42-28	W2	Mirotic-29	Mirotic-11	DeRozan-27	21,998*
71	Mar. 21	L	a Detroit	91-107	42-29	L1	Gasol-27	Noah-13	Jackson-22	20,347
72	Mar. 23	W	CHARLOTTE	98-86	43-29	W1	Mirotic-28	Gasol-12	Walker-29	21,646*
73	Mar. 25	W	@ Toronto	116-103	44-29	W2	Butler-23	Dunleavy-7	Vasquez-22	19,800*
74	Mar. 28	W	NEW YORK	111-80	45-29	W3	Mirotic-24	Gasol-12	Bargnani-14	22,152*
75 76	Apr. 1	L	a Milwaukee	91-95	45-30	L1	Butler-25	Gasol-11	Carter-Williams-21	15,215
76	Apr. 3	W	DETROIT © Clausland	88-82	46-30	W1	Gasol-26	Gasol-10	Jackson-22	22,058*
77	Apr. 5	L	@ Cleveland	94-99	46-31	L1	Dunleavy-24	Mirotic-10	Irving-27	20,562*
78 79	Apr. 8	L W	@ Orlando	103-105	46-32 47-32	L2 W1	Butler-19	Noah-11 Gasol-15	Oladipo-23 Whiteside-19	18,249
79 80	Apr. 9 Apr. 11	W	@ Miami Philadelphia	89-78 114-107	47-32 48-32	W2	Gasol-16 Gasol-24	68801-15 Gasol-13	Covington-22	19,641* 22,273*
81	Apr. 13	W	a Brooklyn	113-86	4 0-32 49-32	WZ W3	Mirntin-26	Gasol-11	Bogdanovic-17	17,732*
82	Apr. 15	w	ATLANTA	91-85	50-32	W4	Brooks-23	Gasol-13	Schroder-21	22,172*
					22 OF		2. 00 20		J. J	,11 -



LEFT TO RIGHT: (front row): Doug McDermott, Tony Snell, E'Twaun Moore, Kirk Hinrich, Derrick Rose, Aaron Brooks, Jimmy Butler, Mike Dunleavy. (middle row): Equipment Manager John Ligmanowski, Director of Sports Performance Jennifer Swanson, Cameron Bairstow, Nazr Mohammed, Pau Gasol, Joakim Noah, Nikola Mirotić, Tai Gibson, Assistant Athletic Trainer Armando Rivas, Head Athletic Trainer Jeff Tanaka. (back row): Video Coordinator Daisuke Yoshimoto, Assistant Video Coordinator Paul Miller, Assistant Coach Mike Wilhelm, Assistant Coach Andy Greer, Head Coach Tom Thibodeau, Assistant Coach Adrian Griffin, Assistant Coach Ed Pinckney, Head Strength Coach Nick Papendieck, Assistant Strength Coach Matt Johnson, Strength Associate Ed Streit.

DRAFT: First round: Jusuf Nurkic (Croatia), Gary Harris (Michigan State); Second round: Cameron Bairstow (New Mexico).

RECORD: 50-32 (SECOND PLACE)

REGULAR SEASON: For the seventh season in a row, and the 10th time in 11 seasons, the Chicago Bulls qualified for the NBA playoffs ... Chicago earned the third seed in the East with 50 victories—it marked the fifth consecutive season that the Bulls won at least 45 games ... the team posted a winning record on the road for a franchise-record fifth consecutive season ... Pau Gasol led the NBA with a career-high 54 double-doubles, as he averaged 18.5 ppg and 11.8 rpg (fourth in the NBA); Gasol's double-double total was the fourth-most in franchise history for a single season ... for the second straight season, Jimmy Butler led the league in minutes per game (38.7 mpg) ... Jimmy Butler ranked 15th in the NBA with a career-high 20.0 ppg and 11th in the league with 1.75 spg ... Chicago ranked fourth in the league in opponent field goal shooting (.435) and ninth in the NBA in opponent scoring (97.8 ppg) ... the Bulls led the NBA in home attendance for the sixth straight season with an average of 21,866 fans per game and extended their home sellout streak to 205 games.

PLAYOFFS: Qualified for the 10th time in 11 seasons ... defeated the Milwaukee Bucks in the First Round of the Eastern Conference Playoffs (4-2) ... eliminated in the Eastern Conference Semifinals by the Cleveland Cavaliers (2-4).

HONORS: Pau Gasol was selected as a starter for the 2015 NBA All-Star Game in New York, while Jimmy Butler was a reserve for the East squad ... Nikola Mirotić was chosen to play in the Rising Stars Challenge at All-Star Weekend ... Butler earned Eastern Conference Player of the Month honors for October/November ... Mirotić was named Eastern Conference Rookie of the Month for December and March ... Butler was named the NBA's Most Improved Player and earned All-Defensive Second Team honors ... Joakim Noah claimed the J. Walter Kennedy Citizenship Award ... Gasol won the Magic Johnson Award ... Gasol earned All-NBA Second Team honors ... Mirotić was named to the NBA All-Rookie First Team ... the franchise received the inaugural ESPN Sports Humanitarian Team of the Year Award.

GAME	DATE	W-L	OPPONENT	SCORE BULLS-OPP.	TOTAL RECORD	SK	BULLS HI. SCORER	BULLS HI. Rebounder	OPPONENT HI. SCORER	GAME ATTEN.
1	Oct. 27	W	CLEVELAND	97-95	1-0	W1	Mirotić-19	Gibson-10	James-25	21,957*
2	Oct. 28	W	@ Brooklyn	115-100	2-0	W2	Butler-24	Gasol/Mirotić-9	Lopez-26	17,732*
3	Oct. 30	L	@ Detroit	94-98 (OT)	2-1	L1	Butler-23	Gasol-12	Morris-26	16,035
4	Nov. 1	W	ORLANDO	92-87 105-130	3-1 3-2	W1 L1	Gasol/Mirotić-16 Butler-26	Noah-9 Gasol-8	Fournier-19 Lamb-20	21,585* 15.136
5 6	Nov. 3 <i>Nov. 5</i>	L W	@ Charlotte OKLAHOMA CITY	100-130 104-98	3−2 4-2	W1	Rose-29	Gasol-10	Durant-33	21.861*
7	Nov. 7	Ľ	MINNESOTA	92-103 (OT)	4-2 4-3	L1	Gasol-21	Gasol-14	Wiggins-31	21,001*
8	Nov. 9	W	a Philadelphia	111-88	5-3	W1	Mirotić-20	Mirotić-10	Okafor-21	13,879
9	Nov. 13	W	CHARLOTTE	102-97	6-3	W2	Butler-27	Noah-18	Batum-28	21,749*
10	Nov. 16	W	INDIANA	96-95	7-3	W3	Rose-23	Gasol-13	George-26	21,660*
11	Nov. 18	W	@ Phoenix	103-97	8-3	W4	Butler-32	Noah-11	Knight-23	17,377
12	Nov. 20	L	a Golden State	94-106	8-4	L1	Butler-28	Gasol/Mirotić-10	Curry-27	19,596*
13	Nov. 24	W	@ Portland	93-88	9-4	W1	Butler-22	Gasol-14	Lillard-19	19,393*
14	Nov. 27	L	@ Indiana	92-104	9-5	L1	Mirotić-25	Gasol-11	George-33	18,165*
15	Nov. 30	W	SAN ANTONIO	92-89	10-5	W1	Gasol-18	Gasol-13	Leonard-25	21,909*
16	Dec. 2	W L	DENVER	99-90	11-5	W2	Gasol-26	Gasol-19	Barton-16	21,349*
17 18	Dec. 5 Dec. 7	L	CHARLOTTE PHOENIX	96-102 101-103	11-6 11-7	L1 L2	Butler-25 Gasol-22	Gasol-11 Gasol-10	Batum-24 Knight-21	21,770* 21,337*
19	Dec. 9	Ĺ	a Boston	100-105	11-8	L3	Butler-36	Gasol-15	Thomas-20	17,318
20	Dec. 10	W	L.A. CLIPPERS	83-80	12-8	W1	Gasol-24	Noah-13	Griffin-18	21,491*
21	Dec. 12	w	NEW ORLEANS	98-94	13-8	W2	Gasol-18	Gasol-11	Davis/Evans-22	21,605*
22	Dec. 14	w	PHILADELPHIA	115-96	14-8	W3	Butler-23	Noah-15	Okafor-22	21,166*
23	Dec. 16	W	MEMPHIS	98-85	15-8	W4	Butler-24	Gasol-14	Lee-18	21,032*
24	Dec. 18	L	DETROIT	144-147 (40T)	15-9	L1	Butler-43	Gasol-15	Drummond-33	21,534*
25	Dec. 19	L	a New York	91-107	15-10	L2	Noah-21	Portis-11	Anthony-27	19,812*
26	Dec. 21	W	BROOKLYN	102-105	15-11	L3	Butler-24	Gasol/Gibson-9	Lopez-21	21,825*
27	Dec. 25	W	a Oklahoma City	105-96	16-11	W1	Butler-23	Gasol-13	Durant-29	18,203*
28	Dec. 26	L	a Dallas	111-118	16-12	L1	Rose-25	Gasol-9	Barea-26	20,392*
29	Dec. 28	W	TORONTO	104-97	17-12	W1	Gasol/Snell-22	Gibson-11	Lowry-28	21,898*
30	Dec. 30	W	INDIANA	102-100 (OT)	18-12	W2	Brooks-29	Gibson-14	G. Hill-20	22,206*
31 32	Jan. 1	W	NEW YORK a Toronto	108-81	19-12 20-12	W3 W4	Butler-23	Portis-10	Anthony-20	22,443*
32 33	Jan. 3 Jan. 5	W	MILWAUKEE	115-113 <i>117-106</i>	20-12 21-12	W4 W5	Butler-42 Butler-32	Gasol-13 Gibson-14	DeRozan-24 Middleton-26	19,800*
34	Jan. 7	W	BOSTON	101-92	22-12	Wa Wa	Butler-19	Gasol-18	Crowder-17	21,686* 21,497*
35	Jan. 9	Ľ	a Atlanta	105-120	22-12	L1	Butler-27	Mirotić-10	Horford-33	19,010*
<i>36</i>	Jan. 11	Ĺ	WASHINGTON	100-114	22-14	L2	Rose-23	Gasol-10	Wall-17	21,409*
37	Jan. 12	ī	a Milwaukee	101-106	22-15	L3	Butler-30	Gasol-14	Antetokounmpo-29	16,867
38	Jan. 14	W	a Philadelphia	115-111 (OT)	23-15	W1	Butler-53	Noah-16	Covington-25	14.063
39	Jan. 15	Ĺ	DALLAS	77-83	23-16	L1	Rose-18	Gibson-11	Nowitzki-21	22,056*
40	Jan. 18	W	@ Detroit	111-101	24-16	W1	Gasol-31	Gasol-12	Ilyasova/Jackson-19	18,935*
41	Jan. 20	L	GOLDEN STATE	94-125	24-17	L1	Rose-29	Gasol/Portis-8	Curry-25	23,152*
42	Jan. 22	L	a Boston	101-110	24-18	L2	Butler-28	Butler-14	Thomas-22	18,624*
43	Jan. 23	W	a Cleveland	96-83	25-18	W1	Gasol-25	Gasol-10	James-26	20,562*
44	Jan. 25	L	MIAMI	84-89	25-19	L1	Gasol-19	Gasol-17	Wade-28	21,720*
45	Jan. 28	W	@ L.A. Lakers	114-91	26-19	W1	Butler-26	Gasol-12	Clarkson-16	18,997*
46	Jan. 31	L	@ L.A. Clippers	93-120	26-20	L1	Butler-23	Gasol-14	Crawford-26	19,325*
47 48	Feb. 1	L W	@ Utah	96-105 (OT)	26-21 27-21	L2 W1	Butler-26 Moore-24	Gibson-11	Hayward-27	18,811*
48	Feb. 3 Feb. 5	W L	SacramentoDenver	107-102 110-115	27-21	L1	Rose-30	Gasol-13 Rose-9	Cousins-30 Gallinari-33	17,317* 19,155*
50	Feb. 6	Ĺ	a Minnesota	105-112	27-22	L2	Gasol-25	Gasol-8	Towns-26	17.876
51	Feh. 8	Ĺ	@ Charlotte	91-108	27-24	L3	Gasol-22	Gasol-10	Walker-30	15,886
52	Feb. 10	Ĺ	ATLANTA	90-113	27-25	L4	Gasol-20	Gasol/Portis-10	Schroder-18	21,709*
53	Feb. 18	ī	@ Cleveland	95-106	27-26	L5	Rose-28	Portis-10	James-25	20,562*
54	Feb. 19	W	TORONTO	116-106	28-26	W1	McDermott-30	Gasol-11	Lowry-27	21,849*
55	Feb. 21	W	L.A. LAKERS	126-115	29-26	W2	Moore/Rose-24	Gibson-8	Bryant/Randle-22	23,143*
56	Feb. 24	W	WASHINGTON	109-104	30-26	W3	Moore/Gibson-17	Gasol-15	Beal-19	21,560*
57	Feb. 26	L	a Atlanta	88-103	30-27	L1	McDermott-20	Gasol-17	Teague-19	18,123*
58	Feb. 27	L	PORTLAND	95-103	30-28	L2	Gasol-22	Gasol/Portis-16	Lillard-31	21,962*
59	Mar. 1	L	@ Miami	111-129	30-29	L3	Rose-17	Gasol-9	Whiteside-26	19,654*
60	Mar. 2	L	@ Orlando	89-102	30-30	L4	Rose-16 Gasol-28	Dunleavy/Portis-6	Vucevic-24	16,072
61 62	Mar. 5 Mar. 7	W	HOUSTON MILWAUKEE	108-100 100-90	31-30 32-30	W1 W2	Rose-22	Gasol-17 Gasol-17	Harden-36 Bayless-20	22,203* 21.672*
63	Mar. 10	L	a San Antonio	101-109	32-30 32-31	WZ L1	Gasol/Rose-21	Gasol-12	Leonard-29	18,418*
64	Mar. 11	Ĺ	MIAMI	96-118	32-31	L2	Gasol-17	Gasol-12	Dragic-26	22,067*
65	Mar. 14	W	a Toronto	109-107	33-32	WI	McDermott-29	Gibson-10	Lowry-33	19,800*
66	Mar. 16	ľ.	a Washington	96-117	33-33	LI	McDermott-20	Holiday/Felicio/Butler-6	Wall-29	19,556
67	Mar. 17	W	BROOKLYN	118-102	34-33	W1	McDermott-25	Portis-14	Bogdanovic-26	21,513*
68	Mar. 19	W	UTAH	92-85	35-33	W2	Rose-22	Gibson-10	Favors-24	21,856*
69	Mar. 21	W	SACRAMENTO	109-102	36-33	W3	Gibson/Rose-18	Gasol-14	Collison/Cousins-19	21,531*
70	Mar. 23	L	NEW YORK	107-115	36-34	L1	Mirotić-35	Mirotić-6	Porzingis-29	21,788*
71	Mar. 24	L	a New York	94-106	36-35	L2	Rose-30	Gibson/Mirotić-6	Anthony-26	19,812*
72	Mar. 26	L	@ Orlando	89-111	36-36	L3	Gibson-16	Felicio/Portis-7	Dedmon-18	18,846*
73	Mar. 28	L	ATLANTA	100-102	36-37	L4	Rose-20	Gasol/Gibson-12	Teague-26	21,761*
74	Mar. 29	W	@ Indiana	98-96	37-37	W1	Mirotić-28	Gasol-11	George-20	17,050
75	Mar. 31	W	@ Houston	103-100	38-37	W2	Mirotić-28	Gasol-10	Harden-24	18,244*
76	Apr. 2	L	DETROIT	90-94	38-38	L1	Butler-28	Butler-17	Jackson-22	22,197*
77	Apr. 3	W	@ Milwaukee	102-98	39-38	W1	Butler-25	Gasol-8	Antetokounmpo-34	15,768
78	Apr. 5	L	@ Memphis	92-108	39-39	L1	Mirotić-20	Gasol-10	Randolph-27	17,591
79 00	Apr. 7	W.	@ Miami	98-106 105-102	39-40	L2	Butler-25	Gasol-12	Wade-21	19,771*
80 81	Apr. 9 Apr. 11	W	CLEVELAND a New Orleans	105-102 121-116	40-40 41-40	W1 W2	Butler-21 Butler-23	Gasol-12 Portis-R	James-33 Ennis III-29	22,186* 16,867*
82	Арг. 13	W	PHILADELPHIA	121-116 115-105	41-40 42-40	W2 W3	Mirotić-32	Portis-14	Covington-27	21,777*
UZ.	npr. 13	a	I IIILNUELFIIIA	113-103	72-40	HJ	mii oue-J2	1 01 113-17	Jornigion-21	21,111



LEFT TO RIGHT: (front row): Doug McDermott, E'Twaun Moore, Tony Snell, Jimmy Butler, Derrick Rose, Aaron Brooks, Justin Holiday. Mike Dunleavy. (middle row): Equipment Manager John Ligmanowski, Head Strength Coach Nick Papendieck, Assistant Strength Coach Matt Johnson, Cameron Bairstow, Nikola Mirotić, Pau Gasol, Joakim Noah, Bobby Portis, Tai Gibson, Cristiano Felicio. Head Athletic Trainer Jeff Tanaka, Director of Sports Performance Jennifer Swanson, Assistant Athletic Trainer Armando Rivas. (back row): Basketball Operations Associate George Neilson, Strength Associate Ed Streit, Assistant Coach Charlie Henry, Assistant Coach Randy Brown, Associate Head Coach Jim Boylen, Head Coach Fred Hoiberg, Assistant Coach Pete Myers, Assistant Coach Mike Wilhelm, Assistant Equipment Manager Charrod Saddler, Video Coordinator Nate Loenser, Basketball Operations Associate Chase Buford.

DRAFT: First round: Bobby Portis (Arkansas).

RECORD: 42-40 (FOURTH PLACE)

REGULAR SEASON: Posted a winning record for the eighth consecutive season, and 11th of the last 12 seasons ... on Jan. 14 at Philadelphia, Jimmy Butler became the fourth Bull in team history to score 50-or-more points in a game when he posted a career-high 53 points (51 came in regulation); in that same game, Butler also added 10 boards, six assists and three steals, and he became just the fifth player over the last 30 seasons to notch those numbers in a game ... Pau Gasol posted 16.5 points, 11.0 rebounds, 4.1 assists and 2.03 blocks a game—Gasol is the first player in the NBA since Kevin Garnett in 2003-04 to record those marks ... Jimmy Butler produced the first two triple-doubles of his career ... Gasol notched the 500th double-double of his career at Houston on 0.3/31/16. Gasol also recorded two triple-doubles ... Butler ranked 16th in the NBA with a career-high 20.9 ppg and 18th in the league with 1.64 spg ... Fred Hoiberg earned his first win as a head coach with Chicago's 97-95 win over Cleveland on Opening Night ... the Bulls led the NBA in home attendance for the seventh straight season with an average of 21,821 fans per game and extended their home sellout streak to 266 games.

PLAYOFFS: Failed to qualify.

HONORS: For the second straight season, Jimmy Butler and Pau Gasol were chosen as NBA All-Stars for the Eastern Conference squad: Gasol replaced Butler due to a left knee injury Butler suffered on Feb. 5 at Denver ... Butler earned All-Defensive Second Team honors for the third consecutive season; he joined Jerry Sloan, Norm Van Lier, Michael Jordan and Scottie Pippen as the only players in franchise history to earn the distinction at least three years in a row ... Nikola Mirotić was chosen to play in the Rising Stars Challenge at All-Star Weekend in Toronto, but missed the game due to an appendectomy ... Jerry Reinsdorf was elected to the Naismith Memorial Basketball Hall of Fame.

GAME	DATE	W-L	OPPONENT	SCORE BULLS-OPP.	TOTAL RECORD	SK	BULLS HI. SCORER		OPPONENT HI. SCORER	GAME ATTEN.
1	Oct. 27	W	BOSTON	105-99	1-0	W1	Butler-24	Gibson-10	Thomas-25	21,501*
2	Oct. 29	W	INDIANA	118-101	2-0	W2	McDermott-23	Gibson/Felício-8	George/Turner-20	21,373*
3 4	Oct. 31 Nov. 2	W	at Brooklyn at Boston	118- 88 100-107	3-0 3-1	W3 L1	Butler-22 Butler-23	Gibson-11 Butler/Gibson/Rondo-9	Bogdanovic-15 Thomas/Johnson-23	15,842 18,624*
4 5	Nov. 4	Ĺ	NEW YORK	100-107 104-117	3-2	L2	Wade-35	Wade-10	Porzingis-27	22,376*
6	Nov. 5	ī	at Indiana	94-111	3-3	L3	Butler/Portis-16	Gibson-10	Teague-21	17,020
7	Nov. 7	W	ORLANDO	112-80	4-3	W1	Butler-20	Gibson-11	Gordon-15	21,320*
8	Nov. 9	L	at Atlanta	107-115	4-4	L1	Butler-39	Gibson-7	Sefolosha-20	16,354
9 10	Nov. 10 <i>Nov. 12</i>	W	at Miami Washington	98-95 106-95	5-4 6-4	W1 W2	Butler-20 Butler-37	Rondo-12	Whiteside-20 Morris-24	19,600*
10 11	Nov. 12 Nov. 15	W	at Portland	10 0-95 113-88	0-4 7-4	W2 W3	Butler-37 Butler-27	Lopez-13 Butler-12	MOTTIS-24 Lillard-19	21,962* 19.393*
12	Nov. 17	W	at Utah	85-77	8-4	W4	Butler-20	Butler/Lopez-12	Gobert-16	19,911*
13	Nov. 19	L	at L.A. Clippers	95-102	8-5	L1	Wade-28	Rondo/Wade-9	Griffin-26	19,060*
14	Nov. 20	W	at L.A. Lakers	118-110	9-5	W1	Butler-40	Mirotić-15	Williams-25	18,997*
15	Nov. 22 Nov. 25	L W	at Denver	110-107	9-6	L1 W1	Butler-35	Gibson/Rondo-11	Murray-24	14,328
16 17	NOV. 20	Ľ	at Philadelphia L.A. LAKERS	105-89 90-96	10-6 10-7	L1	Butler/Wade-26 Butler-22	Rondo-8 <i>Gibson-10</i>	llyasova-14 Clarkson/Williams-18	18,234 21,773*
18	Dec. 2	W	CLEVELAND	111-105	11-7	W1	Butler-26	Gibson-11	James-27	21,775*
19	Dec. 3	Ĺ	at Dallas	82-107	11-8	LI	Butler-26	Butler-9	Matthews-26	19,867*
20	Dec. 5	L	PORTLAND	110-112	11-9	L2	Wade-34	Lopez-14	Lillard-30	21,351*
21	Dec. 6	L.	at Detroit	91-102	11-10	L3	Butler-32	Gibson-10	Harris-22	14,305
22 23	Dec. 8 Dec. 10	W	SAN ANTONIO Miami	95- 91 105-100	12-10 13-10	W1 W2	Wade-20 Butler-31	Rondo-10 Lopez-10	Leonard-24 Dragic-21	21,489* 21,450*
23 24	Dec. 13	L L	MINNESOTA	103-100 94-99	13-10 13-11	WZ L1	Butler-27	Lupez-IU Butler-9	urayıc-21 LaVine-24	21,450*
25	Dec. 15	Ĺ	at Milwaukee	97-108	13-12	L2	Butler-21	Felício/Portis/Rondo-6	Antetokounmpo-30	16,704
26	Dec. 16	Ĺ	MILWAUKEE	69-95	13-13	L3	Wade-12	Portis-8	Antetokounmpo-22	21,324*
27	Dec. 19	W	DETROIT	113-82	14-13	W1	Butler-19	Rondo-8	Leuer-16	21,400*
28	Dec. 21	L	WASHINGTON	97-107	14-14	L1	Butler-20	Butler/Gibson-11	Wall-23	21,358*
29 30	Dec. 23 Dec. 25	l L	at Charlotte at San Antonio	91-103 100-110	14-15 14-16	L2 L3	Butler-26 Wade-24	Mirotić-10 Gibson-7	Batum/Walker-20	19,249*
ฮบ 31	Dec. 26	W	INDIANA	90-85	14-16 15-16	W1	Wade-21	Lonez-12	Aldridge-33 Brooks-19	18,428* 21,922*
32	Dec. 28	w	BROOKLYN	101-99	16-16	W2	Butler-40	Butler-10	Lopez-33	21,957*
33	Dec. 30	Ĺ	at Indiana	101-111	16-17	LI	Butler-25	Felício-12	George-32	17,928*
34	Dec. 31	L	MILWAUKEE	96-116	16-18	L2	Butler-26	Lopez-10	Antetokounmpo-35	21,838*
35	Jan. 2	W	CHARLOTTE	118-111	17-18	W1	Butler-52	Butler-12	Walker-34	21,612*
36 37	Jan. 4 Jan. 7	W	at Cleveland	106-94	18-18 19-18	W2 W3	Butler-20 Butler-42	Gibson-7 Butler/McDermott-10	James-31 DeRozan-36	20,562*
37 38	Jan. 7 Jan. 9	L L	TORONTO OKLAHOMA CITY	123-118 (OT) 94-109	19-18 19-19	W3 L1	Wade-22	Felício-11	Nekuzan-36 Adams-22	21,195* 21,923*
39	Jan. 10	Ĺ	at Washington	99-101	19-20	L2	Valentine-19	Gibson-12	Wall-26	14.361
40	Jan. 12	Ĺ	at New York	89-104	19-21	L3	Wade-22	Gibson-9	Anthony-23	19,812*
41	Jan. 14	W	NEW ORLEANS	107-99	20-21	W1	Butler-28	Gibson-15	Davis-36	21,916*
42	Jan. 15	W	at Memphis	108-104	21-21	W2	McDermott-31	Butler/Gibson-8	Conley-28	18,119*
43	Jan. 17	L	DALLAS	98-99	21-22	L1	Butler-24	Butler-9	Barnes-20	21,294*
44 45	Jan. 20 Jan. 21	L W	at Atlanta Sacramento	93-102 102-99	21-23 22-23	L2 <i>W1</i>	Butler-19 Wade-30	Portis-7 <i>Felício-10</i>	Schröder-25 Cousins-42	16,328 21,606*
46	Jan. 24	W	at Orlando	100-92	23-23	W2	Wade-30 Wade-21	Felicio-10	Vucevic-20	18.846*
47	Jan. 25	ï	ATLANTA	114-119	23-24	LI	Butler-40	Gibson-10	Schroder-24	21,445*
48	Jan. 27	L	MIAMI	88-100	23-25	L2	Wade-15	Rondo-7	Dragic-26	22,082*
49	Jan. 29	W	PHILADELPHIA	121-108	24-25	W1	Butler-28	Lopez-9	Ilyasova-31	21,606*
50	Feb. 1	W	at Oklahoma City	128-100	25-25	W2	Butler-28	Gibson-8	Westbrook-28	18,203*
51 52	Feb. 3 Feb. 6	L W	at Houston at Sacramento	117-121 (OT) 112-107	25-26 26-26	L1 W1	Carter-Williams-23 Wade-31	Lopez-11 Crtr-Williams/Lopez/Wade-6	Harden-42 Lawson-22	18,055* 17,608*
53	Feb. 8	Ľ	at Golden State	92-123	26-27	L1	Lopez-17	Lopez-10	Thompson-28	19,596*
54	Feb. 10	Ĺ	at Phoenix	97-115	26-28	L2	Butler-20	Lopez-7	Booker-27	18,055*
55	Feb. 12	L	at Minnesota	89-117	26-29	L3	McDermott/Portis-16	Carter-Williams-7	Wiggins-27	19,356*
56	Feb. 14	W	TORONTO	105- 94	27-29	W1	McDermott-20	Lopez/Felício -6	Lowry-22	21,220*
57	Feb. 16	W	BOSTON	104-103	28-29	W2	Butler-29	Lopez/Gibson/Portis-8	Thomas-29	21,866*
58 59	Feb. 24 Feb. 25	W	PHOENIX at Cleveland	128-121 (0T) 117-99	29-29 30-29	W3 W4	Wade-23 Wade-20	Mirotić-8 Butler/Mirotić-10	<i>Booker-27</i> Irving-34	21,641* 20.562*
60	Feb. 28	ï	DENVER	107-125	30-30	LI	Rondo/Wade-19	Valentine-7	Gallinari-22	21,015*
61	Mar. 2	W	GOLDEN STATE	94- 87	31-30	W1	Butler-22	Portis-13	Curry-23	22,253*
62	Mar. 4	L	L.A. CLIPPERS	91-101	31-31	L1	Butler-16	Portis/Mirotić-7	Crawford-25	22,807*
63	Mar. 6	L	at Detroit	95-109	31-32	L2	Butler-28	Butler-9	Jackson-26	16,039
64	Mar. 8	L	at Orlando	91-98	31-33	L3	Butler-21	Lopez-9	Payton-22	16,063
65 66	Mar. 10 Mar. 12	L L	HOUSTON at Roston	94-115 80-100	31-34 31-35	L4 L5	Wade-21 Lopez/Valentine-13	Lauvergne-9 Portis-8	Anderson-21 Thomas-22	21,995* 18.624*
67	Mar 13	W	at Charlotte	115-109	32-35	W1	Mirntić-24	PUHS-0 Mirntić-11	Tamh-26	16,024
68	Mar. 15	ï	MEMPHIS	91- 98	32-36	LI	Rondo-17	Butler/Portis/Valentine-i		21,583*
69	Mar. 17	L	at Washington	107-112	32-37	L2	Butler-28	Lopez-12	Beal-24	20,356*
70	Mar. 18	W	UTAH	95-86	33-37	W1	Butler-23	Valentine-12	Hill-18	21,953*
71	Mar. 21	L	at Toronto	120-122 (OT)	33-38	[]	Butler-37	Butler-10	DeRozan-42	19,800*
72 72	Mar. 22	W	DETROIT DUIL ADEL DULA	117- 95	34-38	WI	Mirotić-28	Lauvergne-7	Harris/Morris-14	21,503*
73 74	Mar. 24 Mar. 26	L W	PHILADELPHIA at Milwaukee	107-117 109-94	34-39 35-39	<i>L1</i> W1	<i>Butler-36</i> Mirotić-28	Portis-11 Rondo-9	Saric-32 Antetokounmpo-22	21,558* 17,669
7 5	Mar. 30	W	CLEVELAND	99-93	36-39	W2	Mirotić-28	Lopez-11	James-26	22,282*
	Apr. 1	W	ATLANTA	106-104	37-39	W3	Butler-33	Rondo-11	Schröder-29	22,019*
76		W	at New Orleans	117-110	38-39	W4	Butler-39	Portis-11	Davis-30	18,306*
76 77	Apr. 2						D -I 00	Mirotić-10		
77 78	Apr. 4	L	at New York	91-100	38-40	L1	Butler-26		Anthony-23	19,812*
77 78 79	Apr. 4 Apr. 6	L W	at Philadelphia	102-90	39-40	W1	Mirotić-22	Portis-11	Luwawu-Cabarrot-18	15,177
77 78	Apr. 4	L								



LEFT TO RIGHT: (Front row): Head Athletic Trainer Jeff Tanaka, Assistant Athletic Trainer Armando Rivas, Cameron Pavne, Anthony Morrow, Dwyane Wade, Jimmy Butler, Rajon Rondo, Jerian Grant, Isaiah Canaan, Equipment Manager John Ligmanowski, Director of Sports Performance Chip Schaefer. (Middle row): Assistant Equipment Manager Charrod Saddler, Denzel Valentine, Paul Zipser, Nikola Mirotić, Joffrey Lauvergne, Robin Lopez, Bobby Portis, Cristiano Felício, Michael Carter-Williams, Physical Therapist Mike Orr. (Back row): Basketball Operations Associate Ryan Nadeau, Basketball Operations Associate Derrick Mallison, Video Coordinator Paul Miller, Assistant Coach Charlie Henry, Assistant Coach Randy Brown, Associate Head Coach Jim Boylen, Head Coach Fred Hoiberg, Assistant Coach Pete Myers, Assistant Coach Mike Wilhelm, Player Development Coordinator Chase Buford, Strength Coach Matthew Johnson, Assistant Strength Coach Ed Streit.

DRAFT: First Round: Denzel Valentine (Michigan State); Second Round: Paul Zipser (Germany).

RECORD: 41-41 (FOURTH PLACE)

REGULAR SEASON: For the 12th time in 14 seasons, the Chicago Bulls qualified for the NBA playoffs ... Chicago clinched the eighth seed in the East with 41 victories ... the Bulls recorded their ninth straight season without a losing record ... the Bulls 67 rebounds at Portland on Nov. 15 were the most in a single game in the league, and the fourth-highest total in team history ... Chicago's defense ranked sixth in the NBA (102.4), offense rebounds per game ranked second (12.18) and total rebounds per game ranked third (46.29) ... on Jan. 2 vs. Charlotte, Jimmy Butler scored 52 points and became the second Bull ever to post multiple 50-point games ... Butler became the first Bull to record back-to-back seasons with multiple triple-doubles since Joakim Noah (2012-13, 2013-14) ... Butler finished the season fifth in steals per game in the NBA (1.88) and tied for fourth in minutes per game (37.0) ... Raion Rondo reached 75 career games with 15+ assists, which ranks eighth among NBA players over the last 30 years ... Rondo ranked 10th in the league in assists per game (6.7) ... the Bulls led the league in home attendance for the eighth consecutive season with an average of 21.680 fans per game.

PLAYOFFS: Eliminated in the First Round of the Eastern Conference Playoffs by the Boston Celtics (2-4).

HONORS: Jimmy Butler was voted by NBA fans as a starter for the NBA All-Star Game, making it his third consecutive appearance for the Eastern Conference squad ... Butler earned All-NBA Third Team honors ... Butler received the April NBA Cares Community Assist Award ... he earned Eastern Conference Player of the Week honors three times (Nov. 21, Jan. 9 and April 3) ... Butler was a member of the 2016 USA Basketball Men's National Team that won the gold medal in the Rio Olympics ... Nikola Mirotić was a member of the 2016 Spain Men's Basketball National Team that won the bronze medal in the Rio Olympics.

	DATE	W-L	OPPONENT	SCORE BULLS-OPP		SK	BULLS HI. SCORER	BULLS HI. Rebounder	OPPONENT HI. SCORER	GAME Atten.
1	Oct 19	L	@Toronto	100-117	0-1	L1	Lopez-18	Lopez/Markkanen-8	Valanciunas-23	19,800*
2	Oct 21	L	SAN ANTONIO	77-87	0-2	L2	Lopez-16	Markkanen-12	Aldridge-28	21,640*
3	Oct 24	L	@Cleveland	112-119	0-3	L3	Holiday-25	Markkanen-8	James-34	20,562*
4 5	Oct 26 Oct 28	W L	ATLANTA OKLAHOMA CITY	91- 86 69-101	1-3 1-4	W1 L1	Lopez-16 Markkanen-15	Markkanen-12 Valentine-9	Belinelli-23 Anthony-21	21,104* 21,706*
5 6	Nov 1	Ĺ	aMiami	91- 97	1-4 1-5	L1 L2	Markkanen-25	Nwaba-11	Dragic-20	19.600*
7	Nov 3	W	@Orlando	105-83	2-5	W1	Holiday-19	Inner-10	Fournier-21	19,171*
8	Nov 4	ï	NEW ORLEANS	90-96(OT)	2-6	L1	Holiday-18	Holiday/Lopez-9	Davis-27	21,254*
9	Nov 7	Ĺ	aToronto	114-119	2-7	L2	Portis-21	Portis-13	DeRozan-24	19,800*
10	Nov 10	Ĺ	INDIANA	87-105	2-8	L3	Portis-20	Portis-11	Oladipo-25	22,416*
11	Nov 11	ī	@San Antonio	94-133	2-9	L4	Lonez/Portis-17	Portis-6	Gasol-21	18.418*
12	Nov 15	ì	@Oklahoma City	79-92	2-10	L5	Markkanen/Blakeney-16	Portis-9	Westbrook-21	18,203*
13	Nov 17	W	CHARLOTTE	123-120	3-10	W1	Holiday-27	Markkanen-7	Walker-47	20,493
14	Nov 19	L	@Phoenix	105-113	3-11	L1	Markkanen-26	Markkanen-13	Warren-27	16,264
15	Nov 21	L	@L.A. Lakers	94-103	3-12	L2	Valentine-17	Markkanen-14	Kuzma-22	18,997*
16	Nov 22	L	@Utah	80-110	3-13	L3	Lopez-15	Dunn-9	Favors-23	17,434
17	Nov 24	L	@Golden State	94-143	3-14	L4	Grant-21	Portis-8	Curry-33	19,596*
18	Nov 26	L	MIAMI	93-100	3-15	L5	Grant-24	Valentine-13	Dragic-24	20,928*
19	Nov 28	L	PHOENIX	99-104	3-16	L6	Holiday-25	Mrkn/Lopez/Vitn-6	Booker-33	18,324
20	Nov 30	L	@Denver	110-111	3-17	L7	Lopez/Markkanen-20	Markkanen-9	Barton-37	15,156
21	Dec 1	L	SACRAMENTO	106-107	3-18	L8	Grant-17	Nwaba-9	Randolph-25	19,268
22	Dec 4	L	CLEVELAND	91-113	3-19	L9	Dunn-15	Portis-9	Love/Wade-24	21,323*
23	Dec 6	L	@Indiana	96-98	3-20	L10	Dunn-18	Valentine-8	Oladipo-27	13,013
24	Dec 8	W	@Charlotte	119-111(OT)	4-20	W1	Markkanen-24	Markkanen-12	Howard-25	14,077
25	Dec 9	W	NEW YORK	104-102	5-20	W2	Mirotić-19	Markkanen-8	Porzingis-23	20,149
26	Dec 11	W	BOSTON	108-85	6-20	W3 W4	Mirotić-24	Mirotić-8	Horford-15	19,617
27 28	Dec 13 Dec 15	W	UTAH @Milwaukee	103-100 115-109	7-20 8-20	W4 W5	<i>Mirotić-29</i> Portis-27	<i>Mirotić-9</i> Portis-12	Mitchell-32 Middleton/Antetokounmpo-29	18,102 16,921
29	Dec 18	W	PHILADELPHIA	117-115	9-20	W6	Mirotić/Dunn-22	Mirotic-13	Saric-27	20,796
30	Dec 20	W	ORLANDO	112- 94	9-20 10-20	WO W7	Valentine-16	mirotić/Valentine-10	Vucevic-18	20,730
31	Dec 21	Ľ	aCleveland	112-115	10-20	L1	Markkanen-25	Holiday-7	James-34	20,562*
32	Dec 23	Ĺ	@Boston	92-117	10-27	12	Portis-17	Mirotić-9	Irving-25	18,624*
33	Dec 26	W	@Milwaukee	115-106	11-22	W1	Mirotic-24	Nwaba-9	Antetokounmpo-28	18,717*
34	Dec 27	W	NEW YORK	92-87	12-22	W2	Dunn-17	Holiday/Valentine-9	Porzinais-23	21.883*
35	Dec 29	W	INDIANA	119-107	13-22	W3	Markkanen-32	Markkanen/Grant/Portis-7	Collison-30	21,178*
36	Dec 31	L	@Washington	110-114	13-23	L1	Mirotić-21	Markkanen-9	Beal-39	20,356*
37	Jan 1	L	PORTLAND	120-124(OT)	13-24	L2	Dunn-22	Mirotic-10	McCollum-32	20,860
38	Jan 3	L	TORONTO	115-124	13-25	L3	Holiday-26	Markkanen-12	DeRozan-35	20,056
39	Jan 5	W	@Dallas	127-124	14-25	W1	Dunn-32	Mirotic-10	Matthews-24	20,073
40	Jan 6	L	@Indiana	86-125	14-26	L1	Portis-15	Markkanen/Valentine-5	Oladipo-23	17,923
41	Jan 8	L	HOUSTON	107-116	14-27	L2	Portis-22	Markkanen/Valentine-8	Paul/Gordon-24	17,462
42	Jan 10	W	@New York	122-119(20T)	15-27	W1	Markkanen-33	Markkanen-10	Beasley-26	19,812*
43	Jan 13	W	DETROIT	107-105	16-27	W2	Markkanen-19	Dunn-8	Bradley-26	21,613*
44	Jan 15	W	MIAMI	119-111	17-27	W3	Holiday-25	Markkanen-9	Dragic-22	20,546
45	Jan 17	L	GOLDEN STATE	112-119	17-28	L1	Mirotic-24	Markkanen-8	K. Thompson-38	21,372*
46	Jan 20	W	@Atlanta	113-97	18-28	W1	Lopez-20	LaVine-9	Schroder-18	15,597
47	Jan 22	L	@New Orleans	128-132(20T)	18-29	L1	Grant/Lopez-22	Markkanen-17	Cousins-44	17,101*
48	Jan 24	L	@Philadelphia	101-115	18-30	L2	Portis-22 <i>Mirotić-18</i>	Portis-11	Embiid-22	20,547*
49 50	Jan 26 Jan 28	L	L.A. LAKERS MILWAUKEE	103-108 96-110	18-31 18-32	L3 L4	Mirotic-18 Valentine-18	Markkanen/Valentine-11 Markkanen-10	Ingram-25 Antetokounmpo-27	21,827* 21,630
50 51	Jan 20 Jan 31	Ĺ	aPortland	108-124	18-33	15	LaVine-23	Portis-10	McCollum-50	19.000
52	Feb 3	Ĺ	@L.A. Clippers	103-124	18-34	L6	LaVine-21	Portis-13	Harris/Gallinari-24	19,068*
53	Feb 5	Ĺ	@Sacramento	98-104	18-35	17	LaVine-27	Portis-14	Bogdanovic-15	17.583*
54	Feb 9	W	MINNESOTA	114-113	<i>19-35</i>	W1	LaVine-35	Grant-8	Butler-38	21.558*
55	Feb 10	ï	WASHINGTON	90-101	19-36	LI	Holiday-15	Valentine/Markkanen-10	Satoransky-25	21,112*
56	Feb 12	w	ORLANDO	105-101	20-36	W1	Markkanen-21	Holiday-9	Hezonja-24	18,611
57	Feb 14	Ĺ	TORONTO	98-122	20-37	LI	Portis-18	Markkanen/Nwaba-6	Lowry/Ibaka-20	21,006*
58	Feb 22	L	PHILADELPHIA	115-116	20-38	L2	Portis-38	Nwaba-9	Simmons-32	21,312*
59	Feb 24	L	@Minnesota	104-122	20-39	L3	LaVine-21	Nwaba-9	Teague-25	18,978*
60	Feb 26	L	@Brooklyn	87-104	20-40	L4	Dunn-23	Valentine-13	Crabbe-21	15,081
61	Feb 27	L	@Charlotte	103-118	20-41	L5	LaVine-21	Portis-10	Walker-31	14,521
62	Mar 2	W	DALLAS	108-100	21-41	W1	Portis-22	Markkanen-12	Barnes-26	21,017
63	Mar 5	L	BOSTON	89-105	21-42	L1	Valentine-20	Vonleh-9	Brown-21	21,286*
64	Mar 7	W	MEMPHIS	119-110	22-42	W1	Markkanen-22	Portis-10	Brooks-29	20,210
65	Mar 9	L	@Detroit	83-99	22-43	L1	Payne-17	Markkanen/Valentine-8	Griffin-25	17,406
66	Mar 11	W	@Atlanta	129-122	23-43	W1	LaVine/Portis-21	Portis-10	Prince-38	15,266
67	Mar 13	L	L.A. CLIPPERS	106-112	23-44	L1	Portis-19	Portis-9	Jordan-29	20,912
68	Mar 15	W	@Memphis	111-110	24-44	W1	LaVine-20	Vonleh-10	Evans-25	16,511
69	Mar 17	L	CLEVELAND	109-114	24-45	<i>L1</i>	Valentine-34	Portis-15	James-23	22,983*
70	Mar 19	L	@New York	92-110	24-46	L2	Felicio-17	Vonleh-12	Hardaway Jr22	18,835
71	Mar 21	L	DENVER	102-135	24-47	L3	Felicio-16	Portis/Vonleh-8	Millsap-22 Muhammad 21	20,671
72	Mar 23	L	MILWAUKEE @Dotroit	105-118	24-48	L4	Valentine-20	Felicio-11	Muhammad-21	21,698*
73 74	Mar 24 Mor 27	L	@Detroit	95-117	24-49	L5	Valentine-18 Markkanen-22	Felicio-9 Vanlah 12	Tolliver-25	19,139
74 75	Mar 27 Mar 20	L	@Houston @Miami	86-118	24-50	L6 L7	Markkanen-22 Nwaba-15	Vonleh-12 Bortie 16	Gordon-31 Richardson-22	18,055
75 76	Mar 29 Mar 30	W	@Miami @Orlando	92-103	24-51	W1	NWada-15 Kilpatrick/Markkanen-13	Portis-16 Felicio-16		19,746* 18,918
7 7	Mar 3U Apr 1	W	WASHINGTON	90- 82 113-94	25-51 26-51	W2	Markkanen-23	Felicio-16 Felicio-8	Gordon-18 Porter Jr17	18,918 20,466
77 78	Apr 1 Apr 3	W	CHARLOTTE	113-94 120-114	20-51 27-51	W2 W3	markkanen-23 Markkanen-24	rencio-8 Nwaba-9	Howard-23	20,400 20,139
7 9	Apr 6	L	@Boston	104-111	27 -31 27-52	W3	Kilpatrick-24	Felicio-9	Brown-32	18,624*
80	Apr 7	Ĺ	BROOKLYN	96-124	27-53	L2	Kilpatrick-20	Felicio-11	Acy-21	21,669*
81	Apr 9	Ĺ	@Brooklyn	105-114	27-54	L3	Kilpatrick-16	Nwaba-10	Crabbe-41	16,187
82	Apr 11	Ĺ	DETROIT	87-119	27-55	L4	Markkanen-20	Markkanen/Portis-8	Kennard-23	21,342*
	.q. 11	-	22		27 00	-7				2.,072

* home sellout



LEFT TO RIGHT: (Front row): Head Athletic Trainer Jeff Tanaka. Antonio Blakenev. Justin Holiday. Cameron Payne. Denzel Valentine. Zach LaVine, Kris Dunn, Jerian Grant, David Nwaba, Ryan Arcidiacono, Equipment Manager John Ligmanowski. (Middle row): Assistant Athletic Trainer Arnold Lee, Sean Kilpatrick, Noah Vonleh, Lauri Markkanen, Omer Asik, Robin Lopez, Bobby Portis, Cristiano Felício. Paul Zipser, Video Coordinator Paul Miller, Assistant Equipment Manager Steve Pankow. (Back row): Basketball Operations Associate Ryan Nadeau, Physical Therapist Mike Orr, Director of Sports Performance Chip Schaefer, Assistant Coach Randy Brown, Associate Head Coach Jim Boylen, Head Coach Fred Hoiberg, Assistant Coach Pete Myers, Assistant Coach Nate Loenser, Director of Player Development Shawn Respert, Strength Coach Matthew Johnson, Assistant Strength Coach Geoff Puls, Basketball Operations Associate Derrick Mallison.

DRAFT: First Round: Lauri Markkanen (Arizona).


RECORD: 27-55 (FIFTH PLACE)

REGULAR SEASON: Chicago set the franchise record for most 3-pointers made in a single regular season with 906 (previously 651 in 2015-16) ... the Bulls ranked 10th in the NBA in pace (100.33) and second in the league in defensive rebounding percentage (80.6%) ... Markkanen became just the fourth Bulls rookie and first in 18 years to score 1,000 points and total 500 rebounds in a single season ... he also set an NBA rookie record with 10 games in a row with multiple 3-pointers made, and bested the Bulls' rookie record of most threes in a season with 145 (previously 144 by Kirk Hinrich).

PLAYOFFS: Failed to qualify.

HONORS: Kris Dunn was named to the U.S. Team, and Lauri Markkanen to the World Team, for 2018 Mtn Dew Kickstart Rising Stars at NBA All-Star Weekend, as selected by NBA assistant coaches ... Markkanen was also selected to participate in the Taco Bell Skills Challenge on Saturday night, where he won the "bigs" category and finished as runner-up ... Markkanen earned All-Ronkie First Team honors.

GAME	DATE	W-L	OPPONENT	SCORE BULLS-OPP.	TOTAL RECORD	SK	BULLS HI. SCORER	BULLS HI. REBOUNDER	OPPONENT HI. SCORER	GAME ATTEN.
1	Oct 18	L	@ Philadelphia	108-127	0-1	L1	LaVine-30	Portis-11	Embiid-30	20,302*
2	Oct. 20	L	DETROIT	116-118	0-2	L2	LaVine-33	Portis-14	Griffin-33	21,289*
3	Oct. 22	L	@ Dallas	109-115	0-3	L3	LaVine-34	Carter Jr9	Matthews-20	19,291*
4	Oct. 24	W	CHARLOTTE © Charlette	112-110	1-3	W1	LaVine-32	Parker-9	Walker-23	19,170
5 6	Oct. 26 Oct. 27	L W	CharlotteAtlanta	106-135 97-85	1-4 2-4	L1 W1	LaVine-20 LaVine-27	Hutchison/Felicio-7 LaVine-11	Walker-30 Prince-16	15,220 15,549
7	Oct. 29	Ľ	GOLDEN STATE	124-149	2-4 2-5	L1	Blakeney/LaVine-21	Parker-9	Thompson-52	21.076*
8	Oct 31	ī	DENVER	107-108 (OT)	2-6	L2	LaVine-28	Parker-9	Jokic-22	19.027
9	Nov. 2	ī	INDIANA	105-107	2-7	L3	Blakeney-22	Felicio-9	Oladipo-25	19,704
10	Nov. 3	Ĺ	HOUSTON	88-96	2-8	L4	LaVine-21	Carter Jr13	Harden-25	20,505*
11	Nov. 5	W	@ New York	116-115 (20T)	3-8	W1	LaVine-41	Carter Jr13	Kanter-23	19,812*
12	Nov.7	L	a New Orleans	98-107	3-9	L1	LaVine-22	Parker-13	Davis-32	15,514
13	Nov. 10	W	CLEVELAND	99-98	4-9	W1	LaVine-24	LaVine-8	Thompson-22	21,506*
14	Nov. 12	L	DALLAS	98-103	4-10	L1	LaVine-26	Carter Jr10	Barnes-23	19,012
15	Nov. 14	L	@ Boston	82-111	4-11	L2	Harrison-16	LaVine-9	Brown-18	18,624*
16	Nov. 16	l,	@ Milwaukee	104-123	4-12	L3	Parker-21	Parker-8	Bledsoe-25	17,341*
17	Nov. 17 Nov. 21	L W	TORONTO PHOENIX	83-122	4-13	L4 W1	Blakeney-13	Parker-6	VanVleet-18	21,263*
18 19	NOV. 21 Nov. 23	L L	PHUENIX MIAMI	124-116 96-103	5-13 5-14	WI L1	LaVine-29 Holiday-27	Parker-13	Booker-23 Richardson-27	19,014
20	Nov. 24	L	a Minnesota	9 6-103 96-111	5-14 5-15	L1 L2	LaVine-28	<i>Holiday-13</i> Holiday-11	Towns-35	20,935* 17.119
21	Nov. 24	Ĺ	SAN ANTONIO	107-108	5-16	L3	LaVine-28	Parker-10	DeRozan-21	19,006
22	Nov. 28	Ĺ	a Milwaukee	113-116	5-17	14	LaVine/Parker-24	LaVine-9	Antetokounmpo-36	16,660
23	Nov. 30	Ĺ	a Detroit	88-107	5-18	L5	Carter Jr28	Carter Jr7	Griffin/Jackson-20	15.372
24	Dec. 1	ì	a Houston	105-121	5-19	16	LaVine-29	Parker-12	Harden-30	18.055*
25	Dec. 4	L	@ Indiana	90-96	5-20	L7	Markkanen-21	Carter Jr13	Collison-23	16,446
26	Dec. 7	W	OKLAHOMA CITY	114-112	6-20	W1	LaVine-25	Markkanen/Parker-7	Westbrook-24	19,842*
27	Dec. 8	L	BOSTON	77-133	6-21	L1	Harrison-20	Felicio-7	Brown-23	20,923*
28	Dec. 10	L	SACRAMENTO	89-108	6-22	L2	LaVine-19	Carter Jr./Portis-8	Fox-25	18,164
29	Dec. 13	L	@ Orlando	91-97	6-23	L3	LaVine-23	Portis-7	Vucevic-26	20,201*
30	Dec. 15	W	a San Antonio	98-93	7-23	W1	Dunn-24	Dunn/Holiday/Markkanen-7	Aldridge-29	18,354*
31	Dec. 17	L	a Oklahoma City	96-121	7-24	L1	Markkanen/Portis-16	Markkanen-15	George-24	18,203*
32	Dec. 19	L	BROOKLYN	93-96	7-25	L2	Dunn-24	Portis-11	Dinwiddie-27	18,065
33 34	Dec. 21 Dec. 23	W	ORLANDO a Cleveland	90-80	8-25 9-25	W1 W2	Markkanen-32 Markkanen-31	Holiday-10	Fournier-24	20,436*
34 35	Dec. 26	L	MINNESOTA	112-92 94-119	ช-20 <i>9-26</i>	W Z L1	Markkanen-ar LaVine-28	Dunn-8	Nance Jr20 <i>Rose-24</i>	19,432*
36	Dec. 28	W	a Washington	101-92	10-26	W1	Lavine-20 LaVine-24	Carter Jr./Lopez-9 Markkanen-14	Beal-34	21,852* 20,409*
37	Dec. 20	Ľ	@ Toronto	89-95	10-20	L1	Markkanen-18	Carter Ir11	Leonard-27	19,800*
38	Jan. 2	Ĺ	ORLANDO	84-112	10-28	L2	LaVine-16	Markkanen-6	Vucevic-22	19,013
39	Jan. 4	ī	INDIANA	116-119 (OT)	10-29	L3	LaVine-31	Markkanen-9	Oladipo-36	21,284*
40	Jan. 6	ī	BROOKLYN	100-117	10-30	L4	LaVine-27	Carter Jr./Harrison-8	Russell-28	19,265
41	Jan. 9	Ĺ	@ Portland	112-124	10-31	L5	Carter Jr22	Hutchison-8	McCollum-24	19,393*
42	Jan. 11	L	@ Golden State	109-146	10-32	L6	LaVine-29	Hutchison-6	Thompson-30	19,596*
43	Jan. 12	L	@ Utah	102-110	10-33	L7	LaVine-21	Carter Jr9	Mitchell-34	18,306*
44	Jan. 15	L	@ L.A. Lakers	100-107	10-34	L8	Parker-18	Carter Jr10	Ball-19	18,997*
45	Jan. 17	L	@ Denver	105-135	10-35	L9	Markkanen-27	Portis-13	Murray-25	17,289
46	Jan. 19	L	MIAMI	103-117	10-36	L10	LaVine-22	Markkanen-9	Richardson-26	20,926*
47	Jan. 21	W	@ Cleveland	104-88	11-36	W1	LaVine-25	Hutchison/Lopez-9	Sexton-18	19,432*
48 49	Jan. 23 Jan. 25	L L	ATLANTA L.A. CLIPPERS	101-121 101-106	11-37 11-38	L1 L2	LaVine-23 LaVine-29	Hutchison/Portis-7 Portis-15	Collins-35 Williams-31	18,223 19,354
49 50	Jan. 25 Jan. 27	Ĺ	CLEVELAND	101-106 101-104	11-38 11-39	L2 L3	Lavine-29 Markkanen-21	Purus-15 Markkanen-15	Williams-31 Burks/Clarkson-18	19,354 19,675
50 51	Jan. 29	Ĺ	@ Brooklyn	117-122	11-40	L4	LaVine-26	Markkanen-19	Russell-30	12,726
52	Jan. 30	W	a Miami	105-89	12-40	WI	Portis-26	Markkanen-13	Johnson-15	19.600*
53	Feh. 2	ï	a Charlotte	118-125	12-41	11	Portis-33	Markkanen/Portis-9	Walker-37	19,114*
54	Feb. 6	Ĺ	NEW ORLEANS	120-125	12-42	L2	Markkanen-30	Markkanen-10	Randle-31	18,116
55	Feb. 8	W	@ Brooklyn	125-106	13-42	W1	Markkanen-31	Markkanen-18	Russell-23	15,267
56	Feb. 9	L	WASHINGTON	125-134	13-43	L1	LaVine-26	Markkanen-11	Beal-31	19,942
57	Feb. 11	L	MILWAUKEE	99-112	13-44	L2	LaVine-27	Markkanen-17	Antetokounmpo-29	18,833
58	Feb. 13	W	MEMPHIS	122-110	14-44	W1	Porter Jr37	Porter Jr10	Bradley-15	19,114
59	Feb. 22	W	@ Orlando	110-109	15-44	W2	Markkanen-25	Markkanen-11	Fournier-22	18,846*
60	Feb. 23	W	BOSTON	126-116	16-44	W3	LaVine-42	Markkanen-15	Irving-37	21,295*
61	Feb. 25	L	MILWAUKEE	106-117	16-45	L1	Lopez/Markkanen-26	Markkanen-12	Middleton/Brogdon-22	20,936*
62	Feb. 27	W	Memphis Atlanta	109-107	17-45	W1 W2	LaVine-30	Markkanen-10 Markkanen-17	Bradley-23	13,711
63 64	Mar. 1 <i>Mar. 3</i>	L W	@ Atlanta ATLANTA	168-161 (40T) 118-123	18-45 18-46	W 2 L1	LaVine-47 <i>Markkanen-19</i>	Markanen-9	Young-49	15,267
65	mar. 3 Mar. 5	L	a Indiana	96-105	1 8-40 18-47	L1 L2	Markkanen-19 LaVine-27	Markkanen-13	Len-28 Bogdanovic-27	20,526 15,753
<i>66</i>	Mar. 6	W	PHILADELPHIA	108-107	19-47	W1	LaVine-39	Lopez/Porter Jr9	Butler-22	19,927
67	Mar. 8	ï	DETROIT	104-112	19-48	LI	LaVine-24	Dunn-7	Griffin-27	21.048*
68	Mar. 10	ī	a Detroit	108-131	19-49	L2	Selden Jr18	Felicio-7	Griffin-28	19,356
69	Mar. 12	Ĺ	L.A. LAKERS	107-123	19-50	L3	Lopez-20	Porter Jr9	James-36	21,359*
70	Mar. 15	ī	L.A. Clippers	121-128	19-51	L4	LaVine-31	Lopez/Markkanen-8	Gallinari-27	17,404
71	Mar. 17	Ĺ	a Sacramento	102-129	19-52	L5	Lavine-18	Felicio-10	Bagley III-21	17,583*
72	Mar. 18	W	@ Phoenix	116-101	20-52	W1	Lopez-24	Markkanen-9	Ayton/Booker-25	15,879
73	Mar. 20	W	WASHINGTON	126-120 (OT)	21-52	W2	Markkanen-32	Markkanen-13	Parker-28	19,470
74	Mar. 23	L	UTAH	83-114	21-53	L1	Markkanen-18	Markkanen-10	Gobert-21	20,506
75	Mar. 26	L	a Toronto	103-112	21-54	L2	Selden Jr20	Markkanen-9	Powell-20	19,800*
76	Mar. 27	L	PORTLAND	98-118	21-55	L3	Harrison-21	Selden Jr12	Curry-20	20,227
77	Mar. 30	L	TORONTO	101-124	21-56	L4	Lemon Jr19	Luwawu-Cabarrot-10	Ibaka/VanVleet-23	21,238*
78	Apr. 1	L	a New York	105-113	21-57	L5	Lopez-29	Harrison-10	Kornet-24	18,874
79	Apr. 3	W	@ Washington	115-114	22-57	W1	Lemon Jr24	J. Sampson-9	Bryant/Portis-20	16,616
80 01	Apr. 6	L	PHILADELPHIA New York	96-116 86- 96	22-58 22-59	L1 L2	<i>J. Sampson-29</i> <i>Arcidiacono-14</i>	Lemon Jr./J. Sampson-8 Felicio/J. Sampson-8	Redick-23 Smith-25	21,059* 21,350*
81 82	Apr. 9 Apr. 10	L	n ew york a Philadelphia	8 6-96 109-125	22-59 22-60	L2 L3	Arcidiacono-14 Lemon Jr20	Felicio/J. Sampson-8 Selden Jr8	J. Simmons-20	2 1,350 * 20,197*
UĽ	Apr. IU	L	@ i imangihing	יטט ובט	FF 00	LU	comun a. cd	oolubii Ji. U	a diminiona ZU	£0,107



LEFT TO RIGHT: (Front row): Equipment Manager John Ligmanowski, Walt Lemon Jr., Antonio Blakeney, Denzel Valentine, Otto Porter Jr., Zach LaVine, Kris Dunn, Shaquille Harrison, Ryan Arcidiacono, Head Athletic Trainer Jeff Tanaka. (middle row): Basketball Operations Associate Chris Kent, Wayne Selden, Chandler Hutchison, Cristiano Felício, Wendell Carter Jr., Lauri Markkanen, Robin Lopez, JaKarr Sampson, Brandon Sampson, Timothe Luwawu-Cabarrot, Rawle Alkins, Basketball Operations Associate Martin Rancik.(back row): Assistant Athletic Trainer Arnold Lee, Assistant Strength Coach Geoff Puls, Assistant Coach Paul Miller, Physical Therapist Mike Orr, Director of Performance Health Chip Schaefer, Assistant Coach Dean Cooper, Head Coach Jim Boylen, Assistant Coach Pete Myers, Assistant Coach Karen Umlauf, Assistant Coach Nate Loenser, Player Development Coach Shawn Respert, Head Strength Coach Matt Johnson, Assistant Equipment Manager Steve Pankow.

DRAFT: First Round: Wendell Carter Jr. (Duke) and Chandler Hutchison (Boise State)

RECORD: 22-60 (FOURTH PLACE)

REGULAR SEASON: The Bulls' rebuild entered its second year with the additions of Wendell Carter Jr. and Chandler Hutchison through the Draft, and veteran Otto Porter Jr. through a trade ... Chicago's young talent continued to develop through a season that included the challenges of injury issues and a head coaching change ... the Bulls started the season 5-19 under Fred Hoiberg before turning the reins over to Jim Boylen, who finished the season 17-41 ... Chicago lost 290 games to injury, most notably with all 82 games lost for Denzel Valentine after he underwent left ankle surgery. Wendell Carter Jr. (38 games), Kris Dunn (34 games), Chandler Hutchison (36 games), Zach LaVine (29 games), Bobby Portis (31 games) and Lauri Markkanen (30 games) also missed significant time ... after the team traded for Porter Jr., starting with a win in his first game in a Bulls uniform at Brooklyn on Feb. 8, Chicago won seven of 12 games before injury issues cropped up again ... the Bulls averaged 117.7 points per game over that stretch ... LaVine played in 63 games, which was his most since his 82-game season in 2015-16, and he posted a career-high 23.7 points per game ... Markkanen again participated in the Mtn Dew Kickstart Rising Stars game at All-Star Weekend in Charlotte.

PLAYOFFS: Failed to qualify.

HONORS: Lauri Markkanen to the World Team, for 2019 Mtn Dew Kickstart Rising Stars at NBA All-Star Weekend, as selected by NBA assistant coaches.

GAME	DATE	W-L	OPPONENT	SCORE BULLS-OPP.	TOTAL RECORD	SK	BULLS HI. SCORER	BULLS HI. Rebounder	OPPONENT HI. SCORER	GAME ATTEN.
1	Oct 23	L	@Charlotte	125-126	0-1	L1	Markkanen-35	Markkanen-17	Washington-27	15,424
2	Oct 25	W	@Memphis	110-102	1-1	W1	LaVine-37	Markkanen-11	Jackson Jr23	17,794
3	Oct 26	L	TORONTO	84-108	1-2	L1	Carter Jr12	Carter Jr11	Siakam-19	21,498*
4	Oct 28	L	@New York	98-105	1-3	L2	LaVine-21	Carter Jr10	Portis-28	19,812*
5	Oct 30	L	@Cleveland	111-117	1-4	L3	Markkanen/LaVine-16	Markkanen/Carter Jr8	Thompson-23	17,595
6	Nov 1	W	DETROIT	112-106	2-4	W1	LaVine-26	Carter Jr11	Drummond-25	20,671
7	Nov 3	L	@Indiana	95-108	2-5	L1	LaVine-21	Carter Jr10	Warren-26	17,073
8	Nov 5	L	L.A. LAKERS	112-118	2-6	L2	LaVine-26	Carter Jr11	James-30	21,193*
9	Nov 6	W	aAtlanta	113-93	3-6	W1	Satoransky-27	LaVine-8	Parker-18	15,049
10	Nov 9	L	HOUSTON	94-117	3-7	L1	4 Players Tied-13	Carter Jr16	Harden-42	20,482
11	Nov 12	W	NEW YORK	120-102	4-7	W1	White-27	Carter Jr12	Morris Sr22	18,668
12	Nov 14	L	@Milwaukee	115-124	4-8	L1	White-26	Markkanen-8	Antetokounmpo-38	17,627*
13	Nov 16	L	BROOKLYN	111-117	4-9	L2	LaVine-36	Carter Jr14	Dinwiddie-24	19,148
14	Nov 18	L	MILWAUKEE	101-115	4-10	L3	Gafford-21	Mrkn/Crtr Jr./LaVn-8	Antetokounmpo-33	17,565
15	Nov 20	W	DETROIT	109-89	5-10	W1	Markkanen-24	Carter Jr15	Rose-18	18,119
16	Nov 22	L	MIAMI	108-116	5-11	L1	LaVine-15	Young-8	Butler-27	18,953
17	Nov 23	W	@Charlotte	116-115	6-11	W1	LaVine-49	Carter Jr11	Rozier-28	17,891
18	Nov 25	L	PORTLAND	94-117	6-12	L1	LaVine-18	Carter Jr9	Anthony-25	18,776
19	Nov 27	L	@Golden State	90-104	6-13	L2	LaVine-36	Carter Jr9	Paschall-25	18,064*
20	Nov 29	L	@Portland	103-107	6-14	L3	LaVine-28	Carter Jr./Young-9	Lillard-28	20,139*
21	Dec 2	W	@Sacramento	113-106	7-14	W1	LaVine-28	Carter Jr19	Hield-26	17,257
22	Dec 4	W	MEMPHIS	106-99	8-14	W2	LaVine-25	Carter Jr13	Valančiūnas-32	15,017
23	Dec 6	L	GOLDEN STATE	98-100	8-15	L1	LaVine-22	Carter Jr12	Robinson III-20	18,841
24	Dec 8	L	@ Miami	105-110	8-16	L2	Markkanen-22	Carter Jr10	Herro-27	19,600*
25	Dec 9	L	TORONTO	92-93	8-17	L3	LaVine-20	LaVine-11	Siakam-22	14,775
26	Dec 11	W	ATLANTA	136-102	9-17	W1	LaVine-35	Carter Jr10	Len-17	15,084
27	Dec 13	L	CHARLOTTE	73-83	9-18	L1	LaVine/Arcidiacono-12	Carter Jr11	Graham-16	18,377
28	Dec 14	W	L.A. CLIPPERS	109-106	10-18	W1	LaVine-31	Markkanen-17	Harrell-30	18,426
29	Dec 16	L	a Oklahoma City	106-109	10-19	L1	LaVine-39	Carter Jr9	Paul-30	18,203*
30	Dec 18	W	@ Washington	110-109	11-19	W1	Markkanen-31	Crtr Jr./Mrkn/Yng-9	Bertans-26	14,987
31	Dec 21	W	a Detroit	119-107	12-19	W2	LaVine-33	Carter Jr12	Morris-23	15,948
32	Dec 23	L	@ Orlando	95-103	12-20	L1	LaVine-26	Carter Jr10	Ross-26	18,846*
32 33	Dec 23 Dec 28	W W	@ Orlando ATLANTA	95-103 <i>116-81</i>	12-20 13-20	L1 <i>W1</i>	LaVine-26 <i>Markkanen-25</i>	Carter Jr10 Carter Jr./Satoransky-8	Ross-26 Collins-34	18,846* 21,496*
33	Dec 28	W	ATLANTA	116-81	13-20	W1	Markkanen-25	Carter Jr./Satoransky-8	Collins-34	21,496*
33 34	Dec 28 Dec 30	W L	ATLANTA MILWAUKEE	116-81 102-123	13-20 13-21	W1 L1	Markkanen-25 LaVine-19	Carter Jr./Satoransky-8 Carter Jr11	Collins-34 Middleton-25	21,496* 21,954*
33 34 35	Dec 28 Dec 30 Jan 2	W L L	ATLANTA MILWAUKEE UTAH	116-81 102-123 98-102	13-20 13-21 13-22	W1 L1 L2	Markkanen-25 LaVine-19 LaVine-26	Carter Jr./Satoransky-8 Carter Jr11 Carter Jr13	Collins-34 Middleton-25 Bogdanović-19	21,496* 21,954* 19.398
33 34 35 36	Dec 28 Dec 30 Jan 2 Jan 4	W L L	ATLANTA MILWAUKEE UTAH BOSTON	116-81 102-123 98-102 104-111	13-20 13-21 13-22 13-23	W1 L1 L2 L3	Markkanen-25 LaVine-19 LaVine-26 LaVine-35	Carter Jr./Satoransky-8 Carter Jr11 Carter Jr13 Carter Jr14	Collins-34 Middleton-25 Bogdanović-19 Tatum-28	21,496* 21,954* 19.398 21,130*
33 34 35 36 37	Dec 28 Dec 30 Jan 2 Jan 4 Jan 6	W L L L	ATLANTA MILWAUKEE UTAH BOSTON @ Dallas	116-81 102-123 98-102 104-111 110-118	13-20 13-21 13-22 13-23 13-24	W1 L1 L2 L3 L4	Markkanen-25 LaVine-19 LaVine-26 LaVine-35 Markkanen-26	Carter Jr13 Carter Jr13 Carter Jr14 Markkanen-9	Collins-34 Middleton-25 Bogdanović-19 Tatum-28 Dončić-38	21,496* 21,954* 19.398 21,130* 20,238*
33 34 35 36 37 38	Dec 28 Dec 30 Jan 2 Jan 4 Jan 6 Jan 8	W L L L L	ATLANTA MILWAUKEE UTAH BOSTON a Dallas a New Orleans	116-81 102-123 98-102 104-111 110-118 108-123	13-20 13-21 13-22 13-23 13-24 13-25	W1 L1 L2 L3 L4 L5	Markkanen-25 LaVine-19 LaVine-26 LaVine-35 Markkanen-26 LaVine-32	Carter Ir./Satoransky-8 Carter Ir11 Carter Ir13 Carter Ir14 Markkanen-9 White/Young-6	Collins-34 Middleton-25 Bogdanović-19 Tatum-28 Dončić-38 Ingram-29	21,496* 21,954* 19.398 21,130* 20,238* 15,324
33 34 35 36 37 38 39	Dec 28 Dec 30 Jan 2 Jan 4 Jan 6 Jan 8	W L L L L	ATLANTA MILWAUKEE UTAH BOSTON Dallas New Orleans Indiana	116-81 102-123 98-102 104-111 110-118 108-123 105-116	13-20 13-21 13-22 13-23 13-24 13-25 13-26	W1 L1 L2 L3 L4 L5	Markkanen-25 LaVine-19 LaVine-26 LaVine-35 Markkanen-26 LaVine-32 LaVine-43	Carter Ir./Satoransky-8 Carter Ir11 Carter Ir13 Carter Ir14 Markkanen-9 White/Young-6 Young-9	Collins-34 Middleton-25 Bogdanović-19 Tatum-28 Dončić-38 Ingram-29 Turner-27	21,496* 21,954* 19.398 21,130* 20,238* 15,324 20,229
33 34 35 36 37 38 39 40	Dec 28 Dec 30 Jan 2 Jan 4 Jan 6 Jan 8 Jan 10 Jan 11	W L L L L	ATLANTA MILWAUKEE UTAH BOSTON @ Dallas @ New Orleans INDIANA @ Detroit	116-81 102-123 98-102 104-111 110-118 108-123 105-116 108-99	13-20 13-21 13-22 13-23 13-24 13-25 13-26 14-26	W1 L1 L2 L3 L4 L5 L6 W1	Markkanen-25 LaVine-19 LaVine-36 LaVine-35 Markkanen-26 LaVine-32 LaVine-43 LaVine-25	Carter Ir./Satoransky-8 Carter Ir11 Carter Ir13 Carter Ir14 Markkanen-9 White/Young-6 Young-9 Gafford/Markkanen-7	Collins-34 Middleton-25 Bogdanović-19 Tatum-28 Dončić-38 Ingram-29 Turner-27 Rose-20	21,496* 21,954* 19.398 21,130* 20,238* 15,324 20,229 15,951
33 34 35 36 37 38 39 40 41	Dec 28 Dec 30 Jan 2 Jan 4 Jan 6 Jan 8 Jan 10 Jan 11 Jan 13	W L L L L L W	ATLANTA MILWAUKEE UTAH BOSTON @ Dallas @ New Orleans INDIANA @ Detroit @ Boston	116-81 102-123 98-102 104-111 110-118 108-123 105-116 108-99 101-113	13-20 13-21 13-22 13-23 13-24 13-25 13-26 14-26 14-27	W1 L1 L2 L3 L4 L5 L6 W1	Markkanen-25 LaVine-19 LaVine-26 LaVine-35 Markkanen-26 LaVine-43 LaVine-43 LaVine-30	Carter Ir./Satoransky-8 Carter Ir11 Carter Ir13 Carter Ir14 Markkanen-9 White/Young-6 Young-9 Gafford/Markkanen-7 Markkanen-6	Collins-34 Middleton-25 Bogdanović-19 Tatum-28 Dondić-38 Ingram-29 Turner-27 Rose-20 Tatum-21	21,496* 21,954* 19.398 21,130* 20,238* 15,324 20,229 15,951 19,156*
33 34 35 36 37 38 39 40 41 42	Dec 28 Dec 30 Jan 2 Jan 4 Jan 6 Jan 8 Jan 10 Jan 11 Jan 13 Jan 15	W L L L L W L	ATLANTA MILWAUKEE UTAH BOSTON @ Dallas @ New Orleans Indiana @ Detroit @ Boston Washington	116-81 102-123 98-102 104-111 110-118 108-123 105-116 108-99 101-113 115-106	13-20 13-21 13-22 13-23 13-24 13-25 13-26 14-26 14-27	W1 L1 L2 L3 L4 L5 L6 W1 L1	Markkanen-25 LaVine-19 LaVine-26 LaVine-35 Markkanen-26 LaVine-32 LaVine-43 LaVine-65 LaVine-60 LaVine-30	Carter Ir./Satoransky-8 Carter IrII Carter IrI3 Carter Ir14 Markkanen-9 White/Young-6 Young-9 Gafford/Markkanen-7 Markkanen-7 Markkanen/Young-8	Collins-34 Middleton-25 Bogdanović-19 Tatum-28 Donciic-38 Ingram-29 Turner-27 Rose-20 Tatum-21 Beal-23	21,496* 21,954* 19.398 21,130* 20,238* 15,324 20,229 15,951 19,156* 19,382
33 34 35 36 37 38 39 40 41 42 43	Dec 28 Dec 30 Jan 2 Jan 4 Jan 6 Jan 8 Jan 10 Jan 11 Jan 13 Jan 15 Jan 17	W L L L W L W L	ATLANTA MILWAUKEE UTAH BOSTON @ Dallas @ New Orleans INDIANA @ Detroit @ Boston WASHINGTON @ Philadelphia	116-81 102-123 98-102 104-111 110-118 108-123 105-116 108-99 101-113 115-106 89-100	13-20 13-21 13-22 13-23 13-24 13-25 13-26 14-26 14-27 15-27 15-28	W1 L1 L2 L3 L4 L5 L6 W1 L1	Markkanen-25 LaVine-19 LaVine-26 LaVine-35 Markkanen-26 LaVine-32 LaVine-43 LaVine-55 LaVine-30 LaVine-30 LaVine-30	Carter Ir./Satoransky-8 Carter Ir11 Carter Ir13 Carter Ir14 Markkanen-9 White/Young-6 Young-9 Gafford/Markkanen-7 Markkanen/Young-8 LaVine-7	Collins-34 Middleton-25 Bogdanović-19 Tatum-28 Donciić-38 Ingram-29 Turner-27 Rose-20 Tatum-21 Beal-23 Korkmaz-24	21,496* 21,954* 19.398 21,130* 20,238* 15,324 20,229 15,951 19,156* 19,382 20,919*
33 34 35 36 37 38 39 40 41 42 43 44	Dec 28 Dec 30 Jan 2 Jan 4 Jan 6 Jan 8 Jan 10 Jan 11 Jan 13 Jan 15 Jan 17 Jan 18	W L L L W L W L W	ATLANTA MILWAUKEE UTAH BOSTON B Dallas R New Orleans INDIANA B Detroit B Doston WASHINGTON Philadelphia CLEVELAND	116-81 102-123 98-102 104-111 110-118 108-123 105-116 108-99 101-113 115-106 89-100	13-20 13-21 13-22 13-23 13-24 13-25 13-26 14-26 14-27 15-27 15-28 16-28	W1 L1 L2 L3 L4 L5 L6 W1 L1 W1	Markkanen-25 LaVine-19 LaVine-26 LaVine-35 Markkanen-26 LaVine-32 LaVine-43 LaVine-30 LaVine-30 LaVine-30 LaVine-33 LaVine-33 LaVine-42	Carter Ir./Satoransky-8 Carter Ir11 Carter Ir13 Carter Ir14 Marktkanen-9 White/Young-6 Young-9 Gafford/Marktkanen-7 Marktkanen-6 Markkanen-6 Markkanen-6 LaVine-6	Collins-34 Middleton-25 Bogdanović-19 Tatum-28 Dondid-38 Ingram-29 Turner-27 Rose-20 Tatum-21 Beal-23 Korkmaz-24 Love-29	21,496* 21,954* 19.398 21,130* 20,238* 15,324 20,229 15,951 19,156* 19,382 20,919* 19,939
33 34 35 36 37 38 39 40 41 42 43 44 45	Dec 28 Dec 30 Jan 2 Jan 4 Jan 6 Jan 8 Jan 10 Jan 11 Jan 13 Jan 15 Jan 17 Jan 18 Jan 20	W L L L U U U U U U U U U U U U U U U U	ATLANTA MILWAUKEE UTAH BOSTON © Dallas © New Orleans INDIANA © Detroit © Boston WASHINGTON © Philadelphia CLEVELAND © Milwaukee	116-81 102-123 98-102 104-111 110-118 108-123 105-116 108-99 101-113 115-106 89-100 118-116 99-111	13-20 13-21 13-22 13-23 13-24 13-25 13-26 14-26 14-27 15-27 15-28 16-28 16-29	W1 L1 L2 L3 L4 L5 L6 W1 L1 W1 L1	Markkanen-25 LaVine-16 LaVine-26 LaVine-35 Markkanen-26 LaVine-32 LaVine-43 LaVine-30 LaVine-30 LaVine-22 LaVine-42 LaVine-42	Carter Ir./Satoransky-8 Carter Ir11 Carter Ir13 Carter Ir14 Markkanen-9 Whitel*Voung-6 Young-9 Gafford/Markkanen-7 Markkanen-7 Markkanen/young-8 LaVine-7 LaVine-6 Markkanen-8	Collins-34 Middleton-25 Bogdanović-19 Tatum-28 Dončić-38 Ingram-29 Turne-27 Ross-20 Tatum-21 Beal-23 Korkma-24 Love-29 Antetokounmpo-28	21,496* 21,954* 19.398 21,130* 20,238* 15,324 20,229 15,951 19,156* 19.382 20,919* 19,939 17,747*
33 34 35 36 37 38 39 40 41 42 43 44 45	Dec 28 Dec 30 Jan 2 Jan 4 Jan 6 Jan 8 Jan 10 Jan 11 Jan 13 Jan 15 Jan 17 Jan 18 Jan 20 Jan 22	W L L U U U U U U U U U U U U U U U U U	ATLANTA MILWAUKEE UTAH BOSTON B Dallas B New Orleans Indiana B Derioni B Doston WASHINGTON B Philadelphia CLEVELAND MINWESOTA	116-81 102-123 98-102 104-111 110-118 108-123 105-116 108-99 101-113 115-106 89-100 118-116 98-111	13-20 13-21 13-22 13-23 13-24 13-25 13-26 14-26 14-27 15-27 15-28 16-28 16-29 17-29	W1 L1 L2 L3 L4 L5 L6 W1 L1 W1 L1 W1	Markkanen-25 LaVine-19 LaVine-36 LaVine-35 Markkanen-26 LaVine-32 LaVine-42 LaVine-30 LaVine-23 LaVine-24 LaVine-24 LaVine-24 LaVine-24	Carter Ir./Satoransky-8 Carter IrII Carter IrI3 Carter Ir14 Markkanen-9 White/Young-6 Young-9 Gafford/Markkanen-7 Markkanen-7 Markkanen/Young-8 LaVine-7 LaVine-6 Markkanen-8 Felicio-9	Collins-34 Middleton-25 Bogdanović-19 Tage 28 Domcic-38 Ingram-29 Turner-27 Rose-20 Tatum-21 Beal-23 Korkmaz-24 Love-29 Antetokounmpo-28 Towns-40	21,496* 21,954* 19.398 21,130* 20,238* 15,324 20,229 15,951 19,156* 19.382 20,919* 19,939 17,747* 18,875
33 34 35 36 37 38 39 40 41 42 43 44 45 46 47	Dec 28 Dec 30 Jan 2 Jan 4 Jan 6 Jan 8 Jan 10 Jan 11 Jan 13 Jan 15 Jan 17 Jan 18 Jan 20 Jan 22 Jan 24	W L L U U U U U U U U U U U U U U U U U	ATLANTA MIL WAUKEE UTAH BOSTON B Dallas R New Orleans Indiana Detroit B Boston Washington Philadelphia CLEVELAND MINNESOTA SACRAMENTO	116-81 102-123 98-102 104-111 110-118 108-123 105-116 108-99 101-113 115-106 89-100 118-116 89-101 117-110 81-98	13-20 13-21 13-22 13-23 13-24 13-25 13-26 14-27 15-27 15-28 16-28 16-29 17-29	## L1 L2 L3 L4 L5 L6 W1 L1 W1 L1 W1 L1 L1 L1	Markkanen-25 LaVine-19 LaVine-26 LaVine-35 Markkanen-26 LaVine-32 LaVine-42 LaVine-30 LaVine-23 LaVine-24 LaVine-24 LaVine-25 LaVine-25 LaVine-21	Carter Ir./Satoransky-8 Carter Ir11 Carter Ir13 Carter Ir14 Markkanen-9 White/Young-6 Young-9 Gafford/Markkanen-7 Markkanen-7 Markkanen-7 LaVine-7 LaVine-6 Markkanen-8 Felicio-9 Felicio-9	Collins-34 Middleton-25 Bogdanović-19 Tatum-28 Donciic-38 Ingram-29 Turner-27 Rose-20 Tatum-21 Beal-23 Korkmaz-24 Love-29 Antonoumpo-28 Towns-40 Hield-21	21,496* 21,954* 19.398 21,130* 20,229 15,951 19,156* 19,382 20,919* 19,939 17,47* 18,875 17,661
33 34 35 36 37 38 39 40 41 42 43 44 45 46 47 48	Dec 28 Dec 30 Jan 2 Jan 4 Jan 6 Jan 8 Jan 10 Jan 11 Jan 13 Jan 15 Jan 17 Jan 18 Jan 20 Jan 22 Jan 24 Jan 25	W L L W L W L W	ATLANTA MILWAUKEE UTAH BOSTON B Dallas R New Orleans INDIANA B Detroit B Detroit B Detroit ASSININGTON Philadelphia CLEVELAND R MINWAUKEE MINWAUKEE ASACRAMENTO B Cleveland	116-81 102-123 98-102 104-111 110-118 108-123 105-116 108-99 110-113 115-106 89-100 118-116 99-111 177-110 81-98 118-106	13-20 13-21 13-22 13-23 13-24 13-25 14-26 14-27 15-27 15-28 16-28 16-29 17-29 17-30 18-30	## L1	Markkanen-25 LaVine-19 LaVine-26 LaVine-35 Markkanen-26 LaVine-32 LaVine-43 LaVine-30 LaVine-30 LaVine-23 LaVine-24 LaVine-24 LaVine-24 LaVine-24 LaVine-21 LaVine-21	Carter Ir./Satoransky-8 Carter Ir11 Carter Ir13 Carter Ir14 Markkanen-9 White/Poung-6 Young-6 Gafford/Markkanen-7 Markkanen-16 Markkanen-17 LaVine-7 LaVine-6 Matkkanen-8 Felicio-9 Felicio-9 LaVine-10	Collins-34 Middleton-25 Bogdanović-19 Tatum-28 Donciic-38 Ingram-29 Turner-27 Rose-20 Tatum-21 Beat-23 Korkmaz-24 Love-29 Antetokoumpo-28 Towns-40 Love-20	21,496* 21,954* 19.398 21,130* 20,238* 15,324 20,229 15,951 19,156* 19,382 10,919* 19,939 17,747* 18,875 17,661 19,432*
33 34 35 36 37 38 39 40 41 42 43 44 45 46 47 48 49	Dec 28 Dec 30 Jan 2 Jan 4 Jan 6 Jan 8 Jan 10 Jan 11 Jan 13 Jan 15 Jan 17 Jan 18 Jan 20 Jan 22 Jan 24 Jan 25 Jan 27	W L L W L W L W W W	ATLANTA MILWAUKEE UTAH BOSTON B Dallas B New Drienns Indiana B Deston WASHINGTON B Philadelphia CLEVELAND MINWAUKEE MINNESOTA SACRAMENTO B CLEVELAND SAN ANTONIO	116-81 102-123 98-102 104-111 100-118 108-123 105-116 108-99 109-113 115-106 89-100 118-116 98-111 117-110 81-98 118-106 110-109	13-20 13-21 13-22 13-23 13-24 13-25 13-26 14-26 14-27 15-27 15-28 16-28 16-29 17-29 17-30 18-30	W1 L1 L2 L3 L4 L5 L6 W1 L1 W1 L1 W1 L1 W1 L1 W1 W1 W1 W1 W1	Markkanen-25 LaVine-19 LaVine-26 LaVine-35 Markkanen-26 LaVine-35 Markkanen-26 LaVine-30 LaVine-30 LaVine-23 LaVine-24 LaVine-24 LaVine-24 LaVine-24 LaVine-24 LaVine-24	Carter Ir./Satoransky-8 Carter Ir11 Carter Ir13 Carter Ir14 Markkanen-9 Whitel*Voung-6 Young-9 Gafford/Markkanen-7 Markkanen-8 Markkanen-8 LaVine-7 LaVine-6 Markkanen-8 Felicio-9 Felicio-9 Felicio-9 Felicio-10 Kornet/Young-9	Collins-34 Middleton-25 Bogdanović-19 Tatum-28 Dončić-38 Ingram-29 Turner-27 Ross-20 Tatum-21 Beal-23 Korkmaz-24 Love-29 Anterokounmpo-28 Towns-40 Hield-21 Love-20 DeRozan-36	21,496* 21,954* 19,398 21,130* 20,238* 15,924 20,229 15,951 19,156* 19,382 20,919* 19,939 17,74* 18,875 17,661 19,432* 16,071
33 34 35 36 37 38 39 40 41 42 43 44 45 46 47 48 49 50	Dec 28 Dec 30 Jan 2 Jan 4 Jan 6 Jan 8 Jan 10 Jan 11 Jan 13 Jan 15 Jan 17 Jan 18 Jan 20 Jan 22 Jan 24 Jan 25 Jan 27 Jan 29	W L L L L W L W L W L W L W L W L W L W	ATLANTA MILWAUKEE UTAH BOSTON B Dallas B New Orleans INDIANA B Dertor B Boston WASHINGTON B Philadelphia CLEVELAND B Milwaukee MINNESOTA SACRAMENTO B Cleveland SAN ANTONIO B Indiana	116-91 102-123 98-102 98-104-111 110-118 108-123 105-116 108-199 101-113 115-106 88-100 118-116 98-111 117-110 81-98 118-106 118-109 106-115	13-20 13-21 13-22 13-23 13-24 13-25 13-26 14-26 14-27 15-27 15-28 16-28 16-29 17-30 18-30 19-30 19-31	L1 L2 L3 L4 L5 L6 WI L1	Markkanen-25 LaVine-19 LaVine-19 LaVine-35 Markkanen-26 LaVine-32 LaVine-32 LaVine-30 LaVine-20 LaVine-24 LaVine-24 LaVine-24 LaVine-24 LaVine-24 LaVine-21 LaVine-24 LaVine-21 LaVine-23 Hutchison-21	Carter Ir./Satoransky-8 Carter IrII Carter IrI3 Carter Ir14 Markkanen-9 White/Young-6 Young-9 Gafford/Markkanen-7 Markkanen/Young-8 LaVime-7 LaVine-6 Markkanen-8 Felicio-9 Lelvine-10 Kornet/Young-9 Felicio-8	Collins-34 Middleton-25 Bogdanović-19 Tatum-28 Domicic-38 Ingram-29 Turne-27 Rose-20 Tatum-21 Beal-23 Korkmaz-24 Love-29 Antetokoummpo-28 Towns-40 Hield-21 Love-20 DeRozan-36 Warren-25	21,496* 21,954* 19.398 21,130* 20,238* 15,324 20,229 15,951 19,156* 19,382 20,919* 19,437* 17,47* 17,661 19,432* 16,071 17,923*
33 34 35 36 37 38 39 40 41 42 43 44 45 46 47 48 49 50 51	Dec 28 Dec 30 Jan 2 Jan 4 Jan 6 Jan 8 Jan 10 Jan 11 Jan 13 Jan 15 Jan 15 Jan 17 Jan 18 Jan 20 Jan 22 Jan 24 Jan 25 Jan 27 Jan 29 Jan 31	W L L W L W L L L L L L L L L L L L L L	ATLANTA MIL WAUKEE UTAH BOSTON CLEVELAND CLEVELAND BOSTON	116-91 102-123 98-102 104-111 110-118 108-123 105-116 108-193 115-106 89-100 118-116 117-110 81-98 118-106 110-109 106-115 118-133	13-20 13-21 13-22 13-23 13-24 13-26 14-26 14-27 15-28 16-28 16-29 17-29 17-30 18-30 19-31 19-32	L1 L2 L3 L4 L5 L6 WI L1 WI L1 WI L1 WI L1 WI L1 L1 L1 L2 L3 L2 L3 L4 L5	Markkanen-25 LaVine-19 LaVine-19 LaVine-35 Markkanen-26 LaVine-43 LaVine-45 LaVine-20 LaVine-20 LaVine-21 LaVine-24 LaVine-24 LaVine-24 LaVine-24 LaVine-24 LaVine-23 Hutchison-21 LaVine-22	Carter Ir./Satoransky-8 Carter Ir11 Carter Ir13 Carter Ir14 Markkanen-9 White/Young-6 Young-9 Gafford/Markkanen-7 Markkanen-7 Markkanen-7 LaVine-7 LaVine-6 Markkanen-8 Felicio-9	Collins-34 Middleton-25 Bogdanović-19 Tatum-28 Donciic-38 Ingram-29 Turner-27 Rose-20 Tatum-21 Beal-23 Korkmaz-24 Love-29 Antonoumpo-28 Towns-40 Hield-21 Love-20 DeRozan-36 Warren-25 Irving-54	21,496* 21,954* 19,398 21,130* 20,238* 15,951 19,156* 19,382 19,939 17,47* 18,875 17,661 19,432* 16,971 17,923* 17,732*
33 34 35 36 37 38 39 40 41 42 43 44 45 46 47 48 49 50 51 52	Dec 28 Dec 30 Jan 2 Jan 4 Jan 6 Jan 8 Jan 10 Jan 11 Jan 13 Jan 15 Jan 17 Jan 18 Jan 20 Jan 22 Jan 24 Jan 25 Jan 27 Jan 29 Jan 31 Feb 2	W L L W L W L L L L L L L L L L L L L L	ATLANTA MILWAUKEE UTAH BOSTON B Dallas B New Orleans INDIANA B Detroit B Boston WASHINGTON B Philadelphia CLEVELAND B MILWAUKEE MINNESOTA SACRAMENTO B Cleveland SAN ANTONIO B Indiana B Brooklyn B Toronto	116-81 102-123 98-102 104-111 110-118 1108-123 105-116 108-99 101-113 115-106 89-100 99-111 117-110 98-111 117-110 118-106 110-109 110-109 106-115	13-20 13-21 13-22 13-23 13-24 13-26 14-26 14-27 15-28 16-28 16-29 17-30 18-30 19-30 19-31 19-32 19-33	## L1 L2 L3 L4 L5 L6 WI L1 WI L1 WI WI L1 WI WI L1 WI WI L2 L3 L3 L3 L3 L3 L3 L3	Markkanen-25 LaVine-19 LaVine-26 LaVine-35 Markkanen-28 LaVine-33 LaVine-30 LaVine-30 LaVine-21 LaVine-24 LaVine-24 LaVine-25 LaVine-24 LaVine-25 LaVine-27	Carter Ir./Satoransky-8 Carter IrII Carter IrI3 Carter IrI4 Markkanen-9 White/Young-6 Young-6 Markkanen-7 Markkanen-7 Markkanen-7 Markkanen-7 LaVine-6 Markkanen-8 Felicio-9 LaVine-10 Kornet/Young-9 Felicio-8 Holichison-9 LaVine/Young-7	Collins-34 Middleton-25 Bogdanović-19 Tatum-28 Dončić-38 Ingram-29 Turner-27 Ross-20 Tatum-21 Beal-23 Antetokounmpo-28 Towns-40 History-21 Love-20 DeRozan-36 Waren-25 Irving-54 Davis-31	21,496* 21,954* 19.398 21,130* 20,238* 15,324 20,229 15,951 19,156* 19,382 20,919* 19,939 17,47* 16,071 17,923* 17,732* 19,800*
33 34 35 36 37 38 40 41 42 43 44 45 46 47 48 50 50 51 52 53	Dec 28 Dec 30 Jan 2 Jan 4 Jan 6 Jan 10 Jan 11 Jan 13 Jan 15 Jan 15 Jan 22 Jan 24 Jan 25 Jan 27 Jan 29 Jan 29 Jan 29 Jan 21 Jan 21 Jan 21 Jan 22 Jan 24 Jan 25 Jan 27 Jan 28 Jan 29 Jan 31 Feb 2 Feb 6	W L L L L L W L W L W L L W L L L L L L	ATLANTA MILWAUKEE UTAH BOSTON B Dallas B New Orleans INDIANA B Deston WASHINGTON B Philadelphia CLEVELAND B Milwaukee MINNESOTA SACRAMENTO B Cleveland SAN ANTONIO B Indiana B Trooklyn B Toronto MEW ORLEANS	116-81 102-123 98-102 104-111 110-118 108-123 105-116 108-99 101-113 115-106 89-101 118-116 98-111 117-108 118-106 110-109 106-115 118-133 102-129 119-125	13-20 13-21 13-22 13-23 13-24 13-25 13-26 14-27 15-27 15-27 15-28 16-28 16-29 17-30 18-30 19-30 19-31 19-32 19-33 19-33	## L1 L2 L3 L4 L5 L6 WI L1 WI L1 WI WI L1 WI WI L2 L3 L4 L4 L4 L4 L4 L4 L4	Markkanen-25 LaVine-19 LaVine-26 LaVine-35 Markkanen-26 LaVine-35 Markkanen-26 LaVine-30 LaVine-30 LaVine-30 LaVine-21 LaVine-24 LaVine-24 LaVine-24 LaVine-23 Hutchison-21 LaVine-22 LaVine-22 LaVine-22 LaVine-22 LaVine-22	Carter Ir./Satoransky-8 Carter Ir11 Carter Ir13 Carter Ir14 Markkanen-9 Whitel*Voung-6 Young-9 Markkanen-7 Markkanen-7 Markkanen-7 LaVine-7 LaVine-6 Markkanen-8 Felicio-9 Felicio-9 Felicio-9 Felicio-8 Harkwanen-8 Felicio-8 LaVine-10 Kornet/Young-9 Felicio-8 LaVine-9 LaVine-7 Hutchison-9	Collins-34 Middleton-25 Bogdanović-19 Tatum-28 Dončić-38 Ingram-29 Turne-27 Ross-20 Tatum-21 Beal-23 Korkmar-24 Love-29 Antetokounmpo-28 Towns-40 Hield-21 Love-20 DeRozan-36 Warren-25 Irving-54 Javis-31 Williamson-21	21,496* 21,954* 19.398 21,130* 20,238* 15,324 20,229 15,951 19,156* 19,432* 16,071 17,823* 17,732* 18,800* 18,247
33 34 35 36 37 38 39 40 41 42 43 44 45 46 47 48 49 50 51 52 53 54	Dec 28 Dec 30 Jan 2 Jan 4 Jan 6 Jan 10 Jan 11 Jan 13 Jan 15 Jan 15 Jan 20 Jan 22 Jan 24 Jan 25 Jan 27 Jan 29 Jan 27 Feb 6 Feb 9	W L L L L W L W L W L L W L L L L L L L	ATLANTA MILWAUKEE UTAH BOSTON © Dallas © New Orleans INDIANA © BOSTON © Printelephia © EDSTON © Printelephia CLEVELAND © MILWAUKEE MINNESOTA SACRAMENTO © Indiana © Brooklyn © Toronto MEW ORLEANS © Philadelphia	116-91 102-123 98-102 104-111 110-118 108-123 105-116 108-99 101-113 115-106 89-110 117-110 81-98 118-106 118-109 106-115 118-133 118-129 119-125 111-118	13-20 13-21 13-22 13-23 13-24 13-25 14-26 14-27 15-27 16-28 16-29 17-30 18-30 19-31 19-32 19-33 19-34	## L1 L2 L3 L4 L5 L6 W1 L1 W1 L1 W1 L1 W1 L1 L	Markkanen-25 LaVine-19 LaVine-26 LaVine-35 Markkanen-26 LaVine-32 LaVine-43 LaVine-65 LaVine-30 LaVine-25 LaVine-24 LaVine-24 LaVine-24 LaVine-24 LaVine-21 LaVine-23 Hutchison-21 LaVine-22 LaVine-22 LaVine-22 LaVine-22	Carter Ir./Satoransky-8 Carter IrII Carter IrI3 Carter Ir14 Markkanen-9 White/Young-6 Young-9 Gafford/Markkanen-7 Markkanen-Young-8 LaVime-7 LaVine-6 Markkanen-8 Felicio-9 LeaVine-10 Kornet/Young-9 Felicio-8 Hutchison-9 LeaVine-7 Hutchison-9 Young-10	Collins-34 Middleton-25 Bogdanović-19 Tatum-28 Donciic-38 Ingram-29 Turme-27 Rose-20 Tatum-21 Beal-23 Korkmaz-24 Love-29 Antetokounmpo-28 Towns-40 Hield-21 Love-20 DeRozan-36 Warren-25 Irving-54 Davis-31 Williamson-21 Korkmaz-31	21,496* 21,954* 19.398 21,130* 20,238* 15,324 20,229 15,951 19.156* 19.382 20,919* 17,747* 18,875 17,661 19.432* 17,732* 19.803* 17,732* 19.804* 19.918* 19.91
33 34 35 36 37 40 41 42 43 44 44 45 46 47 48 49 50 51 52 52 53 54 55	Dec 28 Dec 30 Jan 2 Jan 4 Jan 10 Jan 10 Jan 11 Jan 13 Jan 17 Jan 18 Jan 20 Jan 21 Jan 22 Jan 24 Jan 27 Jan 31 Feb 2 Feb 9 Feb 11	W L L L L U W L W L U W L L L L L L L L	ATLANTA MILWAUKEE UTAM BOSTON	116-81 102-123 98-102 104-111 110-118 108-123 105-116 108-193 115-106 89-100 118-116 98-111 117-110 81-98 118-106 118-105 118-	13-20 13-21 13-22 13-23 13-24 13-25 14-26 14-26 14-27 15-27 15-28 16-29 17-30 19-30 19-30 19-31 19-32 19-33 19-35	## L1 L2 L3 L4 L5 L6 W1 L1 W1 L1 W1 L1 W1 L2 L3 L4 L5 L6 L6 L6 L6 L6 L6 L6	Markkanen-25 LaVine-19 LaVine-19 LaVine-35 Markkanen-26 LaVine-32 LaVine-43 LaVine-25 LaVine-20 LaVine-24 LaVine-24 LaVine-24 LaVine-24 LaVine-24 LaVine-24 LaVine-22 Young-21 LaVine-22 LaVine-22 LaVine-22 LaVine-22 LaVine-22 LaVine-22 LaVine-32 LaVine-32 LaVine-32 LaVine-41	Carter Ir./Satoransky-8 Carter Ir11 Carter Ir13 Carter Ir14 Markkanen-9 White/Young-6 Young-9 Gafford/Markkanen-7 Markkanen-7 Markkanen-7 LaVine-6 Markkanen-8 Felicio-9 LaVine-10 L	Collins-34 Middleton-25 Bogdanović-19 Tatum-28 Donciic-38 Ingram-29 Turner-27 Rose-20 Tatum-21 Beal-23 Korkmar-24 Love-29 Antetokounmpo-28 Towns-40 Hield-21 Love-20 Love-20 Love-25 Irving-54 Davis-31 Williamson-21 Korkmar-31 Beal-30	21,496* 21,954* 19,398 20,238* 15,324 20,229 15,951 19,156* 19,382 20,919* 17,747* 18,875 17,661 19,432* 16,071 17,923* 17,732* 19,800* 18,2018* 15,135
33 34 35 36 37 38 39 40 41 42 43 44 45 46 47 48 48 49 50 51 52 53 54 55 56	Dec 28 Dec 30 Jan 2 Jan 4 Jan 10 Jan 11 Jan 13 Jan 15 Jan 17 Jan 18 Jan 20 Jan 22 Jan 24 Jan 27 Jan 28 Jan 27 Jan 29 Jan 31 Feb 2	W L L L L U U U U U U U U U U U U U U U	ATLANTA MILWAUKEE UTAH BOSTON B Dallas B New Orleans INDIANA B Deston WASHINGTON B Boston WASHINGTON B MILWAUKEE MINNESOTA SAMANTONIO B Indiana B Cleveland SAN ANTONIO B Indiana B Toronto NEW GREANS B Philadelighia Washington CHARLOTTE	116-81 102-123 98-102 104-111 110-118 1108-123 105-116 108-99 101-113 115-106 98-111 117-110 98-111 117-110 118-106 118-106 110-109 1106-115 110-109 1106-115 111-118 111-125 111-118	13-20 13-21 13-22 13-23 13-24 13-25 13-26 14-26 14-27 15-28 16-28 16-29 17-30 18-30 19-31 19-32 19-33 19-34 19-35 19-36 19-37	## L1 L2 L3 L4 L5 L6 WI L1 WI L1 WI L2 L3 L4 L5 L6 L7 L6 L7 L7 L7 L7 L8 L8 L8 L8	Markkanen-25 LaVine-19 LaVine-26 LaVine-35 Markkanen-26 LaVine-35 Markkanen-26 LaVine-30 LaVine-30 LaVine-23 LaVine-24 LaVine-24 LaVine-25 LaVine-25 LaVine-27 LaVine-21 LaVine-21 LaVine-22 LaVine-22 LaVine-23 Hurchison-21 LaVine-22 LaVine-22 LaVine-22 LaVine-32	Carter Ir./Satoransky-8 Carter IrII Carter IrI3 Carter IrI4 Markkanen-9 White/Young-6 Young-8 Gafford/Markkanen-7 Markkanen-6 Markkanen-8 Lavine-6 Markkanen-8 Felicio-9 Felicio-9 Felicio-9 Felicio-9 Iavine-10 Kornet/Young-9 Lavine/Young-7 Hutchison-8 Young-10 Lavine-9 Young-11	Collins-34 Middleton-25 Bogdanović-19 Tatum-28 Dončić-38 Ingram-29 Turner-27 Ross-20 Tatum-21 Beal-23 Antetokounmpo-28 Antetokounmpo-28 Towns-40 Hillow-20 DeRozan-36 Waren-25 Inving-54 Davis-31 Williamson-21 Korkmaz-31 Beal-30 Monk-25	21,496* 21,954* 19.398 21,130* 20,238* 15,324 20,229 15,951 19,156* 19,389 21,747* 18,875 17,661 19,432* 16,071 17,722* 19,800* 18,247 21,018* 15,135 17,463
33 34 35 36 37 38 39 40 41 42 43 44 45 46 47 48 49 50 51 52 53 54 55 55 56 57	Dec 28 Dec 30 Jan 2 Jan 12 Jan 16 Jan 18 Jan 10 Jan 11 Jan 15 Jan 17 Jan 18 Jan 22 Jan 24 Jan 25 Jan 27 Jan 29 Jan 21 Jan 21 Jan 21 Jan 21 Jan 21 Jan 22 Jan 24 Jan 25 Jan 27 Jan 27 Jan 28 Jan 29 Jan	W L L L L W L W L L L L L L L L L L L L	ATLANTA MILWAUKEE UTAH BOSTON B Dallas B New Orleans INDIANA B Deston B Boston WASHINGTON B Philadelphia CLEVELAND B Milwaukee MINNESOTA SACRAMENTO B Cleveland SAN ANTONIO B Indiana B Trooklyn B Toronto MEW ORLEANS B Philadelphia CHAPLOTTE PHOENIX	116-81 102-123 98-102 104-111 110-118 108-123 105-116 108-99 101-113 115-106 89-100 118-116 98-111 117-109 106-115 118-106 110-109 106-115 118-133 102-129 119-125 111-118 114-126 93-103 104-112	13-20 13-21 13-22 13-23 13-24 13-25 13-26 14-26 15-27 15-28 16-29 17-30 18-30 19-31 19-33 19-34 19-35 19-37 19-37 19-38	## L1 L2 L3 L4 L5 L6 WI L1 WI L1 WI L1 L2 L3 L4 L5 L6 L7 L8 L8 L8 L8 L8 L8 L8	Markkanen-25 LaVine-19 LaVine-26 LaVine-36 Markkanen-26 LaVine-35 Markkanen-26 LaVine-30 LaVine-30 LaVine-23 LaVine-24 LaVine-24 LaVine-24 LaVine-25 LaVine-21 LaVine-22 LaVine-22 LaVine-22 LaVine-32 LaVine-32 LaVine-32 LaVine-32 LaVine-32 LaVine-32 LaVine-32 White-33	Carter Ir./Satoransky-8 Carter Ir11 Carter Ir13 Carter Ir14 Markkanen-9 Whitel*Voung-6 Young-9 Gafford/Markkanen-7 Markkanen-8 Markkanen-7 LaVine-7 LaVine-6 Markkanen-8 Felicio-9 Felicio-9 Felicio-9 Felicio-8 Harkwanen-8 Felicio-9 LaVine-10 Kornet/Young-9 Felicio-8 LaVine-7 Hutchison-8 Young-10 LaVine-9 LaVine-7 Houng-17 Felicio/Satoransky-6	Collins-34 Middleton-25 Bogdanović-19 Tatum-28 Dončić-38 Ingram-29 Turne-27 Ross-20 Tatum-21 Beal-23 Antetokounmpo-28 Towns-40 Hield-21 Love-20 DeRozan-36 Warren-25 Lrving-54 Lowis-31 Williamson-21 Korkmar-31 Beal-30 Beal-30 Monk-25 Booker-29	21,496* 21,954* 19.398 21,130* 20,238* 15,324 20,229 15,951 19.156* 19.382 20,919* 17,47* 18,875 17,661 19,432* 16,071 17,923* 17,732* 18,800* 18,247 21,018* 15,136 20,506
33 34 35 36 37 38 39 40 41 42 43 44 45 50 51 52 53 54 55 56 57 58	Dec 28 Dec 30 Jan 2 Jan 12 Jan 16 Jan 16 Jan 11 Jan 13 Jan 15 Jan 12 Jan 22 Jan 22 Jan 22 Jan 22 Feb 6 Feb 9 Feb 10 Feb 22 Feb 23	W L L L L W L W L L L L L L L L L L L L	ATLANTA MILWAUKEE UTAH BOSTON B Dallas B New Orleans INDIANA B Deston B Deston WASHINGTON B Philadelphia CLEVELAND B Milwaukee MINNESOTA SACRAMENTO B Indiana B Prooklyn B Toronto MEW ORLEANS PHILADELPHIA WaSHINGTON CHARLENS WASHINGTON	116-91 102-123 98-102 104-111 110-118 108-123 105-116 108-99 101-113 115-106 89-100 118-116 98-111 117-110 81-98 118-105 118-105 118-105 118-115 118-1	13-20 13-21 13-22 13-25 13-25 13-26 14-27 15-27 15-28 16-28 16-29 17-30 18-30 19-31 19-32 19-33 19-34 19-35 19-38	## L1 L2 L3 L4 L5 L6 L7 L8 W1 L8 W1 L9 L9 L9 L9 L9 L9 L9 L	Markkanen-25 LaVine-19 LaVine-26 LaVine-35 Markkanen-26 LaVine-35 Markkanen-26 LaVine-30 LaVine-25 LaVine-20 LaVine-21 LaVine-24 LaVine-24 LaVine-24 LaVine-24 LaVine-21 LaVine-22 LaVine-22 LaVine-22 LaVine-22 LaVine-22 LaVine-23 Mutchison-21 LaVine-22 LaVine-33 White-33 White-33	Carter Ir./Satoransky-8 Carter IrII Carter IrI3 Carter IrI4 Markkanen-9 White/Young-6 Young-9 Markkanen-7 Markkanen-7 Markkanen-8 Markkanen-8 Markkanen-8 Markkanen-8 Felicio-9 LaVine-10 Kornet/Young-9 Felicio-8 Hutchison-9 LaVine-9 Young-10 LaVine-9 Young-11 Felicio/Satoransky-6 Felicio/White/Young-6	Collins-34 Middleton-25 Bogdanović-19 Tatum-28 Donciic-38 Ingram-29 Turme-27 Rose-20 Tatum-21 Beal-23 Korkmaz-24 Love-29 Antetokounmpo-28 Towns-40 Hield-21 Love-20 DeRozan-36 Warren-25 Irving-54 Davis-31 Beal-30 Monk-25 Booker-29 Beal-53	21,496* 21,954* 19.398 21,130* 20,238* 15,324 20,229 15,951 19.156* 19.382 20,919* 17,747* 18,875 17,661 19.432* 17,732* 19.802* 18,247 21,018* 15,135 17,463 18,024
33 34 35 36 37 38 39 40 41 42 43 44 45 46 47 48 49 50 51 52 53 55 56 57 58 59 59	Dec 28 Dec 30 Jan 2 Jan 14 Jan 16 Jan 18 Jan 10 Jan 11 Jan 13 Jan 15 Jan 17 Jan 18 Jan 20 Jan 22 Jan 24 Jan 25 Feb 6 Feb 6 Feb 6 Feb 6 Feb 11 Feb 22 Feb 23 Feb 25	W L L L U L W L W L L L L L L L L L L L	ATLANTA MILWAUKEE UTAH BOSTON B Dallas B New Orleans Indiana B Deriori B Doston WASHINGTON B Philadelphia CLEVELAND B Milwaukee MINNESOTA SACRAMENTO B Indiana B Proklyn B Fronklyn B Fronklyn B Washington CHARLOTTE PHOENIX WASHINGTON OKLAHOMA CITY	116-81 102-123 98-102 104-111 110-118 108-123 105-116 108-193 115-106 89-100 118-116 98-111 117-110 81-98 118-106 110-109 106-115 118-133 102-129 119-125 119-125 119-125 119-126 104-112 126-117 126-117 126-117	13-20 13-21 13-22 13-23 13-25 13-26 14-28 14-27 15-28 16-28 17-29 17-30 18-30 19-31 19-32 19-33 19-34 19-35 19-36 19-37 19-38 19-38 19-38 19-38 19-38 20-38	## L1 L2 L3 L4 L5 L6 W1 L1 W1 L1 W2 L3 L4 L5 L6 L7 L8 W1 L1 L1 L1 L1 L1 L1 L1	Markkanen-25 LaVine-19 LaVine-19 LaVine-35 Markkanen-26 LaVine-32 LaVine-43 LaVine-25 LaVine-20 LaVine-21 LaVine-24 LaVine-24 LaVine-24 LaVine-24 LaVine-22 Voung-21 LaVine-22 LaVine-41 Voung-22 LaVine-41 Voung-22 White-33 LaVine-41	Carter Ir./Satoransky-8 Carter Ir11 Carter Ir13 Carter Ir14 Markkanen-9 White/Young-6 Young-9 Markkanen-7 Markkanen-7 Markkanen-7 LaVine-6 Markkanen-8 Felicio-9 LaVine-10	Collins-34 Middleton-25 Bogdanović-19 Tatum-28 Donciic-38 Ingram-29 Turner-27 Rose-20 Tatum-21 Beal-23 Korkmaz-24 Love-29 Antetokounmpo-28 Towns-40 Hield-21 Love-20 Love-20 Love-20 Love-20 Love-20 Moris-36 Warren-25 Irving-54 Davis-31 Beal-30 Monk-25 Booker-29 Beal-53 Gallinari-24	21,496* 21,954* 19.398 20,238* 15,324 20,229 15,951 19.156* 19.382 20,919* 17,747* 18,875 17,661 19.432* 16,971 17,923* 17,732* 19,800* 18,247 16,971 18,135 17,463 20,506 18,024 16,911
33 34 35 36 37 38 39 40 41 42 43 44 45 46 47 48 49 50 51 52 53 55 56 57 58 59 60 60 60 60 60 60 60 60 60 60	Dec 28 Dec 30 Jan 2 Jan 2 Jan 1 Jan 6 Jan 8 Jan 10 Jan 13 Jan 15 Jan 18 Jan 20 Jan 22 Jan 22 Jan 23 Jan 26 Feb 2 Feb 6 Feb 20 Feb 22 Feb 25 Feb 28	W L L L L U L W L U L L L L L L L L L L	ATLANTA MILWAUKEE UTAH BOSTON B Dallas B New Orleans INDIANA B Boston WASHINGTON B Boston WASHINGTON MILWAUKEE MINNESOTA SACHAMENTO B Cleveland SAN ANTONIO B Indiana B Crooklyn B Fronto NEW ORLEANS P Philadelphia OKARHOTTE PHOENIX WASHINGTON OKLAHOMA CITY B New York	116-81 102-123 98-102 104-111 110-118 108-123 105-116 108-99 101-113 115-106 88-101 117-106 81-18 118-116 98-111 117-198 118-105 110-199 110-115 111-118 111-125	13-20 13-21 13-23 13-24 13-25 13-26 14-27 15-28 16-29 17-30 19-31 19-33 19-34 19-35 19-37 19-38 20-38 20-39 20-39	## L1 L2 L3 L4 L5 L6 WI L1 WI L1 L2 L3 L4 L5 L6 L7 L8 WI L1 L1 L1 L2 L8 WI L1 L1 L2 L5 L6 L7 L8 WI L1 L2 L5 L5 L6 L7 L8 WI L1 L2 L5 L5 L5 L6 L7 L8 WI L1 L2 L5 L5 L5 L5 L5 L5 L5	Markkanen-25 LaVine-19 LaVine-26 LaVine-36 Markkanen-26 LaVine-35 Markkanen-26 LaVine-30 LaVine-30 LaVine-23 LaVine-24 LaVine-24 LaVine-25 LaVine-27 LaVine-21 LaVine-22 LaVine-22 LaVine-22 LaVine-22 LaVine-22 LaVine-22 LaVine-33 Hutchison-21 LaVine-32 LaVine-32 LaVine-32 LaVine-31 LaVine-33 LaVine-41 LaVine-41 LaVine-41 LaVine-46	Carter Ir./Satoransky-8 Carter Ir11 Carter Ir13 Carter Ir14 Markkanen-9 White/Young-6 Young-8 Gafford/Markkanen-7 Markkanen-6 Markkanen-8 Markkanen-8 LaVine-6 Markkanen-8 Felicio-9 Felicio-9 Felicio-9 Hutchison-9 LaVine-10 LaVine-	Collins-34 Middleton-25 Bogdanović-19 Tatum-28 Dončić-38 Ingram-29 Turner-27 Rose-20 Tatum-21 Beal-23 Antetokounmpo-28 Towns-40 Hield-21 Love-20 DeRozan-36 Warren-25 Irving-54 Davis-31 Williamson-21 Korkmar-31 Beal-33 Monk-25 Booker-29 Beal-53 Gallinari-24 Robinson-23	21,496* 21,954* 19.398 21,130* 20,238* 15,324 20,229 15,951 19,156* 19,389 20,919* 19,939 17,147* 18,875 17,661 19,432* 16,071 17,923* 18,800* 18,247 21,018* 15,135 17,463 20,506 18,024 16,911 19,812*
33 34 35 36 37 38 39 40 41 42 43 44 45 46 47 48 49 50 51 52 55 56 57 58 59 60 60 60 60 60 60 60 60 60 60	Dec 28 Dec 30 Jan 2 Jan 2 Jan 3 Jan 6 Jan 10 Jan 10 Jan 11 Jan 13 Jan 15 Jan 16 Jan 18 Jan 20 Jan 22 Jan 24 Jan 27 Feb 6 Feb 9 Feb 11 Feb 20 Feb 22 Feb 23 Feb 23 Feb 25 Mar 2	W	ATLANTA MILWAUKEE UTAH BOSTON B Dallas B New Orleans INDIANA B Deston B Boston WASHINGTON B Philadelphia CLEVELAND B CLEVELAND B MILWAUKEE MINNESOTA SACRAMENTO B Indiana B Crooklyn B Toronto NEW ORLEANS B Philadelphia CHABLOTTE PHOENIX WASHINGTON OKLAHOMA CITY BALLAS	116-81 102-123 98-102 104-111 110-118 108-123 105-116 108-99 101-113 115-106 89-101 118-116 98-111 117-10 81-98 118-106 110-109 106-115 118-133 104-112 118-125 111-118 114-126 93-103 104-112 122-124 115-125 109-107	13-20 13-21 13-23 13-24 13-25 13-26 14-26 14-27 15-28 16-29 17-29 17-30 19-31 19-32 19-33 19-34 19-35 19-38 20-38 20-39 20-39 20-39	## L1 L2 L3 L4 L5 L6 L7 L1 W1 L1 L2 L5 L6 L7 L8 W1 L1 L2 W1 L1 L2 W1 L2 W1 L2 W1 L3 L4 L5 L6 L7 L8 W1 L1 L2 W1 L2 W1 L2 W1 L3 L4 L5 L6 L7 L8 W1 L1 L2 W1 L2 W1 L2 W1 L1 L3 L4 L3 L4 L4 L5 L5 L5 L5 L5 L5	Markkanen-25 LaVine-19 LaVine-26 LaVine-36 Markkanen-26 LaVine-35 Markkanen-26 LaVine-30 LaVine-30 LaVine-21 LaVine-24 LaVine-24 LaVine-23 Hutchison-21 LaVine-22 LaVine-22 LaVine-22 LaVine-22 LaVine-33 White-33 White-33 LaVine-41 LaVine-26 White-19	Carter Ir./Satoransky-8 Carter Ir11 Carter Ir13 Carter Ir14 Markkanen-9 Whitel*Voung-6 Young-9 Markkanen-7 Markkanen-7 Markkanen-7 Markkanen-8 Markkanen-8 Felicio-9 LeVine-7 LeVine-1 LeVine-1 LeVine-9 LeVine-9 LeVine-9 LeVine-7 Hortchison-9 LeVine-7 Hortchison-8 Young-10 LeVine-8 Felicio-9 Carner Ir9 Felicio-9 Carner Ir9 Young-9 Young-9	Collins-34 Middleton-25 Bogdanović-19 Tatum-28 Dončić-38 Ingram-29 Turne-27 Ross-20 Tatum-21 Beal-23 Korkmaz-24 Love-29 Antetokounmpo-28 Towns-40 Hield-21 Love-20 DeRozan-36 Warren-25 Irving-54 Davis-31 Williamson-21 Korkmaz-31 Beal-30 Beal-30 Gallinson-23 Beal-53 Gallinsin-24 Robinson-23 Hardaway Ir26	21,496* 21,954* 19.398 21,130* 20,238* 15,324 20,229 15,951 19.156* 19,382 20,919* 17,47* 18,875 17,661 19,432* 17,32* 17,32* 18,800* 18,247 21,018* 15,136 20,506 18,024 16,911 19,812*
33 34 35 36 37 38 39 40 41 42 43 44 45 46 47 48 49 50 51 52 55 66 67 68 69 60 60 60 60 60 60 60 60 60 60	Dec 28 Dec 30 Jan 2 Jan 14 Jan 6 Jan 10 Jan 10 Jan 11 Jan 13 Jan 15 Jan 12 Jan 22 Jan 24 Jan 27 Jan 29 Jan 29 Jan 29 Jan 29 Jan 27 Jan 29 Jan 30 Jan 18 Jan 18 Jan 18 Jan 18 Jan 18 Jan 18 Jan 19 Jan 29 Jan 29 Jan 29 Jan 29 Jan 29 Jan 29 Jan 30 Jan 30 Jan 30 Jan 40 Jan	W L L L L W L W W L L L L L L L L L L L	ATLANTA MILWAUKEE UTAH BOSTON B Dallas B New Orleans INDIANA B Destron B Poston B Poston CLEVELAND B Milwaukee MINNESOTA SACRAMENTO B CINCHAND Indiana B Prooklyn B Toronto MEW ORLEANS Washington CHARLOTE WASHINGTON OKLHOMA CITY B NEW YORL DALLAS M Minnesota B Minnesota	116-81 102-123 98-102 104-111 110-118 108-123 105-116 108-99 101-13 115-106 89-101 118-106 118-106 118-109 106-115 118-109 108-115 118-118 118-109 104-112 118-129 119-125 111-118 114-126 93-103 104-112 122-124 115-125 115-126 115-139-107 108-115	13-20 13-21 13-23 13-24 13-25 13-26 14-27 15-27 15-28 16-29 17-29 17-30 19-31 19-32 19-34 19-35 19-35 19-36 20-39 20-40 21-41	## L1 L2 L3 L4 L5 L6 L7 L8 W1 L1 L5 L6 L7 L8 W1 L1 L1 L1 L1 L1 L1 L1	Markkanen-25 LaVine-19 LaVine-19 LaVine-26 LaVine-35 Markkanen-26 LaVine-32 LaVine-30 LaVine-25 LaVine-30 LaVine-24 LaVine-42 LaVine-42 LaVine-24 LaVine-24 LaVine-24 LaVine-24 LaVine-22 LaVine-22 LaVine-22 LaVine-22 LaVine-33 Hutchison-21 LaVine-22 LaVine-33 Hutchison-21 LaVine-21 LaVine-33 LaVine-41 Young-22 LaVine-33 White-33 White-33 LaVine-41 LaVine-46 Milte-19 White-26	Carter Ir./Satoransky-8 Carter IrII Carter IrII Carter IrII Markkanen-9 White/Young-6 Young-9 Gafford/Markkanen-7 Markkanen-7 Markkanen-8 Markkanen-8 Markkanen-8 Markkanen-8 Felicio-9 LaVine-10 Kornet/Young-9 Felicio-8 LaVine-10 Kornet/Young-7 Mutchison-9 LaVine-9 Young-10 LaVine-9 Young-17 Felicio-9 Carter Ir9 Garter Ir9 Carter Ir	Collins-34 Middleton-25 Bogdanović-19 Tatum-28 Donciić-38 Ingram-28 Turme-27 Rose-20 Tatum-21 Beal-23 Korkmaz-24 Love-29 Antetokounmpo-28 Towns-40 Hield-21 Love-20 DeRozan-36 Warren-25 Irving-54 Davis-31 Beal-30 Monk-25 Booker-29 Beal-53 Gallinari-24 Robinson-23 Hardaway Ir,-26 Beasley-24	21,496* 21,954* 19.398 21,130* 20,238* 15,924 20,229 15,951 19.156* 19.382 20,919* 19,939 17,747* 18,875 17,661* 19,432* 11,732* 19,803* 17,732* 19,803* 17,732* 19,804 16,911 19,812* 18,407 13,392

DRAFT: First Round: Coby White (North Carolina); Second Round: Daniel Gafford (Arkansas)

RECORD: 22-43 (THIRD PLACE)

REGULAR SEASON: The Bulls' continued to build with the additions of Coby White and Daniel Gafford through the Draft, and veterans Thaddeus Young as a free agent and Tomas Satoransky through a sign and trade ... Chicago had another challenging season during a period of growth ... a highlight for the team, however was its ability to force opponents into turnovers ... as of their last game played on March 10, Bulls opponents turned the ball over a league-best 18.3 times per game, the highest average by a team since Golden State (18.6) in 2006-07; Chicago ranked first in the league in total deflections (1,132) and deflections per game (17.4), and since the NBA began tracking deflections in 2016-17, only three teams have posted a higher deflections per game average over a season: Warriors (2016-17, 18.7), Wizards (2016-17, 18.5) and 76ers (2016-17, 17.8); the Bulls' 10.03 steals per game average and 652 total steals both led the league - the 10.03 steals per game was the highest average by a team since the 76ers (10.29) in 2002-03 and since steals were first tracked in 1983-84, no other Bulls squad had posted an equal-or-greater average over a single season ... Chicago's 793 3-point field goals made were the second-most they had ever totaled in single campaign behind 906 threes in 2017-18 ... Zach LaVine exceeded his previous season's scoring with a new career-high 25.5 points per game, good for 11th in the NBA ... Coby White finished his rookie season strong with an Eastern Conference Rookie of the Month honor in February shortly before the league went on hiatus in March ... White started his first game the last game the Bulls ended up playing in 2019-20, March 10 vs. Cleveland ... Wendell Carter Jr. raised his season averages in points (11.3. +1.0) and rebounds (9.4, +2.4) per game while shooting .534 from the field, a .049 increase from his rookie campaign, and he posted a team-best 17 double-doubles.

PLAYOFFS: Failed to qualify.

HONORS: Wendell Carter Jr. was named to the U.S. Team for the 2020 NBA Rising Stars game in Chicago, as selected by NBA assistant coaches ... Zach LaVine was selected to participate in the 2020 MTN DEW 3-Point Contest during State Farm® All-Star Saturday Night in Chicago ... Coby White was named Kia NBA Eastern Conference Rookie of the Month for games played in February ... White was named to the 2019-20 All-Rookie Second Team.

GAME 1	DATE Dec 23	W-L L	OPPONENT ATLANTA	SCORE BULLS-OPP. 104-124	TOTAL RECORD 0-1	SK L1	BULLS HI. SCORER LaVine-22	BULLS HI. REBOUNDER Markkanen-7	OPPONENT HI. SCORER Young-37	GAME ATTEN.
2	Dec 26	Ĺ	INDIANA	106-125	0-2	L2	LaVine-17	Markkanen-9	Warren-23	
3	Dec 27	ī	GOLDEN STATE	128-129	0-3	L3	LaVine-33	Carter-13	Curry-36	
4	Dec 29	W	@Washington	115-107	1-3	W1	LaVine-23	Carter-12	Beal-29	
5	Dec 31	W	@Washington	133-130	2-3	W2	Porter-28	Porter-12	Beal/Bryant-28	
6	Jan 1	L	@Milwaukee	96-126	2-4	L1	LaVine-16	LaVine/Williams-6	G. Antetokounmpo-29	
7	Jan 3	W	DALLAS	118-108	3-4	W1	LaVine-39	White/Carter/Porter-7	Brunson-31	
8	Jan 5	W	@Portland	111-108	4-4	W2	White-21	Porter-13	McCollum-26	
9	Jan 6	L	@Sacramento	124-128	4-5	L1	White-36	Carter-17	Holmes-24	
10	Jan 8	L	@L.A. Lakers	115-117	4-6	L2	LaVine-38	Williams-8	James-28	
11	Jan 10	L	@L.A. Clipper	127-130	4-7	L3	LaVine-45	White-8	Leonard-35	
12	Jan 15	L	@Oklahoma City	125-127(OT)	4-8	L4	LaVine-35	Carter-11	Gilgeous-Alexander-33	
13	Jan 17	W	@Dallas	117-101	5-8	W1	Markkanen-29	Markkanen-10	Doncic-36	
14	Jan 18	W	HOUSTON	125-120	6-8	W2	LaVine-33	Young-9	Oladipo-32	
15	Jan 22	W	@Charlotte	123-110	7-8	W3	LaVine-25	Porter-7	Hayward-34	
16	Jan 23	L	L.A. LAKERS	90-101	7-9	L1	LaVine-21	LaVine-10	Davis-37	
17	Jan 25	L	BOSTON	103-119	7-10	L2	LaVine-30	Young-9	Brown-26	
18	Jan 30	L	PORTLAND	122-123	7-11	L3	Markkanen-31	Young-11	Lillard-44	
19	Feb 1	W	NEW YORK	110-102	8-11	W1	Markkanen-30	Gafford-9	Randle-23	
20	Feb 3	L	NEW YORK	103-107	8-12	L1	LaVine-24	Williams-7	Randle-27	
21	Feb 5	L	@Orlando	119-123	8-13	L2	LaVine-26	Young/Williams-7	Vucevic-43	3,535
22	Feb 6	W	@Orlando	118-92	9-13	W1	LaVine-39	Williams-10	Vucevic-17	3,880
23	Feb 8	L	WASHINGTON	101-105	9-14	L1	LaVine-35	Temple-9	Beal-35	
24	Feb 10	W	NEW ORLEANS	129-116	10-14	W1	LaVine-46	LaVine/Young-7	Williamson-29	
25	Feb 12	L	L.A. CLIPPERS	106-125	10-15	L1	LaVine-26	LaVine-9	Leonard-33	
26	Feb 15	W	alndiana	120-112(OT)	11-15	W1	LaVine-30	Young-11	Sabonis-25	
27	Feb 17	W	DETROIT	105-102	12-15	W2	LaVine-37	Young-10	Grant-43	
28	Feb 19	L	@Philadelphia	105-112	12-16	L1	LaVine-30	Young-9	Embiid-50	
29	Feb 20	W	SACRAMENTO	122-114	13-16	W1	LaVine-38	Williams-11	Bagley-26	
30	Feb 22	W	@Houston	120-100	14-16	W2	White-24	Carter-13	Nwaba-22	3,025
31	Feb 24	W	MINNESOTA	133-126(OT)	15-16	W3	LaVine-35	Carter-10	Beasley-25	
32	Feb 26	L	PHOENIX	97-106	15-17	L1	LaVine-24	Young-9	Ayton/Booker-22	
33	Mar 1	L	DENVER	112-118	15-18	L2	LaVine-23	White-10	Jokic-39	
34	Mar 3	W	@New Orleans	128-124	16-18	W1	LaVine-36	Carter-15	Williamson-28	2,700
35	Mar 11	L	PHILADELPHIA	105-127	16-19	L1	Markkanen-23	Carter-9	Harris-24	
36 37	Mar 12 Mar 14	L W	MIAMI Toronto	90-101 118- 95	16-20 17-20	L2 W1	LaVine-30 Williams-23	Young/Carter-10 Carter-11	Butler-28 Powell-32	
38	Mar 16	W	OKLAHOMA CITY	123-102	17-20 18-20	W2	Williams-25 LaVine-40	Young-10	Gilgeous-Alexander-21	
39	Mar 17	Ľ	SAN ANTONIO	99-106	18-21	L1	LaVine-29	Williams-14	Poelti-20	
40	Mar 19	Ĺ	@Denver	127-131(OT)	18-22	L2	LaVine-32	Young-10	Murray/Jokic-34	
41	Mar 21	W	@Detroit	100-86	19-22	W1	LaVine-18	Gafford-11	Grant-26	750
42	Mar 22	ï	UTAH	95-120	19-23	LI	LaVine-27	Young-9	Mitchell-30	700
43	Mar 24	ī	CLEVELAND	94-103	19-24	L2	LaVine-22	Carter-9	Garland-22	
44	Mar 27	L	aSan Antonio	104-120	19-25	L3	Vucevic-21	Vucevic-9	Poeltl-20	3,334
45	Mar 29	L	@Golden State	102-116	19-26	L4	Vucevic-21	Vucevic-9	Curry-32	
46	Mar 31	L	@Phoenix	116-121	19-27	L5	Vucevic-24	Markkanen/Young/Vucevic-10	Booker-45	3.459
47	Apr 2	Ĺ	alltah	106-113	19-28	L6	Young-25	Vucevic-8	Mitchell-26	5.546
48	Apr 4	W	BROOKLYN	115-107	20-28	W1	LaVine-25	Vucevic-13	Irving-24	-,
49	Apr 6	W	aIndiana	113-97	21-28	W2	Vucevic-32	Vucevic-16	LeVert-20	
50	Apr 8	W	@Toronto	122-113	22-28	W3	LaVine/Vucevic-22	Theis-10	Boucher-38	
51	Apr 9	L	aAtlanta	108-120	22-29	L1	LaVine-50	Vucevic-10	Young-42	996
52	Apr 11	L	aMinnesota	117-121	22-30	L2	LaVine-30	Young-8	Russell/Towns-27	1.436
53	Apr 12	L	@Memphis	90-101	22-31	L3	LaVine-21	Vucevic-10	Valanciunas-26	2.194
54	Apr 14	L	ORLANDO	106-115	22-32	L4	LaVine-30	Vucevic-11	Ennis-22	
55	Apr 16	L	MEMPHIS	115-126	22-33	L5	White-27	Vucevic-14	Brooks-32	
56	Apr 17	W	CLEVELAND	106-96	23-33	W1	Vucevic-25	Vucevic-7	Sexton/Garland-22	
57	Apr 19	W	@Boston	102-96	24-33	W2	Vucevic-29	Vucevic-9	Brown-23	
58	Apr 21	L	@Cleveland	105-121	24-34	L1	Markkanen-16	Young-8	Sexton-30	
59	Apr 22	W	CHARLOTTE	108-91	25-34	W1	White/Young/Vucevic-18		Graham-16	
60	Apr 24	L	@Miami	101-106	25-35	L1	White-31	Vucevic-14	Robinson-23	
61	Apr 26	W	@Miami	110-102	26-35	W1	Vucevic-24	Theis-12	Butler-33	
62	Apr 28	L	aNew York	94-113	26-36	L1	Vucevic-26	Vucevic-18	Randle-34	1,981
63	Apr 30	L	MILWAUKEE	98-108	26-37	L2	White-21	Vucevic-15	Middleton/B. Lopez-22	
64	May 1	L	@Atlanta	97-108	26-38	L3	Young-20	Markkanen-11	Young-33	3,053
65	May 3	L	PHILADELPHIA	94-106	26-39	L4	White-23	Theis-8	Harris-21	
66	May 6	W	@Charlotte	120-99	27-39	W1	Vucevic-29	Vucevic-14	Washington-24	3,769
67	May 7	W	BOSTON	121-99	28-39	W2	White/LaVine-25	Vucevic-14	Walker-33	3,399
68	May 9	W	@Detroit	108-96	29-39	W3	LaVine-30	Vucevic-16	Hayes-21	750
69	May 11	L W	BROOKLYN	107-115	29-40	L1 W1	LaVine-41	Vucevic-12	Durant-21	3,434
70	May 13	••	TORONTO	114-102	30-40	•••	LaVine-24	Vucevic-16	Johnson-35	3,395
71 72	May 15	L	@Brooklyn	91-105	30-41 31-41	L1 <i>W1</i>	Williams-24	Young-13	Irving-22	1,773
12	May 16	W	MILWAUKEE	118-112	31-41	WI	Young-20	Felicio-8	Nwora-34	3,427

* home sellout



LEFT TO RIGHT: (Front row): Ryan Arcidiacono, Adam Mokoka, Denzel Valentine, Zach LaVine, Garrett Temple, Coby White, Javonte Green, Devon Dotson, (Middle row): Tomas Satoransky, Patrick Williams, Thaddeus Young, Lauri Markkanen, Nikola Vučević, Cristiano Felicio, Al-Faroug Aminu, Daniel Theis, Trov Brown Jr. (Back row): Assistant Coach Josh Longstaff, Assistant Coach Maurice Cheeks. Assistant Coach John Bryant, Head Coach Billy Donovan, Assistant Coach Chris Fleming, Assistant Coach Billy Schmidt, Assistant Coach Damian Cotter.

DRAFT: First Round: Patrick Williams (Florida State); Second Round: Marko Simonović (Montenegro)

RECORD: 31-41 (THIRD PLACE)


REGULAR SEASON: The Bulls entered the 2020-21 season with a new direction and new leadership under Executive Vice President – Basketball Operations Artūras Karnišovas and Head Coach Billy Donovan. In a year affected by COVID protocols and little practice time, the team improved its win total from the previous season by nine games, but still fell short of qualifying for the postseason Play-In Tournament. Chicago shot better than .500 from the field in 27 games, tied for sixth-most in the NBA, and ranked ninth in field goal percentage (.476), eighth in assists per game (26.8), as well as in the top half of the league in defense (14th, 111.6). Zach LaVine earned his first career All-Star nod, voted in as a reserve by head coaches. LaVine posted career-highs in scoring (27.4 ppg, 7th in NBA), rebounding (5.0), assists (4.9) and shooting (.507 FG%, .419 3P% and .849 FT%). He made the most 3-pointers in a season in Bulls' history (200) in only 58 games, scored a career-high 50 points at Atlanta on April 9, with 39 in the first half, and posted six 20-point quarters. The Bulls completed two transactions on trade-deadline day, turning over five players and highlighted by the acquisition of two-time All-Star Nikola Vučević. He and LaVine were only able to play 15 games together. Vučević tied for the fifth-most double-doubles in the NBA with 48, and his triple-double of 18 points, 14 rebounds and 10 assists vs. Boston (05/07) was the Bulls' first since April 6, 2017, LaVine and Coby White became the first teammates in NBA history to each hit eight 3-pointers in the same game, which they did ys. New Orleans (02/10). Bookie Patrick Williams made an immediate impact on the team by starting all 71 games in which he played, averaging 27.9 minutes per game and regularly guarding an opponent's star player. Veteran Thaddeus Young's presence was felt all over the court, as he posted rejuvenated averages of 12.1 points per game on .559 shooting, 6.2 rebounds per game and a career-high 4.3 assists per game. The Bulls missed 46 games due to health and safety protocols related to COVID-19, and the team had four games postponed due to COVID that were later made up.

PLAYOFFS: Failed to qualify.

HONORS: Zach LaVine was selected by East head coaches as a reserve for the 2021 All-Star Game ... Thaddeus Young won the 2020-21 NBA Hustle Award ... Patrick Williams was named to the 2020-21 All-Rookie Second Team.

GAME 1	DATE Oct 20	W-L W	OPPONENT @Detroit	SCORE BULLS-OPP. 94-88	TOTAL RECORD 1-0	SK W1	BULLS HI. Scorer LaVine-34	BULLS HI. REBOUNDER Vucevic-15	OPPONENT HI. Scorer Grant-24	GAME ATTEN. 20.088*
2	Oct 22	W	NEW ORLEANS	128-112	2-0	W2	Lavine-34 Lavine-32	VUCEVIC-10 Ball-10	lani-24 Inaram-26	20,088°
3	Oct 23	w	DETROIT	97-82	3-0	W3	DeRozan-21	Vucevic-19	Bey-20	18,888
4	Oct 25	W	@Toronto	111-108	4-0	W4	DeRozan-26	Vucevic-8	Anunoby-22	19,800*
5	Oct 28	L	NEW YORK	103-104	4-1	L1	LaVine-25	Vucevic-8	Walker-21	20,972*
6	Oct 30	W	UTAH	107-99	5-1	W1	DeRozan-32	Vucevic-12	Mitchell-30	20,668
7	Nov 1	W	@Boston	128-114	6-1	W2	DeRozan-37	Vucevic-10	Brown-28	19,156*
8	Nov 3 <i>Nov 6</i>	L	@Philadelphia	98-103	6-2	L1	DeRozan-37	Vucevic/DeRozan-10	Curry-22	20,438*
9 10	Nov 8	L W	PHILADELPHIA Brooklyn	105-114 118- 95	6-3 7-3	L2 W1	LaVine-32 DeRozan-28	Vucevic-11 Vucevic-13	Embiid-30 Durant-38	20,936* 19,459
11	Nov 10	W	DALLAS	117-107	7-3 8-3	W1 W2	LaVine-23	Vucevic-13 Vucevic-10	Porzingis-22	20.910
12	Nov 12	ľ	@Golden State	93-119	8-4	L1	LaVine-23	Johnson-7	Curry-40	18,064*
13	Nov 14	W	@L.A. Clippers	100-90	9-4	W1	DeRozan-35	Caruso-9	George-27	17,899
14	Nov 15	W	@L.A. Lakers	121-103	10-4	W2	DeRozan-38	Bradley-9	Horton-Tucker-28	18,997*
15	Nov 17	L	@Portland	107-112	10-5	L1	LaVine-30	Caruso-10	Lillard-22	17,492
16	Nov 19	W	@Denver	114-108	11-5	W1	LaVine-36	Green-9	Gordon-28	19,520*
17	Nov 21	W	NEW YORK	109-103	12-5	W2	DeRozan-31	Green-9	Randle-34	21,813*
18	Nov 22	L	INDIANA	77-109	12-6	L1	DeRozan-18	Five Players-5	Sabonis-21	21,586*
1 9	Nov 24	L	@Houston	113-118	12-7	L2	LaVine-28	Vucevic-13	House Jr18	16,074
20 21	Nov 26 <i>Nov 27</i>	W L	@Orlando <i>MIAMI</i>	123-88 104-107	13-7 13-8	W1 L1	DeRozan-23 DeRozan-28	Vucevic/Green-8 Vucevic-13	Carter Jr26 Vincent-20	18,236
22	Nov 21	W	CHARLOTTE	133-119	13-0 14-8	W1	Vucevic-30	Vucevic-14	Rozier-31	21,110* 21,366*
23	Dec 2	W	aNew York	119-115	15-8	W2	DeRozan-34	Vucevic/LaVine-7	Randle-30	19.812*
24	Dec 4	W	@Brooklyn	111-107	16-8	W3	LaVine-31	Rall-9	Durant-28	18.116*
25	Dec 6	W	DENVER	109-97	17-8	W4	LaVine-32	Vucevic/Ball-10	Barton/Morris-18	21,236*
26	Dec 8	Ï	@Cleveland	92-115	17-9	LI	LaVine-23	Vucevic-12	Garland-24	17,707
27	Dec 12	L	@Miami	92-118	17-10	L2	LaVine-33	Vucevic-8	Robinson-26	19,731*
28	Dec 19	W	L.A. LAKERS	115-110	18-10	W1	DeRozan-38	Vucevic-12	James-31	21,560*
29	Dec 20	W	HOUSTON	133-118	19-10	W2	DeRozan-26	Vucevic-6	Wood-23	21,150*
30	Dec 26	W	INDIANA	113-105	20-10	W3	LaVine-32	Vucevic-15	LeVert-27	20,475
31 32	Dec 27 Dec 29	W	@Atlanta ATLANTA	130-118 131-118	21-10 22-10	W4 W5	DeRozan-35 LaVine-25	Vucevic-17 Vucevic-20	Reddish-33	17,049* 21,372*
32 33	Dec 29	W	alndiana	1 31-118 108-106	23-10	W6	DeRozan-28	Vucevic-20 Vucevic-16	Young-26 LeVert-27	21,372° 17,515
34	Jan 1	W	@Washington	120-119	24-10	W7	LaVine-35	Vucevic-12	Kuzma-29	19.043
35	Jan 3	w	ORLANDO	102-98	25-10	W8	DeRozan-29	Vucevic-17	F. Wagner-22	20,502
36	Jan 7	W	WASHINGTON	130-122	26-10	W9	LaVine-27	Vucevic-14	Beal-26	21,700*
37	Jan 9	Ï	@Dallas	99-113	26-11	LI	LaVine/DeRozan-20	Jones Jr8	Doncic-22	20,041*
38	Jan 11	W	DETROIT	133-87	27-11	W1	Vucevic-22	DeRozan-12	Jackson-16	19,886
39	Jan 12	L	BROOKLYN	112-138	27-12	L1	LaVine-22	Ball-7	Durant-27	21,698*
40	Jan 14	L	GOLDEN STATE	96-138	27-13	L2	White-20	Vucevic-14	Kuminga-25	21,174*
41	Jan 15	Ĺ	@Boston	112-114	27-14	L3	Vucevic-27	DeRozan-8	Tatum-23	19,156*
42	Jan 17	L	@Memphis	106-119	27-15	L4	DeRozan-24	Vucevic/Dosunmu-10	Bane/Morant-25	17,794*
43 44	Jan 19 Jan 21	W L	CLEVELAND	117-104 90-94	28-15 28-16	W1 L1	<i>DeRozan-30</i> DeRozan-35	Vucevic-12 Vucevic-11	Markkanen-28 Antetokounmoo-30	20,824 18.013*
45	Jan 23	Ĺ	@Orlando	95-114	28-17	L2	DeRozan-41	Vucevic-13	M. Wagner-23	18,846*
46	Jan 24	W	@Oklahoma City	111-110	29-17	W1	Vucevic-26	Vucevic-15	Gilgeous-Alexander-31	14.378
47	Jan 26	W	TORONTO	111-105	30-17	W2	DeRozan-29	Vucevic-15	Trent Jr32	20,269
48	Jan 28	Ĺ	@San Antonio	131-122	30-18	LI	DeRozan-32	Vucevic-8	Murray-29	18.354*
49	Jan 30	W	PORTLAND	130-116	31-18	W1	Vucevic-24	Vucevic-14	McCollum-29	19,521
50	Feb 1	W	ORLANDO	126-115	32-18	W2	DeRozan-29	Vucevic-13	Carter Jr24	20,217
51	Feb 3	L	@Toronto	120-127 (OT)	32-19	L1	Vucevic-30	Vucevic-18	Siakam-25	N/A
52	Feb 4	W	@Indiana	122-115	33-19	W1	Vucevic-36	Vucevic-17	LeVert-42	16,355
53	Feb 6	L	PHILADELPHIA	108-119	33-20	L1	DeRozan-45	DeRozan-9	Embiid-40	20,233
54 55	Feb 7 Feb 9	L W	PHOENIX Charlotte	124-127 121-109	33-21 34-21	L2 W1	<i>DeRozan-38</i> DeRozan-36	Vucevic-12 Vucevic-15	Booker-38 Ball-33	20,615 19.099*
56	Feb 11	W	MINNESOTA	134-122	35-21	W2	DeRozan-35	Vucevic-8	Edwards-31	20,092
57	Feb 12	w	OKLAHOMA CITY	106-101	36-21	W3	DeRozan-38	Vucevic-15	Dort-31	20,032
58	Feb 14	W	SAN ANTONIO	120-109	37-21	W4	DeRozan-40	Vucevic-16	Walker IV-21	21,153*
59	Feb 16	W	SACRAMENTO	125-118	38-21	W5	DeRozan-38	Vucevic-10	Fox-33	19,166
60	Feb 24	W	ATLANTA	112-108	39-21	W6	DeRozan-37	Vucevic-10	Bogdanović-33	21,236*
61	Feb 26	L	MEMPHIS	110-116	39-22	L1	DeRozan-31	Vucevic-12	Morant-46	21,959*
62	Feb 28	L	@Miami	99-112	39-23	L2	LaVine-22	Vucevic/DeRozan-7	Vincent/Herro-20	19,683*
63	Mar 3	L	@Atlanta	124-130	39-24	L3	LaVine/DeRozan-22	Vucevic-11	Young-39	17,522*
64	Mar 4	L	MILWAUKEE	112-118	<i>39-25</i>	L4	LaVine-30	Vucevic-9	Antetokounmpo-34	21,259*
65	Mar 7	L	@Philadelphia	106-121	39-26	L5	LaVine-24	DeRozan-11	Embiid-43	20,381*
66	Mar 9	W	@Detroit	114-108	40-26	W1	DeRozan-36	DeRozan-8	Cunningham-22	18,022
67 00	Mar 12 Mor 14	W	CLEVELAND aSacramento	101-91	41-26	W2	DeRozan-25	Vucevic-14	Garland-25	21,727*
68	Mar 14 Mar 16	L I		103-112	41-27	[]	LaVine-27	Vucevic-10 Vucevic-10	Fox-34 Mitchell-37	15,943
69 70	Mar 16 Mar 18	L	@Utah @Phoenix	110-125 102-129	41-28 41-29	L2 L3	LaVine-33 DeRozan-19	Vucevic-10 Vucevic/Green-7	Milchell-37 Booker-28	18,306* 17,071*
71	Mar 21	W	TORONTO	113-99	41-28 42-29	W1	LaVine/DeRozan-26	Vucevic-13	Siakam-22	21,778*
72	Mar 23		@Milwaukee	98-126	42-23 42-30	L1	Vucevic-22	Vucevic-7	Holliday-27	17,983*
73	Mar 24	Ĺ	aNew Orleans	109-126	42-31	L2	LaVine-39	Vucevic-9	Graham-30	13,973
74	Mar 26	W	@Cleveland	98-94	43-31	W1	LaVine-25	Vucevic-9	Garland-28	19,432*
75	Mar 28	Ü	aNew York	104-109	43-32	LI	DeRozan-37	Vucevic-13	Barrett-28	19,812*
76	Mar 29	W	@Washington	107-94	44-32	W1	DeRozan-32	DeRozan-7	Hachimura-21	15,922
77	Mar 31	W	LA CLIPPERS	135-130 (OT)	45-32	W2	DeRozan-50	Vucevic-14	Jackson-34	21,519*
78	Apr 2	Ĺ	MIAMI	109-127	45-33	LI	LaVine-33	Vucevic-10	Butler-22	21,697*
79	Apr 5	L	MILWAUKEE	106-127	45-34	L2	DeRozan-40	Thompson-7	Lopez-28	20,799
80	Apr 6	L	BOSTON	94-117	45-35	L3	DeRozan-16	Vucevic-7	Brown-25	21,095*
	Apr 8	L	CHARLOTTE	117-133	45-36	L4	LaVine-23	Vucevic/Brown Jr5	Ball-24	21,461*
81 82	Apr 10	W	@Minnesota	124-120	46-36	W1	Williams-35	Brown Jr11	Wright IV-17	17,136*

* home sellout



LEFT TO RIGHT: (Front row): Matt Thomas, Coby White, Alex Caruso, Zach LaVine, DeMar DeRozan, Lonzo Ball, Javonte Green, Avo Dosunmu. (Middle row): Tvler Cook. Derrick Jones Jr., Trov Brown Jr., Tonv Bradlev. Nikola Vučević. Marko Simonović. Tristan Thompson, Patrick Williams, Malcolm Hill (Back row): Assistant Coach Josh Longstaff, Assistant Coach Maurice Cheeks, Assistant Coach John Bryant, Head Coach Billy Donovan, Assistant Coach Chris Fleming, Assistant Coach Damian Cotter, Assistant Coach Billy Schmidt.

DRAFT: Second Round: Ayo Dosunmu (Illinois)

RECORD: 46-36 (SECOND PLACE)

REGULAR SEASON: After missing the Playoffs in 2020-21, the Chicago Bulls rolled up their sleeves and went to work reshaping the roster, first drafting Avo Dosunmu with the team's only pick (No. 38) in the 2021 NBA Draft, then acquiring former No. 2 overall pick Lonzo Ball in a sign-and-trade with New Orleans and inking free agent combo guard Alex Caruso. A second sign-andtrade also scored multiple-time All-Star and All-NBA player, DeMar DeRozan, from San Antonio, which topped off Chicago's busy offseason. The new-look Bulls stampeded out of the gates, earning Head Coach Billy Donovan Eastern Conference Coach of the Month honors for October/November after posting a 14-8 record in the opening two months of the season. The Bulls would then spend 56 days atop the Eastern Conference, more than any team besides the Miami Heat, who eventually claimed the top seed. Donovan's squad saw a 15-game improvement from the season before, earning the franchise's best record (46-36) since the 2014-15 season (50-32), and punching a ticket to the NBA Playoffs for the first time since 2016-17.

PLAYOFFS: Eliminated in the First Round of the Eastern Conference Playoffs by the Milwaukee Bucks (1-4).

HONORS: DeMar DeRozan was named an Eastern Conference starter for the 2022 NBA All-Star Game in Cleveland, while Zach LaVine was also selected as a reserve for the East ... DeRozan earned All-NBA Second Team honors ... DeRozan was named Eastern Conference Player of the Month for February, and the Eastern Conference Player of the Week three times (Dec. 6, Jan. 3 and Feb.14) ... Ayo Dosunmu was named to the 2021-22 All-Rookie Second Team ... Dosunmu featured in the 2022 Clorox Rising Stars game ... LaVine was selected to participate in the MTN DEW 3-Point Contest ... Billy Donovan earned Coach of the Month honors in October/November.

	G-GS	MIN	FG-FGA	PCT	3FG-FGA	PCT	FT-FTA	PCT	OFF	DEF	TOT	AST	PF-DQ	STL	TO	BLK	PTS	AVG	HI
Rodgers	81-0	3063	538-1377	.391	0-0		383-475	.806	0	0	346	908	243-1	0	0	0	1459	18.0	39
Boozer	80-0	2451	538-1104	.487	0-0		360-461	.781	0	0	679	90	212-0	0	0	0	1436	18.0	40
Sloan	80-0	2942	525-1214	.432	0-0		340-427	.796	0	0	726	170	293-7	0	0	0	1390	17.4	32
Mueller	80-0	2136	422-957	.441	0-0		171-260	.658	0	0	497	131	223-2	0	0	0	1015	12.7	31
Kojis	78-0	1655	329-773	.426	0-0		134-222	.604	0	0	479	70	204-3	0	0	0	792	10.2	42
McLemore	79-0	1382	258-670	.385	0-0		210-272	.772	0	0	374	62	189-2	0	0	0	726	9.2	23
Erickson	76-0	1454	235-641	.367	0-0		117-159	.736	0	0	338	119	199-2	0	0	0	587	7.7	28
Washington	77-0	1475	252-604	.417	0-0		88-159	.553	0	0	468	56	181-1	0	0	0	592	7.7	24
Clemens	60-0	986	186-444	.419	0-0		68-90	.756	0	0	201	39	143-1	0	0	0	440	7.3	21
Chappell	19-0	179	40-89	.449	0-0		14-21	.667	0	0	38	12	31-0	0	0	0	94	4.9	12
Ward	76-0	1042	117-307	.381	0-0		87-138	.630	0	0	179	130	169-2	0	0	0	321	4.2	16
Wilson (TOT)	55-0	573	85-234	.363	0-0		58-86	.674	0	0	206	15	92-0	0	0	0	228	4.1	13
Wilson (CHI)	43-0	448	77-193	.399	0-0		45-70	.643	0	0	163	15	73-0	0	0	0	199	4.6	13
Schellhase	31-0	212	40-111	.360	0-0		14-22	.636	0	0	29	23	27-0	0	0	0	94	3.0	8
Bowman	9-0	65	8-21	.381	0-0		6-8	.750	0	0	28	2	18-0	0	0	0	22	2.4	7
BULLS Opponents	81 81	19490 19490	3565-8505 3559-7929	.419 .449	0-0 0-0		2037-2784 2352-3220	.732 .730	0	0	4545 4823	1827 1651	2205-21 2158-36	0	0	0	9167 9470	113.2 116.9	141 154
			ILLS FINAL																
PLAYER	G-GS		FG-FGA	PCT	3FG-FGA	PCT	FT-FTA	PCT	OFF	DEF	TOT	AST	PF-DQ	STL	TO	BLK	PTS	AVG	HI
Boozer	77-0	2988	622-1265	.492	0-0		411-535	.768	0	0	756	121	229-1	0	0	0	1655	21.5	42
Robinson (TOT)	75-0	2046	444-1010	.440	0-0		288-351	.821	0	0	272	219	184-1	0	0	0	1176	15.7	35
Robinson (CHI) Sloan	73-0 77-0	2030 2454	441-1000 369-959	.441 .385	0-0 0-0		285-344 289-386	.828 .749	0	0	268 591	214 229	180-1 291-11	0	0	0	1167 1027	16.0 13.3	35 35
		2100		.398	0-0			.749	0	0	430	130		0	0	0		12.7	32
McLemore Washington	76-0 82-0	2525	374-940 418-915	.350	0-0		215-276 187-274	.682	0	0	430 825	113	219-4 233-1	0	0	0	963 1023	12.7	32 29
wasiiiigioii Erickson	78-0	2257	377-940	.401 .401	0-0		194-257	.002 .755	0	0	423	267	276-15	0	0	0	948	12.2	34
Rodgers	4-0	129	16-54	.401	0-0		9-11	.818	0	0	14	28	11-0	0	0	0	41	10.3	16
Clemens	78-0	1631	301-670	.449	0-0		123-170	.724	n	0	375	98	223-4	0	0	0	725	9.3	29
Haskins	76-0	1477	273-650	.420	0-0		133-202	.658	n	0	227	165	175-1	n	Ö	0	679	8.9	28
Barnes (TOT)	79-0	1425	221-499	.443	0-0		133-191	.696	0	0	415	55	262-7	Ö	0	Ö	575	7.3	27
Barnes (CHI)	37-0	712	120-264	.455	0-0		74-103	.718	0	Ö	204	28	128-3	Ö	Ö	0	314	8.5	27
Mueller	35-0	815	91-235	.387	0-0		46-82	.561	0	0	167	76	78-1	0	0	Ö	228	6.5	21
Harding	14-0	305	24-71	.338	0-0		17-33	.515	0	0	94	18	35-0	0	0	Ö	65	4.6	17
Wilburn	3-0	26	5-9	.556	0-0		1-4	.250	Ö	Ö	10	2	4-0	Ö	Ö	Ö	11	3.7	5
Schellhase	42-0	301	47-138	.341	0-0		20-38	.526	ñ	n	47	37	43-0	n	n	ñ	114	2.7	15
Spitzer	10-0	44	8-21	.381	0-0		2-3	.667	Ö	Ö	24	n	4-0	Ö	Ö	Ö	18	1.8	5
Burns	3-0	11	2-7	.286	0-0		0-0		Ō	Ō	2	1	1-0	Ō	0	Ō	4	1.3	2
BULLS	82	19805	3488-8138	.429	0-0		2006-2718	.738	0	0	4457	1527	2130-42	0	0	0	8982	109.5	132
OPPONENTS	82	19805	3547-7758	.457	0-0		2216-3116	.711	0	0	4644	1651	2075-32	0	88	0	9310	113.5	144
(22 - //0) (יחועי	ICN DI	ILLS FINAL	106	Q_10G() DEI	eiii ad cei	เดกม											
PLAYER	G-GS		FG-FGA	PCT	3FG-FGA		FT-FTA	PCT	OFF	DEF	TOT	AST	PF-DQ	STL	TO	BLK	PTS	AVG	НІ
	79-0	2872	661-1375	.481	0-0		394-489	.806	0	0	614	156	218-2	0	0	0	1716	21.7	33
Boozer		550	124-293	.423	0-0		95-114	.833	0	0	69	57	52-1	0	0	0	343	19.1	36
Boozer Robinson	18-0	000								0	359	306	230-0	n	0	Π	1356	17.2	30
	18-0 79-0	2874	537-1275	.421	0-0		282-361	.781	0		000	000					1000	17.2	
Robinson			537-1275 488-1170	.421 .417	0-0 0-0		282-361 333-447	.781 .745	0	0	619	276	313-6	Ö	0	Ö	1309	16.8	43
Robinson Haskins	79-0	2874					333-447 241-356		-										43 30
Robinson Haskins Sloan Washington	79-0 78-0	2874 2939	488-1170	.417	0-0		333-447	.745	Ō	0	619	276	313-6	Ō	0	Ō	1309	16.8	43 30 23
Robinson Haskins Sloan Washington Boerwinkle	79-0 78-0 80-0	2874 2939 2705	488-1170 440-1023	.417 .430	0-0 0-0		333-447 241-356	.745 .677	0	0	619 847	276 104	313-6 226-0	0	0	0	1309 1121	16.8 14.0	43 30
Robinson Haskins Sloan Washington Boerwinkle Clemens	79-0 78-0 80-0 80-0	2874 2939 2705 2365 1444 1478	488-1170 440-1023 318-831	.417 .430 .383	0-0 0-0 0-0		333-447 241-356 145-222	.745 .677 .653	0	0 0 0 0	619 847 889	276 104 178	313-6 226-0 317-11	0 0 0 0	0 0 0 0	0 0 0 0	1309 1121 781	16.8 14.0 9.8	43 30 23 19 19
Robinson Haskins Sloan Washington Boerwinkle Clemens Weiss (TOT)	79-0 78-0 80-0 80-0 75-0	2874 2939 2705 2365 1444	488-1170 440-1023 318-831 235-628	.417 .430 .383 .374	0-0 0-0 0-0 0-0		333-447 241-356 145-222 82-125	.745 .677 .653 .656	0 0 0	0 0 0 0	619 847 889 318	276 104 178 125	313-6 226-0 317-11 163-1	0 0 0	0 0 0 0	0	1309 1121 781 552	16.8 14.0 9.8 7.4	43 30 23 19
Robinson Haskins Sloan Washington Boerwinkle Clemens Weiss (TOT) Weiss (CHI)	79-0 78-0 80-0 80-0 75-0 77-0	2874 2939 2705 2365 1444 1478	488-1170 440-1023 318-831 235-628 189-499	.417 .430 .383 .374 .379	0-0 0-0 0-0 0-0 0-0		333-447 241-356 145-222 82-125 128-160	.745 .677 .653 .656 .800	0 0 0 0	0 0 0 0	619 847 889 318 162	276 104 178 125 199	313-6 226-0 317-11 163-1 174-1	0 0 0 0	0 0 0 0	0 0 0 0	1309 1121 781 552 506	16.8 14.0 9.8 7.4 6.6	43 30 23 19 19
Robinson Haskins Sloan Washington Boerwinkle Clemens Weiss (TOT) Weiss (CHI) Love (TOT)	79-0 78-0 80-0 80-0 75-0 77-0 62-0	2874 2939 2705 2365 1444 1478 1236	488-1170 440-1023 318-831 235-628 189-499 153-385	.417 .430 .383 .374 .379 .397	0-0 0-0 0-0 0-0 0-0 0-0		333-447 241-356 145-222 82-125 128-160 101-126	.745 .677 .653 .656 .800 .802	0 0 0 0 0 0	0 0 0 0 0	619 847 889 318 162 135	276 104 178 125 199 172	313-6 226-0 317-11 163-1 174-1 150-0	0 0 0 0 0	0 0 0 0 0	0 0 0 0 0	1309 1121 781 552 506 407	16.8 14.0 9.8 7.4 6.6 6.6	43 30 23 19 19
Robinson Haskins Sloan Washington Boerwinkle Clemens Weiss (TOT) Weiss (CHI) Love (TOT)	79-0 78-0 80-0 80-0 75-0 77-0 62-0 49-0	2874 2939 2705 2365 1444 1478 1236 542	488-1170 440-1023 318-831 235-628 189-499 153-385 108-272	.417 .430 .383 .374 .379 .397	0-0 0-0 0-0 0-0 0-0 0-0		333-447 241-356 145-222 82-125 128-160 101-126 71-96	.745 .677 .653 .656 .800 .802 .740	0 0 0 0 0 0	0 0 0 0 0 0	619 847 889 318 162 135 150	276 104 178 125 199 172 17	313-6 226-0 317-11 163-1 174-1 150-0 59-0	0 0 0 0 0 0 0	0 0 0 0 0	0 0 0 0 0 0	1309 1121 781 552 506 407 287	16.8 14.0 9.8 7.4 6.6 6.6 5.9	43 30 23 19 19 19 20
Robinson Haskins Sloan Washington Boerwinkle Clemens Weiss (TOT) Weiss (CHI) Love (TOT) Newmark	79-0 78-0 80-0 80-0 75-0 77-0 62-0 49-0 35-0	2874 2939 2705 2365 1444 1478 1236 542 315	488-1170 440-1023 318-831 235-628 189-499 153-385 108-272 69-166	.417 .430 .383 .374 .379 .397 .397	0-0 0-0 0-0 0-0 0-0 0-0 0-0		333-447 241-356 145-222 82-125 128-160 101-126 71-96 42-58	.745 .677 .653 .656 .800 .802 .740	0 0 0 0 0 0	0 0 0 0 0 0	619 847 889 318 162 135 150 86	276 104 178 125 199 172 17 14	313-6 226-0 317-11 163-1 174-1 150-0 59-0 37-0	0 0 0 0 0 0 0 0	0 0 0 0 0 0	0 0 0 0 0 0 0	1309 1121 781 552 506 407 287 180	16.8 14.0 9.8 7.4 6.6 6.6 5.9	43 30 23 19 19 19 20
Robinson Haskins Sloan Washington Boerwinkle Clemens Weiss (TOT) Weiss (CHI) Love (TOT) Love (CHI) Newmark Barnes	79-0 78-0 80-0 80-0 75-0 77-0 62-0 49-0 35-0 81-0	2874 2939 2705 2365 1444 1478 1236 542 315	488-1170 440-1023 318-831 235-628 189-499 153-385 108-272 69-166 185-475	.417 .430 .383 .374 .379 .397 .397 .416 .389	0-0 0-0 0-0 0-0 0-0 0-0 0-0 0-0		333-447 241-356 145-222 82-125 128-160 101-126 71-96 42-58 86-139	.745 .677 .653 .656 .800 .802 .740 .724 .619	0 0 0 0 0 0 0 0	0 0 0 0 0 0 0	619 847 889 318 162 135 150 86	276 104 178 125 199 172 17 14 58	313-6 226-0 317-11 163-1 174-1 150-0 59-0 37-0 205-7	0 0 0 0 0 0 0 0 0	0 0 0 0 0 0	0 0 0 0 0 0 0 0	1309 1121 781 552 506 407 287 180 456	16.8 14.0 9.8 7.4 6.6 6.6 5.9 5.1	43 30 23 19 19 19 20 18
Robinson Haskins Sloan	79-0 78-0 80-0 80-0 75-0 77-0 62-0 49-0 35-0 10-0	2874 2939 2705 2365 1444 1478 1236 542 315 1159	488-1170 440-1023 318-831 235-628 189-499 153-385 108-272 69-166 185-475 23-59	.417 .430 .383 .374 .379 .397 .397 .416 .389 .390	0-0 0-0 0-0 0-0 0-0 0-0 0-0 0-0		333-447 241-356 145-222 82-125 128-160 101-126 71-96 42-58 86-139 10-19	.745 .677 .653 .656 .800 .802 .740 .724 .619 .526	0 0 0 0 0 0 0 0 0 0	0 0 0 0 0 0 0	619 847 889 318 162 135 150 86 347 30	276 104 178 125 199 172 17 14 58	313-6 226-0 317-11 163-1 174-1 150-0 59-0 37-0 205-7 15-0	0 0 0 0 0 0 0 0 0 0 0 0 0 0 0 0 0 0 0 0	0 0 0 0 0 0 0 0		1309 1121 781 552 506 407 287 180 456 56	16.8 14.0 9.8 7.4 6.6 6.6 5.9 5.1 5.6	43 30 23 19 19 19 20 18 22
Robinson Haskins Sloan Washington Boerwinkle Clemens Weiss (TOT) Love (THI) Love (THI) Newmark Barnes Mueller	79-0 78-0 80-0 80-0 75-0 77-0 62-0 49-0 35-0 81-0 10-0 52-0	2874 2939 2705 2365 1444 1478 1236 542 315 1159 111 872	488-1170 440-1023 318-831 235-628 189-499 153-385 108-272 69-166 185-475 23-59 75-224	.417 .430 .383 .374 .379 .397 .416 .389 .390 .335	0-0 0-0 0-0 0-0 0-0 0-0 0-0 0-0 0-0		333-447 241-356 145-222 82-125 128-160 101-126 71-96 42-58 86-139 10-19 46-90	.745 .677 .653 .656 .800 .802 .740 .724 .619 .526		0 0 0 0 0 0 0	619 847 889 318 162 135 150 86 347 30 193	276 104 178 125 199 172 17 14 58 1	313-6 226-0 317-11 163-1 174-1 150-0 59-0 37-0 205-7 15-0 98-1	0 0 0 0 0 0 0 0 0 0 0 0 0 0 0 0 0 0 0 0	0 0 0 0 0 0 0 0 0	0 0 0 0 0 0 0 0 0 0	1309 1121 781 552 506 407 287 180 456 56	16.8 14.0 9.8 7.4 6.6 5.9 5.1 5.6 3.8	43 30 23 19 19 20 18 22 14
Robinson Haskins Sloan Washington Boerwinkle Clemens Weiss (TOT) Weiss (CHI) Love (TOT) Love (TOT) Newmark Barnes Mueller Petersen	79-0 78-0 80-0 80-0 75-0 77-0 62-0 49-0 35-0 81-0 10-0 52-0 38-0	2874 2939 2705 2365 1444 1478 1236 542 315 1159 111 872 299	488-1170 440-1023 318-831 235-628 189-499 153-385 108-272 69-166 185-475 23-59 75-224 44-109	.417 .430 .383 .374 .379 .397 .397 .416 .389 .390 .335 .404	0-0 0-0 0-0 0-0 0-0 0-0 0-0 0-0 0-0 0-0		333-447 241-356 145-222 82-125 128-160 101-126 71-96 42-58 86-139 10-19 46-90 19-27	.745 .677 .653 .656 .800 .802 .740 .724 .619 .526 .511 .704		0 0 0 0 0 0 0	619 847 889 318 162 135 150 86 347 30 193 41	276 104 178 125 199 172 17 14 58 1 124 25	313-6 226-0 317-11 163-1 174-1 150-0 59-0 37-0 205-7 15-0 98-1 39-0	0 0 0 0 0 0 0 0 0 0 0 0 0 0 0 0 0 0 0 0	0 0 0 0 0 0 0 0 0 0		1309 1121 781 552 506 407 287 180 456 56 196 107	16.8 14.0 9.8 7.4 6.6 5.9 5.1 5.6 3.8 2.8	43 30 23 19 19 20 18 22 14 10

2335 348- 1407 270-1 557 97-16 517 96-2 777 19-3 616 87-24 231 33-9 13 3-11 18800 3890 18 BULLS F	82-0 3123 82-0 3214 83-0 1823 83-0 1823 83-0 254 88-0 55 88-0 55 88-0 77 867-0 77 83-0 61 831-0 23 831-0 13 842 19884	ve 82- sskins 82- pan 53- pain 53- pain 53- pais 82- perwinkle 81- paskey 72- paskey 72- paskey 33- paining (TOT) 67- panning (CHI) 38-
3214 668- 1822 310-7 2544 365- 3335 348- 1407 270-1 557 97-16 557 97-2 777 19-3 616 87-2 231 33-9 13 3-11 2880 3890 2 BULLS F MIN F6-F	82-0 321-53-0 182: 82-0 254-81-0 254-81-0 233: 72-0 140: 338-0 55: 388-0 51: 64-0 77: 438-0 611: 31-0 23: 31-0	skins 82- pan 53- pan 53- pan 53- pan 53- pan 68- pan
1822 310-75544 365-5335 348-1407 270-1557 97-15 177 96-2 777 119-3 616 87-2 131 3-11 8880 360:3880 3890	53-0 1822 82-0 2544 81-0 2338 72-0 140 33-0 55 338-0 51 64-0 777 67-0 77 331-0 23 33-0 11 19884 19884	pan 53- pan 53- pan 53- pan 64- pan 64- pan 64- pan 64- pan 67- pan 67
2544 365- 2335 348- 1407 270- 557 97-18- 557 95-2- 777 94-2- 777 19-3- 616 87-21- 231 33-9- 13 3-11- 18880 3890 28 BULLS F	82-0 2548 81-0 2338 72-0 140 333-0 55 388-0 51 64-0 779 867-0 77 388-0 611 31-0 23 33-0 13 82 19880	eiss 82- erwinkle 81-4 essley 72- cker 33- lilmon 36- nanning (TOT) 5- enning (GHI) 38- tersen 31-4 um 3-0 utls 82
2335 348- 1407 270-1 557 97-16 517 96-2 777 19-3 616 87-24 231 33-9 13 3-11 18800 3890 18 BULLS F	81-0 2338 72-0 140 333-0 55 388-0 51 64-0 77 67-0 77 388-0 611 31-0 23 33-0 13 82 19880	erwinkle 81-4 esley 72-4 cker 33- dlimon 38- uffman 64- anning (TOT) 63- anning (CHI) 38- tersen 31-4 uum 3-0 ULLS 82
1407 2704 557 9748 557 9748 577 96-2 775 94-2 777 119-3 616 87-21 231 33-9 13 3-11 3 3-880 3890 1 BULLS F MIN FG-F	72-0 1400 333-0 55 388-0 51 64-0 77, 388-0 61 31-0 23 33-0 1; 82 19880	esley 72- cker 33- dimon 38- uffman 64- enning (TOT) 67- enning (CHI) 38- dersen 31- uum 3-0 ULLS 82
557 97-18 517 96-2 775 94-2 777 119-3 616 87-21 231 33-9 13 3-11 8880 3600 8880 3890 **BULLS F** MIN FG-F**	33-0 55 38-0 51 64-0 77 67-0 77 38-0 61 31-0 23 3-0 1; 82 19880	cker 33- dilimon 38- diffman 64- anning (TOT) 67- anning (CHI) 38- detersen 31- dum 3-0 ULLS 82
517 96-2 775 94-2 777 119-3 616 87-24 231 33-9 13 3-11 880 3600 880 3890 DBULLS F MIN FG-F	38-0 51 64-0 779 67-0 77 38-0 610 31-0 23 3-0 19880 82 19880	limon 38- uffman 64- anning (TOT) 67- anning (CHI) 38- stersen 31- um 3-0 ULLS 82
775 94-2 777 119-3 616 87-21 231 33-9 13 3-11 8880 3600 8880 3890 DBULLS F MIN FG-F	64-0 77! 67-0 77. 38-0 61! 31-0 23 3-0 1: 82 19880	ouffman 64- anning (TOT) 67- anning (CHI) 38- stersen 31- oum 3-0
777 119-3 616 87-21 231 33-9 13 3-11 8880 3600 8880 3890 DBULLS F MIN FG-F	67-0 77. 38-0 610 31-0 23 3-0 13 82 19880 82 19880	anning (TOT) 67- anning (CHI) 38- stersen 31- aum 3-0 VILLS 82
616 87-21 231 33-9 13 3-11 1880 3600 3890 DBULLS F MIN FG-F	38-0 611 31-0 23 3-0 1; 82 19880 82 19880	anning (CHI) 38- stersen 31-0 num 3-0 VILLS 82
231 33-9 13 3-11 1880 360, 880 389, DBULLS F MIN FG-F	31-0 23 3-0 1; 82 1988 0 82 1988 0	tersen 31-0 num 3-0 VLLS 82
13 3-11 1880 3600 1880 3890 DBULLS F MIN FG-F	3-0 13 82 19880 82 19880	um 3-0 VLLS 82
880 3601 880 3890 D BULLS F MIN FG-F	82 19880 82 19880	ULLS 82
9880 3890 1 Bulls F Min FG-F	82 1988	
BULLS F		PPONENTS 82
MIN FG-F	CAGO B	
MIN FG-F		51-31) CHICI
		,
3482 765-1	81-81 3482	ve 81-8
	81-81 292	alker 81-8
	80-80 3140	
	82-82 2370	erwinkle 82-
1628 280-		x 82-
	82-47 223	
2213 206-		
	78-35 2208	
645 100-2		
543 123-2		
478 92-2		
60 15-35		iffner 10-0
23 1-8		limon 2-0
14 1-8		olt 6-0
		ULLS 82 PPONENTS 82
		57-25) CHIC
MIN FG-F 3108 819-1		
	78-78 2588	
	82-81 303	
2415 334-		
2140 306-		
MEU JEU		
2450 358-		
1872 222-		
1872 222- 2022 219-5		
1872 222- 2022 219-5 133 20-5		
1872 222- 2022 219-5 133 20-5 730 171-4	67-0 730	
1872 222- 2022 219-5 133 20-5 730 171-4 1014 162-5	67-0 730 73-1 1014	
1872 222- 2022 219-5 133 20-5 730 171-4 1014 162-5 60 8-28	67-0 730 73-1 1014 7-0 60	
1872 222- 2022 219-8 133 20-5 730 171-4 1014 162-8 60 8-28 134 26-71	67-0 730 73-1 1014 7-0 60 19-0 134	Justoph 10
1872 222- 2022 219-5 133 20-5 730 171-4 1014 162-5 60 8-28	67-0 730 73-1 1014 7-0 60 19-0 134 43-5 40	olntosh 43- nkins 18-0
1872 222- 2022 219-5	ID 1 199	ng 73- ulk 7-0 illins 19-0

2039-2700 .755 0 0 4371 2087 1964-24

0 0 3928 1853 2041-32

1914-2617 .731

BULLS

82 19780

OPPONENTS 82 19780

0 1311 0 0 1667 0 9117 111.2 148

8440 102.9 130

YEAR-BY-YEAR STATISTICS / 1972-1975

(51-31) CI	HICA	GO BU	LLS FINAL	1972	-1973 l	REGU	ILAR SEAS	SON											
PLAYER	G-GS		FG-FGA	PCT	3FG-FGA	PCT	FT-FTA	PCT	OFF		TOT	AST	PF-DQ	STL	TO	BLK	PTS	AVG	HI
Love	82-75		774-1794	.431	0-0		347-421	.824	0	0	532	119	240-1	0	0	0	1895	23.1	49
Walker	79-79		597-1248	.478	0-0		376-452	.832	0	0	395	179	166-1	0	0	0	1570	19.9	36
Van Lier	80-79		474-1064	.445	0-0		166-211	.787	0	0	438	567	269-5	0	0	0	1114	13.9	29
Sloan	69-66	3 2412	301-733	.411	0-0		94-133	.707	0	0	475	151	235-5	0	0	0	696	10.1	31
Heard (TOT)	81-9	1552	350-824	.425	0-0		116-178	.652	0	0	453	60	171-1	0	0	0	816	10.1	31
Heard (CHI)	78-9	1535	346-815	.425	0-0		115-177	.650	0	0	447	58	167-1	0	0	0	807	10.3	31
Weiss	82-19	2086	279-655	.426	0-0		159-189	.841	0	0	148	295	151-1	0	0	0	717	8.7	24
Ray	73-50	2009	254-516	.492	0-0		117-189	.619	0	0	797	271	232-5	0	0	0	625	8.6	22
McIntosh	3-0	33	8-13	.615	0-0		0-2	.000	0	0	9	1	4-0	0	0	0	16	5.3	8
Porter	43-0	407	98-217	.452	0-0		22-29	.759	Ō	Ō	118	16	52-1	Ō	Ō	Ō	218	5.1	18
Awtrey (TOT)	82-34		146-305	.479	0-0		86-153	.562	Ō	Ō	447	224	234-6	Ō	Ō	Ō	378	4.6	13
Awtrey (CHI)	79-32		143-298	.480	0-0		85-149	.570	Ō	Ō	433	222	226-6	Ō	0	Ō	371	4.7	13
King	65-1	785	116-263	.441	0-0		44-52	.846	Ö	Ö	76	81	76-0	Ö	Ö	Ö	276	4.2	20
Boerwinkle	8-0	176	9-24	.375	0-0		12-20	.600	0	0	54	40	22-0	Ö	0	0	30	3.8	7
Garrett	35-0	211	52-118	.441	0-0		21-31	.677	0	0	61	8	29-0	0	0	0	125	3.6	11
Russell	23-0	131	29-77	.377	0-0		16-18	.889	0	0	17	15	12-0	0	0	0	74	3.2	11
BULLS Opponents	82 82	19805 19805	3480-7835 3343-7098	.444 .471	0-0 0-0		1574-2073 1562-2080	.759 .751	0	0	4000 3915	2023 1910	1881-26 2002-38		1357 1675	0	8534 8248	104.1 100.6	130 127
• • • • •			ULLS FINA																
PLAYER	G-GS		FG-FGA	PCT	3FG-FGA	PCT	FT-FTA	PCT		DEF	<i>TOT</i>	AST	PF-DQ	STL	TO	BLK	PTS	AVG	HI
Love	82-76		731-1752	.417	0-0		323-395	.818	183	309	492	130	221-1	84	0	28	1785	21.8	43
Walker	82-82		572-1178	.486	0-0		439-502	.875	131	275	406	200	201-1	68	0	4	1583	19.3	39
/an Lier	80-78		427-1051	.406	0-0		288-370	.778	114	263	377	548	282-4	162	0	7	1142	14.3	30
Sloan	77-77	2860	412-921	.447	0-0		194-273	.711	150	406	556	149	273-3	183	0	10	1018	13.2	25
Porter	73-4	1229	296-658	.450	0-0		92-115	.800	86	199	285	32	116-0	23	0	39	684	9.4	25
Ray	80-72		313-612	.511	0-0		121-199	.608	285	692	977	246	281-5	58	0	173	747	9.3	24
Weiss	79-11	1708	263-564	.466	0-0		142-170	.835	32	71	103	303	156-0	104	0	12	668	8.5	24
Garrett	41-0	373	68-184	.370	0-0		21-32	.656	31	39	70	11	43-0	5	0	9	157	3.8	16
Boerwinkle	46-9	602	58-119	.487	0-0		42-60	.700	53	160	213	94	80-0	16	0	18	158	3.4	16
Hummer	18-0	186	23-46	.500	0-0		14-28	.500	13	24	37	13	30-0	3	0	1	60	3.3	12
Adelman	55-0	618	64-170	.376	0-0		54-76	.711	16	53	69	56	63-0	36	0	1	182	3.3	12
Awtrey	68-1	756	65-123	.528	0-0		54-94	.574	49	125	174	86	128-3	22	0	14	184	2.7	10
BULLS	82	19780	3292-7378	.446	0-0		1784-2314	.771	1143		3759	1868	1874-17	764	1690	316	8368	102.0	130
OPPONENTS .	82	19780	3336-7246	.460	0-0		1425-1847	.772			3870	1830		614		406	8097	98.7	124
			JLLS FINAL																
PLAYER	G-GS		FG-FGA	PCT	3FG-FGA	PCT	FT-FTA	PCT	OFF		TOT	AST	PF-DQ	STL	TO	BLK	PTS	AVG	HI
Love	61-57		539-1256	.429	0-0		264-318	.830	99	286	385	102	209-3	63	0	12	1342	22.0	39
Walker	76-76		524-1076	.487	0-0		413-480	.860	114	318	432	169	181-0	49	0	6	1461	19.2	39
Van Lier	70-69		407-970	.420	0-0		236-298	.792	86	242	328	403	246-5	139	0	14	1050	15.0	42
Sloan	78-76		380-865	.439	0-0		193-258	.748	177	361	538	161	265-5	171	0	17	953	12.2	27
Adelman	12-8	340	43-104	.413	0-0		28-39	.718	6	20	26	35	31-0	16	0	1	114	9.5	16
Block (TOT)	54-14		159-346	.460	0-0		114-144	.792	69	163	232	51	121-0	42	0	32	432	8.0	29
Block (CHI)	50-13	882	150-317	.473	0-0		105-134	.784	63	151	214	44	110-0	38	0	31	405	8.1	29
Thurmond	80-77	2756	250-686	.364	0-0		132-224	.589	259	645	904	328	271-6	46	0	195	632	7.9	25
Garrett	70-3	1183	228-474	.481	0-0		77-97	.794	80	167	247	43	124-0	24	0	13	533	7.6	21
Guokas	82-12		255-500	.510	0-0		78-103	.757	24	115	139	178	154-1	45	Ō	17	588	7.2	20
Hewitt	18-9	467	56-129	.434	0-0		14-23	.609	30	86	116	24	46-1	9	Ö	10	126	7.0	17
Wilson	48-1	425	115-225	.511	0-0		46-58	.793	18	34	52	36	54-1	22	Ö	1	276	5.8	20
Boerwinkle	80-5	1175	132-271	.487	0-0		73-95	.768	105	275	380	272	163-0	25	Ö	45	337	4.2	17
Johnson	38-3	291	53-118	.449	0-0		37-58	.638	32	62	94	20	57-1	10	0	11	143	3.8	16
Benbow	39-1	252	35-94	.372	0-0		15-18	.833	14	24	38	25	41-0	11	0	6	85	2.2	8
BULLS	<i>82</i>	19880	3167-7085	.447	0-0		1711-2203	.777			<i>3893</i>	1840	1952-23	668		<i>379</i>	8045	98.1	128
BULLS OPPONENTS	82 82	19880 19880	3167-7085 3167-7070	.447	U-U O-O		1/11-2203 1457-1900		1008 2		3893 3655	1840 1686	2168-37	625 1		379 404	8045 7791	98.1 95.0	128
o unlii i d	0L	13000	3101-1010	.770	0-0		1-101-1000	.,,,,,	.000 2	.571	3033	.000	2100-31	JEJ I	000	707	7731	33.0	123

			ILLS FINAL																
PLAYER	G-GS	MIN	FG-FGA	PCT	3FG-FGA	PCT	FT-FTA	PCT	OFF		TOT	AST	PF-DQ	STL	TO	BLK	PTS	AVG	I
Love	76-64	2823	543-1391	.390	0-0		362-452	.801	191	319	510	145	233-3	63		10	1448	19.1	L
lohnson	81-72	2390	478-1033	.463	0-0		283-360	.786	279	479	758	130	292-8	93		66	1239	15.3	3
Van Lier	76-72	3026	361-987	.366	0-0		235-319	.737	138	272	410	500	298-9	150		26	957	12.6	2
Garrett	14-4	324	57-131	.435	0-0		38-44	.864	27	48	75	7	32-0	8		4	152	10.9	2
Marin (TOT)	79-21	1909	343-812	.422	0-0		161-188	.856	69	183	252	141	164-0	45		11	847	10.7	3
Marin (CHI)	67-13	1631	302-718	.421	0-0		134-155	.865	59	153	212	118	134-0	38		5	738	11.0	6
Sloan	22-20	617	84-210	.400	0-0		55-78	.705	40	76	116	22	77-1	27		5	223	10.1	
.askowski	71-40	1570	284-690	.412	0-0		87-120	.725	52	167	219	55	90-0	56		10	655	9.2	2
Boerwinkle	74-61	2045	265-530	.500	0-0		118-177	.667	263	529	792	283	263-9	47		52	648	8.8	
Wilson	58-10	856	197-489	.403	0-0		43-58	.741	32	62	94	52	96-1	25		2	437	7.5	-
	76-22	1586		.397	0-0		105-140	.750	65	111	176	158	186-1	62		11	543	7.1	
Benbow			219-551																
ondexter	75-31	1326	156-380	.411	0-0		122-182	.670	113	268	381	90	134-4	28		26	434	5.8	
Guokas	18-0	278	36-74	.486	0-0		9-11	.818	4	12	16	28	23-0	5		1	81	4.5	
Thurmond	13-0	260	20-45	.444	0-0		8-18	.444	14	57	71	26	15-0	4		12	48	3.7	
Patterson (TOT)	66-1	918	84-220	.382	0-0		34-54	.630	80	148	228	80	93-1	16		16	202	3.1	
Patterson (CHI)	52-1	782	69-182	.379	0-0		26-44	.591	73	127	200	71	82-1	13		11	164	3.2	
Fernsten (TOT)	37-0	268	33-86	.384	0-0		26-37	.703	25	45	70	19	21-0	7		14	92	2.5	
Fernsten (CHI)	33-0	259	33-84	.393	0-0		26-37	.703	25	44	69	19	20-0	7		14	92	2.8	
Block	2-0	7	2-4	.500	0-0		0-2	.000	0	2	2	Ö	2-0	1		Ö	4	2.0	
	82											1704	1977-37		1277	255		95.9	
BULLS Opponents	82 82	19780 19780	3106-7499 3246-6946	.414 .467	0-0 0-0		1651-2197 1609-2137	./51 .753	1375 2 930 2		4101 3739	1704 1669	2081-31	627 615		255 461	7863 8101	95.9 98.8	1
,,,,,,,,,,,,,,,,,,,,,,,,,,,,,,,,,,,,,,,	02	10700	0240 0040		• • •		1000 2101		0002	000	0,00	1000	2007 07	0.0	1100	101	0101	00.0	
(44-38) C	HICA	GO BL	JLLS FINAL	. 197	6-1977	REG	ULAR SEA	ISON											
PLAYER	G-GS	MIN	FG-FGA	PCT	3FG-FGA	PCT	FT-FTA	PCT	OFF	DEF	TOT	AST	PF-DQ	STL	TO	BLK	PTS	AVG	
Gilmore	82-82		570-1091	.522	0-0		387-586	.660	313	757	1070	199	266-4	44	0	203	1527	18.6	
lohnson	81-81	2847	538-1205	.446	0-0		324-407	.796	297	531	828	195	315-10	103	Ö	64	1400	17.3	
lolland	79-70	2453	509-1120	.454	0-0		158-192	.823	78	175	253	253	201-3	169	n	16	1176	14.9	
															-				
Лау	72-61	2369	431-955	.451	0-0		188-227	.828	141	296	437	145	185-2	78	0	17	1050	14.6	
.0Ve	14-13	496	68-201	.338	0-0		35-46	.761	38	35	73	23	47-1	8	0	2	171	12.2	
Van Lier	82-81	3097	300-729	.412	0-0		238-306	.778	108	262	370	636	268-3	129	0	16	838	10.2	
Mengelt	61-1	1178	209-458	.456	0-0		89-113	.788	29	81	110	114	102-2	37	0	4	507	8.3	
Marin	54-7	869	167-359	.465	0-0		31-39	.795	27	64	91	62	85-0	13	0	6	365	6.8	
McCracken	9-0	119	18-47	.383	0-0		11-18	.611	6	10	16	14	17-0	6	0	0	47	5.2	
Laskowski	47-5	562	75-212	.354	0-0		27-30	.900	16	47	63	44	22-0	32	0	2	177	3.8	
Boerwinkle	82-0	1070	134-273	.491	0-0		34-63	.540	101	211	312	189	147-0	19	Ō	19	302	3.7	
(ropp	53-7	480	73-152	.480	0-0		28-41	.683	21	26	47	39	77-1	18	0	1	174	3.3	
ondexter	78-2	996	107-257	.416	0-0		42-65	.646	77	159	236	41	82-0	34	0	11	256	3.3	
ernsten	5-0	61	3-15	.200	0-0		8-11	.727	9	7	16	6	9-0	1	0	3	14	2.8	
Hicks (TOT)	37-0	262	41-89	.461	0-0		11-13	.846	26	40	66	24	37-0	8	0	0	93	2.5	
Hicks (CHI)	35-0	255	41-87	.471	0-0		11-13	.846	25	40	65	23	36-0	7	0	0	93	2.7	
Starr	17-0	65	6-24	.250	0-0		2-2	1.000	6	4	10	6	11-0	- 1	0	0	14	0.8	
Smith	2-0	11	0-1	.000	0-0		0-0		0	0	0	0	1-0	0	0	0	0	0.0	
BULLS Opponents	82 82	19805 19805	3249-7186 3306-7095	.452 .466	0-0 0-0		1613-2159 1425-1907		1292 2 1055 2		3997 3614	1989 1917	1871-26 2166-51	699 723		364 460	8111 8037	98.9 98.0	1.
or r on Entro	02	10000	0000 7000	1100			1120 1001		10001		0011	1011	2,00 0,	720	1000	100	0007	00.0	
(40-42) C	HICA	GO BL	ILLS FINAL																
PLAYER	G-GS	MIN	FG-FGA	PCT	3FG-FGA	PCT	FT-FTA	PCT		DEF	TOT	AST	PF-DQ	STL	TO	BLK	PTS	AVG	
Silmore	82-82		704-1260	.559	0-0		471-669	.704	318	753	1071	263	261-4	42	366	181	1879	22.9	
ohnson	81-81	2870	561-1215	.462	0-0		362-446	.812	218	520	738	267	317-8	92	270	68	1484	18.3	
lolland	82-81	2884	569-1285	.443	0-0		223-279	.799	105	189	294	313	258-4	164	223	14	1361	16.6	
Лау	55-55		280-617	.454	0-0		175-216	.810	118	214	332	114	170-4	50	125	6	735	13.4	
nay Nengelt	81-8	1767	325-675	.481	0-0		184-238	.773	41	88	129	232	169-0	51	124	4	834	10.3	
									31	52			63-1						
lussell	36-5	789	133-304	.438	0-0		49-57	.860			83	61		19	35	4	315	8.8	
an Lier	78-75	2524	200-477	.419	0-0		172-229	.751	86	198	284	531	279-9	144	200	5	572	7.3	
andsberger.	62-15	926	127-251	.506	0-0		91-157	.580	110	191	301	41	78-0	21	69	6	345	5.6	
Veatherspoon	41-0	611	86-194	.443	0-0		37-42	.881	57	68	125	32	74-0	19	49	10	209	5.1	
ickey (TOT)	47-1	493	87-198	.439	0-0		30-36	.833	36	61	97	21	56-0	14	40	4	204	4.3	
lickey (CHI)	25-1	220	27-68	.397	0-0		14-19	.737	15	33	48	10	27-0	4	23	2	68	2.7	
	66-0	716	131-280	.468	0-0		22-27	.815	24	44	68	74	42-0	23	58	Ó	284	4.3	
irmstrong																			
	64-7	698	119-262	.454	0-0		37-56	.661	67	64	131	43	72-0	14	46	3	275	4.3	
Sheppard	22-0	227	23-50	.460	0-0		10-13	.769	14	45	59	44	36-0	3	26	4	56	2.5	
Roerwinkle																			
Boerwinkle Pondexter	44-0	534	37-85	.435	0-0		14-20	.700	36	94	130	87	66-0	19	30	15	88	2.0	
Roerwinkle		534 125	37-85 8-17	.435 .471	0-0 0-0		14-20 3-5	./UU .600	36	94 27	36	8/	66-U 19-0	19 0	3U 14	15 O	88 19	1.3	
oerwinkle ondexter	44-0																		

82 19755 3330-7041 .473 0-0 -- 1863-2471 .754 1248 2577 3825 2119 1930-30 665 1667 322 8523 103.9 131

BULLS

OPPONENTS 82 19755 3565-7273 .490 0-0 --

1466-1980 .740 1065 2367 3432 2076 2199-46 777 1479 451 8596 104.8 135

PLAYER Gilmore	G-GS	MIN	LLS FINAL FG-FGA	PCT	3FG-FGA		FT-FTA	PCT	OFF	DEF	TOT	AST	PF-DQ	STL	TO	BLK	PTS	AVG	Н
	82-82		753-1310	.575	0-0		434-587	.739	293	750	1043	274	280-2	50	310	156	1940	23.7	41
Theus	82-80		537-1119	.480	0-0		264-347	.761	92	136	228	429	270-2	93	303	18	1338	16.3	30
M. Johnson	82-74	2594	496-1105	.449	0-0		273-329	.830	193	434	627	380	286-9	88	312	59	1265	15.4	33
Holland	82-56		445-940	.473	0-0		141-176	.801	78	176	254	330	240-9	122	185	12	1031	12.6	32
Mengelt	75-20	1705	338-689	.491	0-0		150-182	.824	25	93	118	187	148-1	46	120	4	826	11.0	26
O. Johnson	71-34	1734	281-540	.520	0-0		88-110	.800	58	169	227	163	182-2	54	114	33	650	9.2	24
Landsberger	80-44	1959	278-585	.475	0-0		91-194	.469	292	450	742	68	125-0	27	149	22	647	8.1	21
Brown	77-4	1265	152-317	.479	0-0		84-98	.857	83	155	238	104	180-5	18	89	10	388	5.0	14
	37-8	403			0-0		30-40	.007	14	50	64	39	51-0	22	51	1	148	4.0	15
May			59-136	.434					25		86			32	64	1		2.7	14
Dudley	43-8	684	45-125	.360	0-0		28-42	.667		61		116	82-0				118		14
Sheppard	22-0	203	24-51	.471	0-0		12-19	.632	16	12	28	15	16-0	5	21	0	60	2.7	
Armstrong	26-0	259	28-70	.400	0-0		10-13	.769	7	13	20	31	22-0	10	21	0	66	2.5	8
Lloyd (TOT)	72-0	496	42-122	.344	0-0		27-47	.574	49	47	96	32	92-0	10	51	8	111	1.5	11
Lloyd (CHI)	67-0	465	42-120	.350	0-0		27-47	.574	48	45	93	32	86-0	9	43	8	111	1.7	11
Wakefield	2-0	8	0-1	.000	0-0		0-0		0	0	0	1	2-0	0	2	0	0	0.0	0
BULLS	82	19780	3478-7108	.489	0-0		1632-2184	.747	12242	2544	3768	2169	1970-30	576	1813	324	8588	104.7	148
OPPONENTS	82	19780	3682-7408	.497	0-0		1549-2029	.763	1095	2377	3472	2146	2093-38	844	1468	503	8913	108.7	143
(30-52) (Player	CHICA G-GS	GO BU	ILLS FINAL FG-FGA	L 197 PCT	9-1980 3FG-FGA		ULAR SE	ASON PCT	OFF.	DEF	TOT	AST	PF-DO	STL	TO	BLK	PTS	AVG	HI
						.267			143	186	329		262-4	31L 114	348	20	1660	20.2	33
Theus	82-82		566-1172	.483	28-105	.20/	500-597	.838				515							
Gilmore	48-48	1568	305-513	.595	0-0		245-344	.712	108	324	432	133	167-5	29	133	59	855	17.8	32
Greenwood	82-82	2791	498-1051	.474	1-7	.143	337-416	.810	223	550	773	182	313-8	60	210	129	1334	16.3	31
Sobers	82-82		470-1002	.469	21-68	.309	200-239	.837	75	167	242	426	294-4	136	282	17	1161	14.2	33
May	54-53	1298	264-587	.450	0-4	.000	144-172	.837	78	140	218	104	126-2	45	77	5	672	12.4	26
Jones (TOT)	74-0	1448	257-506	.508	0-0		146-201	.726	114	254	368	101	207-0	28	122		660	8.9	24
Jones (CHI)	53-0	1170	207-387	.535	0-0		119-165	.721	83	213	296	90	159-0	24	102	37	533	10.1	24
Smith	30-0	496	97-230	.422	8-35	.229	57-63	.905	22	32	54	42	54-0	25	33	7	259	8.6	22
Landsberger	54-16	1136	183-346	.529	0-0		87-166	.524	157	293	450	32	113-1	23	75	17	453	8.4	25
Johnson	79-1	1535	262-527	.497	1-11	.091	82-93	.882	50	113	163	161	165-0	59	96	24	607	7.7	21
Dietrick	79-40	1830	227-500	.454	1-9	.111	90-118	.763	101	262	363	216	230-2	89	112	51	545	6.9	19
Mengelt	36-0	387	90-166	.542	0-6	.000	39-49	.796	3	20	23	38	54-0	10	36	0	219	6.1	21
Mack (TOT)	50-0	681	98-199	.492	0-5	.000	38-51	.745	32	39	71	53	50-0	24	35	3	234	4.7	18
Mack (CHI)	23-0	526	77-149	.517	0-4	.000	29-33	.879	25	24	49	33	34-0	20	26	3	183	8.0	18
Beshore	68-0	869	88-250	.352	10-26	.385	58-87	.667	16	47	63	139	105-0	58	104	- 5	244	3.6	15
Awtrey	26-6	560	27-60	.450	0-0		32-50	.640	29	86	115	40	66-0	12	27	15	86	3.3	9
Brown	4-0	37	1-3	.333	0-0		0.00	.040	2	8	10	1	4-0	0	0	3	2	0.5	2
						055		770	_	-				-	_	-	_		
BULLS Opponents		19905 19905	3362-6943 3585-7222	.484 .496	70-275 54-199	.255 .271	2019-2592 1811-2358	.779 .768	1115 1159	2465 2345	3580 3504		2146-26 2203-38	704 846	1684 1543		8813 9035	107.5 110.2	145 136
<u>(45-37) (</u> Player	CHICA G-GS	GO BU Min	ILLS FINAL FG-FGA	. 198 PCT	0-1981 3FG-FGA	REGI PCT	ULAR SEA FT-FTA	ISON PCT	OFF	DEF	TOT	AST	PF-DQ	STL	TO	BLK	PTS	AVG	HI
	82-82		543-1097	.495	18-90	.200	445-550	.809	124	163	287	426	258-1	122	259	20	1549	18.9	
Theus						.200													32
Gilmore	82-82	2832	547-816	.670	0-0		375-532	.705	220	608	828	172	295-2	47	236	198	1469	17.9	31
	82-82	2710	481-989	.486	0-2	.000	217-290	.748	243	481	724	218	282-5	77	192	124	1179	14.4	28
Greenwood	77-70	2161	454-946	.480	0-0		180-245	.735	179	219	398	120	160-2	75	161	18	1088	14.1	32
Kenon	71-0	1803	355-769	.462	17-66	.258	231-247	.935	46	98	144	284	225-3	98	206	17	958	13.5	29
Kenon Sobers		2238	330-715	.462	1-10	.100	137-163	.840	86	196	282	272	170-0	102	175	23	798	10.0	28
Kenon Sobers Wilkerson	80-49												200-1						
Kenon Sobers	81-9	1574	245-507	.483	0-0		125-161	.776	127	274	401	99	ZUU-1	40	126	36	615	7.6	
Kenon Sobers Wilkerson					0-0 0-0		125-161 113-149	.776 .758	127 62	2/4 93	4U1 155	99 63	83-0	4U 35	126 71		615 443	7.6 7.0	
Kenon Sobers Wilkerson Jones May	81-9	1574	245-507	.483															20
Kenon Sobers Wilkerson Jones May Dietrick	81-9 63-2	1574 815	245-507 165-338	.483 .488	0-0		113-149	.758	62	93	155	63	83-0	35	71	7 53	443	7.0	20 16
Kenon Sobers Wilkerson Jones May Dietrick Wilkes	81-9 63-2 82-0	1574 815 1243 540	245-507 165-338 146-320 85-184	.483 .488 .456 .462	0-0 2-6	.333	113-149 77-111 29-42	.758 .694 .690	62 79 36	93 186 60	155 265 96	63 118	83-0 176-1 86-0	35 48 25	71 88 34	7 53 12	443 371 199	7.0 4.5 4.1	20 16 21
Kenon Sobers Wilkerson Jones May Dietrick Wilkes Lester	81-9 63-2 82-0 48-1 8-0	1574 815 1243 540 83	245-507 165-338 146-320 85-184 10-24	.483 .488 .456 .462 .417	0-0 2-6 0-1	.333 .000	113-149 77-111 29-42 10-11	.758 .694 .690 .909	62 79 36 3	93 186 60 3	155 265 96 6	63 118 30 7	83-0 176-1 86-0 5-0	35 48 25 2	71 88 34	7 53 12 0	443 371 199 30	7.0 4.5 4.1 3.8	29 20 16 21 9
Kenon Sobers Wilkerson Jones May Dietrick Wilkes Lester Worthen	81-9 63-2 82-0 48-1 8-0 64-33	1574 815 1243 540 83 945	245-507 165-338 146-320 85-184 10-24 95-192	.483 .488 .456 .462 .417 .495	0-0 2-6 0-1 0-0 0-4	.333	113-149 77-111 29-42 10-11 45-60	.758 .694 .690 .909 .750	62 79 36 3	93 186 60 3 93	155 265 96	63 118 30	83-0 176-1 86-0 5-0 115-0	35 48 25 2 57	71 88 34 9	7 53 12 0 6	443 371 199 30 235	7.0 4.5 4.1 3.8 3.7	20 16 21 9 18
Kenon Sobers Wilkerson Jones May Dietrick Wilkes Lester	81-9 63-2 82-0 48-1 8-0	1574 815 1243 540 83	245-507 165-338 146-320 85-184 10-24	.483 .488 .456 .462 .417	0-0 2-6 0-1 0-0	.333 .000 	113-149 77-111 29-42 10-11	.758 .694 .690 .909	62 79 36 3	93 186 60 3	155 265 96 6 115	63 118 30 7 115	83-0 176-1 86-0 5-0 115-0 3-0	35 48 25 2	71 88 34 9 91 0	7 53 12 0	443 371 199 30	7.0 4.5 4.1 3.8	20 16 21 9

PLAYER	G-GS	MIN	FG-FGA	PCT	3FG-FGA	PCT	FT-FTA	PCT	OFF	DEF	TOT	AST	PF-DQ	STL	TO	BLK	PTS	AVG	ı
Gilmore	82-82	2796	546-837	.652	1-1	1.000	424-552	.768	224	611	835	136	287-4	49	227	220	1517	18.5	3
Theus	82-82	2838	560-1194	.469	25-100	.250	363-449	.808	115	197	312	476	243-1	87	277	16	1508	18.4	3
Greenwood	82-82	2914	480-1014	.473	0-3	.000	240-291	.825	192	594	786	262	292-1	70	180	93	1200	14.6	3
Sobers	80-6	1938	363-801	.453	19-76	.250	195-254	.768	37	105	142	301	238-6	73	217	18	940	11.8	2
Lester	75-74	2252	329-657	.501	4-8	.500	208-256	.813	75	138	213	362	158-2	80	185	14	870	11.6	2
lones	78-18	2040	303-572	.530	1-1	1.000	172-238	.723	156	351	507	114	217-0	49	155	36	779	10.0	6
Woolridge	75-12	1188	202-394	.513	0-3	.000	144-206	.699	82	145	227	81	152-1	23	107	24	548	7.3	2
Kenon	60-30	1036	192-412	.466	0-0		50-88	.568	72	108	180	65	71-0	30	82	7	434	7.2	2
Wilkes	57-22	862	128-266	.481	0-1	.000	58-80	.725	62	97	159	64	112-0	30	62	18	314	5.5	2
Blume	49-2	546	102-222	.459	4-18	.222	18-28	.643	14	27	41	68	57-0	23	54	2	226	4.6	1
lackson (TOT)	49-0	478	79-172	.459	0-0		38-49	.776	35	28	63	27	48-0	14	24	3	196	4.0	1
lackson (CHI)	38-0	412	69-146	.473	0-0		32-39	.821	28	23	51	22	43-0	11	18	3	170	4.5	
Robinson	3-0	29	3-9	.333	0-0		4-4	1.000	3	0	3	0	1-0	0	1	0	10	3.3	
Dietrick	74-0	999	92-200	.460	0-1	.000	38-54	.704	63	125	188	87	131-1	49	44	30	222	3.0	1
Burkman	6-0	30	0-4	.000	0-1	.000	5-6	.833	2	4	6	5	6-0	6	3	2	5	0.8	
BULLS Opponents	82 82	19880 19880	3369-6728 3369-6728	.501 .501	54-213 54-213	.254 .254	1951-2545 1951-2545	.767 .767	1125 1125	2525 2525	3650 3650		2008-16 2008-16	580 580	1636 1636	483 483	8743 8743	106.6 106.6	14 14
(28-54) (CHICA	GO BL	ILLS FINA	L 198	2-1983	REG	ULAR SE	ASON	ı										
LAYER	G-GS	MIN	FG-FGA	PCT	3FG-FGA	PCT	FT-FTA	PCT	OFF	DEF	TOT	AST	PF-DQ	STL	TO	BLK	PTS	AVG	
heus	82-81	2856	749-1567	.478	21-91	.231	434-542	.801	91	209	300	484	281-6	143	321	17	1953	23.8	- 4
Voolridge	57-38	1627	361-622	.580	0-3	.000	217-340	.638	122	176	298	97	177-1	38	157	44	939	16.5	
Dailey	76-32	2081	470-1008	.466	5-25	.200	206-282	.730	87	173	260	280	248-7	72	205	10	1151	15.1	
lorzine	82-71	2496	457-920	.497	0-2	.000	232-322	.720	243	474	717	154	242-4	47	228	109	1146	14.0	
liggins	82-42	2196	313-698	.448	13-41	.317	209-264	.792	159	207	366	175	248-3	66	127	65	848	10.3	- 2
Greenwood	79-61	2355	312-686	.455	0-4	.000	165-233	.708	217	548	765	151	261-5	54	154	90	789	10.0	
Olberding	80-31	1817	251-522	.481	2-12	.167	194-248	.782	108	250	358	131	246-3	50	152	9	698	8.7	2
Lester	65-38	1437	202-446	.453	0-5	.000	124-171	.725	46	126	172	332	121-2	51	134	6	528	8.1	
lackson Oldham	78-3 16-0	1309 171	199-426 31-58	.467 .534	2-13 N-N	.154	92-126 12-22	.730 .545	87 18	92 29	179 47	105 5	132-0 30-1	64 5	83 13	11 13	492 74	6.3 4.6	
	49-2	673	31-30 86-193	.446	0-0		47-75	.627	56	139	195	40	90-0	18	13 66	14	219	4.5	
lones Prodlov	49-2 58-11	683	82-159	.440 .516	0-0 1-5	.200	36-45	.800	27	78	105	106	90-0 91-0	49	59	10	201	3.5	
Bradley Bratz	15-0	140	14-42	.333	1-8	.200	30-43 10-13	.769	3	16	19	23	20-0	49	14	IU N	39	2.6	
	9-0	39	8-20	.333	0-0	.120	5-7	.714	2	10 7	9	3	3-0	1	2	2	21	2.0	
Spriggs Yonon	5-0 5-0	25	0-2u 2-6	.333	0-0		0-7 0-0	./14	1	3	4	0	2-0	1	2	0	4	0.8	
(enon						.215		727							-		9102		14
RULLS Opponents	82 82	19905 19905	3537-7373 3816-7712	.480 .495	45-209 46-176	.215	1983-2690 1825-2438	.737 .749	1267 1197	2527 2456	3794 3653	2086 2230	2192-32 2266-39	666 845	1743 1462	400 633	9503	111.0 115.9	1:
										2400	5055	22.00	1100 00	010	1402	000	3500	110.0	•
(27-55) C	CHICA G-GS	GO BU	ILLS FINAL FG-FGA	L 198 PCT	3-1984 3FG-FGA	REG PCT	ULAR SE.	ASON PCT	OFF	DEF	TOT	AST	PF-DQ	STL	TO	BLK	PTS	AVG	
		2544	570-1086	.525	1-2	.500	303-424	.715	130	239	369	136	253-6	71	188	60	1444	19.3	
PLAYER	75-74	-077							61			254	218-4	109	220	11	1491	18.2	
PLAYER Voolridge	75-74 82-42	2449	583-1229	474	4-32	125	321-396			1//1							1901		
PLAYER Voolridge lailey	82-42	2449 2123	583-1229 399-890	.474 448	4-32 7-29	.125 241	321-396 213-287	.811 742		174 190	235 328						1018	12 A	
PLAYER Noolridge Dailey Niggins	82-42 82-40	2123	399-890	.448	7-29	.241	213-287	.742	138	190	328	187	278-8	106	139	11	1018 1004	12.4 12.2	
PLAYER Noolridge Dailey Niggins Corzine	82-42 82-40 82-82	2123 2674	399-890 385-824	.448 .467	7-29 3-9	.241 .333	213-287 231-275	.742 .840	138 169	190 406	328 575	187 202	278-8 227-3	106 58	139 175	11 120	1004	12.2	
PLAYER Woolridge Dailey Wiggins Corzine Greenwood	82-42 82-40 82-82 78-76	2123 2674 2718	399-890 385-824 369-753	.448 .467 .490	7-29 3-9 0-1	.241	213-287 231-275 213-289	.742 .840 .737	138 169 214	190 406 572	328 575 786	187 202 139	278-8 227-3 265-9	106 58 67	139 175 149	11 120 72	1004 951	12.2 12.2	
PLAYER Voolridge	82-42 82-40 82-82 78-76 81-21	2123 2674 2718 1487	399-890 385-824 369-753 302-540	.448 .467 .490 .559	7-29 3-9 0-1 0-0	.241 .333 .000	213-287 231-275 213-289 165-287	.742 .840 .737 .575	138 169 214 162	190 406 572 256	328 575 786 418	187 202 139 81	278-8 227-3 265-9 307-15	106 58 67 37	139 175 149 164	11 120 72 69	1004 951 769	12.2 12.2 9.5	
PLAYER Woolridge Dailey Wiggins Corzine Greenwood ohnson (TOT) ohnson (CHI)	82-42 82-40 82-82 78-76 81-21 31-8	2123 2674 2718 1487 594	399-890 385-824 369-753 302-540 113-198	.448 .467 .490 .559	7-29 3-9 0-1 0-0 0-0	.241 .333 .000 	213-287 231-275 213-289 165-287 64-110	.742 .840 .737 .575 .582	138 169 214 162 68	190 406 572 256 98	328 575 786 418 166	187 202 139 81 18	278-8 227-3 265-9 307-15 119-8	106 58 67 37 15	139 175 149 164 59	11 120 72 69 21	1004 951 769 290	12.2 12.2 9.5 9.4	
PLAYER Woolridge Dailey Wiggins Corzine Greenwood ohnson (TOT) ohnson (CHI)	82-42 82-40 82-82 78-76 81-21 31-8 31-6	2123 2674 2718 1487 594 601	399-890 385-824 369-753 302-540 113-198 92-237	.448 .467 .490 .559 .571 .388	7-29 3-9 0-1 0-0 0-0 3-15	.241 .333 .000 .200	213-287 231-275 213-289 165-287 64-110 84-108	.742 .840 .737 .575 .582 .778	138 169 214 162 68 21	190 406 572 256 98 25	328 575 786 418 166 46	187 202 139 81 18 142	278-8 227-3 265-9 307-15 119-8 78-2	106 58 67 37 15 21	139 175 149 164 59	11 120 72 69 21 3	1004 951 769 290 271	12.2 12.2 9.5 9.4 8.7	
PLAYER Woolridge Dailey Wiggins Corzine Greenwood ohnson (TOT) ohnson (CHI) Theus	82-42 82-40 82-82 78-76 81-21 31-8 31-6 80-73	2123 2674 2718 1487 594 601 2159	399-890 385-824 369-753 302-540 113-198 92-237 261-556	.448 .467 .490 .559 .571 .388 .469	7-29 3-9 0-1 0-0 0-0 3-15 0-2	.241 .333 .000 .200 .000	213-287 231-275 213-289 165-287 64-110 84-108 146-200	.742 .840 .737 .575 .582 .778 .730	138 169 214 162 68 21 63	190 406 572 256 98 25 134	328 575 786 418 166 46 197	187 202 139 81 18 142 662	278-8 227-3 265-9 307-15 119-8 78-2 223-4	106 58 67 37 15 21 119	139 175 149 164 59 59 268	11 120 72 69 21 3	1004 951 769 290 271 668	12.2 12.2 9.5 9.4 8.7 8.4	
PLAYER Woolridge Dailey Wiggins Corzine Greenwood ohnson (TOT) ohnson (CHI) Theus Whatley	82-42 82-40 82-82 78-76 81-21 31-8 31-6 80-73 78-6	2123 2674 2718 1487 594 601 2159 1577	399-890 385-824 369-753 302-540 113-198 92-237 261-556 193-432	.448 .467 .490 .559 .571 .388 .469	7-29 3-9 0-1 0-0 0-0 3-15 0-2 1-22	.241 .333 .000 .200 .000	213-287 231-275 213-289 165-287 64-110 84-108 146-200 113-156	.742 .840 .737 .575 .582 .778 .730 .724	138 169 214 162 68 21 63 87	190 406 572 256 98 25 134 119	328 575 786 418 166 46 197 206	187 202 139 81 18 142 662 116	278-8 227-3 265-9 307-15 119-8 78-2 223-4 161-0	106 58 67 37 15 21 119 49	139 175 149 164 59 59 268 76	11 120 72 69 21 3 17	1004 951 769 290 271 668 500	12.2 12.2 9.5 9.4 8.7 8.4 6.4	
PLAYER Woolridge Dailey Wiggins Corzine Greenwood ohnson (TOT) ohnson (CHI) Theus Whatley diggins ester	82-42 82-40 82-82 78-76 81-21 31-8 31-6 80-73 78-6 43-3	2123 2674 2718 1487 594 601 2159 1577 687	399-890 385-824 369-753 302-540 113-198 92-237 261-556 193-432 78-188	.448 .467 .490 .559 .571 .388 .469 .447 .415	7-29 3-9 0-1 0-0 0-0 3-15 0-2 1-22 1-5	.241 .333 .000 .200 .000	213-287 231-275 213-289 165-287 64-110 84-108 146-200 113-156 75-87	.742 .840 .737 .575 .582 .778 .730 .724 .862	138 169 214 162 68 21 63 87 20	190 406 572 256 98 25 134 119 26	328 575 786 418 166 46 197 206 46	187 202 139 81 18 142 662 116	278-8 227-3 265-9 307-15 119-8 78-2 223-4 161-0 59-1	106 58 67 37 15 21 119 49	139 175 149 164 59 59 268 76 72	11 120 72 69 21 3 17 29 6	1004 951 769 290 271 668 500 232	12.2 12.2 9.5 9.4 8.7 8.4 6.4 5.4	
PLAYER Woolridge Dailey Wiggins Sorzine Greenwood Johnson (TOT) Johnson (CHI) Theus Whatley Higgins Lester Green	82-42 82-40 82-82 78-76 81-21 31-8 31-6 80-73 78-6 43-3 49-0	2123 2674 2718 1487 594 601 2159 1577 687 667	399-890 385-824 369-753 302-540 113-198 92-237 261-556 193-432 78-188 100-228	.448 .467 .490 .559 .571 .388 .469 .447 .415	7-29 3-9 0-1 0-0 0-0 3-15 0-2 1-22 1-5 0-0	.241 .333 .000 .200 .000 .045 .200	213-287 231-275 213-289 165-287 64-110 84-108 146-200 113-156 75-87 55-77	.742 .840 .737 .575 .582 .778 .730 .724 .862 .714	138 169 214 162 68 21 63 87 20 58	190 406 572 256 98 25 134 119 26	328 575 786 418 166 46 197 206 46 174	187 202 139 81 18 142 662 116 168 25	278-8 227-3 265-9 307-15 119-8 78-2 223-4 161-0 59-1 128-1	106 58 67 37 15 21 119 49 30 18	139 175 149 164 59 59 268 76 72 60	11 120 72 69 21 3 17 29 6	1004 951 769 290 271 668 500 232 255	12.2 12.2 9.5 9.4 8.7 8.4 6.4 5.4	
PLAYER Woolridge Dailey Wiggins Corzine Greenwood Ohnson (TOT) Ohnson (CHI) Theus Whatley Higgins Gester Green Bryant	82-42 82-40 82-82 78-76 81-21 31-8 31-6 80-73 78-6 43-3 49-0 29-0	2123 2674 2718 1487 594 601 2159 1577 687 667 317	399-890 385-824 369-753 302-540 113-198 92-237 261-556 193-432 78-188 100-228 52-133	.448 .467 .490 .559 .571 .388 .469 .447 .415 .439 .391	7-29 3-9 0-1 0-0 0-0 3-15 0-2 1-22 1-5 0-0	.241 .333 .000 .200 .000 .045 .200	213-287 231-275 213-289 165-287 64-110 84-108 146-200 113-156 75-87 55-77 14-33	.742 .840 .737 .575 .582 .778 .730 .724 .862 .714 .424	138 169 214 162 68 21 63 87 20 58 37	190 406 572 256 98 25 134 119 26 116 43	328 575 786 418 166 46 197 206 46 174 80	187 202 139 81 18 142 662 116 168 25	278-8 227-3 265-9 307-15 119-8 78-2 223-4 161-0 59-1 128-1 48-0	106 58 67 37 15 21 119 49 30 18	139 175 149 164 59 59 268 76 72 60	11 120 72 69 21 3 17 29 6 17	1004 951 769 290 271 668 500 232 255 118	12.2 12.2 9.5 9.4 8.7 8.4 6.4 5.4 5.2 4.1	
PLAYER Voolridge tailey Viggins forzine freenwood ohnson (CHI) heus Vhatley liggins ester freen	82-42 82-40 82-82 78-76 81-21 31-8 31-6 80-73 78-6 43-3 49-0	2123 2674 2718 1487 594 601 2159 1577 687 667	399-890 385-824 369-753 302-540 113-198 92-237 261-556 193-432 78-188 100-228	.448 .467 .490 .559 .571 .388 .469 .447 .415	7-29 3-9 0-1 0-0 0-0 3-15 0-2 1-22 1-5 0-0	.241 .333 .000 .200 .000 .045 .200 	213-287 231-275 213-289 165-287 64-110 84-108 146-200 113-156 75-87 55-77	.742 .840 .737 .575 .582 .778 .730 .724 .862 .714	138 169 214 162 68 21 63 87 20 58	190 406 572 256 98 25 134 119 26	328 575 786 418 166 46 197 206 46 174	187 202 139 81 18 142 662 116 168 25	278-8 227-3 265-9 307-15 119-8 78-2 223-4 161-0 59-1 128-1	106 58 67 37 15 21 119 49 30 18	139 175 149 164 59 59 268 76 72 60	11 120 72 69 21 3 17 29 6	1004 951 769 290 271 668 500 232 255	12.2 12.2 9.5 9.4 8.7 8.4 6.4 5.4	

PLAYER	G-GS	MIN	FG-FGA	PCT	3FG-FGA	PCT	FT-FTA	PCT	OFF	DEF	TOT	AST	PF-DQ	STL	TO	BLK	PTS	AVG	HI
Jordan	82-82	3144	837-1625	.515	9-52	.173	630-746	.845	167	367	534	481	285-4	196	291	69	2313	28.2	49
Woolridge	77-76	2816	679-1225	.554	0-5	.000	409-521	.785	158	277	435	135	185-0	58	178	38	1767	22.9	37
Dailey	79-0	2101	525-1111	.473	7-30	.233	205-251	.817	57	151	208	191	192-0	71	154	5	1262	16.0	30
lohnson	74-54	1659	281-516	.545	0-3	.000	181-252	.718	146	291	437	64	265-7	37	151	62	743	10.0	31
Corzine	82-50		276-568	.486	0-1	.000	149-200	.745	130	292	422	140	189-2	32	124	64	701	8.5	23
Green	48-1	740	108-250	.432	0-4	.000	79-98	.806	72	174	246	29	102-0	11	68	11	295	6.1	16
Greenwood	61-28	1523	152-332	.458	0-1	.000	67-94	.713	108	280	388	78	190-1	34	63	21	371	6.1	20
Matthews	78-38	1523	191-386	.495	2-16	.125	59-85	.694	16	51	67	354	133-0	73	124	12	443	5.7	21
Whatley	70-44	1385	140-313	.447	1-9	.111	68-86	.791	34	67	101	381	141-1	66	144	10	349	5.0	12
Higgins Co. Jones	68-5 42-32	942 885	119-270	.441 .461	10-37 0-2	.270 .000	60-90 36-47	.667 .766	55 49	92 162	147 211	73 34	91-0	21 12	49 40	13 31	308 142	4.5 3.4	15 16
Ca. Jones Oldham	63-0	993	53-115 89-192	.464	0-2	.000	34-50	.680	45 79	157	236	31	125-3 166-3	11	40 58	127	212	3.4	12
Ch. Jones	3-0	29	2-4	.500	0-1	.000	4-6	.667	2	4	200 6	1	6-N	n	4	5	8	2.7	4
Engler	3-0	3	1-2	.500	0-0		0-0		1	1	2	Ö	1-0	0	1	Ö	2	0.7	2
BULLS	<i>82</i>	19805	3453-6909	.500	29-161	.180	1981-2526	.784	1074	2366	3440	1992	2071-21	622	1463	468	8916	108.7	140
OPPONENTS	82	19805	3521-7210	.488	91-292	.312	1852-2394	.774	1137	2260	3397		2040-25	668	1323	447	8985	109.6	141
(30-52) (PHICA	GN RI	II I S FINA	I 198	25-1981	s RFI	SIII AR SE	ASOI	v										
PLAYER	G-GS	MIN	FG-FGA	PCT	3FG-FGA	PCT	FT-FTA	PCT	OFF	DEF	TOT	AST	PF-DQ	STL	TO	BLK	PTS	AVG	НІ
Jordan	18-7	451	150-328	.457	3-18	.167	105-125	.840	23	41	64	53	46-0	37	45	21	408	22.7	33
Woolridge	70-59	2248	540-1090	.495	4-23	.174	364-462	.788	150	200	350	213	186-2	49	174	47	1448	20.7	44
Dailey	35-0	723	203-470	.432	0-8	.000	163-198	.823	20	48	68	67	86-0	22	67	5	569	16.3	38
Gervin Green	82-75 80-68	2065 2307	519-1100 407-875	.472 .465	4-19 0-8	.211 .000	283-322 262-335	.879 .782	78 208	137 450	215 658	144 139	210-4 292-5	49 70	161 220	23 37	1325 1076	16.2 13.5	45 31
Green Banks	82-33		407-875 356-688	.465 .517	0-8 0-19	.000	262-335 183-255	.782 .718	208 178	450 182	360	251	292-5 212-4	7U 81	139	3/ 10	895	10.9	38
Dariks Dakley	77-30	1772	281-541	.517 .519	0-19	.000	178-269	./10	255	409	664	133	250-9	68	175	30	740	9.6	35
Corzine	67-4	1709	255-519	.491	3-12	.250	127-171	.743	132	301	433	150	133-0	28	104	53	640	9.6	23
Macv	82-79	2426	286-592	.483	58-140	.414	73-90	.811	41	137	178	446	201-1	81	117	11	703	8.6	22
Oldham	52-47	1276	167-323	.517	0-1	.000	53-91	.582	112	194	306	37	206-6	28	86	134	387	7.4	17
Holton (TOT)	28-0	512	77-175	.440	1-12	.083	28-44	.636	11	22	33	55	47-1	25	27	0	183	6.5	21
Holton (CHI)	24-0	447	73-155	.471	1-10	.100	24-38	.632	10	20	30	48	40-1	23	23	0	171	7.1	21
Paxson	75-3	1570	153-328	.466	15-51	.294	74-92	.804	18	76	94	274	172-2	55	63	2	395	5.3	23
Brown	10-0	132	18-41	.439	0-2	.000	9-13	.692	5	11	16	14	16-0	5	4	1	45	4.5	15
Higgins (TOT)	30-0	332	39-106	.368	1-9	.111	19-27	.704	14	37	51	24	49-0	9	13	11	98	3.3	11
Higgins (CHI)	5-0	81	9-23	.391	0-1	.000	5-6	.833	3	4	7	5	11-0	4	2	3	23	4.6	7
Smrek	38-5	408	46-122	.377	0-2	.000	16-29	.552	46	64	110	19	95-0	6	29	23	108	2.8	15
McKinney	9-0	83	10-23	.435	0-0		2-2	1.000	1	4	5	13	9-0	3	2	0	22	2.4	4
Brewer	4-0	18	3-9	.333	0-0		1-1	1.000	0	0	0	0	1-0	0	2	0	7	1.8	7
BULLS Opponents	82 82	19855 19855	3476-7227 3601-7138	.481 .504	88-317 70-233	.278 .300	1922-2499 2002-2627	.769 .762	1280 1104	2278 2362	3558 3466	2006 2170	2166-34 2002-24	609 664	1436 1298	400 491	8962 9274	109.3 113.1	135 133
<u>(40-42) (</u> Player	HICA G-GS	GO BU	ILLS FINA FG-FGA	L 198 PCT	2 <mark>6-198</mark> 7 3FG-FGA	7 REG PCT	IULAR SE. FT-FTA	ASOI PCT	OFF	DEF	TOT	AST	PF-DQ	STL	TO	BLK	PTS	AVG	HI
Jordan	82-82	3281	1098-2279	.482	12-66	.182	833-972	.857	166	264	430	377	237-0	236	272	125	3041	37.1	61
Oakley	82-81	2980	468-1052	.445	11-30	.367	245-357	.686	299	775	1074	296	315-4	85	299	36	1192	14.5	28
Paxson	82-64	2689	386-793	.487	52-140	.371	106-131	.809	22	117	139	467	207-1	66	105	8	930	11.3	25
Banks	63-39	1822	249-462	.539	0-5	.000	112-146	.767	115	193	308	170	173-3	52	113	17	610	9.7	24
Threatt (TOT)	68-8	1446	239-534	.448	7-32	.219	95-119	.798	26	82	108	259	164-0	74	89	13	580	8.5	27
Threatt (CHI)	40-0	778	131-273	.480	0-16	.000	53-66	.803	8	43	51	177	88-0	42	42	9	315	7.9	21
Sellers	80-17	1751	276-606	.455	2-10	.200	126-173	.728	155	218	373	102	194-1	44	84	68	680	8.5	27
Corzine	82-39		294-619	.475	0-5	.000	95-129	.736	199	341	540	209	202-1	38	114	87	683	8.3	26
Cureton	43-36	1105	129-276	.467	0-1	.000	39-73	.534	113	114	227	70	102-2	15	45	26	297	6.9	18
Colter	27-18	473	49-142	.345	0-9	.000	33-39	.846	9	33	42	94	38-0	19	32	6	131	4.9	14
Drown	62-3 70.4	818 936	106-201 112-252	.527	0-0 1-9	.125	46-72 23-31	.639	71 34	143 81	214 115	24 102	129-2	20 30	59 31	7 4	258 248	4.2 3.5	17 14
	70-4	936 604	62-122	.444 .508	1-8 0-4	.000	23-31 40-50	.742 .800	34 30	71	101	35	97-1 77-1	3U 9	21	34	248 164	2.8	13
Turner	50.9		02-122 21-4N	.525	0-4 N-1	.000	4u-au 9-11	.000 .818	3U 10	14	24	30 7	26-0	3	4	12	104 51	2.0	13
Turner Poquette (TOT)	58-2 21.1	167		.ULU	U-I				8	9	17	21	25-0	14	10	2	66	2.4	13
Turner Poquette (TOT) Poquette (CHI)	21-1	167 155	L1 10		N-R		28-43												
Turner Poquette (TOT) Poquette (CHI) Myers	21-1 29-0	155	19-52	.365	0-6 N-1	.000 nnn	28-43 5-9	.651 556											
Turner Poquette (TOT) Poquette (CHI) Myers Waiters	21-1 29-0 44-26	155 534	L1 10	.365 .430	0-6 0-1 0-0	.000	5-9	.556	38	49	87 1	22	83-1	10	16	31 0	85	1.9 1.0	6
Turner Poquette (TOT) Poquette (CHI) Myers Waiters Young	21-1 29-0	155	19-52 40-93	.365	0-1					49	87			10	16	31		1.9	
Turner Poquette (TOT) Poquette (CHI) Myers Waiters Young Cofield	21-1 29-0 44-26 5-0	155 534 20	19-52 40-93 2-4	.365 .430 .500	0-1 0-0	.000	5-9 1-2	.556	38 0	49 1	87 1	22 0	83-1 3-0	10 1	16 1	31 0	85 5	1.9 1.0	6
Brown Turner Poquette (TOT) Poquette (CHI) Myers Waiters Young Cofield Daye BULLS	21-1 29-0 44-26 5-0 5-0	155 534 20 27	19-52 40-93 2-4 2-11	.365 .430 .500	0-1 0-0 0-1	.000	5-9 1-2 0-0	.556	38 0 1	49 1 4	87 1 5	22 0 4	83-1 3-0 1-0	10 1 2	16 1	31 0 0	85 5 4	1.9 1.0 0.8	6 3 4

PLAYER	G-GS	MIN	FG-FGA	PCT	3FG-FGA	PCT	FT-FTA	PCT	OFF	DEF	TOT	AST	PF-DQ	STL	TO	BLK	PTS	AVG	Н
Jordan	82-82	3311	1069-1998	.535	7-53	.132	723-860	.841	139	310	449	485	270-2	259	252	131	2868	35.0	59
Oakley	82-82	2816	375-776	.483	3-12	.250	261-359	.727	326	740	1066	248	272-2	68	241	28	1014	12.4	26
Corzine	80-32	2328	344-715	.481	1-9	.111	115-153	.752	170	357	527	154	149-1	36	109	95	804	10.1	2
Sellers	82-76	2212	326-714	.457	1-7	.143	124-157	.790	107	143	250	141	174-0	34	91	66	777	9.5	24
Vincent (TOT)	72-27	1501	210-461	.456	8-21	.381	145-167	.868	35	117	152	381	145-0	55	136	16	573	8.0	23
Vincent (CHI)	29-27	953	138-309	.447	3-8	.375	99-107	.925	18	85	103	244	82-0	34	84	12	378	13.0	2
Pippen	79-0	1650	261-564	.463	4-23	.174	99-172	.576	115	183	298	169	214-3	91	131	52	625	7.9	2
Paxson	81-30	1888	287-582	.493	33-95	.347	33-45	.733	16	88	104	303	154-2	49	64	1	640	7.9	2
Grant	81-6	1827	254-507	.501	0-2	.000	114-182	.626	155	292	447	89	221-3	51	86	53	622	7.7	20
Threatt	45-0	701	132-263	.502	2-20	.100	32-41	.780	12	43	55	107	71-0	27	44	3	298	6.6	2
Sparrow (TOT)	58-25	1044	117-293	.399	2-13	.154	24-33	.727	15	57	72	167	79-1	41	58	3	260	4.5	19
Sparrow (CHI)	55-25	992	112-274	.409	2-12	.167	24-33	.727	14	56	70	162	72-1	37	52	3	250	4.5	1
Brown	46-27	591	78-174	.448	0-1	.000	41-71	.577	66	93	159	28	85-0	11	38	4	197	4.3	1
Gilmore	24-23	372	41-80	.513	0-0		19-37	.514	15	48	63	9	54-0	5	28	12	101	4.2	1
Turner	17-0	98	8-30	.267	0-0		1-2	.500	8	2	10	9	5-0	8	10	0	17	1.0	
Waiters	22-0	114	9-29	.310	0-1	.000	0-2	.000	9	19	28	1	26-0	2	6	15	18	0.8	
White	2-0	2	0-0		0-0		0-0		0	0	0	0	0-0	0	0	0	0	0.0	
BULLS	82	19855	3434-7015	.490	56-243	.230	1685-2221	.759	1170	2459	3629	2149	1849-14	712	1263	475	8609	105.0	13.
OPPONENTS	82	19855	3276-6967	.470	108-368	.293	1670-2205	.757	1023	2268	3291	2079	1880-27	597	1244	415	8330	101.6	14
(A7.25) C	וייוניי	CN DI	ILLS FINA	I 109	0_1000) DEC	III AD CE	neni	,										
PLAYER	G-GS	MIN	FG-FGA	PCT	3FG-FGA	PCT	FT-FTA	PCT	OFF	DEF	TOT	AST	PF-DQ	STL	TO	BLK	PTS	AVG	Н
Jordan	81-81	3255	966-1795	.538	27-98	.276	674-793	.850	149	503	652	650	247-2	234	290	65	2633	32.5	5
Pippen	73-56	2413	413-867	.476	21-77	.273	201-301	.668	138	307	445	256	261-8	139	199	61	1048	14.4	3
Cartwright	78-76	2333	365-768	.475	0-0		236-308	.766	152	369	521	90	234-2	21	190	41	966	12.4	2
Grant	79-79	2809	405-781	.519	0-5	.000	140-199	.704	240	441	681	168	251-1	86	128	62	950	12.0	2
Vincent	70-56	1703	274-566	.484	2-17	.118	106-129	.822	34	156	190	335	124-0	53	142	10	656	9.4	23
Hodges (TOT)	59-6	1204	203-430	.472	75-180	.417	48-57	.842	23	66	89	146	90-0	43	57	4	529	9.0	23
Hodges (CHI)	49-6	1112	187-394	.475	71-168	.423	45-53	.849	21	63	84	138	82-0	41	52	4	490	10.0	23
Paxson	78-20	1738	246-513	.480	44-133	.331	31-36	.861	13	81	94	308	162-1	53	71	6	567	7.3	2
Sellers	80-25	1732	231-476	.485	3-6	.500	86-101	.851	85	142	227	99	176-2	35	72	69	551	6.9	3
Corzine	81-7	1483	203-440	.461	2-8	.250	71-96	.740	92	223	315	103	134-0	29	93	45	479	5.9	2
Davis	49-3	545	81-190	.426	4-15	.267	19-26	.731	47	67	114	31	58-1	11	22	5	185	3.8	1
Perdue	30-0	190	29-72	.403	0-0		8-14	.571	18	27	45	11	38-0	4	15	6	66	2.2	
Haley	51-1	289	37-78	.474	0-0		36-46	.783	21	50	71	10	56-0	11	26	0	110	2.2	1
Pressley (TOT)	13-0	124	9-31	.290	0-2	.000	5-9	.556	3	12	15	26	11-0	4	11	0	23	1.8	
Pressley (CHI)	3-0	17	1-6	.167	0-2	.000	0-0		0	1	1	4	2-0	0	0	0	2	0.7	
Jones	8-0	65	5-15	.333	0-1	.000	2-2	1.000	4	4	8	4	7-0	2	1	1	12	1.5	1
Nealy	13-0	94	5-7	.714	0-0		1-2	.500	4	19	23	6	23-0	3	1	1	11	0.8	
Wood	2-0	2	0-0		0-0		0-0		0	0	0	0	0-0	0	0	0	0	0.0	-
BULLS	82	19780	3448-6968	.495	174-530	.328	1656-2106	.786	1018	2453	3471	2213	1855-17	722	1327	376	8726	106.4	130
OPPONENTS	82	19780	3361-7098	.474	193-590	.327	1693-2190	.773	1078	2300	3378	2099	1781-13	686	1255	348	8608	105.0	12
(55-27) C	uica	CN DI	II I C EINIA	I 100	0_1000) DEC	elli AD CE	neni	ı										
(33-27) G PLAYER	G-GS	MIN	FG-FGA	L 130 PCT	3FG-FGA	PCT	FT-FTA	PCT	OFF	DEF	TOT	AST	PF-DQ	STL	TO	BLK	PTS	AVG	Н
Jordan	82-82	3197	1034-1964	.526	92-245	.376	593-699	.848	143	422	565	519	241-0	227	247	54	2753	33.6	6
Pippen	82-82	3148	562-1150	.489	28-112	.250	199-295	.675	150	397	547	444	298-6	211	278	101	1351	16.5	2
Grant	80-80	2753	446-853	.523	0-0		179-256	.699	236	393	629	227	230-1	92	110	84	1071	13.4	2
Cartwright	71-71	2160	292-598	.488	0-0		227-280	.811	137	328	465	145	243-6	38	123	34	811	11.4	2
Paxson	82-82	2365	365-708	.516	33-92	.359	56-68	.824	27	92	119	335	176-1	83	85	6	819	10.0	2
King	82-2	1777	267-530	.504	0-1	.000	194-267	.727	169	215	384	87	215-0	38	119	58	728	8.9	2
Hodges	63-0	1055	145-331	.438	87-181	.481	30-33	.909	11	42	53	110	87-1	30	30	2	407	6.5	1
Armstrong	81-0	1291	190-392	.485	3-6	.500	69-78	.885	19	83	102	199	105-0	46	83	6	452	5.6	2
Perdue	77-11	884	111-268	.414	0-5	.000	72-104	.692	88	126	214	46	150-0	19	65	26	294	3.8	1
Davis	53-0	429	58-158	.367	7-25	.280	7-8	.875	25	56	81	18	52-0	10	20	8	130	2.5	
		58	9-20	.450	0-0		7-7	1.000	7	11	18	4	7-0	0	7	1	25	2.3	
	-										10	7	, 0					2.0	
Haley	11-0 46-0				N-2	nnn	30-41	732	46	92	138	28	67-N	16	17	4	104	23	1
	46-0 4-0	503 28	37-70 2-8	.529	0-2 0-0	.000	30-41 0-0	.732	46 0	92 0	138 0	28	67-0 8-0	16 0	17 2	4 0	104 4	2.3 1.0	1

BULLS 82 19830 3531-7090 4.98 250-669 3.74 1665-2140 .778 1075 2279 3354 2172 1906-15 814 1247 388 89.77 109.5 132

OPPONENTS 82 19830 3361-6819 4.93 204-581 3.51 1784-2392 7.46 1068 2296 3364 2110 1742-17 665 1411 383 8710 106.2 139

(61-21) C	HICAI	GO BU	LLS FINAL	199	0-1991	REGI	ILAR SEA	SON											
PLAYER	G-GS	MIN	FG-FGA	PCT	3FG-FGA	PCT	FT-FTA	PCT	OFF	DEF	тот	AST	PF-DQ	STL	TO	BLK	PTS	AVG	НІ
Jordan	82-82	3034	990-1837	.539	29-93	.312	571-671	.851	118	374	492	453	229-1	223	202	83	2580	31.5	46
Pippen	82-82	3014	600-1153	.520	21-68	.309	240-340	.706	163	432	595	511	270-3	193	232	93	1461	17.8	43
Grant	78-76		401-733	.547	1-6	.167	197-277	.711	266	393	659	178	203-2	95	92	69	1000	12.8	25
Cartwright	79-79		318-649	.490	0-0		124-178	.697	167	319	486	126	167-0	32	113	15	760	9.6	20
Armstrong	82-0	1731	304-632	.481	15-30	.500	97-111	.874	25	124	149	301	118-0	70	107	4	720	8.8	19
Paxson	82-82		317-578	.548	42-96	.438	34-41	.829	15	76	91	297	136-0	62	69	3	710	8.7	28
King	76-6	1198	156-334	.467	0-2	.000	107-152	.704	72	136	208	65	134-0	24	91	42	419	5.5	16
Hodges	73-0	843	146-344	.424	44-115	.383	26-27	.963	10	32	42	97	74-0	34	35	2	362	5.0	20
Hopson	61-0	728	104-244	.426	1-5	.200	55-83	.663	49	60	109	65	79-0	25	59	14	264	4.3	14
Perdue	74-3 78-0	972 1013	116-235 127-282	.494 .450	0-3 1-4	.000 .250	75-112 59-91	.670 .648	122 99	214 126	336 225	47 56	147-1 143-0	23 29	75 50	57 43	307 314	4.1 4.0	15 14
Levingston Williams	70-0 51-0	337	53-104	.510	1-2	.500	20-28	.714	42	56	98	16	51-0	12	23	13	127	2.5	10
BULLS	82	19755	3632-7125	.510	155-424	.366	1605-2111	.760	1148	2342	3490	2212	1751-7	822	1184	438	9024	110.0	155
OPPONENTS	82 82	19755	3032-7125 3267-6884	.510 .475	190-626	.304	1554-2017	.770	1062	2342 2162	3490 3224	2016	1826-17	633	1402	438 348	8278	101.0	133 145
			ILLS FINAL						'										
PLAYER	G-GS	MIN	FG-FGA	PCT	3FG-FGA	PCT	FT-FTA	PCT	OFF	DEF	TOT	AST	PF-DQ	STL	TO	BLK	PTS	AVG	HI
Jordan	80-80		943-1818	.519	27-100	.270	491-590	.832	91	420	511	489	201-1	182	200	75	2404	30.1	51
Pippen	82-82	2859 2859	687-1359 457-790	.506 .578	16-80 0-2	.200 .000	330-434 235-317	.760 .741	185 344	445	630 807	572 217	242-2	155 100	253 98	93 131	1720 1149	21.0 14.2	41
Grant	81-81 82-3	1875	457-790 335-697	.578 .481	U-2 35-87	.402	104-129	./41 .806	344 19	463 126	145	266	196-0 88-0	46	98	131 5	809	9.9	28 22
Armstrong Cartwright	64-64		208-445	.467	0-0	.402	96-159	.604	93	231	324	87	131-0	22	75	14	512	8.0	17
Paxson	79-79	1946	257-487	.528	12-44	.273	29-37	.784	21	75	96	241	142-0	49	44	9	555	7.0	16
King	79-12	1268	215-425	.506	2-5	.400	119-158	.753	87	118	205	77	129-0	21	76	25	551	7.0	23
Perdue	77-7	1007	152-278	.547	1-2	.500	45-91	.495	108	204	312	80	133-1	16	72	43	350	4.5	16
Hodges	56-2	555	93-242	.384	36-96	.375	16-17	.941	7	17	24	54	33-0	14	22	1	238	4.3	21
Levingston	79-0	1020	125-251	.498	1-6	.167	60-96	.625	109	118	227	66	134-0	27	42	45	311	3.9	13
Williams	63-0	690	83-172	.483	0-3	.000	48-74	.649	90	157	247	50	122-0	13	35	36	214	3.4	12
Hansen (TOT)	68-2	809	79-178	.444	7-27	.259	8-22	.364	17	60	77	69	134-0	27	28	3	173	2.5	13
Hansen (CHI)	66-0	769	75-169	.444	7-25	.280	8-22	.364	15	58	73	68	128-0	26	28	3	165	2.5	13
Randall	15-0	67	10-22	.455	0-2	.000	6-8	.750	4	5	9	7	8-0	0	6	0	26	1.7	8
Hopson	2-0	10	1-2	.500	0-0		0-0		0	0	0	0	2-0	1	0	0	2	1.0	2
Sparrow	4-0	18	1-8	.125	1-2	.500	0-0		0	1	1	4	2-0	0	2	0	3	0.8	3
Nevitt	4-0	9	1-3	.333	0-0		0-0		0	- 1	- 1	1	2-0	0	3	0	2	0.5	2
BULLS Opponents	82 82	19830 19830	3643-7168 3206-6970	.508 .460	138-454 218-657	.304	1587-2132 1525-1985	.744 .768	1173 1081	2439 2171	3612 3252	2279 1841	1693-4 1800-15	672 631	1088 1288	480 352	9011 8155	109.9 99.5	140 126
	-																		
(57-25)	CHICA	GO B	ULLS FINA	L 199	72-199 3	REG	ULAR SE	ASOI	V										
PLAYER	G-GS	MIN	FG-FGA	PCT	3FG-FGA	PCT	FT-FTA	PCT	OFF	DEF	TOT	AST	PF-DQ	STL	<i>T0</i>	BLK	PTS	AVG	HI
Jordan Dinnen	78-78		992-2003	.495	81-230	.352	476-569	.837	135	387	522	428	188-0	221	207	61	2541	32.6	64
Pippen Grant	81-81 77-77	3123 2745	628-1327 421-829	.473 .508	22-93 1-5	.237	232-350 174-281	.663 .619	203 341	418 388	621 729	507 201	219-3 218-4	173 89	246 110	73 96	1510 1017	18.6 13.2	39 30
Armstrong	82-74		421-029	.300	63-139	.453	130-151	.861	27	122	149	330	169-0	66	83	90 6	1009	12.3	28
S. Williams	71-5	1369	166-356	.466	0-100	.000	90-126	.714	168	283	451	68	230-3	55	73	66	422	5.9	15
Cartwright	63-63		141-343	.411	0-0	.000	72-98	.735	83	150	233	83	154-1	20	62	10	354	5.6	17
King	76-3	1059	160-340	.471	2-6	.333	86-122	.705	105	102	207	71	128-0	26	70	20	408	5.4	19
Tucker	69-0	909	143-295	.485	52-131	.397	18-22	.818	16	55	71	82	65-0	24	18	6	356	5.2	24
Perdue	72-16	998	137-246	.557	0-1	.000	67-111	.604	103	184	287	74	139-2	22	74	47	341	4.7	17
Paxson	59-8	1030	105-233	.451	19-41	.463	17-20	.850	9	39	48	136	99-0	38	31	2	246	4.2	14
McCray	64-5	1019	92-204	.451	2-5	.400	36-52	.692	53	105	158	81	99-0	12	53	15	222	3.5	15
Blanton	2-0	13	3-7	.429	0-0		0-0		2	1	3	1	1-0	2	1	0	6	3.0	4
C. Williams	35-0	242	31-85	.365	1-3	.333	18-22	.818	19	12	31	23	24-0	4	11	2	81	2.3	10
Courtney	5-0	34	4-9	.444	0-0		3-4	.750	2	0	2	1	9-0	2	3	1	11	2.2	5
Walker (TOT)	37-2	511	34-96	.354	0-1	.000	12-26	.462	22	36	58	53	63-0	33	25	2	80	2.2	10
Walker (CHI)	28-0	367	31-77	.403	0-0		10-20	.500	18	21	39	44	51-0	23	12	2	72	2.6	10
Nealy (TOT)	41-4	308 79	26-69	.377	8-27 1-5	.296	9-12 2-2	.750	12 4	52 12	64 16	15 2	41-0 6-0	12 3	7 2	2	69 23	1.7 2.1	8
Nealy (CHI)	11-0 6-0	79 31	10-23 3-10	.435 .300	1-5 0-3	.200 .000	2-2 0-2	1.000 .000	2	4	16 6	1	5-0 5-0	3	4	2	23 6	1.0	8
English BULLS	82	19830	3475-7205	.300	244-669	.365	1431-1952	.000	1290	2283	3573	2133	1804-13	783	1103	410	8625	105.2	128
OPPONENTS	82 82	19830 19830	34/5-/205 3139-6622	.482 .474	244-669 247-685	.365 .361	1431-1952 1584-2033	.733 .779	1290 1039	2283 2265		2133 1918	1804-13 1731-15	783 595	1372	41U 357	8625 8109	98.9	128 128

(55-27)	CHICA	GO BU	ILLS FINA	I <i>L 199</i>	3-1994	I REG	ULAR S	EASOI	V		
PLAYER	G-GS	MIN	FG-FGA	PCT	3FG-FGA	PCT	FT-FTA	PCT	OFF	DEF	TI
Pippen	72-72	2759	627-1278	.491	63-197	.320	270-409	.660	173	456	62
Grant	70-69	2570	460-878	.524	0-6	.000	137-230	.596	306	463	76
∆rmstrnnn	82-82	2770	479-1007	47R	60-135	444	194-227	855	28	142	17

FLATEN	นานอ	mm	rarran	FUI	Jru-run	FUI	FITTIM	rui	ULL	DLI	101	HOI	rr-vų	SIL	10	DLN	ris	AVU	ш
Pippen	72-72	2759	627-1278	.491	63-197	.320	270-409	.660	173	456	629	403	227-1	211	232	58	1587	22.0	39
Grant	70-69	2570	460-878	.524	0-6	.000	137-230	.596	306	463	769	236	164-0	74	109	84	1057	15.1	31
Armstrong	82-82	2770	479-1007	.476	60-135	.444	194-227	.855	28	142	170	323	147-1	80	131	9	1212	14.8	28
Kukoc	75-8	1808	313-726	.431	32-118	.271	156-210	.743	98	199	297	252	122-0	81	167	33	814	10.9	24
Kerr	82-0	2036	287-577	.497	52-124	.419	83-97	.856	26	105	131	210	97-0	75	57	3	709	8.6	20
Myers	82-81	2030	253-556	.455	8-29	.276	136-194	.701	54	127	181	245	195-1	78	136	20	650	7.9	26
Williams	38-11	638	114-236	.483	1-5	.200	60-98	.612	69	112	181	39	112-1	16	44	21	289	7.6	22
Wennington	76-0	1371	235-482	.488	0-2	.000	72-88	.818	117	236	353	70	214-4	43	75	29	542	7.1	19
Longley (TOT)	76-46	1502	219-465	.471	0-1	.000	90-125	.720	129	304	433	109	216-3	45	119	79	528	6.9	16
Longley (CHI)	27-17	513	85-176	.483	0-0		34-45	.756	42	96	138	63	85-2	10	40	21	204	7.6	16
Cartwright	42-41	780	98-191	.513	0-0		39-57	.684	43	109	152	57	83-0	8	50	8	235	5.6	15
King	31-15	537	68-171	.398	0-2	.000	36-53	.679	50	82	132	39	64-1	18	43	12	172	5.5	15
English	36-0	419	56-129	.434	8-17	.471	10-21	.476	9	36	45	38	61-0	8	36	10	130	3.6	9
Blount	67-8	690	76-174	.437	0-0		46-75	.613	76	118	194	56	93-0	19	52	33	198	3.0	17
Johnson	17-0	119	17-54	.315	0-1	.000	13-21	.619	9	7	16	4	7-0	4	9	0	47	2.8	11
Perdue	43-6	397	47-112	.420	0-1	.000	23-32	.719	40	86	126	34	61-0	8	42	11	117	2.7	11
Paxson	27-0	343	30-68	.441	9-22	.409	1-2	.500	3	17	20	33	18-0	7	6	2	70	2.6	10
BULLS	82	19780	3245-6815	.476	233-659	.354	1310-1859	.705	1143	2391	3534	2102	1750-11	740	1306	354	8033	98.0	132
OPPONENTS	82	19780	3029-6542	.463	252-780	.323	1470-1987	.740	985	2240	3225	1840	1725-13	730	1335	374	7780	94.9	123

(47-35) CHICAGO BULLS FINAL 1994-1995 REGULAR SEASON

(11 00)	,,,,,,,,,,	uo Du	LLO I IIIII	- //	, ,,,,,,		OLI III OL	,,,,,,,,,,,,,,,,,,,,,,,,,,,,,,,,,,,,,,,											
PLAYER	G-GS	MIN	FG-FGA	PCT	3FG-FGA	PCT	FT-FTA	PCT	OFF	DEF	TOT	AST	PF-DQ	STL	TO	BLK	PTS	AVG	HI
Jordan	17-17	668	166-404	.411	16-32	.500	109-136	.801	25	92	117	90	47-0	30	35	13	457	26.9	55
Pippen	79-79	3014	634-1320	.480	109-316	.345	315-440	.716	175	464	639	409	238-4	232	271	89	1692	21.4	40
Kukoc	81-55	2584	487-967	.504	62-198	.313	235-314	.748	155	285	440	372	163-1	102	165	16	1271	15.7	33
Armstrong	82-82	2577	418-894	.468	108-253	.427	206-233	.884	25	161	186	244	159-0	84	103	8	1150	14.0	27
Kerr	82-0	1839	261-495	.527	89-170	.524	63-81	.778	20	99	119	151	114-0	44	48	3	674	8.2	19
Perdue	78-78	1592	254-459	.553	0-1	.000	113-194	.582	211	311	522	90	220-3	26	116	56	621	8.0	19
Harper	77-53	1536	209-491	.426	31-110	.282	81-131	.618	51	129	180	157	132-1	97	100	27	530	6.9	27
Longley	55-0	1001	135-302	.447	0-2	.000	88-107	.822	82	181	263	73	177-5	24	86	45	358	6.5	14
Foster	17-3	299	41-86	.477	0-0		22-31	.710	18	36	54	16	54-0	2	17	8	104	6.1	16
English	8-0	127	15-39	.385	3-12	.250	10-13	.769	1	2	3	7	19-0	7	6	1	43	5.4	11
Wennington	73-1	956	156-317	.492	0-4	.000	51-63	.810	64	126	190	40	198-5	22	39	17	363	5.0	16
Myers	71-14	1270	119-287	.415	10-39	.256	70-114	.614	57	82	139	148	125-1	58	88	15	318	4.5	14
Krystkowiak	19-14	287	28-72	.389	0-0		27-30	.900	19	40	59	26	34-0	9	25	2	83	4.4	14
Buechler	57-0	605	90-183	.492	15-48	.313	22-39	.564	36	62	98	50	64-0	24	30	12	217	3.8	17
Blount	68-9	889	100-210	.476	0-2	.000	38-67	.567	107	133	240	60	146-0	26	59	33	238	3.5	16
Simpkins	59-5	586	78-184	.424	0-0		50-72	.694	60	91	151	37	72-0	10	45	7	206	3.5	16
BULLS	82	19830	3191-6710	.476	443-1187	.373	1500-2065	.726	1106	2294	3400	1970	1962-20	797	1297	352	8325	101.5	133
OPPONENTS	82	19830	2923-6399	.457	401-1150	.349	1682-2280	.738	1068	2252	3320	1713	1892-14	687	1485	369	7929	96.7	126

(72-10) CHICAGO BULLS FINAL 1995-1996 REGULAR SEASON

PLAYER	G-GS	MIN	FG-FGA	PCT	3FG-FGA	PCT	FT-FTA	PCT	OFF	DEF	TOT	AST	PF-DQ	STL	TO	BLK	PTS	AVG	HI
Jordan	82-82	3090	916-1850	.495	111-260	.427	548-657	.834	148	395	543	352	195-0	180	197	42	2491	30.4	53
Pippen	77-77	2825	563-1216	.463	150-401	.374	220-324	.679	152	344	496	452	198-0	133	207	57	1496	19.4	40
Kukoc	81-20	2103	386-787	.490	87-216	.403	206-267	.772	115	208	323	287	150-0	64	114	28	1065	13.1	34
Longley	62-62	1641	242-502	.482	0-0		80-103	.777	104	214	318	119	223-4	22	114	84	564	9.1	21
Kerr	82-0	1919	244-482	.506	122-237	.515	78-84	.929	25	85	110	192	109-0	63	42	2	688	8.4	19
Harper	80-80	1886	234-501	.467	28-104	.269	98-139	.705	74	139	213	208	137-0	105	73	32	594	7.4	22
Rodman	64-57	2088	146-304	.480	3-27	.111	56-106	.528	356	596	952	160	196-1	36	138	27	351	5.5	12
Wennington	71-20	1065	169-343	.493	1-1	1.000	37-43	.860	58	116	174	46	171-1	21	37	16	376	5.3	18
Haley	1-0	7	2-6	.333	0-0		1-2	.500	1	1	2	0	2-0	0	1	0	5	5.0	5
Salley (TOT)	42-6	673	63-140	.450	0-0		59-85	.694	46	94	140	54	110-3	19	55	27	185	4.4	15
Salley (CHI)	17-0	191	12-35	.343	0-0		12-20	.600	20	23	43	15	38-0	8	16	15	36	2.1	12
Buechler	74-0	740	112-242	.463	40-90	.444	14-22	.636	45	66	111	56	70-0	34	39	7	278	3.8	14
Simpkins	60-12	685	77-160	.481	1-1	1.000	61-97	.629	66	90	156	38	78-0	9	56	8	216	3.6	12
Edwards	28-0	274	41-110	.373	0-0		16-26	.615	15	25	40	11	61-1	1	21	8	98	3.5	12
Caffey	57-0	545	71-162	.438	0-1	.000	40-68	.588	51	60	111	24	91-3	12	48	7	182	3.2	13
Brown	68-0	671	78-192	.406	1-11	.091	28-46	.609	17	49	66	73	88-0	57	31	12	185	2.7	16
BULLS	82	19730	3293-6892	.478	544-1349	.403	1495-2004	.746	1247	2411	3658	2033	1807-10	745	1175	345	8625	105.2	127
OPPONENTS	82	19730	2880-6428	.448	437-1249	.350	1424-1985	.717	981	2136	3117	1592	1856-25	595	1405	312	7621	92.9	114

(69-13) C	HICA	<u>go bu</u>	<u>ills fina</u>	<u>L 199</u>	<u>6-1997</u>	REG	ULAR SE	<u>ason</u>											
PLAYER	G-GS	MIN	FG-FGA	PCT	3FG-FGA	PCT	FT-FTA	PCT	OFF	DEF	TOT	AST	PF-DQ	STL	TO	BLK	PTS	AVG	HI
lordan	82-82		920-1892	.486	111-297	.374	480-576	.833	113	369	482	352	156-0	140	166	44	2431	29.6	51
ippen	82-82		648-1366	.474	156-424	.368	204-291	.701	160	371	531	467	213-2	154	214	45	1656	20.2	47
(ukoc	57-15	1610	285-605	.471	50-151	.331	134-174	.770	94	167	261	256	97-1	60	91	29	754	13.2	31
.ongley	59-59	1472	221-485	.456	0-2	.000	95-120	.792	121	211	332	141	191-5	23	111	66	537	9.1	17
(err	82-0	1861	249-467	.533	110-237	.464	54-67	.806	29	101	130	175	98-0	67	43	3	662	8.1	20
Caffey	75-19	1405	205-385	.532	0-1	.000	139-211	.659	135	166	301	89	149-0	25	97	9	549	7.3	23
Dele	9-0	138	26-63	.413	0-0		11-15	.733	14	19	33	12	20-0	3	11	5	63	7.0	10
Harper	76-74	1740	177-406	.436	68-188	.362	58-82	.707	46	147	193	191	138-0	86	50	38	480	6.3	22
Rodman	55-54	1947	128-286	.448	5-19	.263	50-88	.568	320	563	883	170	172-1	32	111	19	311	5.7	16
Brown	72-3	1057	140-333	.420	4-22	.182	57-84	.679	34	77	111	133	116-0	81	58	17	341	4.7	14
Wennington	61-19	783	118-237	.498	0-2	.000	44-53	.830	46	83	129	41	132-1	10	31	11	280	4.6	18
Parish	43-3	406	70-143	.490	0-0		21-31	.677	42	47	89	22	40-0	6	28	19	161	3.7	12
Simpkins	48-0	395	31-93 58-158	.333	1-4 18-54	.250	28-40 5-14	.700	36	56	92 126	31 60	44-0	5	35	5	91	1.9	11
Buechler Dtoiseanns	76-0	703		.367		.333		.357	45	81 3		2	50-0	23	27 2	21	139	1.8	12 2
Steigenga	2-0	12	1-4	.250	0-2	.000	1-2	.500	0		3		1-0	1		1	3	1.5	
BULLS	82	19730	3277-6923	.473	523-1403		1381-1848	.747	1235	2461	3696	2142	1617-10	716	1109	332	8458	103.1	134
OPPONENTS	82	19730	2898-6653	.436	471-1408	.335	1305-1770	.737	1088	2205	3293	1619	1732-18	624	1293	286	7572	92.3	123
(62-20) C	וחומי	CO DI	II I C EINA	1 100	7_1000) DEC	elli AD CE	neni	,										
(OZ~ZU) G PLAYER	G-GS	MIN	FG-FGA	L 193 PCT	3FG-FGA	PCT	IULAN ƏE FT-FTA	AJUI PCT	OFF	DEF	TOT	AST	PF-DQ	STL	TO	BLK	PTS	AVG	HI
PLAYEK Jordan	82-82	3181	881-1893	.465	30-126	.238	565-721	.784	130	345	475	283	151-0	141	185	45	2357	28.7	49
Pippen	44-44	1652	315-704	.447	61-192	.230	150-193	.704	53	174	227	254	116-0	79	109	43	841	19.1	33
(ukoc	74-52	2235	383-841	.455	63-174	.362	155-219	.708	121	206	327	314	149-0	76	154	37	984	13.3	30
Longley	58-58		277-609	.455	0-0	.002	109-148	.736	113	228	341	161	206-7	34	130	62	663	11.4	24
Harper	82-82		293-665	.441	16-84	.190	162-216	.750	107	183	290	241	181-0	108	91	48	764	9.3	21
Kerr	50-0	1119	137-302	.454	57-130	.438	45-49	.918	14	63	77	96	71-0	26	27	5	376	7.5	21
Caffey	51-8	710	100-199	.503	0-1	.000	68-103	.660	76	97	173	36	92-1	13	48	17	268	5.3	18
Burrell	80-3	1096	159-375	.424	51-144	.354	47-64	.734	80	118	198	65	131-1	64	50	37	416	5.2	24
Rodman	80-66		155-360	.431	4-23	.174	61-111	.550	421	780	1201	230	238-2	47	147	18	375	4.7	13
Brown	71-6	1147	116-302	.384	0-5	.000	56-78	.718	34	60	94	151	118-0	71	63	12	288	4.1	14
LaRue	14-0	140	20-49	.408	4-16	.250	5-8	.625	1	7	8	5	12-0	3	6	1	49	3.5	9
Wennington	48-8	467	75-172	.436	0-0		17-21	.810	32	48	80	19	77-1	4	16	5	167	3.5	14
Simpkins (TOT)	40-0	433	48-89	.539	0-2	.000	36-70	.514	27	50	77	33	54-0	9	32	5	132	3.3	17
Simpkins (CHI)	21-0	237	26-41	.634	0-1	.000	26-44	.591	8	23	31	17	35-0	4	13	3	78	3.7	17
Buechler	74-0	608	85-176	.483	25-65	.385	3-6	.500	24	53	77	49	47-0	22	21	15	198	2.7	11
Kleine	46-1	397	39-106	.368	0-0		15-18	.833	27	50	77	30	63-0	4	28	5	93	2.0	6
Booth	6-0	17	2-6	.333	0-1	.000	6-6	1.000	2	2	4	1	3-0	0	3	0	10	1.7	4
Vaughn	3-0	6	1-1	1.000	0-0		2-4	.500	0	1	1	0	1-0	0	0	0	4	1.3	4
BULLS	82	19855	3064-6801	.451	311-962	.323	1492-2009	.743	1243	2438	3681	1952	1691-12	696	1178	353	7931	96.7	123
OPPONENTS	82	19855	2797-6483	.431	329-1022	.322	1425-1956	.729	1016	2239	3255	1595	1774-24	657	1268	356	7348	89.6	114
(13-37) C																			
PLAYER Kukoc	G-GS 44-44	MIN 1654	FG-FGA 315-750	PCT .420	3FG-FGA 39-137	РСТ .285	FT-FTA 159-215	PCT .740	OFF 65	DEF 245	TOT 310	AST 235	PF-DQ 82-0	STL 49	70 121	BLK 11	<i>PTS</i> 828	AVG 18.8	HI 32
Harper	35-35	1107	147-390	.377	27-85	.318	71-101	.703	49	131	180	115	80-0	60	65	35	392	11.2	25
Barry	37-30	1181	141-356	.396	52-172	.302	78-101	.772	39	105	144	116	98-2	42	72	11	412	11.1	22
Simpkins	50-35		150-324	.463	0-1	.000	156-242	.645	110	229	339	65	128-1	36	72	13	456	9.1	21
Bryant	45-29	1204	168-348	.483	0-1	.000	71-110	.645	92	140	232	48	149-2	34	68	16	407	9.0	25
Brown	39-32	1139	132-319	.414	0-10	.000	78-103	.757	27	105	132	149	93-1	68	80	8	342	8.8	20
David	50-6	902	109-243	.449	0-10	.000	90-111	.811	70	103	173	40	88-0	23	48	17	308	6.2	20
LaRue	43-6	732	78-217	.359	30-89	.337	17-17	1.000	9	47	56	63	66-0	33	34	3	203	4.7	15
Carr	42-7	624	71-216	.329	5-30	.167	24-32	.750	8	41	49	66	66-0	21	46	7	171	4.1	18
Lang	21-13	386	32-99	.323	0-00	.107	16-23	.696	33	60	93	13	43-0	5	17	12	80	3.8	14
Lany Beniamin	31-1	320	44-117	.376	3-14	.214	27-40	.675	15	25	40	10	46-0	11	21	8	118	3.8	15
Wennington	38-3	451	62-178	.348	1-1	1.000	18-22	.818	20	59	79	18	79-1	13	17	12	143	3.8	12
wenningion lones	29-5	476	39-123	.346	19-61	.311	11-22	.500	9	33	42	41	30-0	18	29	5	108	3.7	15
ooth	39-4	432	39-123 49-151	.325	1-1N	.100	21-42	.500	25	68	93	38	60-0	22	39	11	120	3.1	16
Bennett	3-0	432 19	49-101 2-6	.333	0-0	.100	3-4	.750	20	3	90 5	00 0	4-N	1	อฮ 1	0	7	2.3	4
						200				_	-	-				-			
BULLS Opponents	50 50	12075 12075	1539-3837 1723-3786	.401 .455	177-612 208-612	.289 .340	840-1185 914-1247	.709 .733	573 551	1394 1568	1967 2119	1017 1099	1112-7 1074-7	436 444	774 782		4095 4568	81.9 91.4	104 115

YEAR-BY-YEAR STATISTICS / 1999-2001

(17-65) CHICAGO BULLS FINAL 1999-2000 REGULAR SEASON

PLAYER	G-GS	MIN	FG-FGA	PCT	3FG-FGA	PCT	FT-FTA	PCT	OFF	DEF	TOT	AST	PF-DQ	STL	TO	BLK	PTS	AVG	HI
Brand	81-80	2999	630-1306	.482	0-2	.000	367-536	.685	348	462	810	155	259-3	66	228	132	1627	20.1	44
Kukoc	24-23	868	148-388	.381	18-78	.231	118-155	.761	37	93	130	124	51-0	44	75	19	432	18.0	33
Starks (TOT)	37-30	1190	203-542	.375	59-171	.345	50-59	.847	10	91	101	181	102-1	42	67	4	515	13.9	28
Starks (CHI)	4-0	82	11-34	.324	3-10	.300	5-5	1.000	0	10	10	11	9-0	5	3	1	30	7.5	17
Artest	72-63	2238	309-759	.407	60-191	.314	188-279	.674	62	246	308	202	159-0	119	166	39	866	12.0	24
Carr (TOT)	57-2	1166	196-496	.395	32-101	.317	107-125	.856	41	132	173	84	113-0	30	117	15	531	9.3	19
Carr (CHI)	50-2	1092	185-463	.400	31-93	.333	91-106	.858	36	124	160	81	101-0	30	112	14	492	9.8	19
LaRue	4-1	129	15-43	.349	2-14	.143	5-7	.714	1	9	10	11	9-0	7	7	0	37	9.3	13
Hoiberg	31-11	845	89-230	.387	32-94	.340	69-76	.908	7	103	110	85	66-0	40	43	2	279	9.0	20
Hawkins	61-49	1622	159-375	.424	55-141	.390	107-119	.899	31	144	175	134	146-1	74	100	15	480	7.9	30
Benjamin	48-10	862	145-350	.414	31-89	.348	49-82	.598	21	67	88	54	122-2	31	74	22	370	7.7	21
Willoughby	25-1	508	61-179	.341	29-98	.296	39-51	.765	11	40	51	66	32-0	23	37	2	190	7.6	21
Armstrong	27-18	583	83-186	.446	13-29	.448	22-25	.880	2	45	47	78	34-0	7	40	1	201	7.4	22
David	26-5	443	63-148	.426	0-3	.000	42-52	.808	22	51	73	16	49-0	13	31	2	168	6.5	17
Brown	59-55	1625	157-435	.361	3-6	.500	62-84	.738	23	121	144	202	120-1	61	105	15	379	6.4	18
Maloney	51-12	1175	114-318	.358	62-174	.356	37-45	.822	10	54	64	138	42-0	32	63	3	327	6.4	19
Anstey	73-11	1007	161-364	.442	1-6	.167	116-147	.789	90	190	280	65	180-4	29	80	25	439	6.0	19
Simpkins	69-48	1651	111-274	.405	0-1	.000	65-120	.542	124	248	372	100	217-4	22	128	22	287	4.2	17
Reeves	3-0	48	3-12	.250	0-3	.000	5-5	1.000	2	2	4	13	8-0	2	6	0	11	3.7	4
Perdue	67-15	1012	59-168	.351	0-0		50-105	.476	88	174	262	65	126-1	14	78	42	168	2.5	13
Ruffin	71-6	975	58-138	.420	0-0		43-88	.489	117	133	250	44	170-1	26	59	26	159	2.2	14
Ketner	6-0	41	4-10	.400	0-0		2-2	1.000	0	7	7	1	8-1	1	3	1	10	1.7	6
BULLS	82	19805	2565-6180	.415	340-1032	.329	1482-2089	.709	1032	2323	3355	1645	1908-18	646	1557	383	6952	84.8	110
OPPONENTS	82	19805	2916-6396	.456	358-1049	.341	1533-2070	.741	1000	2416	3416	1902	1966-18	853	1244	461	7723	94.2	123

(15-67) CHICAGO BULLS FINAL 2000-2001 REGULAR SEASON

PLAYER	G-GS	MIN	FG-FGA	PCT	3FG-FGA	PCT	FT-FTA	PCT	OFF	DEF	TOT	AST	PF-DQ	STL	TO	BLK	PTS	AVG	HI
Brand	74-74	2906	578-1215	.476	0-2	.000	334-472	.708	285	461	746	240	243-4	71	219	118	1490	20.1	31
Mercer	61-61	2535	500-1121	.446	14-46	.304	188-228	.825	72	164	236	201	148-3	78	129	27	1202	19.7	39
Artest	76-74	2363	327-815	.401	43-148	.291	210-280	.750	59	235	294	228	254-7	152	159	45	907	11.9	29
Fizer	72-13	1580	278-646	.430	10-39	.256	117-161	.727	76	237	313	76	175-0	30	124	19	683	9.5	26
Hoiberg	74-37	2247	217-495	.438	103-250	.412	136-157	.866	21	287	308	263	155-0	98	74	12	673	9.1	28
Miller	57-45	1434	168-386	.435	1-5	.200	168-226	.743	144	275	419	107	176-5	33	73	38	505	8.9	22
Drew	48-41	1305	124-327	.379	40-105	.381	14-19	.737	12	57	69	185	99-1	32	68	3	302	6.3	24
El-Amin	50-14	936	115-311	.370	28-84	.333	56-72	.778	21	60	81	145	99-0	48	54	2	314	6.3	21
Guyton	33-8	630	78-192	.406	27-69	.391	15-18	.833	10	26	36	64	35-0	9	24	5	198	6.0	24
Benjamin	65-5	857	115-302	.381	21-81	.259	56-83	.675	38	62	100	69	128-2	28	63	16	307	4.7	17
Crawford	61-8	1050	107-304	.352	41-117	.350	27-34	.794	9	80	89	141	68-0	43	85	14	282	4.6	17
Ruffin	45-16	879	40-90	.444	0-0		39-77	.506	101	161	262	39	131-2	30	46	38	119	2.6	10
Tarlac	43-12	598	39-99	.394	0-0		25-33	.758	37	85	122	31	95-2	7	38	19	103	2.4	10
Voskuhl	16-2	143	11-25	.440	0-0		8-14	.571	12	22	34	5	38-0	5	12	6	30	1.9	6
Goodrich	12-0	133	7-18	.389	1-3	.333	4-7	.571	7	14	21	6	14-0	2	8	1	19	1.6	4
Bagaric	35-0	259	17-65	.262	0-1	.000	13-28	.464	22	34	56	10	44-0	9	21	16	47	1.3	5
BULLS	82	19855	2721-6411	.424	329-950	.346	1410-1909	.739	926	2260	3186	1810	1902-26	675	1292	379	7181	87.6	122
OPPONENTS	82	19855	2987-6330	.472	346-973	.356	1607-2202	.730	957	2551	3508	1932	1754-11	635	1217	426	7927	96.7	126

YEAR-BY-YEAR STATISTICS / 2001-2003

(O1 C1) OUIORCO	DILLI C FILLE	2001-2002 REGUL	AD CEACON
(/I*NI) I.MII.AISII	KIII I S PINAI	/IIIII-/IIII/ KFMIII	AK SPASIIN

PLAYER	G-GS	MIN	FG-FGA	PCT	3FG-FGA	PCT	FT-FTA	PCT	OFF	DEF	TOT	AST	PF-DQ	STL	TO	BLK	PTS	AVG	HI
Rose (TOT)	83-83	3153	663-1458	.455	89-246	.362	281-335	.839	43	330	373	355	251-2	78	201	45	1696	20.4	44
Rose (CHI)	30-30	1216	276-587	.470	37-100	.370	125-149	.839	14	110	124	158	103-1	33	96	16	714	23.8	44
Mercer	40-40	1503	286-717	.399	17-57	.298	84-108	.778	44	111	155	118	86-1	30	79	10	673	16.8	31
Artest	27-26	823	152-351	.433	36-91	.396	81-129	.628	40	91	131	77	108-6	75	69	23	421	15.6	29
Miller	48-47	1391	208-452	.460	2-4	.500	190-253	.751	176	225	401	101	156-2	52	74	29	608	12.7	32
Fizer	76-20	1963	371-848	.438	7-41	.171	189-283	.668	128	299	427	120	186-1	49	131	24	938	12.3	30
Crawford	23-6	481	89-187	.476	26-58	.448	10-13	.769	5	29	34	55	18-0	18	32	5	214	9.3	18
Robinson	29-12	653	112-247	.453	2-5	.400	36-48	.750	24	54	78	37	35-0	23	36	11	262	9.0	18
Hassell	78-47	2237	267-628	.425	60-165	.364	87-114	.763	65	190	255	172	184-2	55	101	44	681	8.7	22
Anthony	36-35	961	113-287	.394	29-90	.322	47-70	.671	16	72	88	203	72-1	49	58	4	302	8.4	19
Best (TOT)	74-21	1747	228-518	.440	21-59	.356	104-116	.897	20	131	151	324	173-6	89	99	7	581	7.9	21
Best (CHI)	30-18	793	112-254	.441	8-25	.320	47-51	.922	10	71	81	149	72-3	32	40	1	279	9.3	21
Curry	72-31	1150	189-377	.501	0-0		105-160	.656	111	161	272	25	173-0	16	69	53	483	6.7	19
Chandler	71-31	1389	151-304	.497	0-0		134-222	.604	114	229	343	54	179-1	28	99	93	436	6.1	21
Ollie	52-17	1146	97-253	.383	1-2	.500	109-130	.838	18	110	128	193	64-1	36	80	1	304	5.8	15
Guyton	45-6	607	88-244	.361	46-123	.374	22-27	.815	12	32	44	81	23-0	10	37	7	244	5.4	19
Hoiberg	79-8	1408	121-291	.416	24-92	.261	79-94	.840	18	192	210	136	87-2	61	32	5	345	4.4	18
Oakley	57-36	1383	97-263	.369	1-6	.167	21-28	.750	72	271	343	114	175-2	49	87	11	216	3.8	12
Bagaric	50-0	638	72-178	.404	0-1	.000	41-70	.586	55	107	162	23	108-0	17	46	24	185	3.7	16
Richardson (TOT)	11-0	67	10-26	.385	4-8	.500	6-9	.667	3	5	8	2	5-0	0	3	0	30	2.7	10
Richardson (CHI)	8-0	63	10-23	.435	4-8	.500	6-9	.667	2	5	7	1	5-0	0	3	0	30	3.8	10
BULLS	82	19805	2811-6491	.433	300-868	.346	1413-1958	.722	924	2359	3283	1817	1834-23	633	1252	361	7335	89.5	114
OPPONENTS	82	19805	3027-6514	.465	421-1177	.358	1560-2090	.746	944	2553	3497	2066	1720-15	681	1178	399	8035	98.0	127

(30-52) CHICAGO BULLS FINAL 2002-2003 REGULAR SEASON

PLAYER	G-GS	MIN	FG-FGA	PCT	3FG-FGA	PCT	FT-FTA	PCT	OFF	DEF	TOT	AST	PF-DQ	STL	TO	BLK	PTS	AVG	HI
Rose	82-82	3351	642-1583	.406	133-359	.370	399-467	.854	68	283	351	395	271-2	72	285	23	1816	22.1	38
Marshall	78-53	2378	421-918	.459	33-87	.379	167-221	.756	234	465	699	137	234-3	95	135	85	1042	13.4	32
Fizer	38-0	809	178-383	.465	1-6	.167	88-134	.657	80	136	216	48	89-0	14	57	17	445	11.7	28
Crawford	80-31	1992	334-808	.413	86-242	.355	104-129	.806	21	164	185	334	126-0	77	134	25	858	10.7	33
Curry	81-48	1571	335-573	.585	0-0		179-287	.624	116	237	353	37	226-3	18	137	62	849	10.5	31
Williams	75-54	1961	273-685	.399	65-202	.322	103-161	.640	27	168	195	350	179-1	86	171	17	714	9.5	26
Chandler	75-68	1827	257-484	.531	0-0		177-291	.608	169	345	514	76	220-3	37	135	106	691	9.2	27
Robinson	64-18	1355	155-315	.492	3-14	.214	51-63	.810	76	124	200	66	120-2	62	52	13	364	5.7	15
Baxter	55-0	682	96-206	.466	0-2	.000	70-103	.680	65	100	165	16	135-1	9	46	22	262	4.8	17
Hassell	82-53	1999	144-392	.367	13-40	.325	41-55	.745	37	218	255	151	197-2	45	83	61	342	4.2	15
Brunson	17-0	196	23-50	.460	4-6	.667	10-12	.833	4	15	19	36	20-0	10	17	3	60	3.5	17
Blount	50-3	836	65-134	.485	0-0		20-35	.571	68	137	205	50	121-1	33	43	19	150	3.0	10
Hoiberg	63-0	784	49-126	.389	5-21	.238	41-50	.820	11	126	137	70	59-0	40	25	5	144	2.3	11
Bagaric	10-0	76	8-26	.308	0-0		3-4	.750	7	13	20	4	11-0	3	5	3	19	1.9	4
Mason	17-0	113	11-31	.355	6-18	.333	2-2	1.000	2	10	12	12	20-0	4	5	0	30	1.8	6
BULLS	82	19930	2991-6714	.445	349-997	.350	1455-2014	.722	985	2541	3526	1782	2028-18	605	1388	461	7786	95.0	119
OPPONENTS	82	19930	2991-6817	.439	431-1333	.323	1794-2394	.749	1117	2572	3689	1949	1796-10	768	1208	413	8207	100.1	140

YEAR-BY-YEAR STATISTICS / 2003-2005

(23-59) CHICAGO BULLS FINAL 2003-2004 REGULAR SEAS
--

PLAYER	G-GS	MIN	FG-FGA	PCT	3FG-FGA	PCT	FT-FTA	PCT	0FF	DEF	TOT	AST	PF-DQ	STL	TO	BLK	PTS	AVG	HI	
Crawford	80-73	2811	509-1318	.386	165-521	.317	200-240	.833	46	237	283	405	161-0	111	193	29	1383	17.3	50	
Curry	73-63	2154	417-840	.496	1-1	1.000	235-350	.671	143	308	451	68	258-11	24	177	83	1070	14.7	28	
Rose	16-14	529	75-200	.375	23-54	.426	39-51	.765	7	57	64	56	45-0	12	37	4	212	13.3	34	
Hinrich	76-66	2706	318-823	.386	144-369	.390	135-168	.804	42	217	259	517	276-9	101	204	21	915	12.0	29	
Gill	56-35	1411	215-548	.392	9-38	.237	100-136	.735	61	129	190	89	107-0	65	83	16	539	9.6	29	
Davis (TOT)	80-79	2570	266-660	.403	0-0		176-230	.765	207	464	671	137	206-1	37	114	65	708	8.9	18	
Davis (CHI)	65-64	2032	220-540	.407	0-0		139-181	.768	158	370	528	123	161-1	29	93	57	579	8.9	18	
Marshall	16-8	408	57-136	.419	11-27	.407	14-20	.700	28	71	99	28	47-1	13	22	20	139	8.7	25	
Fizer	46-2	738	134-350	.383	2-17	.118	90-120	.750	61	141	202	43	97-0	16	51	8	360	7.8	30	
Robinson	51-4	1024	157-326	.482	1-5	.200	28-43	.651	27	77	104	58	57-1	33	45	10	343	6.7	17	
Pargo (TOT)	31-1	479	81-199	.407	22-62	.355	23-27	.852	8	29	37	70	50-2	13	47	6	207	6.7	34	
Pargo (CHI)	13-1	345	66-154	.429	20-53	.377	23-27	.852	8	19	27	47	38-2	7	30	5	175	13.5	34	
Dupree	47-8	893	111-282	.394	4-9	.444	66-105	.629	55	112	167	55	134-4	32	51	18	292	6.2	18	
Williams (TOT)	68-44	1637	158-336	.470	0-8	.000	106-155	.684	177	298	475	72	134-0	90	74	8	422	6.2	17	
Williams (CHI)	53-32	1230	130-279	.466	0-7	.000	85-126	.675	142	205	347	61	104-0	71	51	5	345	6.5	15	
Chandler	35-8	782	67-158	.424	0-1	.000	79-118	.669	82	188	270	23	87-2	17	38	43	213	6.1	22	
Pippen	23-6	412	53-140	.379	13-48	.271	17-27	.630	20	48	68	50	38-0	21	29	9	136	5.9	17	
Blount	46-3	756	97-206	.471	0-3	.000	13-24	.542	76	130	206	45	86-0	38	35	19	207	4.5	13	
Baxter	14-1	147	27-49	.551	1-1	1.000	5-8	.625	11	24	35	5	31-2	1	11	6	60	4.3	19	
Johnson	41-20	734	72-203	.355	7-33	.212	22-37	.595	59	124	183	27	90-2	37	37	32	173	4.2	12	
Jefferies (TOT)	21-2	195	27-72	.375	17-42	.405	13-20	.650	5	24	29	7	36-0	4	19	7	84	4.0	15	
Jefferies (CHI)	19-2	187	24-66	.364	16-39	.410	12-19	.632	5	23	28	6	36-0	4	18	7	76	4.0	15	
Shirley	7-0	86	10-23	.435	0-1	.000	1-3	.333	8	8	16	4	9-0	1	9	1	21	3.0	6	
Brunson (TOT)	40-0	412	40-105	.381	11-23	.478	27-31	.871	9	28	37	82	44-0	25	33	3	118	3.0	12	
Brunson (CHI)	37-0	402	38-101	.376	11-23	.478	27-31	.871	9	28	37	80	44-0	25	33	3	114	3.1	12	
Mason	3-0	43	1-11	.091	1-6	.167	0-0		0	3	3	3	5-0	1	2	0	3	1.0	3	
BULLS	82	19830	2798-6753	.414	429-1256	.342	1330-1834	.725	1048	2519	3567	1793	1911-35	659	1321	396	7355	89.7	114	
OPPONENTS	82	19830	2882-6611	.436	439-1235	.355	1673-2238	.748	1011	2682	3693	1890	1684-13	694	1250	446	7876	96.0	124	

(47-35) CHICAGO BULLS FINAL 2004-2005 REGULAR SEASON

PLAYER	G-GS	MIN	FG-FGA	PCT	3FG-FGA	PCT	FT-FTA	PCT	0FF	DEF	TOT	AST	PF-DQ	STL	TO	BLK	PTS	AVG	HI
Curry	63-60	1808	393-730	.538	0-0		226-314	.720	116	222	338	37	202-4	21	163	58	1012	16.1	27
Hinrich	77-77	2800	445-1122	.397	145-408	.355	171-216	.792	32	272	304	494	244-9	122	176	21	1206	15.7	34
Gordon	82-3	2002	434-1056	.411	134-331	.405	233-270	.863	55	160	215	164	224-1	53	186	10	1235	15.1	35
Deng	61-45	1663	280-645	.434	31-117	.265	120-162	.741	92	230	322	135	98-0	48	118	27	711	11.7	30
Nocioni	81-38	1892	241-601	.401	25-97	.258	170-222	.766	69	317	386	122	208-3	37	135	34	677	8.4	22
Harrington	70-28	1271	217-424	.512	0-0		127-177	.718	106	186	292	56	188-2	24	84	18	561	8.0	24
Chandler	80-10	2189	207-419	.494	0-2	.000	226-336	.673	261	514	775	65	268-4	69	118	141	640	8.0	18
Davis	72-62	1843	193-419	.461	0-0		115-152	.757	152	276	428	80	147-0	27	96	41	501	7.0	20
Pargo	32-0	453	82-213	.385	23-66	.348	17-23	.739	12	35	47	76	53-0	16	45	1	204	6.4	17
Duhon	82-73	2177	172-488	.352	94-265	.355	49-67	.731	23	190	213	398	205-1	82	119	3	487	5.9	24
Piatkowski	68-11	841	111-258	.430	57-134	.425	45-56	.804	15	64	79	51	67-0	29	37	1	324	4.8	24
Funderburke	2-0	21	3-6	.500	0-0		3-5	.600	1	2	3	0	2-0	0	0	0	9	4.5	9
Griffin	69-1	667	58-161	.360	2-9	.222	33-44	.750	52	94	146	53	78-0	43	30	4	151	2.2	16
Reiner	19-2	132	10-30	.333	0-0		1-4	.250	13	25	38	1	35-0	3	9	7	21	1.1	6
Williams	9-0	71	3-20	.150	0-4	.000	0-0		2	4	6	11	9-0	2	3	3	6	0.7	4
BULLS	82	19830	2849-6592	.432	511-1433	.357	1536-2048	.750	1001	2591	3592	1743	2028-24	576	1371	369	7745	94.5	121
OPPONENTS	82	19830	2763-6548	.422	416-1245	.334	1716-2305	.744	979	2524	3503	1715	1914-17	685	1272	434	7658	93.4	119

YEAR-BY-YEAR STATISTICS / 2005-2008

PLAYER Gordon Deng Hinrich Nocioni Duhon Thomas Allace Brown Thomas Sefolosha Sweetney Griffin Khryapa Barrett BULLS OPPONENTS (33-49)	4-0 5-0 82 82	2482 2855 2604 2239 1329 2155 2122 2121 701 824 149 20 150 26 11 12 22 19905 19905 1905 1906 26 1906 26 1906 26 1906 26 1906 26 1906 27 1906 28 1906 29 1906 29 1906 29 1906 29 1906 29 1906 29 1906 29 1906 29 1906 29 1906 20 1906 20 1906 20 20 20 20 20 20 20 20 20 20 20 20 20	F6-F6A 486-1152 451-1078 442-954 383-831 236-91 215-538 200-444 160-283 121-247 135-273 109-292 6-16 15-37 24-61 16-26 1-5 10-19 3-6 11 0-2 3004-6737 2773-6515 ULLS FINI F6-F6A 609-138 630-128 475-1061 273-584 197-483 132-424 170-418 134-282	A22 A48 A45 A45 A45 A45 A46 A45 A46 A46 A46 A47 A46 A47 A46 A47 A46 A47		.351	### FT-FTA 211-268 216-314 207-276 204-242 94-115 117-143 133-204 97-193 23-38 77-123 17-21 0-0 8-10 2-5 4-13 2-2 8-14 0-0 0-0 1452-1967 1921-2472 ##################################	PCT 787 815 843 817 818 652 503 605 626 8100 571 777 818 818 1.000 571 777 856 877 885 848 775 2	0FF 43 29 127 89 76 28 118 265 44 54 8 0 0 7 7 4 1 1 1 906 881	DEF 223 431 242	707 219 288 516 500 2246 220 350 714 140 154 4 28 23 3 39 8 8 1 4 3508 3422	## AST 290 ## AST 290 ## AST 290 ## AST 200 ## AST	PF-00 238-2 251-4 128-1 128-1 128-1 152-2 152-2 209-4 298-14 97-10 20-0 131-1 1-0 21-0 35-0 3-0 6-0 2038-32 21883-22	75 94 72 40 35 70 19 41 14 7 24 0 0 0 0 0 1 5 5 8 6 6 1 0 0 0 0 1 1 5 6 6 6 7 7 8 8 8 8 8 8 8 8 8 8 8 8 8 8 8	100 180 188 105 120 85 117 95 123 34 461 15 117 7 0 0 1 11224 1228	8LK 5 21 50 21 50 21 16 3 3 56 6 104 16 13 2 2 1 1 2 2 1 1 3 3 0 0 0 3 345 420 8 BLK 17 48 23 3 44 20 3 3 45	PTS 1349 1112 1063 3668 647 533 417 2214 13 39 59 36 6 2 0 0 8020 7968 1550 1753 1550 1550 1550 1550 1550 1550 1550 15	AVG 16.9 16.9 14.3 13.0 9.2 8.7 8.1 5.3 4.8 4.8 4.8 4.8 4.1 2.0 0.5 0.0 9.7.8 97.2 AVG 21.4 18.8 18.6 16.6 16.1 16.6 16.1 16.6 16.1 16.6 1	## 39 33 38 26 26 21 26 6 15 16 19 23 6 8 11 10 5 8 2 2 0 0 127 118 48 38 33 33 31
Hinrich Deng Deng Nocioni Songalla Duhon Swegalla Duhon Swegalla Duhon Harrington Pargo T. Thomas Basden J. Thomas Basden J. Thomas Control J. Thomas Contro	81-81 78-56 82-43 66-44 79-50 79-50 79-50 79-50 79-50 79-50 79-50 79-50 79-50 79-50 79-50 79-50 79-50 79-70	2955 2504 2239 2155 2152 2121 2122 2121 2121 2121 212	451-1078 442-954 442-954 442-954 442-954 491 215-538 200-444 160-283 121-247 135-273 109-292 6-16 15-37 24-61 16-26 1-5 10-19 3-6 1-1 0-2 3004-6737 2773-6515 ULLS FINJ F6-F6A 609-1338 630-1218 475-1061 273-584 197-483 192-424 170-418 134-282	.418 .463 .461 .400 .450 .450 .450 .491 .495 .495 .495 .495 .495 .495 .495 .495	126-341 21-78 93-238 2-5 100-278 0-0 0-1 1-1 0-0 39-103 1-6 1-7 9-33 0-0 1-4 0-0 0-0 0-0 0-0 560-1477 501-1428 766-2007 140-337 80-209 88-245 1-5	.370 .269 .391 .400 .000 .1000 .1000 .379 .167 .143 .273 	256-314 207-276 204-242 94-115 117-143 133-204 97-193 23-38 77-123 17-21 0-0 8-10 2-5 4-13 2-2 8-14 0-0 0-0 1452-1967 1921-2472 EULAR S FF-FS 380-440 279-359 237-284 123-145 76-101	.815 .750 .843 .817 .818 .652 .503 .605 .826 .826 .810800 .400 .571	29 127 89 76 28 118 265 44 54 8 0 7 7 4 8 8 0 12 4 1 1 8 906 881	259 389 411 170 170 192 232 449 96 100 53 4 21 19 21 3 27 4 0 3 2602 2541	288 516 500 246 220 350 714 440 154 61 4 28 23 29 3 3 39 8 1 1 4 350 8 3 1 4 28 3 3 3 3 3 3 3 3 3 3 3 3 3 3 3 3 3 3	514 147 117 88 373 59 81 20 39 94 2 8 13 7 1 1 0 0 0 1 1804 1652	251-4 128-1 252-3 157-2 152-0 209-4 298-14 92-0 131-1 57-1 1-0 20-0 21-0 3-0 20-0 2-0 20-3 2-0 2-0 2-0 2-0 2-0 2-0 2-0 2-0 2-0 2-0	94 72 40 35 70 19 41 14 7 24 0 9 6 6 1 0 0 0 0 1 5 5 7 8 6 8 1 9 8 6 8 1 9 8 8 8 8 8 8 8 8 8 8 8 8 8 8 8 8 8	188 105 120 85 117 95 123 34 61 61 1 9 11 5 1 1 7 0 0 1 1224 1228	21 50 52 16 3 66 104 16 13 3 2 1 1 2 2 1 1 3 3 0 0 0 345 420 8 BLK 17 48 23	1284 1112 1063 568 647 533 417 274 13 39 59 36 5 2 8 8 2 7 7 9 8 8 8 7 7 7 8 8 8 8 7 7 8 8 8 8 8	15.9 14.3 13.0 9.2 8.7 8.1 5.3 4.9 4.8 4.8 4.3 2.1 1.7 1.3 0.9 0.5 0.0 0.9 97.8 97.2	33 28 26 21 26 24 15 16 19 23 6 8 11 10 5 8 2 2 0 0 127 118
Deng Nocioni Nocioni Songaila Duhon Sweetney Chandler Allen Harrington Pargo Piatkowski Schenscher Graham J. Thomas (TOI J. Thomas (CHI Holcomb Livingston BULLS OPPONENTS (49-33) PLAYER Gordon Deng Hillinrich Nocioni Duhon Thomas Allen Sweetney Griffin Khryapa Barrett BULLS OPPONENTS (33-49)	78-568 82-43 62-7 74-38 66-44 79-50 54-20 72-23 57-0 3-0 19-0 29-1 20-0 4-0 5-0 82 82 82 CHICL 64-8 82-82 83-81 78-93 77-77 72-44 60-1 71-4 48-0	2604 2239 1329 2155 2155 2157 2167 2170 624 646 646 32 144 200 200 26 1150 26 11905 1905 2704 203 204 204 205 205 2192 2192 2192 2192 2192 2192 2192 219	442-954 383-831 236-491 215-538 200-444 160-283 121-247 135-273 109-282 6-16 15-37 24-61 16-26 1-5 10-19 3-6 1-1 0-2 3004-6737 2773-6515 ULLS FINU F6-F6A 609-1338 630-1218 475-1061 197-483 192-424 170-448 134-282	.463 .461 .481 .490 .450 .565 .490 .373 .375 .405 .526 .526 .500 .000 .000 .000 .000 .000 .000 .00	21-78 93-238 2-5 100-278 0-0 0-1 1-1 0-0 39-103 1-6 1-7 9-33 0-0 1-4 0-0 0-0 0-0 560-1477 501-1428 06-200 3F6-F6A 155-375 1-7 140-337 80-209 88-245 1-5	.269 .391 .400 .360 .000 1.000 .379 .167 .250 	207-276 204-242 94-115 107-143 133-204 97-193 23-38 77-123 17-21 0-0 2-5 4-13 2-2 8-14 0-0 0-0 1452-1967 1921-2472 FT-FTA 380-440 279-359 237-284 123-145 76-101	.750 .843 .817 .818 .552 .503 .605 .626 .810	127 89 76 28 118 265 44 54 8 0 7 7 4 8 8 0 12 4 1 1 1 906 881	389 411 170 192 232 449 96 100 53 4 21 19 21 3 27 4 0 3 2602 2541	516 500 246 220 350 714 140 154 61 4 28 23 3 39 8 1 4 3508 3422	147 117 88 373 59 81 20 39 4 2 8 13 7 1 0 0 1 1884 1652	128-1 252-3 157-2 209-4 298-14 92-0 131-1 1-0 17-0 20-0 35-0 3-0 2-0 6-0 2038-32 1883-22	72 40 35 70 19 41 14 7 7 24 0 9 6 6 1 0 0 0 0 1 5 5 8 7 8 8 8 8 8 8 8 8 8 8 8 8 8 8 8 8	105 120 85 117 95 123 34 61 61 1 1 5 5 1 7 0 0 1 1 1224 1 1228	50 52 16 3 56 104 16 13 2 1 1 2 1 1 3 0 0 0 0 0 0 0 0 4 4 4 4 6 6 1 7 4 7 4 7 4 7 8 7 8 7 8 7 8 7 8 7 8 7 8	1112 1063 5688 647 533 417 266 347 774 13 39 59 36 6 5 2 8 8 9 7 968 7 7 968	14.3 13.0 9.2 8.7 8.1 5.3 4.9 4.8 4.8 4.3 2.1 1.7 1.3 0.9 0.5 0.0 97.8 97.2	28 26 21 26 24 15 16 19 23 6 8 11 10 5 8 2 2 2 0 0 127 118
locioni Songaila Juhon Sowetney Shandler Allen Adrington Pargo I. Thomas Basden Platkowski Schenscher Sraham I. Thomas (CHI documb I-Vingston Bulls PPPONENTS (49-33) PLAYER Bordon Bullace Brown Thomas Bullas Sefolosha Wallace Sefolosha Sewetney Sriffin Ghryapa Barett Bulls Supponents (33-49)	82-43 62-7 74-38 66-44 79-50 54-20 57-2 3-0 19-0 29-1 20-0 3-0 11) 22-0 4-0 5-0 82 82 82 EHICCI 82-82 82-82 83-83 77-77 77-74 77-74 77-74 77-74 46-0 46-0 46-0 46-0 46-0 46-0 46-0 46-	2239 3299 3292 2155 1222 2121 7011 824 646 32 149 20 150 26 119 1905 22 19905 20 21 22 2704 20 20 20 20 1905 20 20 20 20 20 20 20 20	383-831 236-491 215-538 200-444 160-283 121-247 135-273 109-282 6-16 15-37 24-61 16-26 1-5 101-19 3-6 1-1 0-2 3004-6737 2773-6515 ULLS FINI FG-FGA 609-1338 630-1218 475-1061 197-483 192-424 170-418 134-282	.461 .481 .400 .565 .490 .495 .373 .375 .405 .393 .615 .526 .500 .446 .426 .426 .517 .448 .457 .448 .467 .448 .467 .448 .467 .448 .467 .448 .467 .468 .469 .469 .469 .469 .469 .469 .469 .469	93-238 2-5 100-278 0-0 0-1 1-1 0-0 39-103 1-6 1-7 9-33 0-0 1-4 0-0 0-0 0-0 0-0 560-1477 501-1428 06-200 376-76A 155-375 1-7 140-337 80-209 88-245 1-5	.391 .400 .360 .000 1.000 .379 .167 .273 .250 	204-242 94-115 117-143 133-204 97-193 23-38 77-123 17-21 0-0 8-10 2-5 4-13 2-2 8-14 0-0 0-0 1452-1967 1921-2472 FT-FTA 380-440 279-359 237-284 123-145 76-101	.843 .817 .818 .652 .605 .626 .810 .800 .400 .308 1.000 .571 	89 76 28 118 265 44 54 8 0 7 4 8 0 12 4 1 1 906 881 N OFF 35 148 32	411 170 192 232 449 96 100 53 4 21 19 21 3 27 4 0 3 2 2602 2 541	500 246 220 350 714 140 154 61 4 28 23 3 39 8 1 4 3508 3422	117 88 373 59 81 20 39 94 2 8 13 7 1 0 0 1 1880 4 1652	252-3 157-2 152-0 209-4 298-14 92-0 131-1 1-0 17-0 20-0 20-0 35-0 3-0 2-0 6-0 2038-32 1883-22	40 35 70 19 41 14 7 24 0 9 6 6 1 0 0 0 0 1 508 611 64 97	120 85 117 95 123 34 61 61 1 5 5 1 7 0 0 1 1 1224 1228	52 16 3 56 104 16 13 2 1 1 2 1 1 2 1 3 3 0 0 0 0 0 3 345 420 0 0 0 0 0 0 0 0 0 0 0 0 0 0 0 0 0 0	1063 568 647 533 417 266 347 274 13 39 9 59 36 5 2 2 8 8020 7968	13.0 9.2 8.7 8.1 8.3 4.9 4.8 4.8 4.3 2.1 2.0 0.5 97.8 97.2	26 21 26 24 15 16 19 23 6 8 11 10 5 8 2 2 2 0 127 118
Songaila Duhon Duhon Sweetney Chandler Allen Harrington Pargo I. Thomas Basden Platkowski Schenscher Graham Platkowski Schenscher Graham J. Thomas (CHI J. Thomas	62-7 74-38 66-44 79-50 54-20 72-23 3-0 19-0 29-1 20-0 3-0 19-0 4-0 5-0 4-0 5-0 82 82 CHICCI 6-63 82-82 80-80 77-77 78-30 77-47 78-4 60-1 71-4 4-6	1329 2155 1222 2121 1 701 824 646 632 141 228 149 20 150 26 11 22 19905 19905 290 10 10 20 10 10 20 10 10 20 10 10 10 20 10 10 10 10 10 10 10 10 10 10 10 10 10	236-491 215-538 200-444 160-283 121-247 135-273 109-282 6-16 15-37 24-61 16-26 1-5 10-19 3-6 1-1 0-2 3004-6737 2773-6515 ULLS FINU 609-1338 630-1218 475-1061 197-483 192-424 170-418 134-282	.481 .400 .450 .495 .495 .373 .375 .375 .393 .393 .393 .526 .526 .500 .1000 .446 .426 .426 .426 .446 .446 .446 .446	2-5 100-278 0-0 0-1 1-1 0-0 39-103 1-6 1-7 9-33 0-0 1-4 0-0 0-0 0-0 0-0 0-0 560-1477 561-1428 366-2007 376-76A 155-375 1-7 140-337 80-209 88-245 1-5	.400 .360	94-115 117-143 133-204 97-193 23-38 77-123 17-21 0-0 8-10 0-0 2-5 4-13 2-2 8-14 0-0 0-0 0-0 1452-1967 1921-2472 EULAR S FT-FTA 380-440 279-359 237-284 123-145 76-101	.817 .818 .652 .503 .605 .626 .810 .800 .400 .308 1.000 .571 	76 28 118 265 44 54 8 0 7 7 4 8 8 0 12 4 1 1 906 881	170 192 232 449 96 100 53 4 21 19 21 3 27 4 0 3 2 202 2 541	246 220 350 714 140 154 61 4 28 23 3 39 8 1 4 3508 3422	888 373 59 81 20 39 94 2 8 13 7 1 1 0 0 1 1804 1652	157-2 152-0 209-4 298-14 98-0 131-1 57-1 1-0 20-0 21-0 35-0 35-0 6-0 2038-32 21883-22	35 70 19 41 14 7 24 0 9 6 1 0 0 0 0 1 508 611	85 117 95 123 34 61 61 1 5 1 7 0 0 1 1 1224 1228	16 3 56 104 16 13 2 1 1 2 2 1 1 3 3 0 0 0 3 345 420 BLK 17 48 23	568 647 533 417 542 545 545 545 545 545 545 545 545 545	9.2 8.7 8.1 5.3 4.8 4.8 4.8 2.1 2.0 1.8 1.7 1.3 0.9 0.5 0.9 77.2 21.4 1.88 1.66 1.61 1.61	21 26 24 15 16 19 23 6 8 11 10 5 8 2 2 2 0 127 118
Duhon Sweetney Chandler Allen Harrington Pargo T. Thomas Basden Platkowski Schenscher Graham J. Thomas (CHI Holcomb Livingston Bulls Depronents (49-33) PLAYER Gordon Deling Hinrich Nocioni Duhon Wallace Brown Thomas Allen Sefelolisha Sweetney Griffin Khryapa Barrett Bulls Depronents (433-49)	74-38 66-440 79-50-50 91-90 91	2155 1222 2121 1701 824 646 32 149 20 150 26 11 22 19905 4GO B 10 2704 2704 19966 19966 638	215-538 200-444 160-283 210-247 135-273 109-292 6-16 15-37 24-61 16-26 1-5 10-19 3-6 1-1 0-2 3004-6737 2773-6515 ULLS FINU FG-F6A 609-1338 630-1218 475-1061 475-1061 197-488 192-424 170-448 134-282	.400 .450 .565 .490 .373 .375 .405 .500 .500 .000 .446 .426 .500 .446 .426 .507 .448 .457 .448 .467 .448 .467 .448 .467 .448 .467 .468 .478 .478 .478 .478 .478 .478 .478 .47	100-278 0-0 0-1 1-1 0-0 39-103 1-6 1-7 9-33 0-0 1-4 0-0 0-0 0-0 0-0 560-1477 501-1428 06-200 376-76A 155-375 1-7 140-337 80-208 88-245 1-5	.360	117-143 133-293 23-38 77-123 17-21 0-0 8-10 2-5 4-13 2-2 8-14 0-0 0-0 1452-1967 1921-2472 EULAR S FT-FTA 380-440 279-359 237-284 123-145 76-101	.818 .652 .503 .605 .626 .826 .820 .400 .308 1.000 .571738 .777 .864 .777 .864 .777 .864 .835 .848	28 118 265 44 54 8 8 0 7 7 4 8 8 0 112 4 1 1 906 881	192 232 449 96 100 53 4 21 19 21 3 27 4 0 3 2602 2541	220 350 714 140 154 61 4 28 23 3 29 3 3 39 8 1 4 3508 3 422	373 59 81 20 39 94 2 8 8 13 7 1 1 0 0 1 1 804 1652	152-0 209-4 298-14 92-0 131-1 1-0 17-0 20-0 21-0 35-0 3-0 3-0 6-0 2038-32 1863-22	70 19 41 14 7 24 0 9 6 1 0 0 0 0 1 508 611	117 95 123 34 61 61 1 9 11 5 0 0 1 1 1224 1228	3 56 104 16 13 2 2 1 1 2 2 1 1 3 3 0 0 0 3 345 420 BLK 17 48 23	647 533 417 266 347 274 13 39 59 36 5 28 6 2 0 7968 PTS 1753 1540 1327	8.7 8.1 5.3 4.9 4.8 4.8 4.3 2.1 2.0 0.1 8 1.7 1.3 0.9 0.5 5 0.0 97.8 97.2	26 24 15 16 19 23 6 8 11 10 5 8 2 2 2 0 127 118
Sweetney Chandler Allen Allen Allen Allen Allen Alerrington Pargo Platkowski Schenscher Sraham I. Thomas (Chil Holomb Livingston Bulls Deponents (49-33) PLAYER Bordon Bulls Bordon Bullace Brown Thomas Allen Sweetney Briffin Khryapa Barrett Bulls	66-44 79-50 54-20 72-23 57-0 3-0 19-0 29-1 20-0 3-0 3-0 4-0 5-0 82-82 82-5 82-82 82-82 82-82 83-83 77-77 77-49 72-4 46-0 1-4 48-0	1222 2121 7011 824 646 32 1411 228 149 20 150 266 11 22 19905 19905 2704 2007 1456 668 638	200-444 160-283 121-283 121-283 169-282 6-16 15-37 24-61 16-26 1-5 10-19 3-6 1-1 0-2 3004-6737 2773-6515 ULLS FINU FG-FGA 609-1338 630-1218 475-1061 197-483 192-424 170-448 134-282	.450 .565 .490 .495 .373 .375 .405 .393 .615 .526 .500 .000 .000 .446 .426 .517 .448 .467 .488 .467 .488 .467 .488 .467 .488 .487 .488 .488 .488 .488 .488 .48	0-0 0-1 1-1 0-0 39-103 1-6 1-7 9-33 0-0 1-4 0-0 0-0 0-0 0-0 0-0 550-1477 501-1428 06-2002 3FG-FGA 155-375 1-7 140-337 80-209 88-245 1-5		133-204 97-193 23-38 23-38 17-21 0-0 8-10 2-5 4-13 2-2 8-14 0-0 0-0 1452-1967 1921-2472 FT-FTA 380-440 279-359 237-284 123-145 76-101	.652 .503 .805 .826 .810 .800 .308 1.000 .571 	118 265 44 54 8 8 0 7 7 4 8 8 0 12 4 1 1 906 881 OFF 35 148 32	232 449 96 100 53 4 21 19 21 3 3 27 4 0 3 2602 2541	350 714 140 154 61 4 28 23 29 3 3 39 8 1 4 3508 3422	59 81 20 39 94 2 8 13 7 1 1 0 0 1 1804 1652	209-4 298-14 92-0 131-1 1-0 17-0 20-0 21-0 35-0 3-0 2-0 6-0 2038-32 1883-22	19 41 14 7 24 0 9 6 1 0 0 0 0 1 508 611	95 123 34 61 61 1 9 11 5 1 7 7 0 0 1 1224 1228	566 1044 166 133 2 2 1 1 2 2 1 1 3 3 0 0 0 0 0 345 420 BLK 17 48 23	533 417 266 347 274 13 39 59 36 5 28 8020 7968	8.1 5.3 4.9 4.8 4.8 4.3 2.1 2.0 1.8 1.7 1.3 0.9 0.5 0.0 97.8 97.2	24 15 16 19 23 6 8 11 10 5 8 2 2 0 127 118
Chandler Allen Alarington Pargo T. Thomas Bassden Platkowski Schenscher Graham Platkowski Schenscher Graham Platkowski Schenscher Graham Platkowski Schenscher Braham Platkowski Schenscher Braham Platkowski Schenscher Braham Platkowski Schenscher Braham Braham Bullts Depponents (49-33) PLAYER Bordon Deng Deng Deng Deng Bullts Bordon Bollen Bordon Bollen Bordon Bollen Bordon Bollen Bollen Bordon Bollen Bordon Bollen Bordon Bollen Bol	79-50 54-20 72-23 57-0 3-0 19-0 19-0 29-1 20-0 3-0 5-0 5-0 82 82 82 CHICL 6-63 82-52 82-53 82-53 83-78 78-30 77-77 72-49 72-4 60-1 1-1 4-60 1-1 4-60 5-4 60 5-4 60 1-1 4-6 60 1-1 4-6 60 1-1 4-6 60 1-1 4-6 60 1-1 4-6 60 1-1 4-6 60 1-1 4-6 60 1-1 4-6 60 1-1 4-6 60 1-1 4 4 60 1-1 4 60 1-1 4 60 1	2121 701 824 646 32 141 228 199 20 150 26 11 22 199 25 199 27 19 19 19 19 19 19 19 19 19 19 19 19 19	160-283 121-247 135-273 109-292 6-16 15-37 109-292 6-16 15-37 10-19 3-6 1-1 0-2 3004-6737 2773-6515 ULLS FINU FG-FGA 475-1061 197-483 192-424 170-418 134-282	.565 .490 .495 .373 .375 .405 .393 .615 .200 .000 .000 .000 .000 .000 .446 .426 .517 .448 .467 .483 .467 .405 .446 .446	0-1 1-1 0-0 39-103 1-6 1-7 9-333 0-0 1-4 0-0 0-0 0-0 0-0 5 50 -1 427 5 50 -1 428 36 - 200 15-375 1-7 140-337 80-209 88-245 1-5	1,000 379 167 143 273 250 379 .351 7 REG PCT 413 .415 .383 .359	97-193 23-38 77-123 17-21 0-0 8-10 2-5 4-13 2-2 8-14 0-0 0-0 1452-1967 1921-2472 EULAR S FF-FA 380-440 279-359 237-284 123-145 76-101	.503 .605 .626 .810 	265 44 54 8 0 7 4 4 1 1 906 881 N OFF 35 148 32	449 96 100 53 4 21 19 21 3 27 4 0 3 2602 2541 DEF 223 431 242	714 140 154 61 4 28 23 29 3 3 39 8 1 4 4 3508 3422	81 20 39 94 2 8 13 7 1 1 0 0 1 1804 1652	298-14 92-0 131-1 57-1 1-0 17-0 20-0 21-0 3-0 35-0 3-0 2-0 2038-32 1883-22	41 14 7 24 0 9 6 1 0 0 0 0 0 1 508 611	123 34 61 61 1 9 11 5 1 7 7 0 0 1 1224 1228	104 16 13 2 1 2 1 1 3 0 0 0 0 0 0 0 0 3 3 4 2 4 2 1 1 1 3 4 1 1 1 1 1 1 1 1 1 1 1 1 1 1 1	417 266 347 274 13 39 59 36 5 28 6 6 2 2 7968	5.3 4.9 4.8 4.8 4.3 2.1 2.0 1.8 1.7 1.3 0.9 0.5 0.0 97.8 97.2 21.4 18.8 16.6 14.1	15 16 19 23 6 8 11 10 5 8 2 2 0 0 127 118 48 38 33
Allen Harrington Pargo T. Thomas Basden T. Thomas Basden T. Thomas Basden T. Thomas Children T. Thomas (Children T. Thomas Children T. Thomas Sweetney Griffin (Thomas Sweetney Griffin Thomas Sweetney Griffin Thomas Sweetney Griffin (Thomas Sweetney Thomas Thoma	54-20 72-23 57-0 3-0 19-0 29-1 20-0 3-0 3-0 3-0 3-0 3-0 5-0 5-0 82 82 82 82-81 82-82 80-80 53-31 78-30 77-77 77-44 48-0	701 824 646 32 449 20 150 266 11 19905 266 11 283905 2704 2704 29 3071 4566 638	121-247 135-273 109-282 6-16 15-37 24-61 16-26 1-5 10-19 3-6 1-1 0-2 3004-6737 2773-6515 ULLS FINA 609-1338 630-1218 475-1061 197-484 197-484 197-484 197-484 197-484 197-484 197-484 197-484 194-282	.490 .495 .373 .375 .405 .526 .500 .526 .500 .000 .446 .426 .517 .448 .457 .448 .467 .408 .408 .407	1-1 0-0 39-103 1-6 1-7 9-33 0-0 1-4 0-0 0-0 0-0 0-0 0-0 0-0 560-1477 501-1428 06-2000 376-764 155-375 1-7 140-337 80-209 88-245 1-5	1,000 379 167 143 273 250 379 .351 7 REG PCT 413 .415 .383 .359	23-38 77-123 17-21 0-0 8-10 2-5 4-13 2-2 8-14 0-0 0-0 0-1 1452-1967 1921-2472 EULAR S. FT-FTA 380-440 279-359 237-284 123-145 76-101	.605 .626 .810 .800 .400 .308 1.000 .571 	44 54 8 0 7 7 4 4 8 0 12 4 1 1 1 906 881 OFF 35 148 32	96 100 53 4 21 19 21 3 27 4 0 3 2602 2541 DEF 223 431 242	140 154 61 4 28 23 29 3 3 39 8 1 4 4 3508 3422	20 39 94 2 8 13 7 1 1 0 0 1 1804 1652	92-0 131-1 57-1 1-0 20-0 20-0 3-0 35-0 35-0 2-0 6-0 2038-32 1883-22	14 7 24 0 9 6 6 1 0 0 0 0 1 508 611 64 97	34 61 61 1 9 11 5 5 1 7 0 0 1 1224 1228	16 13 2 2 1 1 2 2 1 1 3 3 0 0 0 0 0 0 0 0 0 0 0 0 0 0 0 0	266 347 274 13 39 59 36 5 5 28 6 6 2 2 0 8020 7968 1753 1540 1327	4.9 4.8 4.8 4.3 2.1 2.0 1.8 1.7 1.3 0.9 0.5 0.0 97.8 97.2 AVG 21.4 18.8 16.6 14.1	16 19 23 6 8 11 10 5 8 2 2 2 0 127 118
Harrington Pargo Pargo Targo Targo Platkowski Schewski Sc	72-23 57-0 3-0 19-0 29-1 20-0 30-0 170 22-0 4-0 5-0 82 82 82 CHIC 6-65 82-51 83 78-30 72-4 60-1 77-74 48-0	824 646 32 141 228 20 150 26 11 22 19905 19905 19905 2704 23071 10 2839 1406 1906 2697 1456 668	135-273 109-282 6-16 15-37 24-61 16-26 10-19 3-6 1-1 0-2 3004-6737 2773-6515 ULLS FINU FG-FGA 609-1338 630-1218 475-1061 475-1061 197-483 192-424 170-448 134-282	.495 .373 .375 .405 .393 .615 .200 .526 .500 .1000 .446 .426 .426 .517 .448 .467 .448 .467	0-0 39-103 1-6 1-7 9-33 0-0 1-4 0-0 0-0 0-0 560-1477 501-1428 06-200 376-76A 155-375 1-7 140-337 80-209 88-245 1-5		77-123 17-21 0-0 8-10 2-5 4-13 2-2 8-14 0-0 0-0 0-0 1452-1967 1921-2472 EULAR S FT-FTA 380-440 279-359 237-284 123-145 76-101	.626 .810 .800 .400 .308 1.000 .571 	54 8 0 7 4 8 0 12 4 1 1 1 906 881 0 0 12 4 1 1 1 1 0 1 1 1 1 1 1 1 1 1 1 1 1 1 1 1 1 1 1 1	100 53 4 21 19 21 3 27 4 0 3 2602 2541	154 61 4 28 23 29 3 39 8 1 4 3508 3422	39 94 2 8 8 13 7 1 1 0 0 1 1804 1652	131-1 57-1 1-0 17-0 20-0 21-0 3-0 35-0 2-0 6-0 2038-32 1883-22	7 24 0 9 6 1 0 0 0 0 0 1 508 611	61 61 1 9 9 11 11 5 5 1 1 7 7 0 0 1 1 1224 1228 153	13 2 2 1 2 2 1 3 3 0 0 0 0 0 0 345 420 BLK 17 48 23	347 274 13 39 59 36 5 28 6 2 0 8020 7968 1753 1540 1327	4.8 4.8 4.3 2.1 2.0 1.8 1.7 1.3 0.9 0.5 0.0 97.8 97.2 4VG 21.4 18.8 16.6 14.1	19 23 6 8 8 11 10 5 8 2 2 2 0 127 118
Pargo T. Thomas Basden Platkowski Schenscher Graham J. Thomas (CHI J. Thomas BULLS OPPONENTS (49-33) PLAYER Gordon Deng Hinrich Nocioni Duhon Wallace Brown Thomas Allen Seventney Griffin Khryapa Barrett BULLS OPPONENTS	57-0 3-0 19-0 19-0 29-1 20-0 3-0 17) 22-0 82 82 82 82 82 82 82 82 82 82 82 83 82 82 83 82 83 83 83 83 83 84 86 86 86 86 86 86 87 87 87 84 86 86 86 86 86 86 86 86 86 86 86 86 86	646 32 141 228 149 20 150 26 11 22 19905 19905 2704 1966 638	109-292 6-16 15-37 24-61 16-26 1-5 10-19 3-6 1-1 0-2 3004-6737 2773-6515 ULLS FINI FG-FGA 609-1338 630-1218 475-1061 197-483 192-424 170-418 134-282	.373 .375 .405 .393 .615 .200 .526 .500 .000 .446 .426 .426 .517 .455 .517 .448 .467 .408 .403 .403 .403 .404 .404 .404 .404 .404	39-103 1-6 1-7 9-33 0-0 1-4 0-0 0-0 0-0 0-0 560-1477 501-1428 D6-200 3FG-FGA 155-375 1-7 140-337 80-209 88-245 1-5	.167 .143 .273 .250 .379 .351 .379 .351 .413 .415 .383 .359	17-21 0-0 8-10 2-5 4-13 2-2 8-14 0-0 0-0 1452-1967 1921-2472 EULAR S FT-FTA 380-440 279-3284 123-145 76-101	.810 	8 0 7 7 4 8 8 0 0 12 4 1 1 1 906 881	53 4 21 19 21 3 27 4 0 3 2602 2541	61 4 28 23 3 39 8 1 4 3508 3422	94 2 8 13 7 1 1 0 0 1 1804 1652	57-1 1-0 17-0 20-0 21-0 3-0 35-0 2-0 6-0 2038-32 1883-22 PF-DQ 252-1 167-1	24 0 9 6 1 0 0 0 0 0 1 508 611	61 1 9 11 5 1 7 7 0 0 1 1224 1228	2 1 2 1 3 3 0 0 0 0 0 0 345 420 BLK 17 48 23	274 13 39 59 36 5 28 6 2 0 8020 7968 1753 1540 1327	4.8 4.3 2.1 2.0 1.8 1.7 1.3 0.9 0.5 0.0 97.8 97.2 AVG 21.4 18.8 16.6 14.1	23 6 8 11 10 5 8 2 2 0 127 118
T. Thomas Basden Basden Jirikowski Schenscher Graham J. Thomas (OHI J. Thomas (OHI Holcomb Livingston BULIS DOPPONENTS (49-33) PLAYER Gordon Deng Hilnrich Nocioni Duhon Wallace Brown Thomas Allen Sweetney Griffin Sweetney Griffin BULIS DOPPONENTS (33-49)	3-0 19-0 29-1 20-0 3-0 11) 22-0 4-0 5-0 82 82 82-5 82-82 80-80 53-31 78-30 72-4 60-1 71-4 48-0	32 141 228 149 20 150 26 11 22 19905 19905 4AGO B 2004 2704 23071 1506 2697 14566 638	6-16 15-37 24-61 16-26 1-5 10-19 3-6 1-1 0-2 3004-6737 2773-6515 ULLS FINU F6-F6A 609-1338 630-1218 475-1061 273-584 197-483 192-424 170-418	.375 .405 .393 .615 .200 .526 .500 .000 .000 .446 .426 PCT .455 .517 .448 .448 .448 .448 .448 .453 .407	1-6 1-7 9-33 0-0 1-4 0-0 0-0 0-0 0-0 560-1477 501-1428 06-2002 155-375 1-7 140-337 80-208 88-245	.167 .143 .273 .250 .379 .351 .379 .351 .413 .415 .383 .359	0-0 8-10 2-5 4-13 2-2 8-14 0-0 0-0 0-0 1452-1967 1921-2472 EULAR S FT-FTA 380-440 279-359 237-284 123-145 76-101		0 7 7 4 8 8 0 12 4 4 1 1 1 906 881	21 19 21 3 27 4 0 3 2602 2541 DEF 223 431 242	4 28 29 3 3 39 8 1 4 3508 3422	2 8 13 7 1 1 0 0 1 1804 1652	1-0 17-0 20-0 21-0 3-0 35-0 2-0 6-0 2038-32 1883-22 PF-DQ 252-1 167-1	0 9 6 1 0 0 0 0 1 508 611 57L 64 97	1 9 9 11 5 5 1 7 7 0 0 1 1224 1228 70 249 153	1 2 2 1 1 3 3 0 0 0 0 0 0 345 420 BLK 17 48 23	13 39 59 36 5 28 6 2 0 8020 7968 1753 1540 1327	4.3 2.1 2.0 1.8 1.7 1.3 0.9 0.5 0.0 97.8 97.2 AVG 21.4 18.8 16.6 14.1	6 8 8 11 10 5 5 8 2 2 2 0 1227 118 48 38 33
Basden Piarkowski Schenscher Graham J. Thomas (Tol) J. Thomas (Tol) J. Thomas (Tol) Holcomb Livingston BULLS OPPONENTS (49-33) PLAYER Gordon Deng Hillinrich Nocioni Duhon Thomas Aleln Sefeown Thomas Aleln Sweetney Griffin Khryapa Barrett BULLS OPPONENTS	19-0 29-1 20-0 3-0 3-0 3-0 3-0 3-0 3-0 3-0 3-0 3-0	141 228 149 20 150 26 11 22 19905 19905 19905 4460 1906 1906 638	15-37 24-61 16-26 1-5 10-19 3-6 1-1 0-2 3004-6737 2773-6515 ULLS FINAL 609-1338 630-1218 475-1061 197-484 197-484 197-444 170-418 134-282	.405 .393 .615 .200 .526 .500 .000 .000 .446 .426 PCT .455 .517 .448 .448 .448 .448 .448 .448 .448 .44	1-7 9-33 0-0 1-4 0-0 0-0 0-0 0-0 560-1477 501-1428 06-2000 366-60 155-375 1-7 140-337 80-20 88-245 1-5	.143 .273 .250 	8-10 2-5 4-13 2-2 8-14 0-0 0-0 1452-1967 1921-2472 EULAR S FT-FTA 380-440 279-352 237-284 123-145 76-101	.800 .400 .308 1.000 .571 .738 .777 EASO PCT .864 .777 .835	7 4 8 8 0 0 12 4 1 1 1 906 881	21 19 21 3 27 4 0 3 2602 2541 DEF 223 431 242	28 23 29 3 39 8 1 4 3508 3422	8 13 7 1 0 0 1 1804 1652 AST 296 204	17-0 20-0 21-0 3-0 35-0 3-0 2-0 6-0 2038-32 1883-22 PF-DQ 252-1 167-1	9 6 1 0 0 0 0 1 508 611 87L 64 97	9 11 5 1 7 0 0 1 1224 1228	2 1 3 0 3 0 0 0 345 420 17 48 23	39 59 36 5 28 6 2 0 8020 7968 1753 1540 1327	2.1 2.0 1.8 1.7 1.3 0.9 0.5 0.0 97.8 97.2 AVG 21.4 18.8 16.6 14.1	8 11 10 5 8 2 2 2 0 127 118 48 38 33
Piatkowski Schenscher Graham J. Thomas (TOI J. Thomas (CHI Holomb Livingston Livingston BULLS OPPONENTS (49-33) PLAYER Gordon Deng Hilnrich Nocioni Duhon Wallace Brown Thomas Allen Seventney Griffin Khryapa Barrett BULLS OPPONENTS (33-49)	29-1 20-0 3-0 17 22-0 4-0 5-0 82 82 82 82 80-88 82-51 82-82 80-88 53-31 77-77 72-49 72-4 60-1 71-4 48-0	228 149 20 150 26 11 22 19905 19905 2704 2 3071 10 2839 1406 1906 638	24-61 16-26 1-5 10-19 3-6 1-1 0-2 3004-6737 2773-6515 ULLS FINI FG-F6A 609-1338 630-1218 475-1061 273-564 197-483 192-424 170-418	.393 .615 .200 .526 .500 .000 .446 .426 .426 .517 .448 .467 .408 .453 .407	9-33 0-0 1-4 0-0 0-0 0-0 0-0 560-1477 501-1428 766-200 376-76A 155-375 1-7 140-337 80-209 88-245 1-5	273 250 250 379 351 413 143 415 383 359	2-5 4-13 2-2 8-14 0-0 0-0 0-0 1452-1967 1921-2472 EULAR S FT-FTA 380-440 279-359 237-284 123-145 76-101	.400 .308 1.000 .571 .738 .777 EASO PCT .864 .777 .835 .848	4 8 0 12 4 1 1 906 881 N O T2 4 7 1 1 906 881 1 84 1 84 1 84 1 84 1 84 1 84 1 84	19 21 3 27 4 0 3 2602 2541 DEF 223 431 242	23 29 3 39 8 1 4 3508 3422 707 258 579	13 7 1 0 0 1 1804 1652 AST 296 204	20-0 21-0 3-0 35-0 3-0 2-0 6-0 2038-32 1883-22 PF-DQ 252-1 167-1	6 1 0 0 0 1 508 611 57L 64 97	11 5 1 7 0 0 1 1224 1228 70 249 153	1 3 0 0 3 0 0 0 0 0 345 420 BLK 17 48 23	59 36 5 28 6 2 0 8020 7968 1753 1540 1327	2.0 1.8 1.7 1.3 0.9 0.5 0.0 97.8 97.2 AVG 21.4 18.8 16.6 14.1	11 10 5 8 2 2 2 0 127 118
Schenscher Graham J. Thomas (TOT) J. Thomas (CHI J. Thomas (CHI J. Thomas (CHI Holcomb Holcomb Holcomb Holcomb Holcomb BULLS OPPONENTS (49-33) PLAYER BORTON BURLS GORTON BURLS BORTON BURLS GORTON BORTON B	20-0 3-0 117 22-0 4-0 5-0 82 82 82-51 82-82 80-80 77-77 72-49 72-4 60-1 71-4 48-0	149 20 150 26 11 22 19905 19905 2704 2 3071 3 2839 1406 1906 638	16-26 1-5 10-19 3-6 1-1 0-2 3004-6737 2773-6515 ULLS FINJ F6-F6A 609-1338 630-1216 475-1061 273-584 197-483 192-424 170-418 134-282	.615 .200 .526 .500 1.000 .000 .446 .426 IL 200 PCT .455 .517 .448 .467 .408 .453 .407	0-0 1-4 0-0 0-0 0-0 0-0 560-1477 501-1428 06-200 3F6-F6A 155-375 1-7 140-337 80-208 88-245 1-5	.250 .250 .379 .351 7 REG PCT .413 .143 .415 .383 .359	4-13 2-2 8-14 0-0 0-0 0-0 1452-1967 1921-2472 FIFTA 380-445 279-359 237-284 123-145 76-101	.308 1.000 .571 .738 .777 EASO PCT .864 .777 .835 .848	8 0 12 4 1 1 1 906 881	21 3 27 4 0 3 2602 2541 DEF 223 431 242	29 3 39 8 1 4 3508 3422 707 258 579	7 1 0 0 1 1804 1652 AST 296 204	21-0 3-0 35-0 3-0 2-0 6-0 2038-32 1883-22 PF-DQ 252-1 167-1	1 0 0 0 1 508 611 87L 64 97	5 1 7 0 0 1 1224 1228 70 249 153	3 0 3 0 0 0 345 420 BLK 17 48 23	36 5 28 6 2 0 8020 7968 1753 1540 1327	1.8 1.7 1.3 0.9 0.5 0.0 97.8 97.2 AVG 21.4 18.8 16.6 14.1	10 5 8 2 2 0 127 118 48 38 33
Graham J. Thomas (Tot) J. Thomas (Tot) J. Thomas (CHI Holicomb Livingston BULLS DPPONENTS (49-33) PLAYER BORDON BORDON Wellace BORDON	3-0 3-0 10 22-0 4-0 5-0 82 82 82 82 82-51 82-82 80-80 53-31 78-30 77-77 72-49 72-44 71-44 48-0	20 150 26 11 22 19905 19905 19905 MIN 20 20 1906 1906 2697 1456 966 638	1-5 10-19 3-6 1-1 0-2 3004-6737 2773-6515 ULLS FINA FG-FGA 609-1338 630-1218 475-1061 273-564 197-483 192-424 170-418 134-282	.200 .526 .500 1.000 .000 .446 .426 IL 201 PCT .455 .517 .448 .467 .408 .453 .407	1-4 0-0 0-0 0-0 0-0 560-1477 501-1428 06-2000 3F6-F6A 155-375 1-7 140-337 80-209 88-245 1-5	.379 .351 7 REG PCT .413 .143 .415 .383 .359	2-2 8-14 0-0 0-0 0-0 1452-1967 1921-2472 SULAR S FT-FTA 380-440 279-359 237-284 123-145 76-101	1.000 .571 .738 .777 EASO .864 .777 .835 .848	0 12 4 1 906 881 N OFF 35 148 32	3 27 4 0 3 2602 2541 DEF 223 431 242	39 8 1 4 3508 3422 707 258 579	1 0 0 1 1804 1652 AST 296 204	3-0 35-0 2-0 6-0 2038-32 1883-22 PF-DQ 252-1 167-1	0 0 0 0 1 508 611 87L 64 97	1 7 0 0 1 1224 1228 70 249 153	0 3 0 0 0 345 420 BLK 17 48 23	5 28 6 2 0 8020 7968 1753 1540 1327	1.7 1.3 0.9 0.5 0.0 97.8 97.2 AVG 21.4 18.8 16.6 14.1	5 8 2 2 0 127 118 48 38 33
J. Thomas (TOI) J. Thomas (CHI Holcomb Livingston BULLS OPPONENTS (49-33) PLAYER Gordon Deng Hillinrich Nocioni Duhon Thomas Allen Sweetney Griffin Kkryapa Barrett BULLS OPPONENTS (33-49)	IT) 22-0 II) 7-0 4-0 5-0 82 82 0 CHICA 6-6S 82-81 82-82 80-80 53-31 78-30 77-77 72-49 72-49 72-4 60-1 71-4 48-0	150 26 11 22 19905 19905 19905 1906 2011 102839 1406 1906 2697 1456 966 638	10-19 3-6 1-1 0-2 3004-6737 2773-6515 ULLS FINA FG-F6A 609-1328 630-128 475-1061 273-584 197-483 192-424 170-418 134-282	.526 .500 1.000 .000 .446 .426 IL 201 PCT .455 .517 .448 .467 .408 .453 .407	0-0 0-0 0-0 0-0 560-1477 501-1428 06-2000 376-76A 155-375 1-7 140-337 80-209 88-245 1-5	.379 .351 7 REG PCT .413 .143 .415 .383 .359	8-14 0-0 0-0 0-0 1452-1967 1921-2472 SULAR S FT-FTA 380-440 279-359 237-284 123-145 76-101	.571 .738 .777 EASO PCT .864 .777 .835 .848	12 4 1 1 906 881 N OFF 35 148 32	27 4 0 3 2602 2541 DEF 223 431 242	39 8 1 4 3508 3422 707 258 579	1 0 0 1 1804 1652 AST 296 204	35-0 3-0 2-0 6-0 2038-32 1883-22 PF-DQ 252-1 167-1	0 0 1 508 611 STL 64 97	7 0 0 1 1224 1228 10 249 153	3 0 0 345 420 BLK 17 48 23	28 6 2 0 8020 7968 1753 1540 1327	1.3 0.9 0.5 0.0 97.8 97.2 AVG 21.4 18.8 16.6 14.1	8 2 2 0 127 118 HI 48 38 33
J. Thomas (CHI Holicomb Holico	## 10 7-0 4-0 5-0 ## 2 ## 2 ## 2 ## 2 ## 2 ## 2 ## 2 ##	26 11 22 19905 19905 4GO B : MIN 2704 2 3071 0 2839 1406 1906 2697 1456 966 638	3-6 1-1 0-2 3004-6737 2773-6515 ULLS FIND FG-FGA 609-1338 630-1216 475-1061 273-584 197-483 192-424 170-418 134-282	.500 1.000 .000 .446 .426 1L 200 PCT .455 .517 .448 .467 .408 .453 .407	0-0 0-0 0-0 560-1477 501-1428 06-2000 3FG-FGA 155-375 1-7 140-337 80-209 88-245 1-5	.351 7 REG PCT .413 .143 .415 .383 .359	0-0 0-0 0-0 1452-1967 1921-2472 SULAR S FT-FTA 380-440 279-359 237-284 123-145 76-101	.738 .777 EASO PCT .864 .777 .835 .848	4 1 906 881 N OFF 35 148 32	4 0 3 2602 2541 DEF 223 431 242	8 1 4 3508 3422 707 258 579	0 0 1 1804 1652 AST 296 204	3-0 2-0 6-0 2038-32 1883-22 PF-DQ 252-1 167-1	0 0 1 508 611 S7L 64 97	0 0 1 1224 1228 70 249 153	0 0 345 420 BLK 17 48 23	6 2 0 8020 7968 PTS 1753 1540 1327	0.9 0.5 0.0 97.8 97.2 AVG 21.4 18.8 16.6 14.1	2 0 127 118 HI 48 38 33
Holcomb Livingston BULLS DPPONENTS (49-33) PLAYER Sordon Deng Hinrich Nocioni Duhon Wallace Brown Ithomas Allen Sweetney Griffin Kiryapa Barrett BULLS DPPONENTS (33-49)	4-0 5-0 82 82 82 6-65 82-51 82-82 80-80 53-31 78-30 77-77 72-49 60-1 71-4 48-0	11 22 19905 19905 19905 19905 19905 19905 19905 1906 1906 2697 1456 966 638	1-1 0-2 3004-6737 2773-6515 ULLS FINI FG-F6A 609-1338 609-1218 475-1061 273-584 197-483 192-424 170-418 134-282	1.000 .000 .446 .426 1L 20U PCT .455 .517 .448 .467 .408 .453 .407	0-0 0-0 560-1477 501-1428 06-2000 3FG-FGA 155-375 1-7 140-337 80-209 88-245 1-5	.351 7 REG PCT .413 .143 .415 .383 .359	0-0 0-0 1452-1967 1921-2472 SULAR S FT-FTA 380-440 279-359 237-284 123-145 76-101	.738 .777 EASO PCT .864 .777 .835 .848	1 906 881 N OFF 35 148 32	0 3 2602 2541 DEF 223 431 242	1 4 3508 3422 707 258 579	0 1 1804 1652 AST 296 204	2-0 6-0 2038-32 1883-22 PF-DQ 252-1 167-1	0 1 508 611 STL 64 97	0 1 1224 1228 1228 153	0 0 345 420 BLK 17 48 23	2 0 8020 7968 PTS 1753 1540 1327	0.5 0.0 97.8 97.2 AVG 21.4 18.8 16.6 14.1	2 0 127 118 HI 48 38 33
Livingston BUILS OPPONENTS (49-33) PLAYER Gordon Deng Hinrich Nocioni Duhon Wallace Brown Thomas All Sweetney Griffin Khryapa Barrett BUILS OPPONENTS	5-0 82 82 82 6-68 82-51 82-82 80-80 53-31 78-30 77-77 72-49 72-4 60-1 71-4 48-0	22 19905 19905 2704 2704 2 3071 2 2839 1406 1906 2697 1456 966 638	0-2 3004-6737 2773-6515 ULLS FIND F6-F6A 609-1338 630-1218 475-1061 273-584 197-483 192-424 170-418 134-282	.000 .446 .426 IL 200 PCT .455 .517 .448 .467 .408 .453 .407	0-0 560-1477 501-1428 06-2000 3FG-FGA 155-375 1-7 140-337 80-209 88-245 1-5	.351 7 REG PCT .413 .143 .415 .383 .359	0-0 1452-1967 1921-2472 FT-FTA 380-440 279-359 237-284 123-145 76-101	.738 .777 EASO PCT .864 .777 .835 .848	906 881 N OFF 35 148 32	3 2602 2541 DEF 223 431 242	3508 3422 707 258 579	1 1804 1652 AST 296 204	6-0 2038-32 1883-22 PF-DQ 252-1 167-1	508 611 57L 64 97	1 1224 1228 100 249 153	0 345 420 BLK 17 48 23	9020 7968 PTS 1753 1540 1327	0.0 97.8 97.2 AVG 21.4 18.8 16.6 14.1	0 127 118 HI 48 38 33
BULLS OPPONENTS (49-33) PLAYER Gordon Deng Hinrich Nocioni Duhon Wallace Brown Thomas Allen Sweetney Griffin Khryapa Barrett BULLS OPPONENTS	82 82 82 82-51 82-82 80-80 53-31 78-30 77-77 72-49 72-4 60-1 71-4 48-0	19905 19905 19905 4GO B 2001 2004 2007 1406 2007 1456 966 638	3004-6737 2773-6515 ULLS FIND F6-F6A 609-1338 630-1218 475-1061 273-584 197-483 192-424 170-418 134-282	.446 .426 PCT .455 .517 .448 .467 .408 .453 .407	560-1477 501-1428 76-2007 3FG-FGA 155-375 1-7 140-337 80-209 88-245 1-5	.351 7 REG PCT .413 .143 .415 .383 .359	1452-1967 1921-2472 SULAR S FT-FTA 380-440 279-359 237-284 123-145 76-101	.738 .777 EASO PCT .864 .777 .835 .848	906 881 N OFF 35 148 32	2602 2541 DEF 223 431 242	3508 3422 TOT 258 579	AST 296 204	2038-32 1883-22 PF-DQ 252-1 167-1	508 611 STL 64 97	1228 10 249 153	345 420 BLK 17 48 23	PTS 1753 1540 1327	97.8 97.2 AVG 21.4 18.8 16.6 14.1	127 118 HI 48 38 33
(49-33) PLAYER GORTON DENG BORTON DENG HIINTCH NOCIONI DUNON WAILACE BROWN THOMAS Allen SWeetney Griffin KITYAPA BARTEH BULLS OPPONENTS	82 CHIC) 6-63 82-51 82-82 80-80 53-31 78-30 77-77 72-49 72-4 60-1 71-4 48-0	19905 AGO B MIN 2704 2 3071 3 2839 1406 1906 2697 1456 966 638	2773-6515 ULLS FIND FG-FGA 609-1338 630-1218 475-1061 273-584 197-483 192-424 170-418 134-282	.426 PCT .455 .517 .448 .467 .408 .453 .407	501-1428 06-2000 3FG-FGA 155-375 1-7 140-337 80-209 88-245 1-5	.351 7 REG PCT .413 .143 .415 .383 .359	FT-FTA 380-440 279-359 237-284 123-145 76-101	.777 EASO PCT .864 .777 .835 .848	881 N OFF 35 148 32	DEF 223 431 242	3422 707 258 579	AST 296 204	PF-DQ 252-1 167-1	STL 64 97	1228 10 249 153	### ### ### ### ### ### ### ### ### ##	PTS 1753 1540 1327	97.2 AVG 21.4 18.8 16.6 14.1	## ## 48 38 33
(49-33) PLAYER Gordon Deng Hinrich Nocioni Duhon Wallace Brown Thomas Allen Sefolosha Sweetney Griffin Khryapa Barrett BULLS OPPONENTS (33-49)	CHICJ 6-6S 82-51 82-82 80-80 53-31 78-30 77-77 72-49 72-4 60-1 71-4 48-0	AGO B 2704 2704 2839 1406 1906 2697 1456 966 638	FG-FGA 609-1338 630-1218 475-1061 273-584 197-483 192-424 170-418 134-282	PCT .455 .517 .448 .467 .408 .453 .407	D6-200 3FG-FGA 155-375 1-7 140-337 80-209 88-245 1-5	7 REG PCT .413 .143 .415 .383 .359	FULAR S FT-FTA 380-440 279-359 237-284 123-145 76-101	EASO PCT .864 .777 .835 .848	OFF 35 148 32	DEF 223 431 242	707 258 579	AST 296 204	PF-DQ 252-1 167-1	S7L 64 97	70 249 153	BLK 17 48 23	PTS 1753 1540 1327	AVG 21.4 18.8 16.6 14.1	HI 48 38 33
PLAYER Gordon Deng Hinrich Nocioni Duhon Wallace Brown IThomas Allen Sefolosha Sweetney Griffin Khryapa Barrett BULLS DPPONENTS	6-63 82-51 82-82 80-80 53-31 78-30 77-77 72-49 72-4 60-1 71-4 48-0	2704 2704 2 3071 2 2839 1406 1906 2697 1456 966 638	FG-FGA 609-1338 630-1218 475-1061 273-584 197-483 192-424 170-418 134-282	.455 .517 .448 .467 .408 .453 .407	3FG-FGA 155-375 1-7 140-337 80-209 88-245 1-5	.413 .143 .415 .383 .359	FT-FTA 380-440 279-359 237-284 123-145 76-101	.864 .777 .835 .848	OFF 35 148 32	223 431 242	258 579	296 204	252-1 167-1	64 97	249 153	17 48 23	1753 1540 1327	21.4 18.8 16.6 14.1	48 38 33
Bordon Jeng Hinrich Vocioni Juhon Wallace Prown Hohomas Sefolosha Sweetney Seffifin Chryapa Barrett SULLS DPPONENTS (33-49)	82-51 82-82 80-80 53-31 78-30 77-77 72-49 72-4 60-1 71-4 48-0	2704 2 3071 2839 1406 1906 2697 1456 966 638	609-1338 630-1218 475-1061 273-584 197-483 192-424 170-418 134-282	.455 .517 .448 .467 .408 .453 .407	155-375 1-7 140-337 80-209 88-245 1-5	.413 .143 .415 .383 .359	380-440 279-359 237-284 123-145 76-101	.864 .777 .835 .848	35 148 32	223 431 242	258 579	296 204	252-1 167-1	64 97	249 153	17 48 23	1753 1540 1327	21.4 18.8 16.6 14.1	48 38 33
Deng Hinrich Nocioni Duhon Wallace Brown Thomas Allen Sweetney Griffin Khryapa Barrett BULLS OPPONENTS (33-49)	82-82 80-80 53-31 78-30 77-77 72-49 72-4 60-1 71-4 48-0	2 3071 2839 1406 1906 2697 1456 966 638	630-1218 475-1061 273-584 197-483 192-424 170-418 134-282	.517 .448 .467 .408 .453 .407	1-7 140-337 80-209 88-245 1-5	.143 .415 .383 .359	279-359 237-284 123-145 76-101	.777 .835 .848	148 32	431 242	579	204	167-1	97	153	48 23	1540 1327	18.8 16.6 14.1	38 33
Hinrich Nocioni Duhon Duhon Wallace Brown Thomas Allen Sefolosha Sweetney Griffin Khryapa Barrett BULLS OPPONENTS (33-49)	80-80 53-31 78-30 77-77 72-49 72-4 60-1 71-4 48-0	2839 1406 1906 2697 1456 966 638	475-1061 273-584 197-483 192-424 170-418 134-282	.448 .467 .408 .453 .407	140-337 80-209 88-245 1-5	.415 .383 .359	237-284 123-145 76-101	.835 .848	32	242						23	1327	16.6 14.1	33
Nocioni Duhon Wallace Brown Homas Allen Sefolosha Sweetney Griffin Khryapa Barrett BULLS OPPONENTS (33-49)	53-31 78-30 77-77 72-49 72-4 60-1 71-4 48-0	1406 1906 2697 1456 966 638	273-584 197-483 192-424 170-418 134-282	.467 .408 .453 .407	80-209 88-245 1-5	.383 .359	123-145 76-101	.848			274	EUU	27/1-5	100	191			14.1	
Duhon Wallace Brown Thomas Allen Sweetney Sriffin Khryapa Barrett BULLS DPPONENTS (33-49)	78-30 77-77 72-49 72-4 60-1 71-4 48-0	1906 2697 1456 966 638	197-483 192-424 170-418 134-282	.408 .453 .407	88-245 1-5	.359	76-101		42	050		JUU				94	749		31
Duhon Wallace Brown Thomas Allen Sefolosha Sweetney Griffin Khryapa Baurett Bulls OPPONENTS (33-49)	78-30 77-77 72-49 72-4 60-1 71-4 48-0	1906 2697 1456 966 638	197-483 192-424 170-418 134-282	.408 .453 .407	88-245 1-5	.359	76-101			259	301	57	164-3	27	104	24			UI
Brown Thomas Allen Sefolosha Sweetney Griffin Khryapa Barrett BULLS OPPONENTS (33-49)	72-49 72-4 60-1 71-4 48-0	1456 966 638	170-418 134-282	.407		.200	100.267		23	146	169	310	150-0	69	105	6	558	7.2	20
Brown Thomas Allen Sefolosha Sweetney Griffin Khryapa Barrett BULLS OPPONENTS (33-49)	72-49 72-4 60-1 71-4 48-0	1456 966 638	170-418 134-282	.407				.408	303	518	821	186	153-0	111	101	156	494	6.4	19
Allen Sefolosha Sweetney Griffin Khryapa Barrett Boulls Opponents	60-1 71-4 48-0	638		175	U"Z	.000	96-122	.787	129	218	347	48	187-1	24	85	52	436	6.1	19
Sefolosha Sweetney Griffin Khryapa Barrett BULLS OPPONENTS	71-4 48-0		107-258	.470	0-2	.000	106-175	.606	89	180	269	40	162-2	46	94	76	374	5.2	27
Sefolosha Sweetney Griffin Khryapa Barrett BULLS OPPONENTS	71-4 48-0	000		.415	0-1	.000	28-34	.824	42	77	119	16	85-0	17	21	16	242	4.0	15
Sweetney Griffin Khryapa Barrett Bulls Opponents		000	109-256	.426	15-42	.357	23-45	.511	35	118	153	60	100-0	33	60	11	256	3.6	19
Griffin Khryapa Barrett Bulls Opponents		385	58-134	.433	0-0		37-66	.561	45	75	120	28	79-0	9	42	11	153	3.2	13
Khryapa Barrett Bulls Opponents		585	61-129	.473	0-6	.000	15-19	.789	40	69	109	59	78-1	32	38	4	137	2.5	17
Barrett Bulls Opponents (33-49)	33-0	231	27-70	.386	0-6	.000	19-26	.731	20	37	57	21	53-0	10	16	1	73	2.2	12
BULLS OPPONENTS (33-49)	6-0	29	4-8	.500	0-0		0-0		1	4	5	7	4-0	0	4	0	8	1.3	2
(33-49)	82	19780	3046-6663	.457	480-1237	.388	1528-2083	.734	984	2597	3581	1832	1908-14	639	1310	445	8100	98.8	126
	82	19780	2793-6416	.435	484-1387	.349	1619-2219	.730	897	2456	3353	1675	1900-23	614	1429	433	7689	93.8	123
	CHICI G-GS							EASU CT	N OFF	DEF	TOT	AST	PF-DQ	STL	TO	BLK	PTS	AVG	HI
PLAYER Gordon	72-27							908	40	181	221	213	171-2	55	150	8	1336	18.6	39
Deng	63-5									258	394	155	117-1	57	120	29	1070	17.0	32
Nocioni	82-2				126-346 .36			307	48	294	342	95	245-3	25	133	43	1080	13.2	30
Hughes (TOT)	68-5				67-197 .34			798	39	191	230	181	139-0	99	116	17	827	12.2	40
Hughes (CHI)	28-2	5 810	125-323	387	24-68 .35	53 (32-80 .	775	12	75	87	87	48-0	39	44	6	336	12.0	29
Gooden (TOT)	69-6	5 2122	332-740 .	149	.00 0-0		62-215 .	753	175	415	590	81	203-1	48	122	53	826	12.0	31
Gooden (CHI)	18-14				0-3 .00			313	58	109	167	31	59-1	13	31	23	252	14.0	31
Hinrich	75-72				84-240 .35				28	216	244	452	224-2	87	157	19	862	11.5	38
Smith	50-3				0-1 .00				108	157	265	47	113-0	25	49	31	559	11.2	31
Thomas	74-27									240	342	90	190-0	48	77	72	502	6.8	26
Sefolosha	69-2							721		205	255	129	128-1	61	93	30	464	6.7	22
Noah	74-31				0-1 .00					242	416	84	173-0	68	89	64	488	6.6	18
Duhon (TOT)	66-18							813	19	97	116	263	92-0	48	71	2	385	5.8	34
Brown (TOT)	21-4 6-0	240			9-30 .30			586	6	14	20	17	29-0	11	24	3	114	5.4	20
Brown (CHI)					0-1 .00			500	1	1	2	0	2-0	1	5	2	9	1.5	4
Gardner Wallace		22	9-23 .:		3-12 .25 0-4 .00			000 424	3 175	266	4 441	1 92	4-0 86-0	0 69	4 49	0 80	21 255	5.3 5.1	14 12
ovanace Gray	4-0	45						424 566	70	98	168	41	UU*U		40		262	4.3	19
oray Khryapa	4-0 50-5	45 0 1627	101-271 .:		11-1	ו טע	mridd 2	UUU	/ U	UU			117.N		57			3.6	
Griffin	4-0 50-5 61-1	45 0 1627 613	101-271 103-204	505	0-1 .00 n-1 nr				ß	14			117-0 11-0	21	57 6	16 n			11
	4-0 50-5 61-1 9-0	45 0 1627 613 105	101-271 .: 103-204 .: 12-31 .:	505 387	0-1 .00	00 1	3-14 .	571	6 19	14 18	20	8	11-0	21 6	6	0	32		11 6
	4-0 50-5 61-1	45 0 1627 613 105	101-271 3 103-204 3 12-31 3 24-60	505 387 400	0-1 .00 0-0	00 i	3-14 . 3-7 .		19	18	20 37	8 22	11-0 19-0	21 6 12		0	32 51	2.3	6
Nichols (TOT)	4-0 50-5 61-1 9-0 22-2	45 0 1627 613 105 222	101-271 .: 103-204 .: 12-31 .: 24-60 6-23 .:	505 387 400 261	0-1 .00 0-0	00 ; 31	3-14 .	571 429			20	8	11-0	21 6	6 16	0	32		6 2
Nichols (TOT) Nichols (CHI)	4-0 50-5 61-1 9-0 22-2 14-0 11-0	45 0 1627 613 105 222 44	101-271 103-204 12-31 24-60 6-23 5-15	505 387 400 261 333	0-1 .00 0-0 - 3-13 .2 3-10 .30	00 ; 31 00	3-14 . 3-7 . 3-0 3-0	571 429 	19 0	18 5	20 37 5	8 22 1	11-0 19-0 4-0	21 6 12 0	6 16 4	0 1 3	32 51 15	2.3 1.1	6
Nichols (TOT) Nichols (CHI) Simmons (TOT	4-0 50-5 61-1 9-0 22-2 14-0 11-0 T) 14-0	45 0 1627 613 105 222 44 30	101-271 103-204 12-31 24-60 6-23 5-15 4-14	505 387 400 261 333	0-1 .00 0-0 .3 3-13 .2 3-10 .30 0-0	00 31 00 	3-14 . 3-7 . 1-0 1-10 .	571 429 	19 0 0	18 5 4	20 37 5 4	8 22 1 1	11-0 19-0 4-0 4-0	21 6 12 0	6 16 4 2	0 1 3 3	32 51 15 13	2.3 1.1 1.2	6 2 3
Nichols (TOT) Nichols (CHI) Simmons (TOT Simmons (CHI) BULLS	4-0 50-5 61-1 9-0 22-2 14-0 11-0 T) 14-0	45 0 1627 613 105 222 44 30 87	101-271 103-204 12-31 24-60 6-23 5-15 4-14	505 387 400 261 333	0-1 .00 0-0 .2 3-13 .2 3-10 .30 0-0	00 31 00 	3-14 . 3-7 . 1-0 1-10 .	571 429 000	19 0 0 6	18 5 4 12 2	20 37 5 4 18	8 22 1 1 0	11-0 19-0 4-0 4-0 8-0	21 6 12 0 0 2	6 16 4 2 6	0 1 3 3 5	32 51 15 13 8	2.3 1.1 1.2 0.6	6 2 3 2

Part	AVG 20.7 18.3 18.3
almones [Med] 08-21 g9/18 [68-549] A73	
sele sil-10 0000 5 N-2008 A 58 A 58 B 50 A 59 B 50 B	18.3
ng designed and set of the set of	10.0
usiden 31-22 918 91-50 91-	16.8
spiles	14.1
	13.1
Heir Claim 2-0	12.0
Thomas P3-61 2175 009-683 A51 3-9 333 28-804 783	11.9
Section Sect	11.8
Infinite S44 333 183-419 A27 69-189 A108 69-189 A108 69-189 A108 69-189 A108 69-189 A108 69-189 A108	10.8
Thomas (CHI) 64 747 888-438 432 736 432 55 201 68 14-3 31 70 11 555 558 10 10 10 10 10 10 10 1	10.4
Thomas (PM) 6-1 754 38-90 400 8-45 A62 A62 12-71 700 8 34 A62 12 27-0 6 10 0 0 10 10 10 10	9.9
neah eindenische 44 47 355 79182 565 01 000 12 357 87 87 94 382 80 80 106 238-6 48 82 101 557 87 81 104 105 105 105 105 105 105 105 105 105 105	8.5
	5.8
Debeson (CDI) 29-0 276 44-120 367 28-81 321 5-5 1,000 6 16 22 22 20 19-0 10 8 1 10 10 10 10 10	6.7
Debesson (101) 6-0 23 5-17 28-4 444 63 -00 200 6-0 2 5 5 7 7 1 0-0 0 1 1 0 12 12 12 12 12 12 12 12 12 12 12 12 12	4.5
Beisen (TOT) 19-5	4.1
Target Fig.	2.0
Immest (IDI) 2-9	4.1
unter 28-0 266 27-82 329 16-48 333 3-5 500 2 2 10 12 37 28-0 20 19 1 73 mmmons 1-0 61 11-21 5.524 0-0 6-14 4.29	3.5
Immons 11-0 61 11-2 52-4 0-0 61-4 A29 4 8 12 2 6-0 1 0 4 28	3.0
Lichols 2-0 5 1-4 250 0-1 0.00 0-0 0 0 0 0 1 1 1-0 0 0 0 2 2 minson (1011) 0-0 55 4-11 364 1-2 500 0-0 3 5 8 2 6-0 1 2 0 9 3 minson (1011) 0-0 55 4-11 364 1-2 500 0-0 3 5 8 2 6-0 1 2 0 9 9 3 minson (1011) 0-0 55 4-11 364 1-2 500 0-0 3 5 8 2 6-0 1 2 0 9 9 9 1	2.6
hinson (ITII) 10-0 55 4-11 384 1-2 500 0-0 — 3 5 5 8 2 7-0 1 2 0 8 9 1 1 1 1 2 0 9 8 9 1 1 1 1 2 0 9 9 1 1 1 2 0 9 9 1 1 1 2 0 9 9 1 1 1 1 2 0 9 9 1 1 1 2 0 9 9 1 1 1 2 0 9 9 1 1 1 1 2 0 9 9 1 1 1 2 0 9 9 1 1 1 2 0 9 9 1 1 1 1 2 0 9 9 1 1 1 2 0 9 9 1 1 1 2 0 9 9 1 1 1 1 2 0 9 9 1 1 1 2 0 9 1 1 1 1 2 0 9 1 1 1 1 1 1 1 1 1 1 1 1 1 1 1 1 1 1	2.5
thmson (CHI) 8-0 42 4-11 384 1-2 500 0-0 3 5 5 8 2 2 6-0 1 2 0 8 8 10 11 5 8 10 11 5 11 11 11 11 11 11 11 11 11 11 11 1	1.0 0.9
## PPONENTS 1939 3126-6846	
## PPOMENTS 82 19330 314-6864 4.58 486-1400 347 1633-2077 7.66 1017 249 3508 173 1708-10 622 177 449 840	1.1
Agricult Chicago Bulls Final 2009-2010 REGULAR SEASON Season Agricult Chicago Bulls	102.2 1 102.5 1
AVER	
Sign 76-78 2871 672-1373 A89 16-60 287 259-338 766 65 228 239 489 961 57 217 27 1619	AVG
Second Column Second Colum	20.8
Inrich 74-53 2481 308-753 A09 104-280 371 85-113 35-2 24 236 269 330 204-1 85 113 24 805 turray (TOT) 75-2 1673 288-868 3392 68-221 312 141-194 727 28 155 138 135 126-0 46 91 16 746 turray (TOT) 75-2 1673 288-868 3392 68-221 312 141-194 727 28 155 138 135 126-0 46 91 16 746 turray (TOT) 75-5 1673 288-868 3392 68-221 312 141-194 727 28 155 138 135 126-0 46 91 16 746 turray (TOT) 75-6 1557 265-550 482 17 433 0-1 000 77-102 755 40 62 102 17 43-0 7 23 8 243 tarrick (TOT) 76-6 1557 265-550 482 17 433 0-1 000 77-102 755 40 62 102 17 43-0 7 23 8 243 tarrick (SHI) 28-0 533 83-172 433 0-1 000 77-102 755 40 62 102 17 43-0 7 23 8 243 tarrick (SHI) 28-0 533 83-172 433 0-1 000 77-102 755 40 62 102 17 43-0 7 23 8 243 tarrick (SHI) 28-0 533 83-172 434 0-0 131-175 546 226 385 611 70 282-9 50 14 104 735 tarrick (SHI) 28-0 39-905 433 0-1 000 77-102 755 40 62 385 611 70 282-9 50 14 104 735 tarrick (SHI) 28-0 39-905 433 0-1 000 58-90 844 42 141 138 33 39 154 189+1 44 107 29 716 tarrick (TOT) 50-37 1060 136-361 377 58-164 354 69-86 802 29 95 124 65 72-0 33 62 6 399 tarrick (TOT) 50-37 1060 136-361 377 58-164 354 69-86 802 29 95 124 65 72-0 33 62 6 399 tarrick (TOT) 50-37 1060 136-361 377 58-164 354 69-86 802 29 95 124 65 72-0 33 62 6 399 tarrick (TOT) 50-37 1060 136-361 377 58-164 336 338 275 42-45 333 9 69 78 89 68-0 29 50 24 34 tarrick (TOT) 50-37 1060 136-361 377 58-164 313 38-48 776 314 17 12 16 60-0 11 17 13 13 tarrick (TOT) 50-37 1060 13	17.6
oath 6454 1925 282520 5.514 0-0 163-793 7.44 220 484 704 132 189-1 32 117 100 687 746 1174 (1701) 75-2 1673 268-683 393 68-221 312 141-194 727 28 155 183 135 126-0 46 91 18 26 4 292 1471 174 174 175-2 187 187 187 187 187 187 187 187 187 187	12.7
Lurray (CHI) 29-1 680 108-272 397 29-90 311 48-63 762 13 72 865 51 49-0 18 26 4 292 (1974) (CHI) 29-1 680 108-272 397 29-90 311 48-63 762 13 72 865 51 49-0 18 26 4 292 (1974) (CHI) 29-1 680 108-272 397 29-90 311 48-63 762 13 72 865 51 49-0 18 26 4 292 (1974) (CHI) 29-1 680 108-272 397 29-90 31 48-63 762 13 72 865 51 49-0 18 26 4 292 (1974) (19	10.9
Lurray (Full) 29-1 680 108-272 337 28-90 311 48-63 782 13 72 85 51 49-0 18 26 4 292 carrick (HII) 78-6 1557 265-550 482 1-7 1.43 202-274 273 127 187 314 52 126-0 24 80 18 733 abson 82-70 2204 318-29 .844 0-0 113-175 546 262 385 611 70 282-8 50 14 104 735 commons 29-3 878 99-205 .483 0-1 .000 58-80 .824 181 189 44 107 29 719 common CHII) 10-0 33 8-36 222 417 235 0-0 2 13 15 7 72-0 33 2 6 399 crown (CHI) 10-0	10.7
Trainck (CHI) 26-0 533 83-712 483 0-1	9.9
Trainck (CHI) 28-0 533 83-172	10.1
bson 82-70 2004 311-829 .434 0-0 103-175 546 226 385 611 70 282-9 50 114 104 735 100 100 100 100 100 100 100 100 100 10	9.6 8.7
Norman	9.0
Illier	8.8
Trown (CHI) 10-0 33 0-36 38 377 58-164 354 68-86 802 29 9.5 124 65 72-0 33 62 66 389 10 10 10 10 10 10 10 10 10 10 10 10 10	8.8
Trown (CHI) 11-0 83 8-36 222 4-17 235 0-10 2 13 15 7 10-0 3 5 1 20 10-0 10 63-5 829 132-381 346 38-138 275 42-45 933 9 69 78 89 68-0 29 50 2 344 Mr (TIII) 26-1 234 35-75 487 5-16 313 38-49 776 3 14 17 26 16-0 11 17 1 113 40 10-0 11 10 10 10 10 10 10 10 10 10 10 10 10	8.0
AND STATE OF	1.8
WITCHID 26-1 234 35-75 A67 5-16 .313 38-48 776 3 14 17 26 16-0 11 17 1 13 13 14 16 16 14 16 16 14 16 16	5.5
Registry 177 187	4.3
htmson 65-11 757 95-210 452 15-46 326 51-70 729 34 94 128 48 126-3 21 62 43 256 av 8-0 50 8-21 381 0-0 2-7 286 5 11 16 2 10-0 0 1 0 18 0 18 0 18 0 18 0 18 0 18	5.5
Taylor 8-0 50 8-21 389 0-0 2-7 286 5 11 16 2 10-0 0 1 0 18 The chard 18-0 224 15-29 517 0-0 7-11 536 19 40 59 7 50-2 8 14 4 37 The chard 18-0 122 5-30 167 1-13 0.77 2-2 1000 1 13 14 9 12-0 1 4 0 13 The exander (TIDT) 8-0 29 1-6 167 0-1 0.00 2-3 667 2 3 5 2 9-0 1 0 1 4 The exander (TIDT) 8-0 29 1-6 167 0-1 0.00 2-3 667 2 3 5 2 9-0 1 0 1 4 The exander (TIDT) 8-2 19905 3081-8825 451 352-1066 330 1479-1925 754 937 2715 3652 1704 1649-20 531 175 478 7999 The exander (TIDT) 8-2 19905 3081-8825 44584-1680 348 1457-1958 744 916 2589 3505 1715 1643-7 578 1090 438 8125 The exander (TIDT) 8-2 19905 3043-8885.442584-1680 348 1457-1958 744 916 2589 3505 1715 1643-7 578 1090 438 8125 The exander (TIDT) 8-2 19905 3043-8885.442584-1680 348 1457-1958 744 916 2589 3505 1715 1643-7 578 1090 438 8125 The exander (TIDT) 8-2 1475-1958 744 916 2589 3505 1715 1643-7 578 1090 438 8125 The exander (TIDT) 8-2 1475-1958 744 916 2589 3505 1715 1643-7 578 1090 438 8125 The exander (TIDT) 8-2 1475-1958 744 916 2589 3505 1715 1643-7 578 1090 438 8125 The exander (TIDT) 8-2 1475-1958 744 916 2589 3505 1715 1643-7 578 1090 438 8125 The exander (TIDT) 8-2 1475-1958 744 916 2589 3505 1715 1643-7 578 1090 438 8125 The exander (TIDT) 8-2 1475-1958 744 916 2589 3505 1715 1643-7 578 1090 438 8125 The exander (TIDT) 8-2 1475-1958 8-2 1475-1958 8-2 1475-1958 8-2 1475-1958 8-2 1475-1958 8-2 1475-1958 8-2 1475-1958 8-2 1475-1958 8-2 1475-1958 8-2 1475-1958 8-2 1475-1958 8-2 1475-1958 8-2 1475-1958 8-2 1475-1958 8-2 1475-1958	3.9
Chard 18-0 224 15-29 5.17 0-0 7-1 5.36 19 40 59 7 50-2 8 14 4 37	2.3
exander (CHI) 8-0 29 1-6 167 0-1 000 2-3 667 2 3 5 5 2 9-0 1 0 1 4 **Resider (CHI) 8-0 29 1-6 167 0-1 000 2-3 667 2 3 5 5 2 9-0 1 0 1 4 **Resider (CHI) 8-0 29 1-6 167 0-1 000 2-3 667 2 3 5 2 9-0 1 0 1 0 1 4 **Resider (CHI) 8-0 29 1-6 167 0-1 000 2-3 667 2 3 5 2 9-0 1 0 1 0 1 4 **Resider (CHI) 8-0 29 1-6 167 0-1 000 2-3 667 2 3 5 5 2 9-0 1 0 1 0 1 4 **Resider (CHI) 8-0 29 1-6 167 0-1 000 2-3 667 2 3 5 5 2 9-0 1 0 0 1 4 **Resider (CHI) 8-0 29 1-6 167 0-1 000 2-3 667 2 3 5 5 2 9-0 1 0 0 1 4 **Resider (CHI) 8-0 29 1-6 167 0-1 000 2-3 667 2 3 5 5 2 9-0 1 0 0 1 4 **Resider (CHI) 8-0 29 1-6 167 0-1 000 2-3 667 2 3 5 5 2 9-0 1 0 0 1 4 **Resider (CHI) 8-0 29 1-6 167 0-1 000 2-3 667 2 3 5 5 2 9-0 1 0 0 1 4 **Resider (CHI) 8-0 29 1-6 167 0-1 000 2-3 667 2 3 5 5 2 9-0 1 0 0 1 4 **Resider (CHI) 8-0 29 1-6 167 0-1 000 2-3 667 2 3 5 5 2 9-0 1 0 0 1 4 **Resider (CHI) 8-0 28 1-7 0-1 000 2-3 667 2 3 5 5 2 9-0 1 0 0 1 4 **Resider (CHI) 8-0 28 1-7 0-1 000 2-3 667 2 3 667 2 3 5 5 2 9-0 1 0 0 1 4 **Resider (CHI) 8-0 28 1-7 0-1 000 2-3 667 2 3 5 5 2 9-0 1 0 0 1 4 **Resider (CHI) 8-0 28 1-7 0-1 000 2-3 667 2 3 5 5 2 2 9-0 1 0 1 0 1 4 **Resider (CHI) 8-0 28 1-7 0-1 000 2-3 667 2 3 5 5 2 2 9-0 1 0 1 0 1 4 **Resider (CHI) 8-0 28 1-7 0-1 000 2-3 667 2 3 5 5 2 2 9-0 1 0 1 0 1 4 **Resider (CHI) 8-0 28 1-7 0-1 000 2-3 667 2 2 3 5 5 2 3 5 5 2 2 9-0 1 1 0 1 1 0 3-0 0 2 0 10 10 1 **Resider (CHI) 8-0 28 1-7 000 2-1 000 2-3 667 10 1 0 1 1 1 0 3-0 0 2 0 10 10 10 10 10 10 10 10 10 10 10 10 1	2.1
exander (CHI) 8-0 29 1-6 1.67 0-1 0.00 2-3 6.67 2 3 55 2 9-0 1 0 1 0 1 4 **MILS** **RILS** **POMENTS** **82 19995 3081-6825 451 352-1066 330 1479-1962 .754 937 2775 3652 1704 1648-20 531 1175 478 799.** **POMENTS** **82 19995 3081-6825 451 352-1066 330 1479-1962 .754 937 2775 3652 1704 1648-20 531 1175 478 799.** **POMENTS** **82 19995 3081-6825 442584-1680 .348 1457-1958 .744 916 2589 3505 1715 1643-7 578 1090 438 812.** **662-20) CHICAGO BULLS FINAL 2010-2011 REGULAR SEASON** **AVER** **B-62-20) CHICAGO BULLS FINAL 2010-2011 REGULAR SEASON** **AVER** **B-63 MIN** **B-64 PCT** **F1-TIA** **POMENTS** **B-62 PCT** **POMENTS** **B-62 PCT** **B-64 PCT** *	1.0
Fig. 2 1995 3081-6825 A51 352-1066 A30 1479-1962 A754 377 278 3652 1704 1648-20 531 1175 478 7991 7	0.5
### POPIENTS 82 19905 3043-6885.442584-1680 .348 1457-1958 .744 916 2589 3505 1715 1643-7 578 1090 438 812. ###################################	0.5
APER G-65	97.5 i 99.1 i
AVER G-6S MIN FG-FGA PCT 3FG-FGA PCT FT-FTA PCT OFF DEF TOT AST PF-DQ STL TO BLK PTS NSB B1-81 8026 711-1597 .445 128-385 .332 476-555 .858 81 249 330 623 136-2 85 278 51 2026 10020 10020 139-39-59 1882 431-845 .510 0-0 171-244 .701 130 435 565 145 186-0 45 149 18 1033 1003 1002 10020 1002	
	AVG
ang 82-82 3208 531-1155 460 115-333 345 253-338 753 116 360 476 230 162-0 78 156 48 1430 1ah 48-48 1576 214-02 525 0-1 0.000 139-188 739 182 316 499 107 156-2 48 90 72 561 1000 139-188 739 182 316 499 107 156-2 48 90 72 561 1000 139-188 739 182 316 499 107 156-2 48 90 72 561 1000 139-188 739 182 316 499 107 156-2 48 90 72 561 1000 139-188 739 182 316 499 107 156-2 48 90 72 561 1000 139-188 739 182 316 499 107 156-2 48 90 72 561 1000 139-188 739 182 316 499 107 156-2 48 90 72 561 1000 139-188 739 182 316 499 107 156-2 48 90 72 561 1000 139-188 739 182 316 499 107 156-2 48 90 72 561 1000 139-189 1000 139-189 1000 139-189 139 180 150 124 156-0 35 60 20 681 1000 139-189 1000 139-189 1000 139-189 1000 139-189 1000 139-189 1000 139-189 1000 139-189 1000 139-189 1000 139-189 1000 139-189 1000 139-189 1000 139-189 1000 139-189 139-189 1000 139-18	25.0
path 48-48 1576 211-402 5.25 0-1 0.000 139-188 7.39 182 316 49.8 107 156-2 48 90 72 561 priver 82-0 1649 242-557 434 120-289 415 77-87 885 12 138 150 124 156-0 35 60 20 681 bson 80-18 1742 234-502 486 18 125 100-148 676 182 296 458 58 203-3 39 71 106 559 rewer 81-1 1781 205-427 480 6-27 222 87-133 .654 55 207 262 140 82-0 106 55 22 503 atson 82-1 1091 146-394 371 44-112 .393 69-93 742 16 78 94 186 82-0 55 73 11 405 1101 (TID) 47-2 770 79-237 .333 46-136 .338 18-27 .667 10 67 77 27 37-0 8-24 15 222 utler (CHI) 6-0 26 6-11 .545 4-7 .571 0-0 0 1 1 1 0 3-0 0 2 0 16	17 =
niver 82-0 1648 242-557 .334 120-289 .415 .77-87 .885 12 .138 15.0 124 156-0 35 60 20 681 bisson 80-19 1742 234-502 .466 1-8 .125 100-148 .876 162 296 458 58 203-3 39 .71 106 569	17.5
bson 80-19 1742 234-502 466 1-8 125 100-148 576 162 296 458 58 203-3 39 71 106 569 ewer 81-1 1781 205-427 480 6-27 222 87-133 554 55 207 262 140 82-0 106 55 22 503 atson 82-1 1091 146-394 371 44-112 393 69-93 742 16 78 94 186 82-0 55 73 11 405 utler (1011) 47-2 770 79-237 333 48-136 338 18-27 567 10 67 77 27 37-0 8 24 15 222 utler (CHI) 6-0 26 6-11 .545 4-7 .571 0-0 0 1 1 1 0 3-0 0 2 0 16	17.4
ewer 81-1 1781 205-427 .480 6-27 222 87-133 .654 55 207 262 140 82-0 106 55 22 503 atson 82-1 1091 146-394 .371 44-112 .393 69-93 .742 16 78 94 186 82-0 55 73 11 405 .1191 (101) 47-2 770 .79-237 .333 46-136 .338 18-27 .667 10 67 77 27 37-0 8 24 15 222 .1181 (CHI) 6-0 26 6-11 .545 4-7 .571 0-0 0 1 1 0 3-0 0 2 0 16	17.4 11.7
atson 82-1 1091 146-394 371 44-112 383 68-93 742 16 78 94 186 82-0 55 73 11 405 Hier (101) 47-2 770 79-237 3.33 46-136 3.38 18-27 667 10 67 77 27 37-0 8 24 15 222 Hier (CHI) 6-0 26 6-11 5.45 4-7 5.71 0-0 0 1 1 0 3-0 0 2 0 16	17.4 11.7 8.3
uler (TOT) 47-2 770 79-237 333 46-136 338 18-27 667 10 67 77 27 37-0 8 24 15 222 uler (CHI) 6-0 26 6-11 .545 4-7 .571 0-0 0 1 1 0 3-0 0 2 0 16	17.4 11.7 8.3 7.1
utler (CHI) 6-0 26 6-11 .545 4-7 .571 0-0 0 1 1 0 3-0 0 2 0 16	17.4 11.7 8.3 7.1 6.2
	17.4 11.7 8.3 7.1 6.2 4.9
nans 82-82 1461 124-307 404 90-237 380 21-32 656 19 129 148 101 113-0 38 41 9 359	17.4 11.7 8.3 7.1 6.2 4.9 4.7
	17.4 11.7 8.3 7.1 6.2 4.9 4.7 2.7
10mas 52-37 1178 95-186 .511 1-1 1.000 20-32 .625 75 226 301 60 164-3 32 42 42 211	17.4 11.7 8.3 7.1 6.2 4.9 4.7 2.7
hnson 13-0 123 17-41 .415 2-9 .222 6-13 .462 6 18 24 14 25-1 8 18 9 42	17.4 11.7 8.3 7.1 6.2 4.9 4.7 2.7 4.4 4.1
sik 82-0 989 78-141 .553 0-0 73-145 .503 112 194 306 32 153-2 20 64 56 229	17.4 11.7 8.3 7.1 6.2 4.9 4.7 2.7 4.4 4.1 3.2
calabrine 18-0 88 10-19 .526 0-5 .000 0-0 1 7 8 6 18-0 3 5 4 20	17.4 11.7 8.3 7.1 6.2 4.9 4.7 2.7 4.4 4.1 3.2 2.8
ıcas 2-0 10 1-3 .333 0-1 .000 0-2 .000 0 0 0 1 0-0 0 0 2	17.4 11.7 8.3 7.1 6.2 4.9 4.7 2.7 4.4 4.1 3.2 2.8 1.1
ULLS 82 19830 3042-6587 .462 511-1415 .361 1492-2008 .743 967 2654 3621 1827 1639-13 592 1161 468 8081	17.4 11.7 8.3 7.1 6.2 4.9 4.7 2.7 4.4 4.1 3.2 2.8 1.1
PPONENTS 82 19830 2805-6523 .430 427-1308 .326 1450-1898 .764 828 2322 3150 1556 1645-8 568 1159 477 7481	17.4 11.7 8.3 7.1 6.2 4.9 4.7 2.7 4.4 4.1 3.2 2.8 1.1 1.0

(50-16) CI	HICA	GO BU	ILLS FIN	AL 20	111-201	2 REG	ULAR S	EASO	N										
PLAYER	G-GS	MIN	FG-FGA	PCT	3FG-FGA	PCT	FT-FTA	PCT	OFF	DEF	TOT	AST	PF-DQ	STL	TO	BLK	PTS	AVG	HI
Rose	39-39	1375	302-695	.435	54-173	.312	194-239	.812	26	105	131	307	52-0	35	119	28	852	21.8	35
Deng	54-54	2129	311-755	.412	79-215	.367	127-165	.770	77	273	350	157	81-0	56	96	36	828	15.3	26
Boozer	66-66		448-842	.532	0-1	.000	95-137	.693	114	450	564	125	168-1	63	115	24	991	15.0	31
Hamilton Noah	28-28 64-64	697 1945	140-310 249-490	.452 .508	17-46 N-1	.370 .000	29-37 154-206	.784 .748	20 242	46 387	66 629	84 160	56-0 162-1	12 41	49 92	1 92	326 652	11.6 10.2	22 22
Watson	49-25	1159	161-437	.368	68-173	.393	84-104	.808	21	84	105	200	103-0	45	97	8	474	9.7	23
Korver	65-7	1469	178-412	.432	118-271	.435	55-66	.833	26	133	159	112	110-0	36	53	15	529	8.1	26
Gibson	63-0	1284	200-404	.495	0-0		84-135	.622	135	197	332	47	131-1	27	60	81	484	7.7	19
Lucas	49-2	726	143-358	.399	55-140	.393	28-32	.875	22	54	76	108	42-0	19	42	1	369	7.5	25
Brewer	66-43	1635	190-445	.427	19-69	.275	56-100	.560	72	159	231	137	64-0	72	59	21	455	6.9	20
James	11-0	120	20-49	.408	6-10	.600	7-8	.875	2	8	10	29	20-2	4	14	2	53	4.8	16
Asik	66-2	971 359	79-156 32-79	.506	0-0 2-11	.182	47-103 43-56	.456	127 23	223	350	32 14	121-0 20-0	30	68 14	68	205	3.1 2.6	11 12
Butler Scalabrine	42-0 28-0	122	14-30	.405 .467	1-7	.143	45-56 3-6	.768 .500	23 8	33 13	56 21	15	9-0	11 5	9	5 6	109 32	2.0 1.1	5
BULLS	66	15940	2467-54				1006-13		-			1527	1139-5	456	923	388	6359	96.3	121
OPPONENTS	66	15940	2284-54				946-127					1245	1166-3	490	876	343	5819	88.2	115
(45-37) C	uirn	CN RI	II I C FIN	IAI 21	112-20	12 RFI	eili AR (CE/IC/	אנ										
PLAYER	G-GS	MIN	FG-FGA	PCT	3FG-FGA	PCT	FT-FTA	PCT	OFF	DEF	TOT	AST	PF-DQ	STL	TO	BLK	PTS	AVG	НІ
Deng	75-75	2903	466-1093	.426	75-233	.322	230-282	.816	162	314	476	222	105-0	81	144	32	1237	16.5	33
Boozer	79-79	2546	544-1140	.477	0-2	.000	193-264	.731	175	596	771	179	239-1	66	176	28	1281	16.2	36
Robinson	82-23	2086	399-921	.433	141-348	.405	135-169	.799	29	155	184 733	358 262	207-0	85	144 176	10	1074	13.1 11.9	35 30
Noah Hamilton	66-64 50-45	2426 1088	303-630 204-475	.481 .429	0-5 16-52	.000 .308	178-237 66-77	.751 1 .857	260 16	473 67	/33 83	119	185-2 93-0	78 24	84	141 5	784 490	9.8	30
Relinelli	73-27	1882	241-610	.395	79-221	.357	141-168	.839	13	127	140	148	140-1	44	82	6	702	9.6	24
Butler	82-20	2134	239-512	.467	40-105	.381	187-233		136	192	328	115	97-0	78	62	31	705	8.6	28
Gibson	65-5	1459	214-441	.485	0-4	.000	89-131		125	220	345	61	166-2	27	76	90	517	8.0	21
Hinrich	60-60		159-422	.377	71-182	.390	70-98	.714	16	142	158	314	192-4	63	99	25	459	7.7	25
Cook (TOT)	49-1	441	51-167	.305	26-91	.286	9-12	.750	7	54	61	19	26-0	8	15	7	137	2.8	19
Cook (CHI)	33-0	276	30-108	.278	15-61	.246	7-9	.778	2	41	43	9	13-0	2	9	5	82	2.5	19
Mohammed Teague	63-12 48-0	693 392	66-180 43-113	.367 .381	0-2 4-23	.000 .174	34-47 9-16	.723 .563	73 3	122 41	195 44	26 63	97-0 47-0	21 9	24 35	32 7	166 99	2.6 2.1	17 11
Radmanovic	25-0	144	13-43	.302	5-27	.174	2-3	.667	10	18	28	8	29-0	8	7	4	33	1.3	7
Thomas (TOT)	12-0	57	5-10	.500	0-0		5-8	.625	5	11	16	4	8-0	2	3	2	15	1.3	6
Thomas (CHI)	7-0	36	5-9	.556	0-0		2-4	.500	5	6	11	2	7-0	2	2	1	12	1.7	6
Thomas (CHI) Amundson	7-0 1-0	36 2	5-9 0-1	.556 .000	0-0 0-0	-	2-4 0-0	.500			11	0	7-0 0-0	2 0	2	1 0	12 0	1.7 0.0	6
Thomas (CHI) Amundson BULLS	7-0 1-0 82	36 2 19830	5-9 0-1 2926-66	.556 .000 98 .43 7	0-0 0-0 7 446-12	 65 .353 09 .346	2-4 0-0 1343-17 3	.500 88 .77 3	5 1 3 102	6 0 6 2514	11 1 3540		7-0 0-0 1617-10	2 0 588	2 0 1171	1	12 0 7641	1.7 0.0 93.2	6 0 118
Thomas (CHI) Amundson Bulls Opponents	7-0 1-0 82 82	36 2 19830 19830	5-9 0-1 2926-66 : 2906-65	.556 .000 98 .43 2 65 .44 3	0-0 0-0 7 446-12 3 453-13	09 .346	2-4 0-0 1343-173 1350-182	.500 38 .77 3	5 1 3 102 9 90	6 0 6 2514	11 1 3540	[] 1886	7-0 0-0	2 0	2	1 0 417	12 0	1.7 0.0	6
Thomas (CHI) Amundson BULLS OPPONENTS (48-34) C	7-0 1-0 82 82 HICA	36 2 19830 19830 GO BU	5-9 0-1 2926-66: 2906-65	.556 .000 98 .437 65 .44 3	0-0 0-0 7 446-12 8 453-13	09 .346 14 RE (2-4 0-0 1343-173 1350-182	.500 88 .77 3 26 .73 5 SEAS (5 1 3 102 9 90	6 0 6 2514 1 2469	11 1 3540 3370	0 1886 1545	7-0 0-0 1617-10 1609-16	2 0 588 600	2 0 1171 1123	1 0 417 477	12 0 7641 7615	1.7 0.0 93.2 92.9	6 0 118 128
Thomas (CHI) Amundson BULLS OPPONENTS (48-34) C PLAYER	7-0 1-0 82 82 BICA G-GS	36 2 19830 19830 MIN	5-9 0-1 2926-66 2906-65 ULLS FIN FG-FGA	.556 .000 98 .437 65 .443 VAL 20 PCT	0-0 0-0 7 446-12 8 453-13 013-20 3FG-FGA	09 .346 14 RE (PCT	2-4 0-0 1343-173 1350-182 GULAR . FT-FTA	.500 88 .773 26 .735 SEASU PCT	5 1 3 102 9 90 ON OFF	6 0 6 2514 1 2469	11 1 3540 3370	1886 1545 AST	7-0 0-0 1617-10 1609-16	2 0 588 600	2 0 1171 1123	1 0 417 477	12 0 7641 7615	1.7 0.0 93.2 92.9	6 0 118 128
Thomas (CHI) Amundson BULLS OPPONENTS (48-34) C PLAYER Deng	7-0 1-0 82 82 82 HICA 6-6S 23-23	36 2 19830 19830 GO BU MIN 860	5-9 0-1 2926-66 2906-65 ULLS FIN FG-FGA 160-354	.556 .000 98 .437 65 .443 VAL 20 PCT .452	0-0 0-0 7 446-12 8 453-13 013-20 3FG-FGA 17-62	09 .346 14 RE PCT .274	2-4 0-0 1343-173 1350-182 GULAR 5 FT-FTA 101-124	.500 .88 .773 .26 .735 SEASU PCT .815	5 1 3 102 9 90 ON OFF 40	6 0 6 2514 1 2469 DEF 118	11 1 3540 3370 707 158	0 1886 1545 AST 85	7-0 0-0 1617-10 1609-16 PF-DQ 53-0	2 0 588 600 STL 24	2 0 1171 1123 70 59	1 0 417 477 477	12 0 7641 7615 PTS 438	1.7 0.0 93.2 92.9 AVG 19.0	6 0 118 128 HI 37
Thomas (CHI) Amundson BULLS OPPONENTS (48-34) C. PLAYER Deng Rose	7-0 1-0 82 82 HICA G-GS 23-23 10-10	36 2 19830 19830 MIN 860 311	5-9 0-1 2926-66 2906-65 ULLS FIM FG-FGA 160-354 58-164	.556 .000 98 .43 ; 65 .44 ; VAL 20 PCT .452 .354	0-0 0-0 7 446-12 8 453-13 013-20 3FG-FGA 17-62 16-47	09 .346 14 RE PCT .274 .340	2-4 0-0 1343-173 1350-182 GULAR . FT-FTA 101-124 27-32	.500 .88 .773 .26 .735 SEASU PCT .815 .844	5 1 3 102 9 90 ON OFF 40 9	6 0 0 0 0 0 0 0 0 0 0 0 0 0 0 0 0 0 0 0	11 1 3540 3370 707 158 32	0 1886 1545 AST 85 43	7-0 0-0 1617-10 1609-16 PF-DQ 53-0 15-0	2 0 588 600 STL 24 5	2 0 1171 1123 70 59 34	1 0 417 477 BLK 4 1	12 0 7641 7615 PTS 438 159	1.7 0.0 93.2 92.9 AVG 19.0 15.9	6 0 118 128 128
Thomas (CHI) Amundson BULLS OPPONENTS (48-34) C PLAYER Deng	7-0 1-0 82 82 82 HICA 6-6S 23-23	36 2 19830 19830 GO BU MIN 860	5-9 0-1 2926-66 2906-65 ULLS FIN FG-FGA 160-354	.556 .000 98 .437 65 .443 VAL 20 PCT .452	0-0 0-0 7 446-12 8 453-13 013-20 3FG-FGA 17-62	09 .346 14 RE PCT .274	2-4 0-0 1343-173 1350-182 GULAR 5 FT-FTA 101-124	.500 .88 .773 .26 .735 SEASU PCT .815	5 1 3 102 9 90 ON OFF 40	6 0 6 2514 1 2469 DEF 118	11 1 3540 3370 707 158	0 1886 1545 AST 85	7-0 0-0 1617-10 1609-16 PF-DQ 53-0	2 0 588 600 STL 24	2 0 1171 1123 70 59	1 0 417 477 477	12 0 7641 7615 PTS 438	1.7 0.0 93.2 92.9 AVG 19.0	6 0 118 128 HI 37
Thomas (CHI) Amundson BULLS OPPONENTS (48-34) C. PLAYER Deng Rose Boozer	7-0 1-0 82 82 HICA G-GS 23-23 10-10 76-76 67-67 71-9	36 2 19830 19830 GO BU MIN 860 311 2141 2591 1939	5-9 0-1 2926-66 2906-65 ULLS FIN FG-FGA 160-354 58-164 447-980 275-693 298-718	.556 .000 .000 .000 .000 .000 .000 .000	0-0 0-0 7 446-12 8 453-13 013-20 3FG-FGA 17-62 16-47 0-2 68-240 133-332	09 .346 PCT .274 .340 .000 .283 .401	2-4 0-0 1343-173 1350-182 GULAR 3 FT-FTA 101-124 27-32 148-193 260-338 201-227	.500 .88 .773 .26 .735 SEASU PCT .815 .844 .767 .769 .885	5 1 3 102 9 90 0N 0FF 40 9 137 87 15	6 0 0 2514 2469 DEF 118 23 495 243 115	11 1 3540 3370 158 32 632 330 130	0 1886 1545 AST 85 43 118 175 313	7-0 0-0 1617-10 1609-16 FF-DQ 53-0 15-0 216-0 106-0 147-0	2 0 588 600 S7L 24 5 53 127 53	2 0 1171 1123 70 59 34 154 102 125	1 0 417 477 477 BLK 4 1 22 36 3	12 0 7641 7615 PTS 438 159 1042 878 930	1.7 0.0 93.2 92.9 AVG 19.0 15.9 13.7 13.1 13.1	118 128 128 HI 37 20 31 26 33
Thomas (CHI) Amundson BULLS OPPONENTS (48-34) C. PLAYER Deng Rose BOOzer Butler Augustin (TOT) Augustin (CHI)	7-0 1-0 82 82 HICA G-GS 23-23 10-10 76-76 67-67 71-9 61-9	36 2 19830 19830 MIN 860 311 2141 2591 1939 1857	5-9 0-1 2926-66. 2906-65. ULLS FIII FG-FGA 160-354 58-164 447-980 275-693 298-718 291-694	.556 .000 .98 .437 .65 .443 	0-0 0-0 7 446-12 8 453-13 013-20 3FG-FGA 17-62 16-47 0-2 68-240 133-332 132-321	09 .346 14 RE PCT .274 .340 .000 .283 .401 .411	2-4 0-0 1343-173 1350-182 GULAR : FT-FTA 101-124 27-32 148-193 260-338 201-227 195-221	.500 .88 .773 .26 .739 .815 .844 .767 .769 .885 .882	5 1 3 102 9 90 DN OFF 40 9 137 87 15 15	6 0 6 2514 1 2469 DEF 118 23 495 243 115 111	11 1 3540 3370 158 32 632 330 130 126	0 1886 1545 85 43 118 175 313 303	7-0 0-0 1617-10 1609-16 PF-DQ 53-0 15-0 216-0 106-0 147-0 140-0	2 0 588 600 STL 24 5 53 127 53 52	2 0 1171 1123 70 59 34 154 102 125 116	1 0 417 477 477 BLK 4 1 22 36 3 3	12 0 7641 7615 PTS 438 159 1042 878 930 909	1.7 0.0 93.2 92.9 AVG 19.0 15.9 13.7 13.1 14.9	6 0 118 128 128 HI 37 20 31 26 33 33
Thomas (CHI) Amundson BULLS OPPONENTS (48-34) C PLAYER Deng Rose Boozer Butler Augustin (TOT) Augustin (CHI) Gibson	7-0 1-0 82 82 HICA G-GS 23-23 10-10 76-76 67-67 71-9 61-9 82-8	36 2 19830 19830 MIN 860 311 2141 2591 1939 1857 2351	5-9 0-1 2926-66: 2906-65: ULLS FIII FG-FGA 160-354 58-164 447-980 275-693 298-718 291-694 429-896	.556 .000 .000 .000 .000 .000 .000 .000	0-0 0-0 7 446-12 8 453-13 013-20 3FG-FGA 17-62 16-47 0-2 68-240 133-332 132-321 0-7	14 RE 0 PCT .274 .340 .000 .283 .401 .411 .000	2-4 0-0 1343-173 1350-182 GULAR : FT-FTA : 101-124 27-32 148-193 260-338 201-227 195-221 211-281	.500 .28 .773 .26 .735 .815 .815 .844 .767 .769 .885 .882 .751	5 1 3 102 9 90 0 0 0 137 40 9 137 87 15 15 200	6 0 6 2514 1 2469 DEF 118 23 495 243 115 111 358	11 1 3540 3370 158 32 632 330 130 126 558	0 1886 1545 85 43 118 175 313 303 91	7-0 0-0 1617-10 1609-16 53-0 15-0 216-0 106-0 147-0 140-0 207-2	2 0 588 600 S7L 24 5 53 127 53 52 41	2 0 1171 1123 70 59 34 154 102 125 116 150	1 0 417 477 477 8LK 4 1 22 36 3 3 112	12 0 7641 7615 PTS 438 159 1042 878 930 909 1069	1.7 0.0 93.2 92.9 19.0 15.9 13.7 13.1 14.9 13.0	6 0 118 128 HI 37 20 31 26 33 33 26
Thomas (CHI) Amundson BULLS OPPONENTS (48-34) C. PLAYER Deng Rose Boozer Butler Augustin (TOT) Augustin (CHI) Gibson Noah	7-0 1-0 82 82 HICA 6-6S 23-23 10-10 76-76 67-67 71-9 61-9 82-8 80-80	36 2 19830 19830 MIN 860 311 2141 2591 1939 1857 2351 2820	5-9 0-1 2926-66: 2906-65: ULLS FIII FG-FGA 160-354 58-164 447-980 275-693 298-718 291-694 429-896 380-800	.556 .000 .000 .000 .000 .000 .000 .000	0-0 0-0 7 446-12 8 453-13 013-20 3FG-FGA 17-62 16-47 0-2 68-240 133-332 132-321 0-7 0-2	9 .346 PCT .274 .340 .000 .283 .401 .411 .000	2-4 0-0 1343-173 1350-182 GULAR 3 FT-FTA 101-124 27-32 148-193 260-338 201-227 195-221 211-281 247-335	.500 	5 1 3 102 9 90 0 0 0 0 137 40 9 137 87 15 15 200 282	6 0 0 DEF 118 23 495 243 115 111 358 618	11 1 3540 3370 158 32 632 330 130 126 558 900	0 1886 1545 43 118 175 313 303 91 431	7-0 0-0 1617-10 1609-16 53-0 15-0 216-0 106-0 147-0 140-0 207-2 245-2	2 0 588 600 STL 24 5 53 127 53 52 41 99	2 0 1171 1123 70 59 34 154 102 125 116 150 194	1 0 417 477 477 8LK 4 1 22 36 3 3 112 121	12 0 7641 7615 438 159 1042 878 930 909 1069 1007	1.7 0.0 93.2 92.9 19.0 15.9 13.7 13.1 14.9 13.0 12.6	6 0 118 128 HI 37 20 31 26 33 33 26 26
Thomas (CHI) Amundson BULLS OPPONENTS (48-34) C. PLAYER Deng Rose Boozer Butler Augustin (TOT) Augustin (CHI) Glbson Noah Dunleavy	7-0 1-0 82 82 82 HICA G-GS 23-23 10-10 76-76 67-67 71-9 61-9 82-8 80-80 82-61	36 2 19830 19830 MIN 860 311 2141 2591 1939 1857 2351 2820 2584	5-9 0-1 2926-66. 2906-65. ULLS FIN FG-FGA 160-35-4 447-980 275-693 298-718 291-694 429-896 380-800 333-774	.556 .000 98 .437 65 .443 VAL 20 PCT .452 .354 .456 .397 .415 .419 .479 .475	0-0 0-0 7 446-12 8 453-13 013-20 3F6-F6A 17-62 16-47 0-2 68-240 133-332 132-321 0-7 0-2 123-324	9 .346 PCT .274 .340 .000 .283 .401 .411 .000 .000	2-4 0-0 1343-173 1350-182 GULAR 3 FT-FTA 101-124 27-32 148-193 260-338 201-227 195-221 211-281 247-335 140-164	.500 	5 1 3 102 9 90 0 0 0 0 137 40 9 137 87 15 15 200 282 46	6 0 0 DEF 118 23 495 243 115 111 358 618 299	11 1 3540 3370 158 32 632 330 130 126 558 900 345	0 1886 1545 43 118 175 313 303 91 431 186	7-0 0-0 1617-10 1609-16 53-0 15-0 216-0 106-0 147-0 140-0 207-2 245-2 163-0	2 0 588 600 STL 24 5 53 127 53 52 41 99 64	2 0 1171 1123 70 59 34 154 102 125 116 150 194 108	1 0 417 477 477 8LK 4 1 22 36 3 3 112 121 46	12 0 7641 7615 438 159 1042 878 930 909 1069 1007 929	1.7 0.0 93.2 92.9 19.0 15.9 13.7 13.1 14.9 13.0 12.6 11.3	6 0 118 128 128 HI 37 20 31 26 33 33 26 26 26 24
Thomas (CHI) Amundson BULLS OPPONENTS (48-34) C. PLAYER Deng Rose Boozer Butler Augustin (TOT) Augustin (TOH) Gibson Noah Dunleavy Hinrich	7-0 1-0 82 82 82 HICA 6-63 23-23 10-10 76-76 67-67 71-9 61-9 82-8 80-80 82-61 73-61	36 2 19830 19830 MIN 860 311 2141 2591 1939 1857 2351 2820 2584 2116	5-9 0-1 2926-66. 2906-65. ULLS FIM F6-F6A 160-354. 447-980 275-693 298-718 291-694 429-896 380-800 333-774 243-619	.556 .000 98 .437 65 .443 VAL 20 .452 .354 .456 .397 .415 .419 .479 .475 .430 .393	0-0 0-0 7 446-12 8 453-13 013-20 3F6-F6A 17-62 16-47 0-2 68-240 133-332 132-321 0-7 0-2 123-324 85-242	9 .346 PCT .274 .340 .000 .283 .401 .411 .000 .000 .380 .351	2-4 0-0 1343-173 1350-182 GULAR 3 FT-FTA 101-124 27-32 148-193 260-338 201-227 195-221 211-281 247-335 140-164 95-125	.500 .88 .773 .26 .735 .826 .735 .815 .844 .767 .769 .885 .882 .751 .737 .854 .760	5 1 3 102 9 90 0N 0FF 40 9 137 87 15 15 200 282 46 31	6 0 0 5514 2469 18 23 495 243 115 111 358 618 299 161	11 1 3540 3370 158 32 632 330 130 126 558 900 345 192	0 1886 1545 85 43 118 175 313 303 91 431 186 286	7-0 0-0 1617-10 1609-16 53-0 15-0 216-0 106-0 147-0 140-0 207-2 245-2 163-0 203-2	2 0 588 600 871 24 5 53 127 53 52 41 99 64 80	2 0 1171 1123 70 59 34 154 102 125 116 150 194 108 120	1 0 417 477 477 8 BLK 4 1 1 22 2 36 3 3 112 121 46 26	12 0 7641 7615 438 159 1042 878 930 909 1007 929 666	1.7 0.0 93.2 92.9 19.0 15.9 13.7 13.1 14.9 13.0 12.6 11.3 9.1	6 0 118 128 128 137 20 31 26 33 33 26 26 24 19
Thomas (CHI) Amundson BULLS OPPONENTS (48-34) C. PLAYER Deng Rose Boozer Butler Augustin (TOT) Augustin (CHI) Gibson Noah Dunleavy Hinrich Fredette (TOT)	7-0 1-0 82 82 82 HICA 6-6\$ 23-23 10-10 76-76 67-67 71-9 61-9 82-8 80-80 82-61 73-61 49-0	36 2 19830 19830 MIN 860 311 2591 1939 1857 2351 2820 2584 2116 519	5-9 0-1 2926-66-2 2906-65- ULLS FIII FG-F6A 160-354 58-164 447-980 275-693 298-718 291-694 429-896 380-800 333-7719 107-227	.556 .000 98 .433 65 .443 VAL 20 PCT .452 .354 .456 .397 .419 .479 .475 .430 .393 .471	0-0 0-0 7 446-12 8 453-13 013-20 3F6-FGA 17-62 16-47 0-2 68-240 133-332 132-321 0-7 0-2 123-324 85-242 40-84	99 .346 PCT .274 .340 .000 .283 .401 .411 .000 .000 .380 .351 .476	2-4 0-0 1343-173 1350-182 GULAR: FT-FTA 101-124 27-32 148-193 260-338 201-227 195-221 211-281 247-335 140-164 95-125 19-21	.500 	5 1 1 3 3 9 9 000 000 000 137 15 15 15 200 282 46 31 8	6 0 0 5514 2469 1 2469 1 1 1 1 1 1 1 1 1 1 1 1 1 1 1 1 1 1 1	11 1 1 3540 3370 3370 158 32 632 330 126 558 900 345 192 52	0 1886 1545 85 43 118 175 313 303 91 431 186 286 64	7-0 0-0 1617-10 1609-16 53-0 15-0 216-0 106-0 147-0 140-0 207-2 245-2 245-2 163-0 203-2 35-0	2 0 588 600 571 24 5 53 127 53 52 41 99 64 80 14	2 0 1171 1123 70 59 34 154 102 125 116 150 194 108 120 48	1 0 417 477 477 22 36 3 3 112 121 46 26 3	12 0 7641 7615 PTS 438 159 1042 878 930 909 1069 1007 929 666 273	1.7 0.0 93.2 92.9 19.0 15.9 13.7 13.1 14.9 13.0 12.6 11.3 9.1 5.6	6 0 118 128 128 128 37 20 31 26 33 33 26 26 24 19 24
Thomas (CHI) Amundson BULLS OPPONENTS (48-34) C. PLAYER Deng Rose Boozer Butler Augustin (TOT) Augustin (TOH) Gibson Noah Dunleavy Hinrich	7-0 1-0 82 82 82 HICA 6-6S 23-23 10-10 76-76 67-67 71-9 61-9 82-8 80-80 82-61 73-61 49-0 8-0	36 2 19830 19830 19830 60 BU 860 311 2141 2591 1939 1857 2351 2820 2584 2116 519 56	5-9 0-1 2926-66: 2906-65: ULLS FIN FG-FGA 160-354 58-164 275-693 298-718 291-693 380-800 333-774 243-619 107-227 13-29	.556 .000 .000 .000 .000 .000 .000 .000	0-0 0-0 7 446-12 8 453-13 0113-20 3F6-FGA 17-62 16-47 0-2 68-240 133-332 132-321 0-7 0-2 123-324 40-84 4-11	99 .346 PCT .274 .340 .000 .283 .401 .411 .000 .000 .380 .351 .476 .364	2-4 0-0 1343-173 1350-182 GULAR: 011-124 27-32 148-193 260-338 201-227 195-221 211-281 247-335 140-164 95-125 19-21 2-2	.500 	5 1 3 102 9 90 0 0 0 0 137 87 15 15 200 282 46 31 8 1	6 0 0 0 0 0 0 0 0 0 0 0 0 0 0 0 0 0 0 0	11 1 1 1 3340 1 3370 158 32 632 330 126 558 900 345 192 52 7	0 1886 1545 85 43 118 175 313 303 91 431 186 286 64 3	7-0 0-0 1617-10 1609-16 53-0 15-0 216-0 106-0 147-0 140-0 207-2 245-2 163-0 203-2	2 0 588 600 571 24 5 53 127 53 52 41 99 64 80 14 0	2 0 1171 1123 70 59 34 154 102 125 116 150 194 108 120	1 0 417 477 477 477 22 36 3 3 112 121 46 26 3 0	12 0 7641 7615 P7S 438 159 1042 878 930 909 1069 1007 929 666 273 32	1.7 0.0 93.2 92.9 19.0 15.9 13.7 13.1 14.9 13.0 12.6 11.3 9.1 5.6 4.0	6 0 118 128 128 137 20 31 26 33 33 26 26 24 19 24 17
Thomas (CHI) Amundson BULLS OPPONENTS (48-34) C. PLAYER Deng Rose Boozer Butler Augustin (TOT) Augustin (TOH) Gibson Noah Dunleavy Hinrich Fredette (TOT) Fredette (CHI) Snell	7-0 1-0 82 82 82 HICA 6-6\$ 23-23 10-10 76-76 67-67 71-9 61-9 82-8 80-80 82-61 73-61 49-0	36 2 19830 19830 MIN 860 311 2591 1939 1857 2351 2820 2584 2116 519	5-9 0-1 2926-66-2 2906-65- ULLS FIII FG-F6A 160-354 58-164 447-980 275-693 298-718 291-694 429-896 380-800 333-7719 107-227	.556 .000 98 .433 65 .443 VAL 20 PCT .452 .354 .456 .397 .419 .479 .475 .430 .393 .471	0-0 0-0 7 446-12 8 453-13 013-20 3F6-FGA 17-62 16-47 0-2 68-240 133-332 132-321 0-7 0-2 123-324 85-242 40-84	99 .346 PCT .274 .340 .000 .283 .401 .411 .000 .000 .380 .351 .476	2-4 0-0 1343-173 1350-182 FT-FTA 101-124 27-32 148-193 260-338 201-227 195-221 211-281 247-335 140-164 95-125 19-21 2-2 31-41	.500 	5 1 1 3 3 9 9 000 000 000 137 15 15 15 200 282 46 31 8	6 0 0 5514 2469 1 2469 1 1 1 1 1 1 1 1 1 1 1 1 1 1 1 1 1 1 1	11 1 1 3540 3370 3370 158 32 632 330 126 558 900 345 192 52	0 1886 1545 85 43 118 175 313 303 91 431 186 286 64	7-0 0-0 1617-10 1609-16 53-0 15-0 216-0 106-0 147-0 140-0 207-2 245-2 163-0 203-2 35-0 7-0	2 0 588 600 571 24 5 53 127 53 52 41 99 64 80 14	2 0 1171 1123 70 59 34 154 102 125 116 150 194 108 120 48 4	1 0 417 477 477 22 36 3 3 112 121 46 26 3	12 0 7641 7615 PTS 438 159 1042 878 930 909 1069 1007 929 666 273	1.7 0.0 93.2 92.9 19.0 15.9 13.7 13.1 14.9 13.0 12.6 11.3 9.1 5.6	6 0 118 128 128 128 37 20 31 26 33 33 26 26 24 19 24
Thomas (CHI) Amundson BULLS OPPONENTS (48-34) C. PLAYER Deng Rose Boozer Buller Augustin (TOT) Augustin (CHI) Gibson Noah Dunleavy Hinrich Fredette (CHI)	7-0 1-0 82 82 82 6-68 23-23 10-10 76-76 67-67 71-9 61-9 82-8 80-80 82-61 73-61 49-0 77-12 11-0 6-0	36 2 19830 19830 GO BU MIN 8600 311 2141 2591 1939 1857 2351 2820 2584 2116 519 56 1231 100 48	5-9 0-1 2926-66: 2906-85: ULLS FIN F6-F6A 160-354 58-164 447-890 298-718 291-694 429-896 303-800 333-774 243-619 107-227 13-29 129-336 18-28 5-8	.556 .000 .000 .000 .000 .000 .000 .000	0-0 0-0 7 446-12 8 453-13 0113-20 3F6-F6A 17-62 16-47 0-2 68-240 133-332 132-321 0-7 0-2 123-324 40-84 4-11 57-178 0-0 3-5	9 .346 PCT .274 .340 .000 .283 .401 .411 .000 .000 .380 .351 .476 .364 .320600	2-4 0-0 1343-173 1350-182 GULAR 3 101-124 27-32 21-22 195-221 211-281 247-335 140-164 95-121 2-2 31-41 2-5 2-4	.500	5 1 3 102 9 90 0 0 0 137 40 9 137 15 15 200 282 46 31 8 1 19	0 0 0 0 0 0 0 0 0 0 0 0 0 0 0 0 0 0 0	707 158 32 632 330 126 558 900 345 192 52 7 7 124 27 5	0 1886 1545 85 43 118 175 313 303 91 431 186 64 3 68 0 2	7-0 0-0 1617-10 1609-16 53-0 15-0 216-0 106-0 147-0 207-2 245-2 163-0 203-2 35-0 7-0 84-0	2 0 588 600 24 5 53 127 53 52 41 99 64 80 0 29 1	2 0 1171 1123 70 59 34 154 102 125 116 150 194 48 44 44 5 1	1 0 417 477 477 477 22 36 3 3 112 121 466 26 3 0 15	12 0 7641 7615 438 159 1042 878 930 909 1069 1007 929 666 273 32 346 38 15	1.7 0.0 93.2 92.9 19.0 19.0 19.0 13.7 13.1 14.9 12.6 4.0 4.5 4.5 2.5	6 0 118 128 128 141 37 20 33 33 26 24 19 24 17 20 12 11
Thomas (CHI) Amundson BULLS OPPONENTS (48-34) C. PLAYER Deng Rose Boozer Butler Augustin (TOT) Augustin (TOH) Gibson Noah Dunleavy Hinrich Fredette (CHI) Snell Smith (TOT) Martin Teague	7-0 1-0 82 82 82 HICA G-6S 23-23 10-10 67-67 71-9 61-9 82-8 80-80 82-61 73-61 49-0 8-0 11-0 6-0 11-0 11-0 11-0 11-0 11-0 11-	36 2 19830 19830 GO BU MIN 8600 311 2141 2591 1939 1857 2351 2351 2584 2116 519 56 1231 100 48 242	5-9 0-1 2926-66: 2906-65: ULLS FIII F6-66: 160-354 58-164 447-980 275-693 298-718 291-694 429-896 380-800 333-774 243-619 107-221 129-336 18-28 5-8 16-66	.556 .000 .0098 .433 .65 .443 .65 .442 .354 .456 .397 .479 .479 .479 .479 .479 .479 .479 .4	0-0 0-0 0-0 7 446-12 8 453-13 013-20 3F6-F6A 17-62 16-47 0-2 68-240 132-321 0-7 0-2 123-324 85-242 40-84 4-11 57-178 0-0 3-5 2-10	9 .346 PCT .274 .340 .000 .283 .401 .411 .000 .000 .380 .351 .476 .364 .320	2-4 0-0 1343-173 1350-182 1350-182 1350-182 101-124 27-32 148-193 260-382 201-227 195-221 217-281 247-335 140-164 95-125 19-21 2-2 31-41 2-5 2-4 11-16	.500	5 1 3 9 90 000 000 137 87 15 200 282 46 31 8 1 19 11	0 6 2514 1 2469 DEF 118 243 495 243 115 111 358 618 299 161 44 6 105 16 16 4 18	11 1 1 1 1 3540 1 3370 158 32 632 632 632 632 632 126 558 900 345 192 52 7 124 27 5 19	0 1886 1545 85 43 118 175 313 303 91 431 186 64 3 68 0 0 2 28	7-0 0-0 1617-10 1603-16 53-0 15-0 216-0 106-0 147-0 140-0 207-2 245-2 163-0 203-2 35-0 7-0 84-0 17-1 3-0 25-0	2 0 588 600 24 5 53 127 53 52 41 99 64 80 0 1 1 1 2	2 0 1171 1123 70 59 34 154 102 125 116 150 194 44 44 5 1	1 0 417 477 477 477 5 8 LK 4 1 222 366 3 3 112 121 246 226 3 0 0 15 2 0 4	12 0 7641 7615 PTS 438 159 1042 878 930 909 1069 1007 929 9666 273 32 346 38 15 45	1.7 0.0 93.2 92.9 19.0 15.9 13.7 13.1 14.9 13.0 12.6 4.0 4.5 3.5 2.5 2.4	6 0 118 128 128 141 37 20 31 26 26 24 19 24 17 20 12 11 10
Thomas (CHI) Amundson BULLS OPPONENTS (48-34) C. PLAYER Deng Rose Boozer Butler Augustin (TOT) Augustin (CHI) Gibson Noah Dunleavy Hinrich Fredette (TOT) Fredette (CHI) Snell Smith (TOT) Martin Teague Amundson (TOT)	7-0 1-0 82 82 82 HICA G-6S 23-23 10-10 76-76 67-67 73-61 49-0 82-8 80-80 82-61 73-61 11-0 6-0 19-2 19-0	36 2 19830 19830 GO BU MIN 8600 311 2141 2591 1939 1857 2351 2820 2584 2116 519 56 1231 100 48	5-9 0-1 2926-66 2906-65 ULLS FIM FG-FGA 160-354 58-164 447-980 291-684 429-896 380-800 333-774 429-896 107-227 13-29 129-336 18-28 5-8 16-66	.556 .000 .000 .000 .000 .000 .000 .000	0-0 0-0 0-0 7 446-12 3 453-13 17-62 68-240 133-332 132-321 0-7 0-2 68-240 133-332 123-321 0-7 0-2 40-84 4-11 57-178 0-0 3-5 2-10 0-0	9 .346 PCT .274 .340 .000 .283 .401 .411 .000 .000 .380 .351 .476 .364 .320600	2-4 0-0 1343-173 1350-182 1350-182 1350-182 101-124 27-32 148-193 260-338 201-221 211-281 247-335 140-184 95-125 19-21 2-2 2-2 31-41 2-5 2-4 11-16 6-24	.500	5 1 3 990 000 000 137 87 15 15 200 282 46 31 8 1 19 11 1 1 28	6 0 2514 1 2469 2469 2469 2469 115 111 358 618 299 161 44 6 6 105 16 4 18 27	707 158 32 632 330 126 558 900 345 192 52 7 124 27 5 192 55	0 1886 1545 85 43 118 175 313 303 91 186 64 3 68 0 2 2 28 6	7-0 0-0 1617-10 1603-16 53-0 15-0 106-0 106-0 147-0 140-0 207-2 245-2 163-0 203-2 35-0 17-1 3-0 17-1 3-0 44-0 44-0 44-0 44-0 44-0 44-0 44-0	\$71. 24 53 53 127 53 52 41 99 64 80 14 0 29 1 1 1 2	2 0 1171 1123 70 59 34 150 125 116 150 194 108 120 48 4 44 5 1 17 14	1 0 417 477 477 477 477 477 22 36 3 3 3 112 121 46 26 3 0 0 15 2 0 0 4 11	7641 7615 P73 438 159 1042 838 1007 909 909 10007 929 666 273 32 346 38 15 38	1.7 0.0 93.2 92.9 19.0 15.9 13.7 13.1 14.9 13.0 12.6 11.3 9.1 4.5 3.5 2.5 2.4 2.4	## 128 ##
Thomas (CHI) Amundson BULLS OPPONENTS (48-34) C. PLAYER Deng Rose Boozer Butler Augustin (TOT) Augustin (CHI) Gibson Noah Dunleavy Hinrich Fredette (CHI) Snell Smith (TOT) Martin Teague Amundson (CHI) Amundson (CHI)	7-0 1-0 82 82 82 82 8-68 23-23 10-6-76 67-67 71-9 61-9 82-8 80-80 80-80 77-12 11-0 6-0 19-2 19-0 1-0	36 2 19830 19830 19830 19830 1911 2591 1939 1857 2351 2820 2584 2116 519 56 519 100 48 242 185 1100	5-9 0-1 2926-66: 2906-65: FG-FGA 160-354 58-164 447-980 298-718 291-693 298-718 291-694 429-863 333-774 243-619 107-227 13-29 129-336 18-28 16-68 16-32 0-0	.556 .000 .009 .009 .000 .000 .000 .000 .00	0-0 0-0 0-0 0-0 0-0 0-0 0-0 0-2 0-2 0-2	9 .346 PCT .274 .340 .000 .283 .401 .411 .000 .000 .380 .351 .476 .364 .320600	2-4 0-0 1343-173 1350-182 1350-182 101-124 27-32 148-193 200-338 201-227 195-221 211-281 247-335 140-164 95-125 19-21 2-2 31-41 19-21 2-5 2-4 11-16 6-24 0-0	.500	5 1 3 9 90 0DN 0FF 40 9 137 87 15 15 200 282 46 31 8 1 19 11 1 1 28 0	0 0 2514 1 2469 18 23 115 111 358 618 299 161 44 6 6 105 16 4 4 18 27 0	707 158 32 632 330 130 126 558 900 345 192 52 7 7 124 27 5 19 55 0	0 1886 1545 85 43 118 1175 313 303 91 431 186 64 3 68 0 2 28 66 0	7-0 0-0 1607-10 1609-16 53-0 216-0 106-0 207-2 245-2 163-0 203-2 245-2 163-0 7-0 84-0 17-1 3-0 25-0 49-2 0-0	2 0 588 600 571 24 5 53 127 53 52 41 40 0 29 1 1 1 2 9 0 0	2 0 1171 1123 70 59 34 154 102 125 116 150 194 108 120 48 4 44 5 1 17 14 0	1 0 417 477 477 477 477 477 22 36 3 3 3 112 121 46 26 3 0 0 15 2 0 0 4 11 0 0	7641 7615 PTS 438 159 909 1007 929 666 273 32 3346 45 45 45 45	1.7 0.0 93.2 92.9 19.0 15.9 13.7 13.1 13.0 12.6 11.3 9.1 4.5 3.5 2.5 2.4 2.0 0.0	## 128 ##
Thomas (CHI) Amundson BULLS OPPONENTS (48-34) C. PLAYER Deng Rose Boozer Butler Augustin (TOT) Augustin (CHI) Gibson Noah Dunleavy Hinrich Fredette (CHI) Snell Smith (TOT) Martin Teague Amundson (TOT) Amundson (CHI) Mohammed	7-0 1-0 82 82 82 6-63 23-23 10-10-6-76-76 67-67 71-9 61-9 82-8 80-80 77-12 11-0 6-0 77-12 11-0 80-2 11-0 80-3 11-0 80-8 11-0 80-8 80-8 80-8 80-8 80-8	36 2 19830 19830 60 BL 60 BL 2591 1939 1857 2351 22584 2116 519 56 1231 100 48 242 185 1 1 562	5-9 0-1 2926-66. 2906-65. ULLS FIN F6-F6A 160-354 58-164 447-980 298-718 291-694 429-896 333-704 243-619 107-227 13-29 129-336 18-28 5-8 16-66 16-32 0-0	.556 .000 .000 .000 .000 .000 .000 .000 .00	0-0 0-0 0-0 0-0 0-0 0-0 0-0 0-2 0-2 0-2	99 .346 PCT .274 .340 .000 .283 .401 .411 .000 .351 .476 .364 .320600 .200	2-4 0-0 1343-173 1350-182 GULAR 3 101-124 27-32 148-193 260-338 201-227 195-221 211-281 247-335 140-184 95-125 19-21 2-2 31-41 2-5 2-4 11-16 6-24 0-0 16-30	.500 .500 .773 .7815 .815 .844 .769 .882 .751 .737 .854 .760 .905 .905 .905 .905 .905 .906 .906 .907 .908	5 1 1029 900 000 000 000 137 15 200 282 46 31 8 1 19 11 1 1 1 2 8 0 0 0 0 0 0 0 0 0 0 0 0 0 0 0 0 0 0	0 0 2514 1 2469 1 1 2469 1 1 2469 1 1 2469 1 1 2469 1 1 1 1 1 1 1 1 1 1 1 1 1 1 1 1 1 1 1	11 1 1 1 3540 0 3370 1 158 32 632 330 130 126 558 900 345 192 52 192 55 19 55 0 0 175	0 1886 1545 85 43 118 175 313 303 303 91 431 186 64 3 68 6 0 2 2 28 6 0 0 2 0 2 0 2 0 0 0 0 0 0 0 0 0 0 0 0	7-0 0-0 1607-10 1603-16 53-0 106-0 147-0 106-0 147-0 207-2 245-2 163-0 203-2 235-2 7-0 84-0 17-1 3-0 25-0 49-2 0-0	2 0 588 600 587 24 5 53 127 53 52 41 99 64 80 14 0 29 1 1 2 9 9	2 0 1171 1123 70 59 34 102 125 116 150 194 44 44 5 1 17 14 0 37	1 0 417 477 477 477 477 477 477 477 477 477	12 0 7641 7615 PTS 438 438 930 1007 929 1007 929 346 666 273 342 346 38 15 45 38	17 0.0 93.2 92.9 15.9 19.0 15.9 13.7 13.1 14.9 13.0 6.4 4.5 3.5 2.5 2.4 2.0 0.0 1.6	6 0 118 128 128 141 20 31 32 32 62 62 44 19 24 17 7 7 0 9 9
Thomas (CHI) Amundson BULLS OPPONENTS (48-34) C. PLAYER Deng Rose Boozer Burler Augustin (TOT) Augustin (CHI) Gibson Noah Dunleavy Hinrich Fredette (CHI) Snell Smith (TOT) Martin Teague Amundson (TOT) Amundson (CHI) Mohammed Shengelia (TOT)	7-0 1-0 82 82 82 HICA 6-65 3-23-23 10-10 76-76 67-67 71-9 80-80 82-81 73-61 49-0 8-0 19-2 11-0 6-0 19-2 19-0 10-1 10-1 10-1 10-1 10-1 10-1 10-1	36 2 19830 19830 60 BU MIN 860 311 2414 2591 1939 1857 2351 2820 2584 2116 519 56 1231 100 48 242 185 1 1 562 1 155 1	5-9 0-1 2926-66-2906-65- 2906-	.556 .000 .009 .009 .009 .009 .009 .009 .00	0-0 0-0 0-0 0-0 0-0 0-0 0-1 0-2 0-2 0-2 0-2 123-324 0-1 0-0 0-0 0-0 0-0 0-0 0-0 0-0 0-0 0-0	99 .346 PCT .274 .340 .000 .283 .401 .411 .000 .380 .351 .476 .364 .320600 .200	24 0-0 1343-173 1350-18: 1350-18: 1550-18: 101-124 27-32 260-338 201-227 211-28: 140-164 247-335 140-164 2-2 2-2 2-2 2-2 2-3 18-16 16-63 16-30 3-8	.500	5 1 102 900 100 100 100 100 100 100 100 100 100	0 0 2514 2469 243 115 111 444 6 105 16 4 18 27 0 109 12	11 1 1 1 3540 3370 3370 3370 3370 32 632 330 130 126 5588 9900 345 192 57 7 124 27 5 19 55 0 0 175 16	0 1886 1545 85 85 118 175 313 303 91 431 186 64 3 68 60 2 2 28 6 0 0 14	7-0 0-0 1607-10 1609-16 53-0 15-0 216-0 106-0 147-0 140-0 207-2 245-2 245-2 245-2 245-2 245-2 15-0 17-1 3-0 49-2 0-0 77-0 18-0 18-0 18-0 18-0 18-0 18-0 18-0 18	2 0 588 600 24 5 53 127 53 52 41 99 64 80 14 0 29 1 1 1 2 2 9 0 0 14 3	2 0 1171 1123 70 59 34 154 102 125 116 150 194 120 48 4 44 5 1 17 14 0 37 12	1 0 417 477 477 477 477 477 22 236 3 3 112 121 426 226 3 0 0 15 2 0 0 4 11 0 0 30 1	12 0 7641 7615 P73 438 159 1007 909 666 273 346 38 0 124 29	17, 0.0 93.2 92.9 19.0 15.9 13.7 13.1 13.1 14.9 12.6 11.3 9.1 4.5 3.5 5.6 4.0 4.5 2.2 2.4 2.0 0.0 1.6 1.1	## 17 20 31 26 26 24 19 24 17 20 12 11 10 7 0 9 7
Thomas (CHI) Amundson BULLS OPPONENTS (48-34) C. PLAYER Deng Rose Butler Augustin (TOT) Augustin (CHI) Gibson Noah Dunleavy Hinrich Frederte (CHI) Snell Smith (TOT) Martin Teague Amundson (CHI) Mohammed Shengelia (TOT) Shengelia (CHI)	7-0 1-0 82 82 82 HICA 6-63 23-0-3 23-0-3 210-10 76-76 67-67 71-9 61-9 82-8 80-80 82-61 73-61 49-0 8-0 11-0 19-2 19-0 1-0 80-1 9-0 9-0 9-0	36 2 19830 19830 19830 19830 1939 18577 2351 2820 2584 2116 519 100 48 242 185 1 1562 1555 17	5-9 0-1 2926-66. 2906-65. VILLS FIN 160-354 160-354 47-980 275-693 298-718 291-694 429-896 380-800 333-774 243-619 107-227 13-29 129-336 18-28 16-66 16-32 0-0 54-126 13-28	.556 .000	0-0 0-0 0-0 0-0 0-0 0-0 0-0 0-0 0-0 0-0	99 .346 PCT .274 .000 .340 .000 .283 .401 .411 .000 .000 .380 .351 .364 .320600	24 0-0 1343-17: 1350-18: 101-124 27-32 260-338 201-227 211-281 247-335 18-21 21-281 2-2 31-4 1-16 6-2 16-3 0 3-8 0-0	.500 .738 .778 .788 .788 .788 .788 .788 .788 .788 .788 .788 .789 .7	5 1 1029 900 100 100 100 100 100 100 100 100 10	0 0 25141 2469 243 115 111 358 8618 299 161 44 6 6 105 16 4 18 27 0 109 12 2 2	11 1 1 1 1 1 1 1 1 1 1 1 1 1 1 1 1 1 1	0 1886 1545 85 43 118 175 333 391 431 186 64 3 68 0 2 286 6 0 2 20 14 21 21 21 21 21 21 21 21 21 21 21 21 21	7-0 0-0 1677-1	2 0 588 600 24 5 53 127 53 52 41 99 64 80 14 0 29 1 1 2 2 9 0 0 14 3 1	2 0 1171 1123 70 59 34 1154 102 125 116 1150 120 48 44 44 5 1 17 14 0 37 12 12 12 12 12 12 12 13 14 15 16 17 17 17 17 17 17 17 17 17 17 17 17 17	1 0 4177 4777 4777 4777 4777 4777 4777 4	12 0 7641 7615 PTS 438 438 159 1002 273 32 26 45 45 45 38 0 124 29 4	17, 0.0 93.2 92.9 19.0 15.9 13.7 13.1 14.9 12.6 11.3 9.1 5.6 4.5 3.5 2.5 2.4 2.0 0.0 1.6 1.1 0.4	## 17 20 31 26 26 24 17 20 12 11 11 10 7 7 0 9 9 7 7 2
Thomas (CHI) Amundson BULLS OPPONENTS (48-34) C. PLAYER Deng Rose Boozer Butler Augustin (TOT) Augustin (CHI) Gibson Noah Dunleavy Hinrich Fredette (CHI) Snell Smith (TOT) Martin Teague Amundson (TOT) Amundson (CHI) Mohammed Shengelia (TOT) Shengelia (CHI) James	7-0 1-0 82 82 82 HICA 6-63 23-23 10-10 76-76 67-67 71-9 82-8 80-80 82-61 73-61 11-0 80-1 1-0 80-1 1-0 1-0 1-0 1-0 1-0 1-0 1-0 1-0 1-0	36 2 19830 19830 19830 MIN 860 2141 2591 1939 2820 2584 2118 519 56 1231 100 48 242 1855 1 105 105 105 105 105 105 105 105 105	5-9 0-1 2926-66. 2996-65. 2996-65. 2996-65. 2996-65. 2996-65. 60-354 58-164 447-980 275-693 298-718 429-896 380-800 333-774 243-619 107-227 13-29 129-336 18-28 5-8 16-66 16-32 0-0 54-126 13-28 2-4 5-21	.556 .000 .008 .009 .009 .009 .009 .009 .009	0-0 0-0 446-12:3 445-13:3 17-62:16-47 17-62:16-47 0-2 68-240 0-2 133-332:10-7 0-2 123-324:40-84 4-11 2-12-32:40 0-0 0-0 0-0 0-0 0-0 0-0 1-5	99 .346 PCT .274 .340 .000 .283 .401 .411 .476 .380 .351 .476 .364 .320600 .200	24 0-0 343-172 1350-182 1350-182 150-1	.500 .738 .738 .738 .738 .738 .738 .738 .738 .738 .738 .738 .738 .731 .737 .750 .7	5 1 1 102 100 100 100 100 100 100 100 100	0 2514 1 2463 2463 495 243 115 111 3558 618 27 0 109 12 2 7 7	11 1 2 3540 1 3370 1 158 32 632 632 632 632 632 632 632 632 632	0 1886 1545 85 43 118 1175 313 303 91 1186 286 64 3 68 0 2 2 2 8 6 0 1 2 1 1 2 1 1 2 1 1 2 1 2 1 2 1 2 1 2	7-0 0-0 1607-10 1607-16 1609-16 15-0 15-0 15-0 147-0 140-0 207-2 245-2 163-0 203-2 235-0 84-0 17-1 3-0 25-0 49-2 2-0 0-0 0-0 18-0 18-0 18-0 18-0 18-0 18-0	2 0 588 600 581 24 5 53 127 53 52 41 99 64 0 29 1 1 2 2 9 0 144 3 1 2 2	2 0 1171 1123 70 59 34 154 102 125 116 150 194 108 4 4 4 4 4 5 1 1 7 1 1 7 1 1 7 1 7 1 7 1 7 1 7 1 7	1 0 4177 4777 4777 5 BLK 4 1 1 222 336 3 3 1112 122 121 121 6 26 6 3 0 0 15 5 2 0 0 4 11 0 0 0 0 0 0 0	12 0 7641 7615 PTS 438 159 1042 930 909 1069 1060 32 32 346 38 15 45 38 0 124 29 4 11	1.7 0.0 93.2 92.9 92.9 15.9 15.9 13.7 13.1 13.1 13.1 12.6 11.3 5.6 4.0 4.5 2.5 2.4 2.0 0.0 1.6 1.1 0.4 1.0	## 37 20 31 26 33 33 26 6 24 19 24 17 7 0 0 9 9 7 7 2 5 5
Thomas (CHI) Amundson BULLS OPPONENTS (48-34) C. PLAYER Deng Rose Boozer Butler Augustin (TOT) Augustin (CHI) Gibson Noah Dunleavy Hinrich Fredette (CHI) Snell Smith (TOT) Martin Teague Amundson (TOT) Amundson (TOT) Amundson (CHI) Mohammed Shengelia (TOT) Shengelia (CHI) James Brewer (TOT)	7-0 1-0 1-0 82 82 82 4-65 23-23 10-10 76-76 67-67 71-9 61-9 82-8 80-80 80-80 80-80 80-9 11-0 19-2 19-0 19-0 80-1 26-0 9-0 11-0 80-1 26-0 9-0 11-0 26-0 11-0 26-0 24-3	36 2 19830 19830 60 BU 19830 1857 23511 18939 1857 23511 100 100 100 148 242 185 156 1231 100 100 105 105 105 105 105 105 105 10	5-9 0-1 2926-66-2906-65- 2906-65- 2906-65- 2906-65- 2906-65- 2906-65- 2906-65- 2906-65- 2906-65- 2906-65- 2906-65- 2906-65- 290-718 290-718 291-694 291-694 291-694 191-295 19	.556 .000	0-0 0-0 1-46-12-2 1-463-13-20 376-763 17-62 16-47 0-2 68-240 0-2 133-332-321 0-7 0-2 123-324-40-84 4-11 0-0 0-0 0-0 0-0 0-0 0-0 0-0 0-0 0-1-1-5 1-1-8	99 .346 PCT .274 .000 .340 .000 .283 .401 .411 .000 .000 .380 .351 .364 .320600	24 0-0 1943-17:1350-18: 1350-18: 101-124 27-32 260-338 260-338 260-338 260-338 140-164 95-125 11-28 11-28 11-29 11-29 11-20 11-20 2-2 31-44 11-16 0-0 16-2 0-0 16-3 0-0 0-0 0-0 0-0 0-0 0-0 0-0 0-0 0-0 0	.500 .738 .778 .788 .788 .788 .788 .788 .788 .788 .788 .788 .789 .7	5 1 1 102	0 0 2514 1 2469 243 495 243 495 243 358 618 2299 161 44 6 6 105 16 4 18 27 0 109 112 2 7 7 12	11 1 1 3 3 3 3 3 3 3 3 3 3 3 3 3 3 3 3	0 1886 1545 85 43 118 175 303 91 431 186 286 64 3 8 8 6 0 2 2 2 8 1 1 4 1 1 1 1 1 1 1 1 1 1 1 1 1 1 1 1	7-0 0-0 1607-1	\$\frac{5}{588}\$ \\ \frac{600}{600}\$\$\$ \$\frac{577}{24}\$ \\ 5\\ 3\\ 127\\ 5\\ 3\\ 5\\ 2\\ 4\\ 0\\ 2\\ 9\\ 0\\ 1\\ 1\\ 2\\ 9\\ 0\\ 1\\ 1\\ 2\\ 9\\ 0\\ 1\\ 1\\ 2\\ 9\\ 0\\ 1\\ 1\\ 2\\ 9\\ 0\\ 1\\ 1\\ 2\\ 9\\ 0\\ 1\\ 1\\ 2\\ 9\\ 0\\ 1\\ 1\\ 2\\ 9\\ 0\\ 1\\ 1\\ 2\\ 9\\ 0\\ 1\\ 1\\ 2\\ 9\\ 0\\ 1\\ 1\\ 2\\ 9\\ 0\\ 1\\ 1\\ 2\\ 6\\ 1\\ 1\\ 2\\ 6\\ 1\\ 1\\ 1\\ 2\\ 6\\ 1\\ 1\\ 1\\ 2\\ 6\\ 1\\ 1\\ 1\\ 2\\ 6\\ 1\\ 1\\ 1\\ 1\\ 2\\ 6\\ 1\\ 1\\ 1\\ 1\\ 1\\ 1\\ 1\\ 1\\ 1	2 0 1171 1123 70 59 34 154 102 125 116 1150 194 108 120 48 44 44 5 1 17 17 14 0 37 12 12 12 12 12 12 12 12 12 12 12 12 12	1 0 4177 4777 4777 4777 5 BLK 4 1 222 36 3 3 3 112 1221 466 26 3 0 0 15 2 2 0 4 4 11 1 0 0 300 1 0 0 0 1	12 7641 7615 PTS 438 159 1042 830 1007 929 1007 929 1007 929 32 33 34 35 30 15 30 102 438 109 1007 929 1007 929 124 45 45 45 45 45 45 45 45 45 4	17 0.0 93.2 92.9 19.0 15.9 13.7 13.1 13.1 14.9 13.0 12.6 4.0 4.5 2.5 2.4 2.0 0.0 1.6 1.1 0.3	## 128 ##
Thomas (CHI) Amundson BULLS OPPONENTS (48-34) C. PLAYER Deng Rose Boozer Butler Augustin (TOT) Augustin (CHI) Gibson Noah Dunleavy Hinrich Fredette (CHI) Snell Smith (TOT) Martin Teague Amundson (CHI) Mohammed Shengelia (CHI) James Brewer (CHI) James Brewer (CHI)	7-0 1-0 1-0 82 82 4 6-63 23-23 10-10 76-76 67-67 71-9 61-9 82-8 80-80 80-80 80-80 19-0 19-0 19-0 19-0 19-0 19-0 11-0 9-0 11-10 9-0 11-10 1	36 2 19830 19830 60 Bl MIN 860 311 2141 25911 8857 2351 22584 2116 518 56 518 100 48 242 185 1 156 2 17 77 160 2	5-9 0-1 2926-66. 2906-65. 2906-65. 2906-65. WLLS FIN 160-354 160-354 447-980 275-693 298-718 291-694 429-896 380-800 333-774 243-619 107-227 13-29 129-336 18-28 16-66 16-32 0-0 54-126 13-28 2-4 5-21 3-15	.556 .000 .000 .000 .000 .000 .000 .000	0-0 0-0 446-12 445-13 445-13 1-62 18-47 0-2 68-240 0-7 0-2 68-240 0-7 0-2 85-242 40-84 41-15 57-178 0-0 0-0 0-0 0-15 1-62	99 .346 PET .274 .340 .000 .283 .401 .000 .000 .380 .000 .351 .476 .364 .320	24 0-0 1343-17: 1350-18: 1350-18: 101-124 27-32: 260-338 260-338 201-227 191-281 247-335 18-21 25-22 31-41 2-5 2-4 11-16 6-24 0-2 0-2 0-2 0-2 0-2	.500 .738 .738 .738 .738 .738 .738 .738 .738 .738 .738 .738 .738 .731 .737 .750 .7	5 1 102 102 102 102 102 102 102 102 102 1	0 2514 1 2469 DEF 118 23 495 243 115 111 358 618 618 44 6 6 105 166 4 18 27 0 109 12 2 7 7 12 0 0	11 1 2 3540 3370 158 32 652 330 130 126 652 330 130 126 558 192 52 7 124 27 5 19 555 0 175 16 2 2 7 14 0	0 1886 1545 85 43 118 175 313 303 91 431 186 64 3 68 0 2 28 6 6 0 2 20 14 2 2 17 10 0	7-0 0-0 1607-10 1609-16 1617-10 1609-16 153-0 15-0 106-0 147-0 106-0 147-0 153	2 0 588 600 588 600 531 24 5 53 127 53 52 41 40 0 14 0 29 1 1 1 2 2 9 0 14 3 1 1 2 6 6 0	2 0 1171 1123 159 344 154 150 150 194 16 10 120 48 4 44 45 5 1 1 17 14 10 0 37 12 1 5 2 0 0	1 0 4177 4777 4777 5 BLK 4 1 1 222 336 3 3 1112 122 121 121 6 26 6 3 0 0 15 5 2 0 0 4 11 0 0 0 0 0 0 0	12 0 7645 7615 P73 438 159 1047 829 909 1007 829 1007 829 346 45 15 45 45 45 45 45 45 46 47 47 47 47 47 47 47 47 47 47 47 47 47	1.7 0.0 93.2 92.9 92.9 19.0 19.0 15.9 13.7 13.1 14.9 13.0 12.6 4.5 3.5 2.5 2.4 2.0 0.0 1.6 1.1 0.4 1.0 0.3 0.0 0.0	## 128 ## 17 20
Thomas (CHI) Amundson BULLS OPPONENTS (48-34) C. PLAYER Deng Rose Boozer Butler Augustin (TOT) Augustin (CHI) Gibson Noah Dunleavy Hinrich Fredette (CHI) Snell Smith (TOT) Martin Teague Amundson (TOT) Amundson (TOT) Amundson (CHI) Mohammed Shengelia (TOT) Shengelia (CHI) James Brewer (TOT)	7-0 1-0 1-0 82 82 82 4-65 23-23 10-10 76-76 67-67 71-9 61-9 82-8 80-80 80-80 80-80 80-9 11-0 19-2 19-0 19-0 80-1 26-0 9-0 11-0 80-1 26-0 9-0 11-0 26-0 11-0 26-0 24-3	36 2 19830 19830 60 BU 19830 1857 23511 18939 1857 23511 100 100 100 148 242 185 156 1231 100 100 105 105 105 105 105 105 105 10	5-9 0-1 2926-66-2906-65- 2906-65- 2906-65- 2906-65- 2906-65- 2906-65- 2906-65- 2906-65- 2906-65- 2906-65- 2906-65- 2906-65- 290-718 290-718 291-694 291-694 291-694 191-295 19	.556 .000 .008 .009 .009 .009 .009 .009 .009	0-0 0-0 1-46-12-2 1-463-13-20 376-763 17-62 16-47 0-2 68-240 0-2 133-332-321 0-7 0-2 123-324-40-84 4-11 0-0 0-0 0-0 0-0 0-0 0-0 0-0 0-0 0-1-1-5 1-1-8	99 .346 PCT .274 .340 .000 .283 .401 .411 .476 .380 .351 .476 .364 .320600 .200	24 0-0 1943-17:1350-18: 1350-18: 101-124 27-32 260-338 260-338 260-338 260-338 140-164 95-125 11-28 11-28 11-29 11-29 11-20 11-20 2-2 31-44 11-16 0-0 16-2 0-0 16-3 0-0 0-0 0-0 0-0 0-0 0-0 0-0 0-0 0-0 0	.500 .500 .500 .731 .815 .844 .767 .769 .885 .882 .751 .737 .854 .760 .905 .400 .500	5 1 1 102	0 0 2514 1 2469 243 495 243 495 243 358 618 2299 161 44 6 6 105 16 4 18 27 0 109 112 2 7 7 12	11 1 1 3 3 3 3 3 3 3 3 3 3 3 3 3 3 3 3	0 1886 1545 85 43 118 175 303 91 431 186 286 64 3 8 8 6 0 2 2 2 8 1 1 4 1 1 1 1 1 1 1 1 1 1 1 1 1 1 1 1	7-0 0-0 1607-1	\$\frac{5}{588}\$ \\ \frac{600}{600}\$\$\$ \$\frac{577}{24}\$ \\ 5\\ 3\\ 127\\ 5\\ 3\\ 5\\ 2\\ 4\\ 0\\ 2\\ 9\\ 0\\ 1\\ 1\\ 2\\ 9\\ 0\\ 1\\ 1\\ 2\\ 9\\ 0\\ 1\\ 1\\ 2\\ 9\\ 0\\ 1\\ 1\\ 2\\ 9\\ 0\\ 1\\ 1\\ 2\\ 9\\ 0\\ 1\\ 1\\ 2\\ 9\\ 0\\ 1\\ 1\\ 2\\ 9\\ 0\\ 1\\ 1\\ 2\\ 9\\ 0\\ 1\\ 1\\ 2\\ 9\\ 0\\ 1\\ 1\\ 2\\ 9\\ 0\\ 1\\ 1\\ 2\\ 6\\ 1\\ 1\\ 2\\ 6\\ 1\\ 1\\ 1\\ 2\\ 6\\ 1\\ 1\\ 1\\ 2\\ 6\\ 1\\ 1\\ 1\\ 2\\ 6\\ 1\\ 1\\ 1\\ 1\\ 2\\ 6\\ 1\\ 1\\ 1\\ 1\\ 1\\ 1\\ 1\\ 1\\ 1	2 0 1171 1123 70 59 34 154 102 125 116 1150 194 108 120 48 44 44 5 1 17 17 14 0 37 12 12 12 12 12 12 12 12 12 12 12 12 12	1 0 4177 4777 4777 4777 4777 4777 4777 4	12 7641 7615 PTS 438 159 1042 830 1007 929 1007 929 1007 929 32 33 34 35 30 15 30 102 438 109 1007 929 1007 929 124 45 45 45 45 45 45 45 45 45 4	17 0.0 93.2 92.9 19.0 15.9 13.7 13.1 13.1 14.9 13.0 12.6 4.0 4.5 2.5 2.4 2.0 0.0 1.6 1.1 0.3	## 128 ##
Thomas (CHI) Amundson BULLS OPPONENTS (48-34) C. PLAYER Deng Rose Boozer Butler Augustin (TOT) Augustin (CHI) Gibson Noah Dunleavy Hinrich Fredette (CHI) Snell Smith (TOT) Martin Teague Amundson (TOT) Amundson (TOT) Amundson (TOT) Shengelia (TOT) Shengelia (CHI) James Brewer (TOT) Brewer (CHI) Murphy	7-0 1-0 1-0 82 82 82 6-65 23-23 10-10 67-67 76-76 67-67 77-19 80-80 82-81 73-61 49-0 11-0 80-1 19-0 1-0 80-1 10 26-0 24-3 10-10 24-3 10-10	36 2 19830 19830 GO BU MIN 2141 1939 1857 22591 1939 1857 2252 2584 2116 56 1231 100 0 48 242 185 1 1 562 157 77 160 2 6 6 6 6 77 77	5-9 0-1 2926-66. 2996-65. 2996-65. 2996-65. 2996-65. 2996-65. 60-354 58-164 447-980 275-693 298-718 429-896 380-800 333-774 243-619 107-227 13-29 129-336 18-28 5-8 16-66 16-32 0-0 54-126 13-28 2-4 5-21 3-15 0-0 3-13	.556 .000 .000 .000 .000 .000 .000 .000	0-0 0-0 0-0 0-0 0-0 0-0 0-0 0-0 0-2 0-2	99 .346 PET .274 .340 .000 .283 .401 .000 .000 .380 .000 .351 .476 .364 .320	24 0-0 343-172 1350-182 1350-182 101-124 27-32 201-227 211-281 25-22 31-41 25-24 11-16 6-24 0-0 6-30 3-8 0-0 0-0 0-0 0-0 0-0 0-0 0-0 0-0 0-0 0	.500	5 1 1 10 10 10 11 11 1 1 1 1 1 1 1 1 1 1	6 2514 2469 2469 243 495 243 115 115 115 115 16 44 44 6 105 16 4 44 18 27 0 109 112 2 7 7 12 0 6 6 0 0	707 158 32 632 330 130 345 558 900 345 52 7 124 27 27 55 19 0 175 16 16 27 7 14 0 8	0 1886 1545 85 43 118 85 313 303 91 186 228 6 0 2 228 6 0 14 2 17 10 0 0 2	7-0 0-0 1607-10 1607-16 1607-1	\$71. 24 53 127 53 52 41 80 0 29 1 1 1 2 9 0 0 14 3 1 2 6 6 0 0 0 0 0 0 0 0 0 0 0 0 0 0 0 0 0	2 0 1171 1123 70 59 34 154 102 125 116 150 48 4 4 4 5 1 17 14 0 37 12 12 15 2 2 2 2 2 2 2 2 2 2 2 2 2	1 0 4177 4777 4777 4777 4777 4777 5 6 6 6 7 7 7 7 7 7 7 7 7 7 7 7 7 7	12 0 7641 7615 PTS 438 159 438 159 10042 878 9309 1069 1007 329 346 38 15 15 38 29 4 41 11 7 7 0 6 6	1.7 0.0 92.9 92.9 92.9 15.9 13.7 13.1 14.9 13.0 12.6 11.3 9.1 14.9 13.0 0.0 0.3 0.0 0.3	### 128 ### 128 ### 128 ### 128 ### 128 ### 128 ### 128 ### 128 ### 128 ### 129 ### 120 ######## 120 ##########
Thomas (CHI) Amundson BULLS OPPONENTS (48-34) C. PLAYER Deng Rose Boozer Butler Augustin (TOT) Augustin (CHI) Gibson Noah Dunleavy Hinrich Fredette (CHI) Snell Smith (TOT) Amundson (TOT) Amundson (TOT) Amundson (TOT) Amundson (TOT) Shengelia (CHI) James Brower (TOT) Brower (CHI) Wurphy Varnado	7-0 1-0 1-0 82 82 82 6-63 23-23 10-10 6-76-76 76-76 67-67 77-19 61-9 80-80 82-81 73-81 49-0 11-0 80-1 19-2 19-0 11-0 24-3 1-0 1-0 1-0 24-3 1-0	36 2 19830 1	5-9 0-1 2926-66-2906-65- 2906-65- 2906-65- 2906-65- 2906-65- 2906-65- 2906-65- 2906-65- 2906-65- 2906-65- 2906-65- 2906-65- 290-30-30-30-30-30-30-30-30-30-30-30-30-30	.556 .000 .000 .000 .000 .000 .000 .000	0-0 0-0 0-0 0-0 0-0 0-0 0-0 0-2 0-2	09 .346 PET 274 .340 .000 .200 .380 .351 .304 .320	24 0-0 1343-17: 1350-18: 1350-18: 101-124 27-32 260-338 260-338 260-338 140-164 95-125 195-221 21-281 11-16 10-30 3-8 0-0 0-2 0-2 0-2 0-2 0-2 0-2 0-2 0-2 0-2	.500 .752 .752 .752 .752 .752 .752 .752 .752 .751 .7	5 1 1000 0000 0000 0000 0000 0000 0000	6 2514 2469 2469 2469 2469 215 2469 215 2469 215 215 215 215 215 215 215 215 215 215	707 707 158 32 632 330 126 558 192 559 192 55 192 55 17 15 16 2 7 7 11 15 16 2 7 7 11 15 16 16 16 17 17 18 18 19 19 19 19 19 19 19 19 19 19 19 19 19	0 1886 1545 85 43 118 175 313 303 303 431 186 64 3 68 6 0 2 2 28 6 0 2 2 28 17 10 0 2 2 0	7-0 0-0 1607-10 1607-10 1607-10 1607-10 1607-10 1503-0 15-0 15-0 1607-0	\$71. 24 53 127 53 52 41 80 14 0 29 1 1 1 2 9 0 14 3 1 2 6 0 0 0	2 0 177 1723 1759 34 154 154 150 150 150 177 12 1 1 5 5 2 0 0 175 175 175 175 175 175 175 175 175 175	1 0 4177 4777 4777 4777 4777 4777 4777 4	12 0 7641 7615 P73 438 159 1042 878 930 91069 1069 322 346 45 45 45 45 45 45 45 45 66 6 0 0 6 6 6 6 6	1.7 0.0 33.2 92.9 92.9 13.7 13.1 13.1 14.9 13.0 12.6 13.3 5.6 4.0 4.5 3.5 5.6 1.1 0.4 1.0 0.3 0.0 0.3 0.0 0.3 0.0	### 128 ### 128 ### 128 ### 128 ### 128 ### 128 ### 128 ### 128 ### 129 #### 129 ##########

Fig.	(50-32) C	HICA	GO B	ULLS FIN	IAL 20	114-20	15 REI	GULAR S	EASO	N										
Stand 78-76 2881 571-1151 484 22-86 482 29-868 303 220 689 919 210 147-0 25 589 17 146, 185 486 185 186 186 197 147 172 33 186 185 187	PLAYER	G-GS	MIN	FG-FGA	PCT	3FG-FGA	PCT	FT-FTA	PCT	OFF										HI
See	Butler																			35
Britosko (22) 1865 444-01 421 27-33 381 457-14 293 32 344 186 251 1892 545 157 55 544 130 103 22 344 186 32 344 187 345																				46
Sibson (8-7) 1832 (54-506) 502 (100) — 123-184 70 182 (24 386) 71 1821 (25 13 28 77 75 64 183 12) 201 181 181 181 181 181 181 181 181 181 1																				32
Monthereny 16-83 1654 1658-224 405 169-313 316 229-269 818 3 63 34 44 97 17-1 54 81 95 48 83 10.2 29-80 10 19-10 1																				31
Durbleamy 65-85 838 209-461 A55 107-268 A70 70-87 805 28 220 248 114 230 39 60 21 595 8.4 27 10-10-10-10-10-10-10-10-10-10-10-10-10-1																				23
Nearh 67-67 2014 819-427 A45 0.2 0.00 105-174 813 219 427 646 312 2013-3 48 23 74 485 52 2014 106-174 107-174																				
Similari 72-72 MIZ 189-371 A29 73-187 371 A4-55 800 31 M5 176 R2 86-0 32 A8 11 A35 80.0 27 M5 M5 M5 M5 M5 M5 M5 M																				
Hintich George 1610 M2-381 373 594-88 345 58-50 700 20 101 121 M8 M4-0 46 73 14 377 57 570 Monre 59-0 504 202 44 47 1 109 30 1 1 1 1 1 1 1 1 1																				18
Michemore 56-0 604 B218 44-01 A12 15-44 197 197 1975 1867 6 37 43 6 6 29-0 4 77 1 109 30 187 197 198 198 197 198 198 198 198 198 198 198 198 198 198																				
Michammer SF-0 SPIA 62-193 Add 13-39 342 12-20 810 12 34 46 33 45-0 20 14 6 149 27 15																				
Mohammed 23-0 128 19-30 433 6-9 13- 33 333 11 27 38 31 6-0 4 7 7 5 27 122 58 8 8 1 6 6 1 1 1 1 1 1 1 1 1 1 1 1 1 1																				
Balstow BH																				
## BUILS ## 1880 3004-8797 ## 142 645-1825 353 1618-2007 .783 989 2792 3781 1781 1495-7 514 1145 476 8285 100.8 122 124 124 124 124 124 124 124 124 124																				3
Components 1											-	-				-				
February	OPPONENTS																			129 132
February	(//2_//O) C	UICA	CO D	III I C EIN	ותו פת	15.20	IG DE	CIII ND G	EACA	M										
Basol P. 17-72 2291 487-985 488 24-89 348 229-289 729 155 538 733 294 149-1 42 164 146 187 155 3.9 Mirotic 68-38 1645 249-609 A07 135-346 380 146-181 807 58 304 362 100 151-1 58 102 46 777 118 33 Mirotic 68-38 1645 249-609 A07 135-346 380 146-181 807 58 304 362 100 151-1 58 102 46 777 118 33 Mirotic 75 1598 263-300 356 0-3 000 101-146 859 206 298 504 100 180-1 47 78 77 627 68 18 Moure 59-22 1283 187-389 A81 47-104 A52 22-35 22-34 38 39 103-0 37 53 18 443 7.5 22 Moure 59-24 1022 186-468 A41 68-185 59-3 34 48-185 39 48-185	(42°40) G PLAYER										DEF	TOT	AST	PF-DQ	STL	TO	BLK	PTS	AVG	Н
Basol P. 17-72 2291 487-985 488 24-89 348 229-289 729 155 538 733 294 149-1 42 164 146 187 155 3.9 Mirotic 68-38 1645 249-609 A07 135-346 380 146-181 807 58 304 362 100 151-1 58 102 46 777 118 33 Mirotic 68-38 1645 249-609 A07 135-346 380 146-181 807 58 304 362 100 151-1 58 102 46 777 118 33 Mirotic 75 1598 263-300 356 0-3 000 101-146 859 206 298 504 100 180-1 47 78 77 627 68 18 Moure 59-22 1283 187-389 A81 47-104 A52 22-35 22-34 38 39 103-0 37 53 18 443 7.5 22 Moure 59-24 1022 186-468 A41 68-185 59-3 34 48-185 39 48-185	Butler																			53
MicDermoitt 81-4 1861 291-844 452 101-259 425 72-84 857 37 158 195 59 127-0 14 53 67 74 184 34 34 1861 191-844 452 101-259 425 72-84 857 37 158 195 59 127-0 14 53 67 74 94 34 34 1861 191-844 452 101-259 425 72-84 857 37 158 195 59 127-0 14 53 67 74 94 34 34 1861 191-84 191-8	Gasol														42		146			31
McDemont	Rose	66-66	2097	447-1048	.427	44-150	.293	142-179	.793	46	179	225	311	84-1	44	175	14	1080	16.4	34
Bibson 73-55 1936 265-500 526 0-3 000 101-146 692 206 298 504 106 180-1 47 78 77 627 865 185 100 222 72.2 Each Monore 59-92 1263 187-399 A81 47-104 A52 2-35 6-29 19 114 13 39 91-37 53 18 443 7.5 29 101-149 A92 20 1263 187-399 A94 101 68-185 357 49-64 766 21 80 101 180 132-0 30 82 10 491 7.1 22 6 190-101 180 188-489 A01 68-185 357 49-64 766 21 80 101 180 132-0 30 82 10 491 7.1 22 56 18-18 18 483 7.5 29 18 14 18 18 18 18 18 18 18 18 18 18 18 18 18	Mirotic	66-38	1646	248-609	.407	135-346	.390	146-181	.807	58	304	362	100	151-1	58	102	46	777	11.8	35
Moore 59-22 1263 187-389 A81 A71-D4 A52 22-35 82-39 19 114 133 99 103-0 37 538 18 A43 7.5 22 Dunleavy 31-30 703 77-188 A10 39-99 394 29-37 78-4 8 75 83 39 66-0 14 58 10 222 7.2 18 forchs 69-0 1108 188-489 A01 68-185 357 49-64 7.0 78-4 29 100 110 180 132-0 30 82 10 491 7.1 25 Portis 62-4 1102 186-436 A27 16-52 308 48-66 727 123 214 337 52 100-0 25 54 22 436 7.0 221 A10 140 140 140 140 140 140 140 140 140 1	McDermott	81-4	1861	291-644	.452	110-259	.425	72-84	.857	37	158	195	59	127-0	14	53	6	764	9.4	30
Dunleavy 31-30 703 77-188 410 39-98 394 28-37 784 8 75 83 39 68-0 14 26 10 222 72 18 18 18 18 18 18 18 18 18 18 18 18 18	Gibson	73-55	1936	263-500	.526	0-3	.000	101-146	.692	206	298	504	106	180-1	47	78	77	627	8.6	18
Brooks 69-0 1008 188-468 A01 66-195 357 49-64 766 21 80 101 180 132-0 30 82 10 491 7.1 225 58 101 180 18	Moore																			24
Portis Ref-4 10/2 186-496	Dunleavy																			18
Snell 64-33 1301 126-333 372 56-155 361 30-33 9.09 19 180 199 63 100-0 16 52 17 338 5.3 22 1401day(1011) 53-5 773 86-228 386 36-105 343 27-37 730 12 78 90 56 61-0 32 39 19 238 4.5 52 1401day(1011) 53-5 64-55 471 80 56-60 433 22-27 815 8 55 63 45 40-0 19 26 15 176 65 28 1401 19 26 15 176 65 28 1401 19 26 15 176 65 28 1401 19 26 15 176 65 28 1401 19 26 15 176 65 28 1401 19 26 15 176 65 28 1401 19 26 15 176 65 28 1401 19 26 15 176 65 28 1401 19 26 15 176 65 28 1401 19 26 15 176 65 28 1401 19 26 15 176 65 28 1401 19 26 15 176 65 28 1401 19 26 15 176 1401 19 26 15 176 1401 19 26 15 176 1401 19 26 15 176 1401 19 26 15 176 1401 19 26 15 176 1401 19 26 15 176 1401 19 26 15 176 1401 19 26 15 176 1401 19 26 15 176 1401 19 26 15 176 1401 19 26 15 176 1401 19 26 14 14 14 14 14 14 14 14 14 14 14 14 14	Brooks																			29
Holiday (10T1) 59.5 773 88.228 386 38.105 343 27.37 730 12 778 90 56 61-0 32 38 18 238 4.5 22 1610 1610 1610 1610 1610 1610 1610 1																				20
Holiday (CHI) 27-4 510 64-155 413 28-60 A33 22-27 .815 8 55 63 45 40-0 19 26 15 176 6.5 25 10 1 1 1 1 1 1 1 1 1 1 1 1 1 1 1 1 1 1																				22
Noah 29-2 635 51-33 383 0-1 0.00 22-45 A89 87 168 255 110 77-0 18 52 28 124 4.3 2																				
Himich 35-7 555 47-118 398 23-56 411 15-16 938 7 51 502 50 63-1 13 27 1 132 3.8 1 1																				
Felicio 31-4 321 40-72 556 0-4 0.00 25-35																				
Bairstow 18-2 103 13-40 325 1-5 200 7-8 875 4 24 28 6 18-0 2 4 3 3 4 19 6 180LLS 82 19905 3165-7770 41 651-1805 345 1337-1813 1737 89 1278 3767 1848 1535-15 655 974 465 8456 103.1 143 144 100 144 100 145 145 145 145 145 145 145 145 145 145																				
Note Properties 1995 3165-7170 341 651-1753 371 334-1720 787 907 2889 3796 1870 1845-6 495 1141 470 3335 101.6 144 1470																				
Company Comp															-					
PAYER G-65 MIN FG-F6A PCT 3FG-F6A PCT FT-FTA PCT OFF DEF TOT AST PF-DQ STL TO BLK PTS AVG H	OPPONENTS																			144
PAYER G-65 MIN FG-F6A PCT 3FG-F6A PCT FT-FTA PCT OFF DEF TOT AST PF-DQ STL TO BLK PTS AVG H	(A1_A1) CU	ucai	וום חב	II I C EINI	แม่ วกา	IG_201	7 DEC	III AD CL	nen.	,										
Buller 76-75 2809 570-1252 455 91-248 387 565-676 885 129 341 470 417 112-0 143 189 32 1816 23.9 55 1802 1806 80 189 41 1986 1813 33 1806 80 189 192 414-955 432 476 470 417 112-0 143 189 32 1816 23.9 55 1802 275-530 52 21 212 187 85-190 283 382 40 75 182-0 180 180 180 180 180 180 180 180 180 18											DEF	TOT	AST	PF-00	STL	TO	BLK	PTS	AVG	Н
Wade 69-59 1792 444-955 .434 45-145 .310 223-281 .794 63 207 270 228 112-0 86 183 41 1096 18.3 38 610 1830 55 55 1602 276-530 .521 2-12 .167 85-119 .714 120 262 382 80 12-32 27 77 50 639 11.6 22 14.0 16.5 28 14.0	Butler																			52
Mirotic 70-15 1679 258-625 .413 129-377 .342 99-128 .773 .61 323 384 75 128-0 53 80 55 744 10.6 22 10pez 81-81 2271 382-775 .493 0-2 .000 75-104 .721 244 276 220 80 151-0 18 91 117 839 10.4 25 10.4	Wade																			35
Lopez H8-Bl 2271 382-775 493 0-2 0.00 75-104 721 244 276 5-20 80 15-10 18 91 117 839 10.4 25 MoDemont H4-4 1078 166-373 .445 56-150 .373 59-67 .881 14 116 130 45 57-0 11 32 4 447 10.2 3 Rondo H8-42 1843 229-561 .408 59-133 .376 30-50 .500 73 282 355 461 144-0 99 169 11 538 7.8 7.8 7.8 7.8 7.8 7.8 7.8 7.8 7.8 7.	Gibson	55-55	1502	276-530	.521	2-12	.167	85-119	.714	120	262	382	60	123-2	27	77	50	639	11.6	23
McDermotr 44-4 1078 168-373 .445 56-150 .373 59-67 .881 14 116 130 45 57-0 11 32 4 447 10.2 3 8 16 9 16 9 16 9 17 538 .78 25 18 18 14 18 18 130 45 57-0 11 32 4 447 10.2 3 8 18 18 18 18 18 18 18 18 18 18 18 18 1	Mirotic	70-15			.413			99-128		61			75	128-0	53					28
Rondo 98-42 1843 229-561 .408 50-133 .376 30-50 .600 .73 282 355 461 144-0 99 189 11 538 .78 25 26 26 26 26 27 27 28 28 28 28 28 29 29 29 29 29 29 29 29 29 29 29 29 29	Lopez	81-81			.493					244				151-0	18		117			25
Portis 64-13 1001 183-375 .488 32-96 .333 39-59 .661 75 .221 .296 .35 .94-0 16 .37 .11 .437 .6.8 .22 .226 .236 .35 .94-0 16 .37 .11 .437 .6.8 .22 .226 .362 .247 .248 .348 .348 .348 .348 .348 .348 .348 .3	McDermott																			31
Carrier-Williams 45-19 846 112-306 366 15-64 234 56-77 .753 24 129 153 113 102-1 38 66 23 297 6.6 23 673 1673 17 94 111 121 93-0 47 44 8 370 5-9 16 12 12 12 12 13 12 13 12 13 12 13 12 13 12 13 13 12 13 13 12 13 13 13 12 13 13 13 13 13 13 13 13 13 13 13 13 13	Rondo																			25
Grant 63-28 1028 128-301 .425 49-144 .366 65-73 .890 17 94 111 121 93-0 47 44 8 370 5.9 16 Morrow (ПП) 49-7 714 98-252 .389 41-133 .308 34-37 .919 12 19 31 25 44-0 4 6 2 271 5.5 2 Morrow (ПП) 49-7 714 98-252 .389 41-133 .308 34-37 .919 12 19 31 25 44-0 4 6 2 271 5.5 2 Morrow (ПП) 49-7 714 98-252 .389 41-133 .308 33-99 .333 31-40 .775 15 110 125 36 78-0 15 40 16 240 5.5 2 Lauvergne (ПП) 70-1 980 148-336 .440 33-99 .333 31-40 .775 15 110 125 36 78-0 15 40 16 240 5.5 2 Lauvergne (ПП) 20-1 241 37-92 .402 6-20 .300 91-5 .600 21 47 68 19 12-0 7 16 0 89 4.5 17 2 Payne (ПП) 31-0 462 64-193 .332 17-86 .314 5-8 .625 3 45 48 55 52-0 14 29 4 160 5.2 18 Payne (ПП) 11-0 142 21-83 .333 11-34 .324 1-4 250 1 16 17 15 14-0 4 13 0 54 4.9 14 Valentine 57-0 977 102-288 .334 73-208 .351 14-18 .778 11 140 151 68 80 30 48 80 30 17 .316 4.8 15 Eleicio 66-0 1040 128-221 .579 0-0 60-93 .645 124 187 311 40 110-1 25 33 17 316 4.8 13 Camaan 39-0 592 63-173 .364 25-94 .266 30-33 .909 6 44 50 37 35-0 22 21 1 181 4.6 16 18 10 18 10 19 19 0 0 0 0 0 0 0 0 0 0 0 0 0 0 0	Portis																			22
Morrow (TOT) 49-7 714 58-252 389 41-33 3.08 34-37 9.19 12 19 31 25 44-0 4 6 2 271 5.5 2	Carter-Williams																			23
Morrow (CHI) 9-0 87 12-29 .414 6-14 .429 1-11 1.000 1 1 1 2 6 6 4-0 2 0 0 41 4.6 15 12 12 12 12 12 12 12 12 12 12 12 12 12	Grant																			18
Zipser 44-18 843 88-221 398 33-99 333 31-40 775 15 100 125 36 78-0 15 40 16 240 5.5 2 Lauvergne (TIOT) 70-1 980 148-336 440 33-99 337 46-73 530 72 179 251 70 83-1 25 56 6 375 5.4 1 Lauvergne (TIOT) 31-0 462 64-193 332 27-86 314 5-8 6.25 3 45 48 55 52-0 14 29 4 160 5.2 18 Payme (TIOT) 31-0 462 64-193 333 11-34 324 1-4 250 1 18 17 15 14-0 4 13 0 54 4.9 14 Valentine 57-0 9.77 102-288 354 73-208 351 14-18 77.8 11 140 151 68 60 30 48 60 30 49 14 Valentine 68-0 1040 128-221 5.79 0-0																				21
Lauvergne (CHT) 70-1 980 148-336 .440 33-98 .337 46-73 .630 72 179 251 70 83-1 25 56 6 375 5.4 17 1 1 1 1 1 1 1 1 1 1 1 1 1 1 1 1 1 1																				15
Lauvergne (CHI) 20-1 241 37-92 .402 6-20 .300 9-15 .600 21 47 68 19 12-0 7 16 0 89 4.5 17 Payme (TIII) 31-0 462 64-193 .332 27-86 .314 5-8 .625 3 45 48 55 62-0 14 29 4 160 5-2 18 Payme (TIII) 11-0 142 21-63 .333 11-34 .324 1-4 250 1 1 16 17 15 14-0 4 13 0 54 4.9 14 180 5-2 18 Payme (CHI) 11-0 142 21-63 .333 11-34 .324 1-4 250 1 1 16 17 15 14-0 4 13 0 54 4.9 14 180 181 180 181 180 181 180 180 180 180																				21
Payme (TOT) 31-0 462 64-193 .332 27-86 .314 5-8 .625 3 45 48 55 52-0 14 29 4 160 52 15 Payme (TOT) 41-0 142 21-63 .333 11-34 .324 1-4 250 1 16 17 15 14-0 4 13 0 54 4.9 1/4 Valentine 57-0 9.77 102-288 .354 7-3208 .551 14-18 .778 11 140 151 68 80-0 30 48 13 0 54 4.9 1/4 Valentine 68-0 1040 128-221 .579 0-0 60-93 .645 124 187 311 40 10-1 25 33 17 316 4.8 13 Camaan 39-0 592 63-173 .364 25-94 .266 30-33 .909 6 44 50 37 35-0 22 21 1 181 4.6 17 Hunter 3-0 9 0-1 .000 0-1 .000 0-0 0 1 1 0-0 0 0 0 0 0 0 0 0 0 0																				17
Payine (CHI) 11-0 142 21-63 333 11-34 324 1-4 250 1 16 17 15 14-0 4 13 0 54 4.9 14 Valentine 57-0 977 102-288 354 73-208 351 14-18 778 11 140 151 63 88-0 30 49 7 291 5.1 15 15 15 15 15 15 15 15 15 15 15 15 15															,					17
Valentine 57-0 977 102-288 .354 73-208 .351 14-18 .778 11 140 151 63 86-0 30 49 7 291 5.1 15 felicio 66-0 1040 128-221 579 0-0 60-93 645 124 187 311 40 110-1 25 33 17 316 4.8 15 canaan 39-0 592 63-173 .364 25-94 .266 30-33 .909 6 44 50 37 35-0 22 21 1 181 4.6 17 Hunter 3-0 9 0-1 .000 0-1 .000 0-0 0 1 1 0-0 0 0 0 0 0 0 0 0 0																				15
Felicio 66-0 1040 128-221 5.79 0-0 60-93 6.45 124 187 311 40 110-1 25 33 17 316 4.8 13 18 18 18 18 18 18 18 18 18 18 18 18 18																				14
Canaan 39-0 592 63-173 .364 25-94 .266 30-33 .909 6 44 50 37 35-0 22 21 1 181 4.6 17. Hunter 3-0 9 0-1 .000 0-1 .000 0-0 0 1 1 0-0 0 0 0 0 0 0.0 0 BULLS 82 19780 3169-7141 .444 623-1831 .340 1474-1848 .798 999 2797 3796 1851 1455-4 643 1112 393 8435 102.9 124																				19
Hunter 3-0 9 0-1 .000 0-1 .000 0-0 0 1 1 0-0 0 0 0 0 0.0 0.0 0.0 0.0 0.0 0.0 0.0																				13
BULLS 82 19780 3169-7141 .444 623-1831 .340 1474-1848 .798 999 2797 3796 1851 1455-4 643 1112 393 8435 102.9 128									.909											17
			-							-				-	-	-	-	-		0
UPPUMENIS 82 1978U 3236-7099 .456 /31-2121 .345 1197-1555 .770 843 2698 3541 1939 1541-6 602 1099 378 8400 102.4 125																				128
	UPPUNENTS	82	19/80	3236-709	ıy .456	731-212	.345	1197-1555	.770	843	2698	3541	1939	1541-6	602	1099	378	8400	102.4	125

YEAR-BY-YEAR STATISTICS / 2017-2019

firotic alvine tarkkanen unn ortis oliday opez alentine takkeney waba lipatrick (CHI) ellolif (CHI) onleh (CHI) lilen (TOT) onleh (CHI) lilen (TOT) sisser elder	25-3 24-24 68-68 52-43 73-4 72-72 64-64 77-37 25-14 74-26 19-0 70-21 52-1 9-1 55-16 54-16 21-4 22-0	622 656 2020 1525 1642 2265 1690 2095 582 1686 314 1646 640 214 977	143-302 136-355 374-862 286-666 382-811 290-782 342-645 301-721 87-215 209-503 53-143 202-423 110-294	.474 .383 .434 .429 .471 .371 .530 .417 .405 .416 .371	69-161 42-123 145-401 43-134 80-223 161-449 4-14 143-370 35-91 61-187	.429 .341 .362 .321 .359 .359 .286 .386	65-79 87-107 140-166 84-114 120-156 135-164 68-90	.823 .813 .843 .737 .769 .823	18 9 79 24 159	141 85 429 197 339	159 94 508 221	39 72 79 310	45-0 55-0 103-0 174-1 130-0	15 24 39 104 50	31 43 83 150	13 4 40 27	420 401 1033 699	16.8 16.7 15.2 13.4	29 35 33 32
farkkanen unn ortis oliday opez alentine ayayne rant lakeney waba ulipatrick (COT) ilpatrick (CHI) elibich (CTOT) onleh (CHI) lilen (TOT) ipser elder	68-68 52-43 73-4 72-72 64-64 77-37 25-14 74-26 19-0 70-21 52-1 9-1 55-16 54-16 21-4	2020 1525 1642 2265 1690 2095 582 1686 314 1646 640 214 977	374-862 286-666 382-811 290-782 342-645 301-721 87-215 209-503 53-143 202-423	.434 .429 .471 .371 .530 .417 .405 .416 .371	145-401 43-134 80-223 161-449 4-14 143-370 35-91	.362 .321 .359 .359 .286 .386	140-166 84-114 120-156 135-164 68-90	.843 .737 .769 .823	79 24 159	429 197	508 221	79 310	103-0 174-1	39 104	83 150	40 27	1033 699	15.2 13.4	33
unn ortis ortis ortis oliday oppez alentine ayayne rannt takkeney waba ilipatrick (TOT) ilipatrick (GHI) elicio onleh (TOT) onleh (GHI) llen (TOT) ispser elder	52-43 73-4 72-72 64-64 77-37 25-14 74-26 19-0 70-21 52-1 9-1 55-16 54-16 21-4	1525 1642 2265 1690 2095 582 1686 314 1646 640 214 977	286-666 382-811 290-782 342-645 301-721 87-215 209-503 53-143 202-423	.429 .471 .371 .530 .417 .405 .416	43-134 80-223 161-449 4-14 143-370 35-91	.321 .359 .359 .286 .386	84-114 120-156 135-164 68-90	.737 .769 .823	24 159	197	221	310	174-1	104	150	27	699	13.4	
ortis oliday opez alentine ayne rant lakeney waba ilpatrick (TOT) ilpatrick (CHI) elicio onleh (TOT) onleh (CHI) lien (TOT) ipser elder	73-4 72-72 64-64 77-37 25-14 74-26 19-0 70-21 52-1 9-1 55-16 54-16 21-4	1642 2265 1690 2095 582 1686 314 1646 640 214 977	382-811 290-782 342-645 301-721 87-215 209-503 53-143 202-423	.471 .371 .530 .417 .405 .416 .371	80-223 161-449 4-14 143-370 35-91	.359 .359 .286 .386	120-156 135-164 68-90	.769 .823	159										
oliday spez alentine alyne rant lakeney waba lipatrick (CHI) elicio onleh (TOT) onleh (CHI) lien (TOT) sper	72-72 64-64 77-37 25-14 74-26 19-0 70-21 52-1 9-1 55-16 54-16 21-4	2265 1690 2095 582 1686 314 1646 640 214 977	290-782 342-645 301-721 87-215 209-503 53-143 202-423	.371 .530 .417 .405 .416 .371	161-449 4-14 143-370 35-91	.359 .286 .386	135-164 68-90	.823			ино						UG/I	13.2	38
apez de la	64-64 77-37 25-14 74-26 19-0 70-21 52-1 9-1 55-16 54-16 21-4	1690 2095 582 1686 314 1646 640 214 977	342-645 301-721 87-215 209-503 53-143 202-423	.530 .417 .405 .416 .371	4-14 143-370 35-91	.286 .386	68-90		31	260	498 291	123 153	134-1	80	103 93	23 31	964 876	12.2	27
lentine yne ant akeney vaba patrick (TOT) patrick (CHI) licio nleh (TOT) nleh (CHI) en (TOT)	77-37 25-14 74-26 19-0 70-21 52-1 9-1 55-16 54-16 21-4	2095 582 1686 314 1646 640 214 977	301-721 87-215 209-503 53-143 202-423	.417 .405 .416 .371	143-370 35-91	.386		.756	134	156	290	124	109-1	14	107	53	756	11.8	22
ayne ant akeney waba lpatrick (TOT) lpatrick (CHI) elicio onleh (TOT) onleh (TOT) pser elder	25-14 74-26 19-0 70-21 52-1 9-1 55-16 54-16 21-4	582 1686 314 1646 640 214 977	87-215 209-503 53-143 202-423	.405 .416 .371	35-91		38-51	.745	48	345	393	244	185-1	65	99	11	783	10.2	3/
ant lakeney waba Ipatrick (TOT) Ipatrick (CHI) elicio onleh (TOT) onleh (TOT) pser elder	74-26 19-0 70-21 52-1 9-1 55-16 54-16 21-4	1686 314 1646 640 214 977	209-503 53-143 202-423	.416 .371		.385	12-16	.750	18	51	69	113	44-0	26	36	9	221	8.8	17
akeney waba Ipatrick (TOT) Ipatrick (CHI) elicio onleh (TOT) onleh (CHI) Ien (TOT) pser	19-0 70-21 52-1 9-1 55-16 54-16 21-4	314 1646 640 214 977	53-143 202-423	.371	ul-IO/	.326	140-188	.745	31	140	171	342	132-0	63	89	8	619	8.4	2
lpatrick (TOT) Ipatrick (CHI) Elicio onleh (TOT) onleh (CHI) Ien (TOT) pser	52-1 9-1 55-16 54-16 21-4	640 214 977			15-52	.288	30-39	.769	4	29	33	20	19-0	7	11	1	151	7.9	11
patrick (CHI) dicio noleh (TOT) noleh (CHI) den (TOT) oser dder	9-1 55-16 54-16 21-4	214 977	110-294	.478	18-52	.346	133-203	.655	89	237	326	104	158-1	59	77	29	555	7.9	2
licio nleh (TOT) nleh (CHI) en (TOT) sser Ider	55-16 54-16 21-4	977		.374	46-144	.319	64-72	.889	5	82	87	46	33-0	13	38	5	330	6.3	2
nleh (TOT) nleh (CHI) en (TOT) oser Ider	54-16 21-4		47-107	.439	19-48	.396	26-32	.813	3	22	25	13	8-0	6	12	3	139	15.4	2
inleh (CHI) len (TOT) oser Ider	21-4		127-215	.591	0-2	.000	54-81	.667	83	150	233	55	104-0	16	54	11	308	5.6	1
en (TOT) oser Ider		876	104-234	.444	20-66	.303	36-58	.621	70	241	311	34	68-1	19	31	17	264	4.9	14
oser Ider	22-II	399	57-138	.413	18-60	.300	13-27	.481	35	109	144	21	26-0	13	16	6	145	6.9	1
lder		273	44-91	.484	4-12	.333	11-21	.524	20	27	47	9	49-0	11	19	3	103	4.7	1
	54-12 14-0	823 134	81-234 20-66	.346 .303	37-110 4-18	.336	19-25 11-12	.760 .917	13 1	118 13	131 14	46 20	86-0 11-0	20 3	43 15	15 1	218 55	4.0 3.9	1
	24-0	304	20-66 17-41	.303 .415	4-18 9-31	.222	11-12 5-6	.833	1	24	14 25	20 35	11-U 18-0	3 13	13	0	ออ 48	2.0	- 1
cidiacono ndexter	23-1	304 196	14-49	.286	3-22	.136	14-17	.000 .824	8	24 19	20 27	30 9	24-0	13 8	10 11	2	46 45	2.0	
ik (TOT)	18-0	182	9-22	.409	0-0	.100	4-13	.308	9	38	47	3	20-0	2	9	4	22	1.2	
ik (CHI)	4-0	61	2-6	.333	0-0		0-1	.000	2	8	10	1	6-0	1	4	2	4	1.0	
ldie (TOT)	3-0	9	D-2	.000	0-2	.000	0-0		ñ	1	1	'n	0-0	i	ñ	Ü	ñ	0.0	
die (CHI)	1-0	3	0-1	.000	0-1	.000	0-0		Ō	Ö	Ó	Ō	0-0	Ö	Ō	Ō	Ō	0.0	
ILLS	82	19855	3170-7285	.435	906-25	19 .355	1194-1574	.759	790	2872	3662	1923	1571-5	626	1147	289	8440	102.9	12
PPONENTS	82	19855	3360-7115	.472	990-267	78 .370	1307-1660	.787	691	3053	3744	2123	1425-6	588	1111	423	9017	110.0	143
<mark>?2-60) CI</mark> Ayer 	G-GS	MIN	FG-FGA	PCT	3FG-FGA	PCT	FT-FTA	PCT	OFF	DEF	TOT	AST	PF-DQ	STL	<i>TO</i>	BLK	PTS	AVG	Н
Vine	63-62	2171	530-1135	.467	120-321	.374	312-375	.832	40	254	294	283	140-1	60	215	26	1492	23.7	4
Sampson	4-0 52-51	127 1682	29-54 342-795	.537 .430	5-14 120-332	.357 .361	17-21 170-195	.810 .872	5	27 396	32 470	4 75	8-0 122-0	4 37	4 85	3 33	80 974	20.0 18.7	29
arkkanen mon Jr. (TOT)	52-51 6-3	167	342-795	.430	2-5	.361 .400	1/U-195 R-11	.812 .727	74 4	39b 23	47U 27	75 30	122-U 14-N	3/ 11	85 10	აა 1	9/4 86	14.3	2
mon Jr. (CHI)	6-3	167	38-87	.437	2-5	.400	8-11	.727	4	23	27	30	14-0	11	10	i	86	14.3	2
rker	39-17	1042	220-464	.474	37-114	.325	79-108	.731	41	200	241	84	87-1	23	84	14	556	14.3	2
rtis	22-6	531	122-271	.450	27-72	.375	39-50	.780	46	115	161	29	61-0	11	29	8	310	14.1	3
rter (TOT)	56-43	1684	299-643	.465	104-256	.406	78-96	.813	54	260	314	120	108-0	82	65	31	780	13.9	3
rter (CHI)	15-15	492	97-201	.483	39-80	.488	29-32	.906	14	69	83	40	29-0	18	25	9	262	17.5	3
thony (TOT)	10-2	294	49-121	.405	21-64	.328	15-22	.682	9	45	54	5	32-0	4	8	7	134	13.4	2
liday	38-38	1325	151-394	.383	97-270	.359	41-46	.891	19	150	169	85	79-0	67	47	21	440	11.6	2
nn	46-44	1389	215-506	.425	34-96	.354	55-69	.797	19	168	187	277	166-5	68	104	21	519	11.3	2
rter	44-44	1110	180-371	.485	6-32	.188	89-112	.795	87	220	307	78	152-4	26	65	58	455	10.3	2
pez	74-36	1606	304-535	.568	7-31	.226	89-123	.724	140	146	286	89	124-0	11	96	78	704	9.5	2
akeney	57-3	829	166-396	.419	36-91	.396	50-76	.658	7	99	106	42	41-0	12	35	9	418	7.3	2
lden Jr. (TOT)	75-13	1439 984	196-483	.406 .407	55-174 35-111	.316 .315	67-92 45-63	.728	37 21	143	180 136	109	131-0 83-0	33 23	79 56	13	514 342	6.9 8.0	2
lden Jr. (CHI)	43-13 81-32	984 1961	131-322 187-418	.407	35-III 81-217	.373	45-63 89-102	.714 .873	27	115 192	219	73 269	83-U 171-N	23 65	63	7 4	542 544	6.7	2
cidiacono ooks (TOT)	29-0	387	76-169	.447	15-54	.278	23-33	.873 .697	12	33	219 45	259	33-0	9	21	4	544 190	6.6	1
rrison	73-11	1430	184-426	.432	24-89	.270	82-123	.667	33	189	222	139	33-U 124-0	89	60	30	474	6.5	
yne	31-12	536	69-168	.432	16-59	.271	22-25	.880	10	43	53	83	49-1	20	34	6	176	5.7	2
tchison	44-14	895	96-209	.459	14-50	.280	23-38	.605	31	154	185	34	59-0	23	25	6	229	5.2	1
Samoson	14-2	214	28-60	.467	11-29	.379	4-6	.667	3	13	16	10	19-0	8	12	3	71	5.1	1
		546	69-175	.394	31-94	.330	27-35	.771	7	72	79	22	59-0	15	16	7	196	6.8	i
		546	69-175	.394	31-94	.330	27-35	.771	7	72	79	22	59-0	15	16	7	196	6.8	1
vawu-Cabarrot (T)	00.0	746	95-179	.531	0-4	.000	ED 79	005	79	139	910					-		4.0	1
vawu-Cabarrot (T) vawu-Cabarrot (C)	60-0	100	10.00				50-73	.685	10		218	37	69-0	11	33	7	240	4.0	
wawu-Cabarrot (T) wawu-Cabarrot (C) elicio kins	10-1	120	13-39	.333	3-12	.250	50-73 8-12	.685 .667	79 11	15	218	3/ 13	69-U 7-0	11 1	33 8	7 0	240 37	4.U 3.7	1
wawu-Cabarrot (T) wawu-Cabarrot (C) licio		120	0-0 - 3266-720	-	3-12 0-0 745-212	.250 													

YEAR-BY-YEAR STATISTICS / 2019-2021

(22-43) CHICAGO BULLS FINAL 2019-2020 REGULAR SEASON

PLAYER	G-GS	MIN	FG-FGA	PCT	3FG-FGA	PCT	FT-FTA	PCT	OFF	DEF	TOT	AST	PF-DQ	STL	TO	BLK	PTS	AVG	HI
LaVine	60-60	2085	539-1199	.450	184-484	.380	268-334	.802	41	248	289	254	131-1	88	206	28	1530	25.5	49
Markkanen	50-50	1492	251-591	.425	109-317	.344	126-153	.824	60	253	313	74	96-0	42	81	23	737	14.7	35
White	65-1	1674	312-792	.394	133-376	.354	102-129	.791	28	202	230	175	117-1	49	109	6	859	13.2	35
Porter	14-9	331	62-140	.443	24-62	.387	19-27	.704	13	35	48	25	31-0	15	11	6	167	11.9	23
Carter	43-43	1256	183-343	.534	6-29	.207	112-152	.737	139	266	405	51	162-5	33	72	36	484	11.3	20
Young	64-16	1591	269-601	.448	79-222	.356	42-72	.583	94	221	315	117	134-1	92	102	23	659	10.3	23
Satoransky	65-64	1878	237-551	.430	64-199	.322	106-121	.876	76	178	254	354	135-1	80	130	7	644	9.9	27
Hutchison	28-10	527	80-175	.457	12-38	.316	46-78	.590	18	90	108	26	47-0	27	27	7	218	7.8	21
Dunn	51-32	1269	152-342	.444	29-112	.259	40-54	.741	23	163	186	173	158-5	101	68	17	373	7.3	16
Valentine	36-5	488	97-237	.409	46-137	.336	6-8	.750	9	65	74	43	51-0	26	26	6	246	6.8	17
Kornet	36-14	559	82-187	.439	31-108	.287	20-28	.714	22	62	84	32	54-1	11	14	26	215	6.0	25
Gafford	43-7	609	94-134	.701	0-0		32-60	.533	52	54	106	21	98-4	13	29	56	220	5.1	21
Harrison	43-10	484	77-165	.467	16-42	.381	39-50	.780	22	64	86	49	55-1	34	19	19	209	4.9	25
Arcidiacono	58-4	930	90-220	.409	54-138	.391	27-38	.711	20	90	110	96	96-1	27	37	3	261	4.5	13
Felicio	22-0	386	34-54	.630	0-2	.000	18-23	.783	55	47	102	16	34-0	10	18	2	86	3.9	13
Mokoka	11-0	112	12-28	.429	6-15	.400	2-4	.500	7	3	10	4	17-0	4	2	0	32	2.9	15
Strus	2-0	6	2-3	.667	0-1	.000	1-1	1.000	1	0	1	0	1-0	0	0	0	5	2.5	5
BULLS	65	15675	2573-576	2 .447	793-22	82 .348	1006-1332	.755	680	2041	2721	1510	1417-21	652	1005	265	6945	106.8	136
OPPONENTS	65	15675	2568-530	64 .479	726-20	57 .353	1283-1691	.759	660	2299	2959	1653	1246-6	530	1187	384	7145	109.9	133

(31-41) CHICAGO BULLS FINAL 2020-2021 REGULAR SEASON

PLAYER	G-GS	MIN	FG-FGA	PCT	3FG-FGA	PCT	FT-FTA	PCT	OFF.	DEF	TOT	AST	PF-DO	STL	TO	BLK	PTS	AVG	НІ
LaVine	58-58		569-1123	.507	200-477	.419	253-298	.849	36	253	289	282	138-0	46	203	27	1591	27.4	50
Vucevic (TOT)	70-70	2348	666-1396	.477	176-440	.400	131-156	.840	146	671	817	269	137-0	65	126	48	1639	23.4	43
Vucevic (CHI)	26-26		230-488	.471	59-152	.388	40-46	.870	59	241	300	102	58-0	23	43	20	559	21.5	32
White	69-54		375-902	.416	163-454	.359	128-142	.901	28	256	284	328	179-0	38	156	15	1041	15.1	36
Markkanen	51-26	1317	250-521	.480	119-296	.402	76-92	.826	35	233	268	45	75-0	26	52	15	695	13.6	31
Young	68-23		370-662	.559	12-45	.267	71-113	.628	168	255	423	291	152-1	74	137	40	823	12.1	25
Carter	32-25	792	129-252	.512	8-22	.364	82-111	.739	70	180	250	69	96-0	18	49	24	348	10.9	23
Porter	25-6	540	89-202	.441	38-95	.400	31-37	.838	28	110	138	50	37-0	12	25	4	247	9.9	28
Theis (TOT)	65-51	1601	252-466	.541	49-152	.322	74-110	.673	93	263	356	108	167-1	41	66	57	627	9.6	23
Theis (CHI)	23-14	574	93-178	.522	16-57	.281	28-43	.651	39	97	136	41	47-0	16	25	14	230	10.0	23
Williams	71-71	1983	255-528	.483	54-138	.391	91-125	.728	66	261	327	99	126-0	64	98	46	655	9.2	24
Satoransky	58-18	1307	169-329	.514	42-118	.356	67-79	.848	30	112	142	271	89-1	40	96	14	447	7.7	19
Temple	56-25	1528	158-381	.415	67-200	.335	40-50	.800	29	131	160	124	126-1	43	58	30	423	7.6	21
Valentine	62-3	1036	155-416	.373	80-242	.331	16-17	.941	24	173	197	105	70-0	30	42	7	406	6.5	20
Gafford	31-11	383	60-87	.690	0-0		27-41	.659	44	59	103	17	54-0	11	22	34	147	4.7	15
Brown (TOT)	34-0	523	62-144	.431	22-70	.314	15-21	.714	20	85	105	29	49-0	10	21	6	161	4.7	15
Brown (CHI)	13-0	237	29-55	.527	8-24	.333	5-6	.833	9	35	44	10	20-0	7	5	2	71	5.5	15
Aminu (TOT)	23-14	434	38-99	.384	8-37	.216	18-22	.818	22	88	110	31	29-0	19	28	9	102	4.4	17
Aminu (CHI)	6-0	67	2-10	.200	1-6	.167	4-5	.800	2	17	19	2	7-0	2	3	0	9	1.5	5
Green (TOT)	41-2	474	53-102	.520	10-30	.333	30-40	.750	26	45	71	17	45-0	28	19	6	146	3.6	10
Green (CHI)	16-0	128	14-31	.452	3-8	.375	10-10	1.000	6	13	19	6	13-0	10	6	4	41	2.6	10
Arcidiacono	44-0	450	49-117	.419	25-67	.373	13-20	.650	5	62	67	56	47-0	9	10	0	136	3.1	14
Dotson	11-0	50	11-21	.524	1-7	.143	0-0		2	3	5	7	3-0	4	0	0	23	2.1	11
Kornet	13-0	94	9-27	.333	6-23	.261	2-4	.500	1	14	15	4	1-0	2	1	1	26	2.0	11
Hutchison	7-0	64	5-18	.278	1-3	.333	2-2	1.000	- 1	19	20	4	9-0	- 1	5	0	13	1.9	1
Felicio	18-0	84	7-13	.538	0-2	.000	9-16	.563	10	16	26	9	10-0	4	4	0	23	1.3	7
Mokoka	14-0	56	7-19	.368	1-10	.100	0-1	.000	1	4	5	5	5-0	2	5	1	15	1.1	4
BULLS	72	17380	3035-638	0 .476	904-24	46 .370	995-1258	.791	693	2544		1927	1362-3	482	1089	304	7969	110.7	133
OPPONENTS	72	17380	2983-631	3 .473	829-23	28 .356	1238-1600	.774	624	2410	3034	1737	1277-5	614	917	364	8033	111.6	131

YEAR-BY-YEAR STATISTICS / 2021-2022

(46-36) CHICAGO BULLS FINAL 2021-2022 REGULAR SEASON

, .																			
PLAYER	G-GS	MIN	FG-FGA	PCT	3FG-FGA	PCT	FT-FTA	PCT	OFF	DEF	TOT	AST	PF-DQ	STL	TO	BLK	PTS	AVG	HI
DeRozan	76-76	2743	774-1535	.504	50-142	.352	520-593	.877	56	336	392	374	178-1	68	181	24	2118	27.9	50
LaVine	67-67	2328	565-1186	.476	185-475	.389	320-375	.853	22	286	308	303	120-0	41	171	23	1635	24.4	39
Vucevic	73-73	2418	546-1154	.473	104-331	.314	92-121	.760	142	662	804	236	181-2	70	136	71	1288	17.6	36
Ball	35-35	1212	162-383	.423	110-260	.423	21-28	.750	35	155	190	178	85-0	64	82	31	455	13.0	27
White	61-17	1675	279-644	.433	136-353	.385	78-91	.857	17	165	182	176	137-1	29	70	11	772	12.7	31
Williams	17-9	422	54-102	.529	15-29	.517	30-41	.732	17	52	69	15	28-0	9	16	9	153	9.0	35
Dosunmu	77-40	2110	278-535	.520	70-186	.376	53-78	.679	27	187	214	256	182-2	60	108	29	679	8.8	26
Caruso	41-18	1147	102-256	.398	42-126	.333	58-73	.795	33	115	148	165	106-2	71	57	15	304	7.4	22
Green	65-45	1519	176-325	.542	36-101	.356	80-96	.833	91	185	276	60	132-0	67	30	32	468	7.2	23
Thompson (TOT)	57-6	896	141-267	.528	1-3	.333	61-116	.526	120	168	288	34	98-0	23	45	21	344	6.0	17
Thompson (CHI)	23-3	376	52-92	.565	0-2	.000	26-48	.542	41	68	109	14	39-0	12	12	7	130	5.7	13
Jones	51-8	899	105-195	.538	20-61	.328	56-70	.800	60	109	169	30	105-2	25	30	33	286	5.6	16
Brown	66-7	1055	108-258	.419	47-133	.353	20-26	.769	39	164	203	66	62-0	36	26	5	283	4.3	17
Thomas	40-0	459	55-134	.410	35-91	.385	16-20	.800	3	47	50	20	18-0	8	8	3	161	4.0	13
Hill (TOT)	19-0	212	24-52	.462	13-36	.361	11-14	.786	11	24	35	8	24-0	7	3	3	72	3.8	13
Hill (CHI)	16-0	166	19-44	.432	10-31	.323	7-10	.700	9	20	29	7	17-0	3	3	2	55	3.4	12
McKinnie	17-3	206	24-61	.393	9-27	.333	2-8	.250	13	20	33	5	26-0	2	7	3	59	3.5	16
Cook	20-2	200	23-38	.605	0-0		21-32	.656	16	37	53	3	28-0	4	7	4	67	3.4	11
Bradley	55-7	549	72-123	.585	0-0		19-29	.655	67	119	186	27	62-0	10	34	33	163	3.0	11
Dotson	11-0	85	11-23	.478	2-9	.222	5-9	.556	1	8	9	15	11-0	1	5	0	29	2.6	6
McClung	1-0	3	1-1	1.000	0-0		0-0		0	0	0	0	0-0	0	- 1	0	2	2.0	2
Simonovic	9-0	35	4-15	.267	1-5	.200	8-11	.727	5	5	10	0	6-0	1	2	1	17	1.9	8
A. Johnson	16-0	121	12-23	.522	0-2	.000	4-7	.571	16	20	36	8	15-0	3	8	0	28	1.8	9
Bell	1-0	2	0-0		0-0		0-0		- 1	0	1	0	2-0	1	0	0	0	0.0	0
BULLS	82	19730	3422-712	7 .480	872-236	4 .369	1436-1760	.813	711	2760	3471	1958	1540-10	585	1053	336	9152	111.6	135
OPPONENTS	82	19730	3397-7170	.474	960-262	.366	1430-179	9 .795	764	2777	3541	2049	1489-7	584	1071	410	9184	112.0	138

EXPANSION DRAFT

John Kerr	Baltimore Bullets
Jerry Sloan	Baltimore Bullets
Ron Bonham	Boston Celtics
John Thompson	Boston Celtics
Nate Bowman	Cincinnati Royals
Tom Thacker	Cincinnati Royals
Len Chappell	New York Knicks
Barry Clemens	New York Knicks
Al Bianchi	Philadelphia 76ers

1966

ROUND	PICK	PLAYER	COLLEGE
1	10	Dave Schellhase	Purdue
2	20	Erwin Mueller	San Francisco
3	30	Eddie Bodkin	Eastern Kentucky
4	40	Jim Williams	Temple
5	50	Larry Humes	Evansville
7	68	John Comeaux	Grambling State
8	77	Stan Curtis	Northern Michigan
9	84	Gene Summers	Northern Michigan
10	91	Don Swanson	DePaul
11	97	Carver Clinton	Penn State

1967

ROUND	PICK	PLAYER	COLLEGE
1	3	Clem Haskins	Western Kentucky
2	15	Byron Beck	Denver
3	22	John Dickson	Arkansas State
4	34	Jim Burns	Northwestern
5	46	Dick Pruet	Jacksonville
6	58	Mal Pradd	Dillard
7	70	Bob Wolf	Marquette
8	82	Leon Simon	Santa Fe
9	93	Ernie Laurent	Albuquerque
10	104	Jim Boshart	Wake Forest
11	115	Jim Andros	New Haven
12	126	Ron Widby	Tennessee
13	136	Tom Storm	Montana State
14	143	Don Whitehead	Erskine College
15	149	Jim Garza	Detroit Tech
16	154	Jim Dawson	Illinois

1968

ROUND	PICK	PLAYER	COLLEGE
1	4	Tom Boerwinkle	Tennessee
2	17	Loy Petersen	Oregon State
2*	19	Ron Dunlap	Illinois
3**	31	Dave Newmark	Columbia
4	39	Mike Lynn	UCLA
5	53	Jim Tillman	Loyola (III.)
6	67	Ken Barnett	Delaware
7	81	Willie Davis	North Texas State
8	95	Lloyd Higgins	Pasadena College
9	109	Corky Bell	Loyola (III.)
10	123	Mike Weaver	Northwestern
11	137	Jim McGonigle	Iowa State
12	150	John Lallensack	Oshkosh State
13	163	Herm Gilliam	Purdue
14	174	Dave Carr	Washington
15	183	Mickey McCarthy	Texas Christian
16	191	Fred Holden	Louisville
17	199	Tom Benedict	Ctrl. Washington St.
18	205	Bob Zoretich	DePaul
19	209	Rick Mason	Indiana State
20	212	Rick Rirkendal	Norfolk State
21	213	Willie Horton	Delaware

^{*}From Cincinnati **From Los Angeles

1969

ROUND	PICK	PLAYER	COLLEGE
1	5	Larry Cannon	La Salle
2*	16	Simmie Hill	West Texas State
2	20	Ken Spain	Houston
2**	23	John Baum	Temple
3	34	Norm Van Lier	St. Francis (Pa.)
4	48	Dave Nash	Kansas
5	62	Chris Ellis	Virginia Tech
6	76	George Tinsley	Kentucky Wesleyan
7	90	Frank Judge	Houston Tillotson
8	104	Roger Moller	Westmar (lowa)
9	118	Sterling Burke	Northwestern
10	132	Al Smith	Bradley
11	146	Larry Bergh	Weber State
12	159	Harry Hall	Wyoming
13	172	Rick Kirkland	Norfolk State
14	183	Bill Boight	SMU

*From Phoenix **From Cincinnati

1970

1310			
ROUND	PICK	PLAYER	COLLEGE
1	11	Jimmy Collins	New Mexico State
2	28	Paul Ruffner	Brigham Young
3	45	Lou Herndon	Jackson State
4*	57	John Davis	Alabama State
4	62	Jimmy Wilson	Cheyney State
5	79	George Johnson	Dillard
6	96	Lonny Kluttz	N. Carolina A&T
7	113	Lou West	Seattle
8	130	Mike Casey	Kentucky
9	147	Glen Johnson	Jackson State
10	164	Dale Blaut	West Texas State
11	179	Doug Howard	Brigham Young
12	191	Booker Brown	Middle Tennessee
13	201	Charles Bloodworth	Northwestern State
14	211	Paul Funkhouser	McKendree
15	220	Paul Otay	Boise State

*From Seattle

19/1			
ROUND	PICK	PLAYER	COLLEGE
1	15	Kennedy McIntosh	Eastern Michigan
2*	20	Willie Sojourner	Weber State
2**	32	Howard Porter	Villanova
3#	40	Clifford Ray	Oklahoma
3^	47	Mike Gale	Elizabeth City
3	49	Dick Gibbs	Texas-El Paso
4	66	Jim Irving	St. Louis
5	83	Larry Weatherford	Purdue
6	100	Jim England	Tennessee
7	117	Artis Gilmore	Jacksonville
8	134	Clarence Sherrod	Wisconsin
9	150	Jackie Dinkins	Voorhees State
10	166	David Withers	Delaware State
11	180	Al Smith	Bradley
12	193	Ken Riley	Middle Tennessee State
13	205	Ed Goode	DePaul
14	214	Richard Dixon	Loyola (Ga.)
15	223	Liscio Thomas	Furman
16	229	Bob Bissant	Loyola (La.)

*From Portland ** From Phoenix # From Seattle ^ From Los Angeles

DRAFT HISTORY / 1972-1979

1972			
ROUND	PICK	PLAYER	COLLEGE
1	11	Ralph Simpson	Michigan State
3*	35	Frank Russell	Detroit
3	45	Chuck Jura	Nebraska
4	62	Ted Martiniuk	St. Peter's
5	78	Rowland Garrett	Florida State
6	95	Mike Stewart	Santa Clara
7	112	Jerry Pender	Fresno State
8	128	Cavin Anderson	Valley City
9	142	Ralph Houston	West Texas State
10	155	Chuck Taylor	West Liberty State
11	166	Jackie Young	Rocky Mountain
12	174	Al Cotler	Pennsylvania
13	180	Mike Barr	Duquesne
14	187	Andrew Pettes	Oklahoma
15	192	Greg Lowery	Texas Tech
16	196	Charles Hall	Montana Western
17	197	John Thornton	South Carolina State
18	198	Ron Manning	Manhattan

*From Cincinnati

1973

ROUND	PICK	PLAYER	COLLEGE
1	12	Kevin Kunnert	lowa
2*	24	Kevin Stacom	Providence
2	30	Wendell Hudson	Alabama
3**	39	Martin Terry	Arkansas
3	47	Steve Newsome	Houston
4	64	Mark Sibley	Northwestern
5	81	Ray Simpson	Furman
6	98	John Neumann	Mississippi
7	115	Billy Harris	Northern Illinois
8	132	J.G. Brosterhos	Texas
9	147	Rubin Montanez	Duquesne
10	161	Russ Hunt	Furman

^{*}From Houston **From Seattle

1974

13/4			
ROUND	PICK	PLAYER	COLLEGE
1*	14	Maurice Lucas	Marquette
1	16	Cliff Pondexter	Long Beach State
2**	27	Leon Benbow	Jacksonville
3	52	Bob Wilson	Wichita State
4	70	Jim Forbes	Texas-El Paso
5	88	Randy Knowles	Texas A&M
6	106	Robert Rosier	St. Thomas (Fl.)
7	124	Geoff Roberts	Missouri West
8	142	Sam McCants	Oral Roberts
9	159	Jerry Davenport	Cameron (Okla.)
10	176	Rick Hockenos	St. Francis (Pa.)

^{*}From New York **From Buffalo

1075

1313			
ROUND	PICK	PLAYER	COLLEGE
2*	30	Steve Green	Indiana
2	32	John Laskowski	Indiana
4	68	Ron Haigler	Pennsylvania
5	86	Bob Iverson	North Texas State
6	104	Bill Andreas	Ohio State
7	122	John Grochowalski	Assumption
8	140	John Murphy	Massachusetts
9	156	Gary Tomaszewski	St. Mary's (Texas)
10**		Moses Malone	N/A

^{*}From Seattle **Ineligible for draft

1976

PICK	PLAYER	COLLEGE
2	Scott May	Indiana
18	Willie Smith	Missouri
35	Dallas Smith	West Texas State
37	Lars Hansen	Washington
52	Keith Starr	Pittsburgh
69	Nate Williams	Illinois
87	Tom Paulin	Winston-Salem
105	Barry McLeod	Centenary
141	John Thomas	Connecticut
159	John Hudson	Concord (W.Va.)
	2 18 35 37 52 69 87 105	2 Scott May 18 Willie Smith 35 Dallas Smith 37 Lars Hansen 52 Keith Starr 69 Nate Williams 87 Tom Pauln 105 Barry McLeod 141 John Thomas

1977

1311					
ROUND	PICK	PLAYER	COLLEGE		
1	13	Tate Armstrong	Duke		
2*	23	Mike Glenn	Southern Illinois		
2**	30	Steve Sheppard	Maryland		
2	35	Mark Landsberger	Arizona State		
4	79	Mike McConalthy	Louisiana Tech		
5	101	Nate Davis	South Carolina		
6	123	Jay Chessman	Brigham Young		
7	143	Mike Smith	Evansville		
8	162	Rich Rhodes	Eastern Illinois		

*From N.Y. Nets **From Seattle

13/0			
ROUND	PICK	PLAYER	COLLEGE
1	9	Reggie Theus	Nevada Las Vegas
2	31	Marvin Johnson	New Mexico
3	53	Randy Ayers	Miami of Ohio
5	97	Ron Anthony	Jacksonville
6	119	John Shoemaker	Miami of Ohio
7	140	Jarvis Reynolds	West Georgia
8	159	Chubby Cox	San Francisco
9	176	Joe Ponsetto	DePaul
10	191	Mark Tucker	Oklahoma State

1070

13/3			
ROUND	PICK	PLAYER	COLLEGE
1	2	David Greenwood	UCLA
2*	31	Lawrence Butler	Idaho State
3**	47	Calvin Garrett	Oral Roberts
3	49	Cedrick Hordges	South Carolina
4	72	George Maynor	East Carolina
5	93	Larry Washington	Drury College (Mo.)
6	114	Steve Smith	USC
7	133	Mike Eversley	Chicago State
8	153	Tony Warren	North Carolina State
9	171	James Jackson	Minnesota
10	190	Marvin Thomas	UCLA
1N±	197	Cortez Collins	Ind St at Evansville

*From San Diego **From Cleveland #From Denver

1980

ROUND	PICK	PLAYER	COLLEGE	
1	4	Kelvin Ransey*	Ohio State	
2**	26	Sam Worthen	Marquette	
3	50	James Wilkes	UCLA	
4	74	Ron Charles	Michigan State	
5	96	Mike Campbell	Northwestern	
6	120	Bernard Rencher	St. John's (NY)	
7	142	Robert Byrd	Marquette	
8	164	Modzel Greer	North Park (III.)	
9	183	Jay Shidler	Kentucky	
10	203	Billy Foster	East Montana	

*Traded for Portland's first-round pick, Ronnie Lester of Iowa **From Utah

1981

ROUND	PICK	PLAYER	COLLEGE
1*	6	Orlando Woolridge	Notre Dame
2**	32	Mike Olliver	Lamar
4	84	Oliver Lee	Marquette
5	108	John Nash	Arizona State
6	130	Roger Burkman	Louisville
7	154	Scott Williams	South Alabama
8	175	Ben Mitchell	Alabama-Huntsville
9	197	Terry Martin	Lambuth College (Tenn.)
10	216	Ken Easley	UCLA

*From Atlanta **From Denver

1982

IUUL			
ROUND	PICK	PLAYER	COLLEGE
1	7	Quintin Dailey	San Francisco
2*	26	Ricky Frazier	Missouri
2	30	Wallace Bryant	San Francisco
2**	31	Rod Higgins	Fresno State
3	53	Tyrone Adams	Kansas State
4	76	Chuck Aleksinas	Connecticut
5	99	Rubin Jackson	Oklahoma City
6	122	James "B.B." Fontenet	Nevada-Reno
7	145	Chuck Verderber	Kentucky
8	168	Michael Burns	Nevada Las Vegas
9	191	Skip Dillard	DePaul
10	212	Tony Britto	Camphell (N.C.)

*From Atlanta **From Indiana

1022

1303			
ROUND	PICK	PLAYER	COLLEGE
1	5	Sidney Green	Nevada Las Vegas
1	23	Mitchell Wiggins	Clemson/Florida State
2	25	Sidney Lowe	North Carolina State
2	29	Larry Micheaux*	Houston
4	75	Ron Crevier	Boston College
5	98	Tim Andree	Notre Dame
6	121	Ernest Patterson	New Mexico State
7	144	Jacque Hill	Southern California
8	167	Terry Bradley	Chicago State
9	189	Ray Orange	Oklahoma Christian
10	210	Tom Emma	Duke

*Traded along with Mark Olberding for Kansas City's first and second-round picks, Ennis Whatley and Chris McNealy, and 1984 second-round draft choice

1984

1001			
ROUND	PICK	PLAYER	COLLEGE
1	3	Michael Jordan	UNC
2*	37	Ben Coleman	Maryland
2**	43	Greg Wiltjer	Victoria (CAN)
3	49	Tim Dillon	Northern Illinois
4	72	Melvin Johnson	UNC-Charlotte
4	77	Mark Halsel	Northeastern
5	95	Lamont Robinson	Lamar
6	118	Jeff Tipton	Morehead State
7	141	Butch Hays	California
8	164	Brett Crawford	U.S. International (Calif.)
9	186	Calvin Pierce	Oklahoma
10	208	Carl Lewis	Houston

*From Seattle **From Detroit

1985

,,,,,			
ROUND	PICK	PLAYER	COLLEGE
1	11	Keith Lee*	Memphis State
2#	28	Ken Johnson**	Michigan State
2	34	Aubrey Sherrod	Wichita State
2^	46	Adrian Branch	Maryland
3^	69	Mike Brown	George Washington
4	80	Craig Beard	Samford
5	103	Reid Gettys	Houston
6	126	Dan Meagher	Duke
7	149	leff ∆dkins	Maryland

*Traded with Ennis Whatley to Cleveland for Charles Oakley, Cavs' first-round pick, and Sacramento's second-round pick, Calvin Duncan

**Traded with Ben Coleman to Portland for draft rights to Mike Smrek # From Seattle ^From L.A. Lakers

1986

1000			
ROUND	PICK	PLAYER	COLLEGE
1	9	Brad Sellers	Ohio State
2	28	Larry Krystkowiak	Montana
3	52	Ricky Wilson	George Mason
4	74	Scott Meents	Illinois
5	98	Jimmy Gilbert	Texas A&M
6	120	Pete Myers	Arkansas-Little Rock
7	144	Robert Henderson	Michigan

1007

ROUND	PICK	PLAYER	COLLEGE
1**	8	Olden Polynice*	Virginia
1	10	Horace Grant	Clemson
2#	28	Rickie Winslow	Houston
2	33	Tony White	Tennessee
3	56	John Fox	Millersville (Pa.)
4	79	Jack Haley	UCLA
5	102	Anthony Wilson	LSU
6	125	Doug Altenberger	Illinois
7	148	Ervin Levy	Central Michigan

*Traded for Seattle's 1st round pick (5th overall), Scottie Pippen of Central Arkansas **From Denver #From Sacramento

1988

ROUND	PICK	PLAYER	COLLEGE		
1*	11	Will Perdue	Vanderbilt		
3*	62	Derrick Lewis	Maryland		

*From New York

ROUND	PICK	PLAYER	COLLEGE
1*	6	Stacey King	Oklahoma
1**	18	B.J. Armstrong	lowa
1#	20	Jeff Sanders	Georgia Southern

*From New Jersev **From Seattle #From Milwaukee via Seattle

1990

ROUND	PICK	PLAYER	COLLEGE
2*	29	Toni Kukoc	Jugoplastika Split
*Erom Orlo	ındo		(Croatia)

1991

ROUND	PICK	PLAYER	COLLEGE
1	26	Mark Randall	Kansas

1992

ROUND	PICK	PLAYER	COLLEGE
1	27	Byron Houston	Oklahoma State
2**	33	Corey Williams	Oklahoma State
2#	39	Litterial Green*	Georgia
2^	52	Matt Steigenga	Michigan State

^{*}Draft rights traded to Orlando for 1993 second-round draft choice **From Sacramento #From Indiana ^From Portland

1993

ROUND	PICK	PLAYER	COLLEGE	
1	25	Corie Blount	Cincinnati	
2*	41	Anthony Reed	Tulane	

*From Orlando

1994	334				
ROUND	PICK	PLAYER	COLLEGE		
1	21	Dickey Simpkins	Providence		
2	49	Kris Bruton	Benedict		

1995

ROUND	PICK PLAYER		COLLEGE
עווטטח	riun	PLATEN	CULLEGE
1	20	Jason Caffey	Alabama
2*	31	Dragan Tarlac	Olympiacos B.C. (Greece)

*From Minnesota

1996

ROUND	PICK	PLAYER	COLLEGE
1	29	Travis Knight	Connecticut

1997

ROUND	PICK	PLAYER	COLLEGE
1	28	Keith Booth	Maryland
2	57	Roberto Duenas	FC Barcelona (Spain)

1998

ROUND	PICK	PLAYER	COLLEGE
1	28	Corey Benjamin	Oregon State
2**	34	Shammond Williams*	North Carolina
2	58	Maceo Baston	Michigan

^{*}Traded for Atlanta's second-round pick, Cory Carr of Texas Tech and two future second-round picks ** From Golden State

1999

ROUND	PICK	PLAYER	COLLEGE
1	1	Elton Brand	Duke
1*	16	Ron Artest	St. John's (NY)
2	32	Michael Ruffin	Tulsa
2**	49	Lari Ketner	Massachusetts

*From Phoenix **From Detroit via Atlanta

2000

ROUND	PICK	PLAYER	COLLEGE	
1	4	Marcus Fizer	Iowa State	
1*	7	Chris Mihm***	Texas	
1**	24	Dalibor Bagaric	KK Dubrava (Croatia)	
2^	32	A.J. Guvton	Indiana	
2a	33	Jake Voskuhl	Connecticut	
2#	34	Khalid El-Amin	Connecticut	

*From Golden State via Washington **From San Antonio

***Draft rights traded to Cleveland for the rights to No. 8 pick Jamal Crawford (Michigan) and cash

^From Golden State @From Vancouver via Houston #From Atlanta

2001

ROUND	PICK	PLAYER	COLLEGE
1	4	Eddy Curry	Thornwood HS (III.)
2	30	Trenton Hassell	Austin Peay
2*	45	Sean Lampley	California

2002

LUUL					
ROUND	PICK	PLAYER	COLLEGE		
1	2	Jay Williams	Duke		
2	31	Roger Mason, Jr.	Virginia		
2*	44	Lonny Baxter	Maryland		
*From Indi	ana				

2003

DOLLNID	DICK	DI AVED	COLLECT
ROUND	PICK	PLAYER	COLLEGE
1	7	Kirk Hinrich	Kansas
2	36	Mario Austin	Mississippi State
2*	45	Matt Bonner***	Florida
2**	53	Tommy Smith	Arizona State

*From Phoenix **From Detroit via Miami

2004

ROUND	PICK	PLAYER	COLLEGE
1	3	Ben Gordon	Connecticut
2*	31	Jackson Vroman	Iowa State
2	38	Chris Duhon	Duke

*Traded the rights to No. 31 pick Jackson Vroman (lowa State), a future first-round pick and cash to Phoenix for No. 7 pick Luol Deng (Duke)

2005

No Draft picks

^{***}Draft rights conveyed to Toronto for future second-round pick

2006

ROUND	PICK	PLAYER	COLLEGE
1	2	LaMarcus Aldridge*	Texas
1	16	Rodney Carney**	Memphis

*Traded, along with a future Bulls second-round pick, to Portland for No. 4 pick Tyrus Thomas (LSU) and Viktor Khryapa.

**Traded, along with New York's 2007 second-round pick and cash, to Philadelphia for No. 13 pick Thabo Sefolosha (Switzerland).

2007

ROUND	PICK	PLAYER	COLLEGE
1	9	Joakim Noah	Florida
2	49	Aaron Gray	Pittsburgh
2	51	JamesOn Curry	Oklahoma State

2008

ROUND	PICK	PLAYER	COLLEGE
1	1	Derrick Rose	Memphis
2	39	Sonny Weems*	Arkansas

*Traded, along with Denver's 2009 regular second-round pick, the New York Knicks' 2009 regular second-round pick (acquired from New York in a trade on Oct. 4, 2005), and Chicago's 2010 regular second-round draft pick, for No. 36 pick Omer Asik (Turkey).

2009

ROUND	PICK	PLAYER	COLLEGE
1	16	James Johnson	Wake Forest
1	26	Taj Gibson	Southern California

2010

2010				
ROUND	PICK	PLAYER	COUNTRY	
1	17	Kevin Seraphin*	France	

*Traded, along with Kirk Hinrich and cash considerations, to Washington in exchange for the draft rights to Vladimir Veremeenko (Belarus).

2011

ROUND	PICK	PLAYER	COUNTRY
1	28	Norris Cole*	Cleveland State
1	30	Jimmy Butler	Marquette
2	43	Malcolm Lee*	UCLA

*Traded Norris Cole and Malcolm Lee, as well as cash considerations, to Minnesota in exchange for No. 23 pick Nikola Mirotic (Montenegro).

2012

ROUND	PICK	PLAYER	COLLEGE	
1	29	Marquis Teague	Kentucky	
2013				
ROUND	PICK	PLAYER	COLLEGE	
1	20	Tony Snell	New Mexico	
2	49	Erik Murphy	Florida	

2014

ROUND	PICK	PLAYER	COLLEGE
1	16	Jusuf Nurkic*	KK Cedevita (Croatia)
1	19	Gary Harris*	Michigan State
2	49	Cameron Bairstow	New Mexico

*Traded, along with the lesser of the Bulls' two 2015 second round picks (Chicago's and Portland's), in exchange for No. 11 pick Doug McDermott (Creighton) and Anthony Randolph.

2015

ROUND 1	PICK 22	PLAYER Bobby Portis	COLLEGE Arkansas
2016			
ROUND	PICK	PLAYER	COLLEGE
1	14	Denzel Valentine	Michigan State
2	48	Paul 7inser	FC Ravern Muenchen (Germany)

2017

ROUND	PICK	PLAYER	COLLEGE
1	16	Justin Patton*	Creighton
9	20**	Iordan Roll***	Orogon

*Traded, along with Jimmy Butler, to the Minnesota Timberwolves in exchange for Kris Dunn, Zach LaVine and the No. 7 selection in the 2017 NBA Draft (Lauri Markkanen).

**From Sacramento via Cleveland

2018

	20.0				
ROUND	PICK	PLAYER	COLLEGE		
1	7	Wendell Carter Jr.	Duke		
1	22*	Chandler Hutchison	Boise State		

2019

* From New Orleans

ROUND	PICK	PLAYER	COLLEGE	
1	7	Coby White	North Carolina	
2	38	Daniel Gafford	Arkansas	
0000				

LULU	2020			
RND	PICK	PLAYER	COLLEGE	
1	4	Patrick Williams	Florida State	
2	44	Marko Simonovic	Montenegro	

2021

RND	PICK	PLAYER	COLLEGE
2	38*	Ayo Dosunmu	Illinois
*Exercis	ed right to swa	p #40 pick with New Orleans	

2022

Rnd	Pick	Player	College
1	18	Dalen Terry	Arizona

^{***} Sold to the Golden State Warriors

ALL-TIME UNIFORM NUMBERS

NN

Robert Parish (1996-97) Mac McClung (2021-22)

Orlando Wooldridge (1981 86) Randy Brown (1995-96) (also wore 1) Acie Law (2010) Aaron Brooks (2014-16) Isaiah Canaan (2016-17) Sean Kilnatrick (2017-18) Tyler Ulis (2018-19)

Delmer Beshore (1979-80) Wes Matthews (1984-85) Randy Brown (1996-00) (also wore 0) Jamal Crawford (2000-04) Randy Livingston (2005-06) Derrick Rose (2008-16)

COBY WHITE (2019-PRESENT)

Norm Van Lier (1971-78) (also wore 23) Brad Sellers (1988-89) (also wore 6) Rory Sparrow (1987-88, 1991-92) Dennis Hopson (1990-91) Mark Bryant (1998-99) Khalid El-Amin (2000-01) Eddy Curry (2001-05) Thabo Sefolosha (2006-09) Tim Thomas (2005, 2009) Jannero Pargo (2009-10) (also wore 15) Nate Robinson (2012-13) Jerian Grant (2016-2018) Jabari Parker (2018-2019) Luke Kornet (2019-2021) LONZO BALL (2021-PRESENT)

3

Ennis Whatley (1983 85) Sedale Threatt (1986 88) Jo Jo English (1992 93) Hersey Hawkins (1999-00) Tyson Chandler (2001-06) Ben Wallace (2006-08) Omer Asik (2010-12, 2018-19) Malcolm Thomas (2013) Doug McDermott (2014-16) Dwyane Wade (2016-17) Kav Felder (2017) Shaquille Harrison (2018-2020) Devon Dotson (2020-PRESENT) Tristan Thompson (2021-2022)

Jerry Slnan (1966-76)

* Number retired in his honor on 02/17/78

Guy Rodgers (1966-67) Flynn Robinson (1967-69) Leon Benbow (1974-76) Charles Dudley (1978-79) John Paxson (1985-94) Rusty LaRue (1997-00) Ron Mercer (2000-02) Jalen Rose (2001-04) Andrés Nocioni (2004-09) Anthony Roberson (2009) Carlos Boozer (2010-14) Bobby Portis (2015-2019)

DERRICK JONES JR. (2021-PRESENT)

Gerry Ward (1966-67) Jim Burns (1967-68) Ken Wilburn (1968-69) (also wore 9 and 10) Erwin Mueller (1968-69) (also wore 14) Roh Kauffman (1969-70) A.W. Holt (1970-71) Brad Sellers (1986-88) (also wore 2) Trent Tucker (1992 93) Matt Steigenga (1996 97) Lari Ketner (1999-00) Khalid Reeves (1999-00) Travis Best (2001-02) Chris lefferies (2003-04) Shannon Brown (2008) Randy Holcomb (2005-06) Ronald "Flip" Murray (2010) Keith Bogans (2010-11) Cristiano Felício (2015-2021)

ALEX CARUSO (2021-PRESENT)

Jim Washington (1966-69) Paul McCracken (1976-77) Scott May (1980-81) (also wore 17 and 42) Dudley Bradley (1982-83) Billy McKinney (1985-86) Toni Kukoc (1993-00) Ben Gordon (2004-09) C.J. Watson (2011-12) (also wore 32) Tornike Shengelia (2014) Michael Carter-Williams (2016-17) Justin Holiday (2015-16, 2017-2019) Timothé Luwawu-Cabarrot (2018-19) Trov brown ir. (2021-2022)

Dave Schellhase (196-68) Bob Weiss (196-74) Mickey Johnson (1974-79) Jackie Robinson (1981-82) George Gervin (1985-86) Dave Johnson (1993-94) Dickey Simpkins (1994-00) Linton Johnson III (2003-04) (also wore 54) Mike James (2012, 2013-14) Marco Belinelli (2012-13) Robin Lopez (2016-17) (Also wore 42) ZACH LAVINE (2017-PRESENT)

Don Kojis (1966-67) (also wore 10) Ken Wilburn (1967-68) (also wore 6 and 10) John Baum (1969-70) (also wore 14) Ron Harner (1994-99) Dedric Willoughby (1999-00) John Starks (1999-00) Rick Brunson (2002-03) Luol Deng (2004-2014) Rajon Rondo (2016-17) Antonio Blakenev (2017-19) PATRICK WILLIAMS (2020-21) (Also wore 44)

NIKOLA VUČEVIĆ (2021-PRESENT)

10*

Don Kojis (1966-67) (also wore 9) Ken Wilburn (11/05/68) (also wore 6 and 9) Bob Love (1968-76) * Number retired in his honor on 01/14/94 Steve Shennard (1978-79) (also wore 41) David Greenwood (1984-85) (also wore 34) Mike Holton (1985-86) (also wore 32) Ron Brewer (1985-86) Pete Myers (1986-87) (also wore 20) B.J. Armstrong (1989-95) (also wore 11)

Clem Haskins (1967-70) Shaler Halimon (1970-71) (also wore 19 and 26) Willie Smith (1976-77) Tracey Jackson (1981-82) Fred Cofield (1986-87) Tony White (1987-88) Sam Vincent (1987-89) Clifford Lett (1989-90) Charles Jones (1998-99) B.J. Armstrong (1999-00) (also wore 10) A.J. Guvton (2000-02) Dalibor Bagaric (2002-03) (also wore 44) Jerome Williams (2003-04) Andre Barrett (2006-07) Lindsev Hunter (2008-10) Ronnie Brewer (2010-12, 2014) Doug McDermott (2016-2017) (also wore 3) Anthony Morrow (2017) David Nwaha (2017-2018) IAVANTE GREEN (2021-22) (also wore 24) DEMAR DEROZAN (2021-PRESENT)

12

Nate Bowman (1966-67) Dave Newmark (1968-69) Ed Manning (1969 70) (also wore 16) Rick Adelman (10/09/73 - 10/13/73) (also wore 21) Wilbur Holland (1976-79) Ronnie Lester (198-84) Perry Young (01/30/87 and 02/01/87) (also wore 24) Dominic Pressley (04/16/89) (also wore 21) Michael Jordan (02/14/90) (also wore 23 and 45 from 03/19/95 - 05/10/95) Corey Williams (1992-93) Matt Maloney (1999-00) Dragan Tarlac (2000-01) Kevin Ollie (2001-02) Kirk Hinrich (2003-10, 2012-16)

Daniel Gafford (2019-2021) AYO DOSUNMU (2021-PRESENT)

13

Bob Boozer (01/18/67) (also wore 19) Nick Weatherspoon (1977-78) Dwight Jones (1979-83) (also wore 55) Charlie Jones (1984-85) Luc Longley (1993-98) Kendall Gill (2003-04) Eddie Basden (2005-06) Joakim Noah (2007-16)

TONY BRADLEY (2021-PRESENT)

Erwin Mueller (1966-68) (also wore 6) Jim Barnes (1967-69) John Baum (1970-71) (also wore 9) Matt Guokas (1974 - 6) (also wore 24) Clifford Ray (1971-74) Tom Kropp (03/19/77) (also wore 44) Tate Armstrong (1977-79) Ricky Sobers (also wore 40) Craiq Hodges (1988-92) Daequan Cook (2013) D.J. Augustin (2013-14) Wavne Selden Jr. (2018-19) Stanley Johnson (2021-2022)

MALCOLM HILL (2021-PRESENT)

15

Keith Erickson (1966-68) Loy Petersen (1968-70) John Mengelt (1976-80) Mitchell Wiggins (1983-84) Jack Haley (1988 89) (also wore 54) Ron Artest (1999-02) Jannero Pargo (2003-06) (also wore 2) Martynas Andriuskevicius (2006-07) Cedric Simmons (2008-09) John Salmons (2009-10) John Lucas III (2010-12) Cartier Martin (2014) Rvan Arcidiacono (2017-2021) (Also wore 51) Chandler Hutchison (2018-2021)

Barry Clemens (1966-69) Al Tucker (1969-70) Ed Manning (1969-70) (also wore 12) Quintin Dailey (03/02/84) (also wore 44) James Johnson (2009-11) Pau Gasol (2014-16) Paul Zipser (2016-2018)

Len Chappell (1966-67) George Wilson (196-67) (also wore 20) Reg Harding (1967-68) Craig Spitzer (1967-68) Scott May (1976-77, 1978-80) (also wore 7 and 42) Mike Brown (1986-88) Ricky Blanton (1992-93) Inu Amundson (2013-2014) Garrett Temple (2020-2021)

18

McCoy McLemore (1966 68) Tom Roerwinkle (1968 78) Brian Williams (1996 97) Kornel David (1998-99)

Roh Roozer (1966 69) (also wore 13) Shaler Halimon (1969-70) (also wore 11 and 26) MARKO SIMONOVIĆ (2021-PRESENT)

20

George Wilson (02/08/67) (also wore 17) Walt Wesley (1969-70) Dennis Awtrey (1972 74, 1979 80) (also wore 45) John Block (11/24/74) (also wore 35) John Laskowski (1975-76) (also wore 31) Gene Banks (1985-87) Bobby Hansen (1991-92) Darrell Walker (1992-93) Pete Myers (1993-95) (also wore 10) Fred Hoiberg (1999-03) Ron Dupree (2003-04) Joe Alexander (2010) Tony Snell (2013-2016) Rawle Alkins (2018-2019) Adam Mnknka (2019-2021)

Jim King (1970-73) Rick Adelman (1973-75) (also wore 12) Roger Burkman (1981-82) Sidney Green (1983-86) Flston Turner (1986-88) Anthony Jones (1988-89) Dominic Presslev (04/17/89, 04/20/89) (also wore 12) Stacey King (1991-94) (also wore 34) Cory Carr (1998-99) Marcus Fizer (2000-04) Chris Duhon (2004-08) DeMarcus Nelson (2009) Hakim Warrick (2010) Jimmy Butler (2011-17) Thaddeus Young (2019-2021) Matt Thomas (2021-22)

Jimmy Collins (1970-72)

Rav Blume (1981-82) Rod Higgins (1982-86) Steve Colter (1986-87) Charles Davis (1988-90) Rodnev McCrav (1992-93) John Sallev (1995-96) Keith Booth (199-99) Chris Anstey (1999-00) Trenton Hassell (2001-02) (also wore 44) Jav Williams (2002-03) Taj Gibson (2009-17) Cameron Payne (2017-2019) Otto Porter Jr. (2018-2021) Alize Johnson (2021-22)

23*

Norm Van Lier (1971-72) (also wore 2) Jackie Dinkins (1971-72) Rowland Garrett (1972-75) Eric Fernsten (1975-76) (also wore 41) Oliver Mack (1979-81) Mike Bratz (1982-83) Michael Jordan (1984-94, 1995-98) (also wore 45 from 03/19/95 - 05/10/95 and 12 on 02/14/90) * Number retired in his honor on 11/01/94 and 01/13/99

24

Matt Guokas (1970-71) (also wore 14) Garfield Heard (1972-73) Jack Marin (1975-77) Reggie Theus (1978-84) Kyle Macy (1985-86) Perry Young (02/03/87 and 02/10/87) (also wore 12) Bill Cartwright (1988-94) Scott Burrell (1997-98) Bryce Drew (2000-01) Othella Harrington (2004-06) Tyrus Thomas (2006-10) Brian Scalabrine (2010-12) Lauri Markkanen (2017-2021)

JAVONTE GREEN (2021-PRESENT)(Also wore 11)

Chet Walker (1969 75) Farl Cureton (1986 87) Chuck Nevitt (1991 92) Steve Kerr (1993 98) Corev Beniamin (1998-01) Darius Songaila (2005-06) Marquis Teague (2012-14) Walt Lemon Jr. (2018-19) Tyler Cook (2021-22)

Shaler Halimon (1969-70) (also wore 11 and 19) Cnhv Dietrick (1979-82) Kyle Korver (2010-12)

Ollie Johnson (1978-79)

28

Sam Smith (1979-80) Andrew Lang (1998-99)

30

Keith Starr (1976-77) Darren Daye (1986-87) Jud Buechler (1994-98) Steve Goodrich (2000-01) Frank Williams (2004-05) James Thomas (2005-06) Noah Vonleh (2018-19)

ALL-TIME UNIFORM NUMBERS

31

Jim Fox (1970-72) Bill Hewitt (1974-75)

John Laskowski (1976-77) (also wore 20)

Sam Worthen (1980-81) Granville Waiters (1986-88)

Brent Barry (1998-99)

Norman Richardson (2001-02)

Roger Mason, Jr. (2002-03)

Thomas Gardner (2007)

Jerome James (2009-10)

Erik Murphy (2013-14) Tomas Satoransky (2019-2021)

32

Steve Patterson (1975-76) (also wore 42)

Gazzie Russell (1977-78) James Wilkes (1980-82)

Steve Johnson (1983-85)

Mike Holton (1985-86) (also wore 10)

Will Perdue (1988-95, 1999-00) Eddie Robinson (2001-04)

Joe Smith (2007-08)

Larry Hughes (2008-09)

Devin Brown (2010)

C.J. Watson (2010-11) (also wore 7)

Richard Hamilton (2011-13) Jarvis Varnado (2014)

Jimmer Fredette (2014)

Kris Dunn (2017-2020)

33*

Phil Hicks (1976-77) Bobby Wilkerson (1980-81)

Jawann Oldham (1982-86) Scottie Pippen (1987-98: 2003-04)

* Number retired in his honor on 12/09/05

Frank Russell (1972-73) Bob Wilson (1974-76)

Jim Ard (1977-78)

David Greenwood (1979-84) (also wore 10)

Chris Engler (198-85)

Charles Oakley (1985-88, 2001-02)

David Wood (1988-89)

Stacey King (1989-91) (also wore 21)

Bill Wennington (1993-99) Antonio Davis (2003-05)

Aaron Grav (2007-10)

Mike Dunleavy (2013-16)

Wendell Carter Jr. (2018-2021)

John Block (1974-75) (also wore 20)

Glenn Hansen (1977-78)

Larry Kenon (1980-82) Larry Spriggs (1982-83)

Ron Brewer (1985-86)

Tony Brown (1985-86)

Greg Foster (1994-95)

Jason Caffey (1995-98) Lonny Baxter (2002-04)

Jared Reiner (2004-05)

Malik Allen (2005-07)

Demetris Nichols (2007-08)

Chris Richard (2010)

38

Viktor Khrvapa (2006-08)

39

Caldwell Jones (1984-85)

Ken McIntosh (1971-73) Derrek Dickey (1977-78)

Ricky Sobers (1979-82) (also wore 14)

Dave Corzine (1982-89)

Brad Miller (2000-02) (also wore 52)

Kurt Thomas (2010-11)

Cliff Pondexter (1975-76) (also wore 42 and 44) Eric Fernsten (1976-77) (also wore 23) Steve Sheppard (1977-78) (also wore 10)

Cameron Bairstow (2014-16)

JaKarr Sampson (2018-19)

42

Charles Paulk (1971-72)

John Hummer (1973-74)

Nate Thurmond (1974-76) Steve Patterson (1975 -6) (also wore 32)

Cliff Pondexter (1975-77) (also wore 41 and 44)

Scott May (1977-78) (also wore 7 and 17)

Jeff Sanders (1989-90, 1998-99)

Scott Williams (1990-94)

Larry Krystkowiak (1994-95)

David Vaughn (1997-98)

Elton Brand (1999-01)

Donvell Marshall (2002-04)

P.J. Brown (2006-07)

Robin Lopez (2017-2019) (also wore 8)

Chris Carr (1999-00)

Jake Voskuhl (2000-01)

Corie Blount (2002-04) (also wore 44)

Paul Ruffner (1970-71)

Tom Kropp (1976-77) (also wore 14) Cliff Pondexter (1977-78) (also wore 41 and 42) Andre Wakefield (1978-79)

Ouintin Dailey (1982-86) (also wore 16)

Corie Blount (1993-95) (also wore 43)

Marin Bennett (1998-99)

Dalibor Bagaric (2000-02) (also wore 11)

Trenton Hassell (2002-03) (also wore 22)

Adrian Griffin (2004-05, 2006-08)

Nikola Mirotić (2014-2018)

Brandon Samoson (2018-19)

PATRICK WILLIAMS (2021-PRESENT) (Also wore 44)

45

Scott Lloyd (1978-79)

Dennis Awtrey (10/20/79, 10/21/79) (also wore 20) Ed Nealy (1988-90, 1992-93) (also wore 47)

Joe Courtney (1992-93)

Michael Jordan (03/19/95 - 05/10/95)

(also wore 23 and 12) Paul Shirley (2003-04)

Luke Schenscher (2005-06)

Rasual Butler (2011-12) Denzel Valentine (2016-2021)

Ed Nealy (11/08/88) (also wore 45)

Nazr Mohammed (2012-15)

50

John Brown (1978-79) Ben Poquette (1986-87)

Greg Anthony (2001-02) Michael Sweetney (2005-07)

51

Michael Ruffin (1999-01, 2008-09)

Lawrence Funderburke (2004-05) Rvan Arcidiacono (2018-2021) (Also wore 15)

Mark Olberding (1982-83)

Mike Smrek (1985-86)

Mark Randall (1991-92) Horace Grant (01/05/93) (also wore 54)

Eric Piatkowski (2004-06)

Brad Miller (2009-10) (also wore 40)

Artis Gilmore (1976-82, 87-88)

Cliff Levingston (1990-92)

James Edwards (1995-96) Joe Kleine (1997-98)

Howard Porter (1971-74)

Mark Landsberger (1977-80)

Wallace Bryant (1983-84) Horace Grant (1987-94) (also wore 52 on 01/05/93)

Jack Haley (1995-96) (also wore 15) Linton Johnson III (2009) (also wore 8)

Roger Brown (1979-80)

Dwight Jones (12/05/79 - 12/09/79) (also wore 13)

E'Twaun Moore (2014-16)

Vladimir Radmanovic (2012-13) Joffrey Lauverone (2017)

90

Drew Gooden (2008-09)


Dennis Rodman (1995-98)

4 JERRY SLOAN

SEASONS WITH BULLS: 13 - Player, 10 (1966-1976):

Coach. 3 (1979-1982)

JERSEY RETIRED: 02/17/78 at Chicago Stadium
RULLS CAREER HIGHLIGHTS: NBA All-Star 1967, 1969 ... NBA All-Defensive Team - First 1968-69, 1971-72, 1973-74, 1974-75; Second 1969-70, 1970-71 ... ranks third all-time for the Bulls in games played (696) ... holds the record for most consecutive starts in Bulls home openers - 10 ... member of the first-ever Chicago Bulls team after being drafted from the Baltimore Bullets in the 1966 expansion draft ... named Bulls head coach on 04/28/79 ... in second season as head coach (1980-81) advanced the Bulls to the second round of the playoffs in the team's first postseason appearance after a three-year absence.




10 BOB LOVE

SEASONS WITH BULLS: 11 (1968-1977)

JERSEY RETIRED: 01/14/94 at Chicago Stadium

RULLS CAREER HIGHLIGHTS: NBA All-Star 1971, 1972, 1973 ... All-NBA Second Team 1970-71, 1971-72 ... NBA All-Defensive Second Team 1971-72, 1973-74, 1974-75 ... led the Bulls in scoring for seven straight seasons ... ranks third among Bulls all-time scorers (12,623 points)






23 MICHAEL JORDAN

SEASONS WITH BULLS: 13 (1984-1993, 1994-1998)

JERSEY RETIRED: 11/01/94 at United Center (announced return to NBA on 03/18/95; announced second retirement on 01/13/99)

BULL'S CAREER HIGHLIGHTS: Led the Bulls to six NBA World Championships (1991, 1992, 1993, 1996, 1997, 1998) ... NBA MVP 1987-88, 1990-91, 1991-92, 1995-96, 1997-98 ... NBA Finals MVP 1991, 1992, 1993, 1996, 1997, 1998 ... NBA Poster Game MVP 1988, 1996, 1998 ... NBA Rookie of the Year 1984-85 ... NBA Defensive Player of the Year 1987-88 ... NBA All-Star 1985, 1986, 1987, 1988, 1989, 1990, 1991, 1992, 1993, 1996, 1997, 1998 ... named to the NBA's list of 50 greatest players in NBA history ... member of 1984 and 1992 USA Olympic gold medal-winning besterball teams ... led the league in scoring 10 times ... Bulls all-time leader in scoring (29, 277 points), rebounds (5,836), assists (5,012), steals (2,306) and games played (930).



33 SCOTTIE PIPPEN

SEASONS WITH BULLS: 12 (1987-98, 2003-04)

JERSEY RETIRED: 12/09/05 at United Center

BULLS CAREER HIGHLIGHTS: Led the Bulls to six NBA titles (1991, 1992, 1993, 1996, 1997, 1998) ... made postseason in 11 of his 12 seasons with Chicago ... second in NBA history in playoff appearances with 208 ... member of the NBA All-Defensive Team from 1991-2000 (First Team member seven times) ... selected as one of the 50 Greatest Players in NBA History in 1996 ... seven-time NBA All-Star (1990, 1992, 1993, 1994, 1995, 1996, 1997) ... 1994 All-Star Game MVP ... made All-NBA seven-straight seasons (1992-98) ... two-time Olympic old medal winner ... 20 career triple-doubles, including four the playoffs ... ranks second in franchise history in 3FGA 1993 and third in 3FGM (664).

COACH PHIL JACKSON

SEASONS WITH BULLS: 11 - Assistant Coach, 2 (1987-1989) Head Coach, 9 (1989-1998)

HONORED: 05/05/99 at United Center

BULLS CAREER HIGHLIGHTS: Coached the Bulls to their first NBA World Championship in 1991 and followed it up with five other titles. including two "three-peats" - 1991, 1992, 1993, 1996, 1997, 1998 ... led the Bulls to the best-ever NBA record (72-10) in 1995-96 ... NBA Coach of the Year (1995-96) ... named one of the NBA's 10 greatest coaches on 12/07/96 ... reached 200 victories faster than any coach in NBA history (270 games) ... the winningest coach in Bulls history with a 545-193 (.738) regular season coaching record; 111-41 (.730) in the playoffs.



GM JERRY KRAUSE

SEASONS WITH BULLS: 18 (03/26/85 – 04/07/03)

HONORED: 10/31/03 at United Center

BULLS CAREER HIGHLIGHTS: Orchestrated the Bulls to six NBA World Championship (1991, 1992, 1993, 1996, 1997, 1998) ... named NBA Executive of the Year by his peers in 1987-88 and 1995-96 ... drafted Scottie Pippen, Charles Oakley, Horace Grant, B.J. Armstrong, Will Perdue, Toni Kukoc, Elton Brand, Ron Artest, Marcus Fizer, Jamal Crawford, Eddy Curry, Tyson Chandler and Jay Williams ... signed Ron Harper, John Paxson, Trent Tucker, Scott Williams, Steve Kerr, Bill Wennington and Charles Oakley as free agents and traded for Bill Cartwright, Luc Longley and Dennis Rodman ... coaching hires include Doug Collins and Phil Jackson.



JOHNNY "RED" KERR

SEASONS WITH BULLS: 35

HONORED: 02/10/09 at United Center

RILLS CAREER HIGHLIGHTS: Served as the team's first head coach in 1966-67 ... named NBA Coach of the Year following the Bulls inaugural season ... he is the only head coach in NBA history to quide an expansion team into the playoffs during its first season of play ... served as the team's business manager for two seasons (1973-75) ... beginning in 1977-78, he called Bulls basketball on TV and radio for 32 seasons ... received the 2009 John W. Bunn Lifetime Achievement Award from the Naismith Memorial Raskethall Hall of Fame.



BASKETBALL HALL OF FAME INDUCTEES



PHIL JACKSON
SEPTEMBER 7, 2007



MICHAEL JORDAN SEPTEMBER 11, 2009



SCOTTIE PIPPEN AUGUST 13, 2010



DENNIS RODMAN AUGUST 12, 2011



ARTIS GILMORE AUGUST 12, 2011



TEX WINTER AUGUST 12, 2011



CHET WALKER SEPTEMBER 7, 2012



JERRY REINSDORF SEPTEMBER 10, 2016



JERRY KRAUSE SEPTEMBER 7, 2017



TONI KUKOC SEPTEMBER 11, 2021

REGULAR SEASON RECORD: 61-21 (.744)

PLAYOFF RECORD: 15-2 (.882) HEAD COACH: Phil Jackson


ASSISTANT COACHES: Johnny Bach, Jim Cleamons, Tex Winter

STARTERS: Bill Cartwright, Horace Grant, Michael Jordan, John Paxson, Scottie Pippen

B.J. Armstrong, Craig Hodges, Dennis Hopson, Stacey King, Cliff Levingston, Will Perdue, Scott Williams

MOTES: Defeated New York (3-0), Philadelphia (4-1), Detroit (4-0) and L.A. Lakers (4-1) en route to the fran-

chise's first world championship ... posted the best playoff winning percentage by a team in franchise history ... set the NBA playoff record for most consecutive games won at home (all playoff series) with 15 ... set a then Finals record for field goal percentage in Game 1, hitting .617 (50-81) from the floor ... Michael Jordan named Finals Most Valuable Player.







REGULAR SEASON RECORD: 67-15 (.817) PLAYOFF RECORD: 15-7 (.682)

PLAYOFF RECORD: 15-7 (.682 **HEAD COACH:** Phil Jackson

ASSISTANT COACHES: Johnny Bach,

Jim Cleamons, Tex Winter

STARTERS: Bill Cartwright, Horace Grant, Michael Jordan, John Paxson, Scottie Pippen

RESERVES: B.J. Armstrong, Bobby Hansen, Craig Hodges, Stacey King, Cliff Levingston, Will Perdue, Scott Williams


NOTES: Defeated Miami (3-0), New York (4-3), Cleveland (4-2)

and Portland (4-2)

en route to the franchise's second straight world championship

... Michael Jordan

tied the then Finals record of six three-point field goals made in Game 1... Jordan named Finals Most Valuable Player.



REGULAR SEASON RECORD: 57-25 (.695)

PLAYOFF RECORD: 15-4 (.789) **HEAD COACH:** Phil Jackson

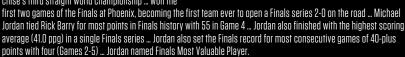
ASSISTANT COACHES: Johnny Bach,

Jim Cleamons, Tex Winter

STARTERS: B.J. Armstrong, Bill Cartwright. Horace Grant, Michael Jordan, Scottie Pippen

Stacey King, Rodney McCray, Ed Nealy, John Paxson, Will Perdue, Trent Tucker, Darrell Walker, Corey Williams, Scott Williams

NOTES: Defeated Atlanta (3-0), Cleveland (4-0), New York (4-2) and Phoenix (4-2) en route to the franchise's third straight world championship ... won the









REGULAR SEASON RECORD: 72-10 (.878)

PLAYOFF RECORD: 15-3 (.833) **HEAD COACH:** Phil Jackson

ASSISTANT COACHES: Jim Cleamons, John Paxson, Jimmy Rodgers, Tex Winter

STARTERS: Ron Harper, Michael Jordan, Luc Longley.

Scottie Pippen, Dennis Rodman

RESERVES: Randy Brown, Jud Buechler, Jason Caffey,

James Edwards, Jack Haley, Steve Kerr, Toni

Kukoc, John Salley, Dickey Simpkins, Bill Wennington

NOTES: Defeated Miami (3-0), New York (4-1), Orlando (4-0) and Seattle (4-2) en route to the franchise's fourth world championship ... Dennis Rodman grabbed a Finals record 11 offensive rebounds in Game 2 and again in Game 6 ... first title won at the United Center ... Michael Jordan named Finals Most Valuable Player.



REGULAR SEASON RECORD: 69-13 (.841) **PLAYOFF RECORD:** 15-4 (.789)

HEAD COACH: Phil Jackson

ASSISTANT COACHES: Bill Cartwright, Frank Hamblen, Jimmy Rodgers, Tex Winter

STARTERS: Ron Harper, Michael Jordan, Luc Longley, Scottie Pippen, Dennis Rodman

RESERVES: Randy Brown, Jud Buechler, Jason

Caffey,

Steve Kerr, Toni Kukoc, Robert Parish, Dickey Simpkins, Bill Wennington, Brian Williams

MOTES: Defeated Washington (3-0), Atlanta (4-1), Miami (4-1) and Utah (4-2) en route to the franchise's second straight and fifth overall world championship ... Michael Jordan named Finals Most Valuable Player.







REGULAR SEASON RECORD: 62-20 (.756)

PLAYOFF RECORD: 15-6 (.714)

HEAD COACH: Phil Jackson

ASSISTANT COACHES: Bill Cartwright, Frank Hamblen, Jimmy Rodgers, Tex Winter

STARTERS: Ron Harper, Michael Jordan, Toni

Kukoc,

Luc Longley, Scottie Pippen

RESERVES: Keith Booth, Randy Brown, Jud

Buechler, Scott Burrell,

Steve Kerr, Joe Kleine, Rusty LaRue, Dennis Rodman, Dickey Simpkins, Bill Wennington

NOTES: Defeated New Jersey (3-0), Charlotte

(4-1), Indiana (4-3) and Utah (4-2) en route to the franchise's third straight and sixth overall world championship ... held Utah to a Finals record-low 54 points and recorded the largest margin of victory in a Finals game (42 points) in Game 3 ... Michael Jordan named Finals Most Valuable Player.



INTERNATIONAL AMPHITHEATRE HISTORY



INTERNATIONAL AMPHITHEATRE HISTORY

The International Amphitheatre opened in 1934 adjacent to the Union Stock Yard on Chicago's south side. Built for \$1.5 million, the venue hosted a myriad of conventions, trade shows, concerts and sporting events. Professional sports franchises that called the Amphitheatre home include the NBA's Chicago Packers (1961-62), the Chicago Bulls (1966-67) and the World Hockey Association's Chicago Cougars (1972-75).

It was the site of Bulls home games during their inaugural season before the team moved to the Chicago Stadium. The Bulls compiled a 17-19 record in their brief tenure at the Amphitheatre.

The Amphitheatre helped mark Chicago as a convention capital. The building hosted three Democratic and two Republican National Conventions between 1952 and 1968. Other events held at the Amphitheatre include Ringling Brothers and Barnum Bailey Circuses, shows by Elvis Presley, Frank Sinatra, The Beatles, Black Sabbath, The Who and numerous theatrical performances.

The Amphitheatre was sold to a real-estate investor in 1983 and control was later transferred to the City of Chicago. It was demolished in 1999.

INTERNATIONAL AMPHITHEATRE FACTS & FIGURES

Seating capacity: 9.000 for basketball

First Bulls game: The Chicago Bulls defeated the San Francisco Warriors, 119-116, on Oct. 18, 1966

Last Bulls game: The Chicago Bulls defeated the L.A. Lakers, 122-109, on Mar. 19, 1967

Largest Bulls game: 9,136 on Dec. 30, 1966 against the Boston Celtics

Most points scored in a game by a player: 48 by Rick Barry on Feb. 5, 1967

Most points scored in a game by a Bull: 39 by Guy Rodgers (two times)

INTERNATIONAL AMPHITHEATRE NOTES

- Elvis Preslev performed at the Amphitheatre in 1957.
- The Beatles played two shows at the Amphitheatre (Sept. 5, 1964 and Aug. 12, 1966).
- Professional boxer Joe Frazier fought his final match at the Amphitheatre on Dec. 3, 1981, a draw against Floyd Cummings.

CHICAGO STADIUM HISTORY

CHICAGO STADIUM HISTORY

Opened on March 28, 1929, the Chicago Stadium served host to numerous sporting events, concerts and political conventions. Built at a cost of \$7 million, the Madhouse on Madison served as the home of the Chicago Bulls (1967-1994) and the Chicago Blackhawks (1929-1994) through the end of their respective seasons in 1994.

Over the years, the Stadium played host to the NBA, the NHL, the NASL and MISL, and even the NFL. On Dec. 15, 1930, the Chicago Bears and the St. Louis Cardinals played the NFL's first indoor football game on an 80-yard field. The game, played as an exhibition contest that the Bears won 9-7, served as a charity game to aid those affected by the Great Depression. Just over two years later, on Dec. 18, 1932, the Bears returned to play the Portsmouth (Ohio) Spartans in the 1932 NFL Championship Game. In front of 11.198 fans. Bronko Nagurski found Red Grange on a two-yard touchdown pass to help lead the Bears to a 9-0 win and claim the NFL Championship.

For 65 years, the Chicago Blackhawks called historic Chicago Stadium home. After playing their inaugural season at International Amphitheatre in 1966-67, the Chicago Bulls moved to the west side in the fall of 1967. Retween the two teams, the Stadium hosted 10 Stanley Cup Finals and three NBA Finals. The Stadium, which was located at 1800 W. Madison Street, was demolished in February of 1995.



Seating capacity: 18,676 for basketball and 17,317 for hockey

First sporting event: Tommy Loughran defended his light heavyweight title against Mickey Walker before 14,554 fans on March 28, 1929

First Bulls game: The St. Louis Hawks defeated the Chicago Bulls 104-98 on Feb. 11, 1967

Last Bulls game: Game 6 of the Eastern Conference Semifinals, a 93-79 Bulls win over the New York Knicks on May 20.1994

Largest Bulls game: 21.652 on April 8.1977 against the Houston Rockets

Most points scored in a game by a player: 68 by Wilt Chamberlain on Dec. 16, 1967

Most rebounds in a game by a player: 37 by Tom Boerwinkle on Jan. 8, 1970

First Blackhawks game: 3-1 victory over the Pittsburgh Pirates on Dec. 15, 1929

Last Blackhawks game: Game 6 of the Conference Quarterfinals, a 1-0 defeat to the Toronto Maple Leafs on April 28, 1994

Largest Blackhawks game: 20,960 on April 10, 1982 versus the Minnesota North Stars Championships won at the Stadium: 1934 Stanley Cup, 1938 Stanley Cup, 1992 NBA Finals


- Site of the 1973 and 1988 NBA All-Star Games, and the NHL All-Star Game in 1948, 1961, 1974 and 1991
- Hosted the funeral of Chicago Mayor Anton J. Cermak on March 10, 1933
- Hosted the Democratic National Convention in 1932, 1940 and 1944, as well as the Republican National Convention in 1932 and 1944
- Home of the "famous" 3.663-pipe Barton organ.
- · Was the first major arena equipped with an air conditioning system











UNITED CENTER HISTORY

In 1988, Jerry Reinsdorf, majority owner and Chairman of the Chicago Bulls, and the late William Wirtz, owner of the Chicago Blackhawks, formed a new partnership to create an arena that would take sports into the 21st century. Construction began in April 1992 and the United Center officially opened on August 18, 1994.

The United Center, home to the Chicago Bulls and Chicago Blackhawks, and the largest arena in North America, traditionally hosts over 200 events each year and has welcomed over 57 million fans since its opening. The arena is the premier Chicago address for major sporting events, arena touring concerts and special events. Some iconic events include: the 1996 Democratic Nation Convention, The Rolling Stones, the Big Ten Basketball Tournament, the Men's NCAA Basketball Tournament, NBA Finals, NHL Stanley Cup Finals, Oprah Winfrey's Farewell Spectacular, 2018 Layer Cup and 2019 Starbucks Leadership Conference.

A commitment to superior service and delivering premium experiences makes the United Center one of the top venues in the world.

UNITED CENTER FACTS & FIGURES

Seating capacity: 20,917 for basketball and 19,917 for

First sporting event: WWF's SummerSlam on Aug. 29, 1994 First Bulls game: The Bulls defeated the Charlotte Hornets

89-83 on Nov. 4, 1994

Largest Bulls game: 24,544 (11 times, most recently June

13, 1997 vs. Utah)

Most points scored in a game by a player: 57 by Jerry Stackhouse on April 3, 2001

Most rebounds in a game by a player: 29 by Dennis

Rodman on Dec. 27, 1997

First Blackhawks game: 5-1 victory over the Edmonton

Oilers on Jan. 25, 1995

Bulls Championships clinched at the United Center:

1996 NBA Finals, 1997 NBA Finals

Hosted the NRA Finals from 1996-1998, as well as the 2010. 2013 and 2015 Stanley Cup Finals

CHICAGO BULLS OWNERSHIP HISTORY



DICK KLEIN JANUARY, 1966



ARTHUR WIRTZ/ Lester Crown AUGUST, 1972



JERRY REINSDORF MARCH, 1985

ALL-TIME TRANSACTIONS / 1966-1973

<i>1966</i>	
Sept. 7, 1966	Obtained guard Guy Rodgers from San Francisco for cash, a draft choice and guards Jim King and Jeff Mullins.
Oct. 14, 1966	Sold guard John Barnhill to Baltimore; sold center Nate Bowman to Philadelphia.
Nov. 25, 1966	Traded forward Len Chappell to Cincinnati for center George Wilson.
1967	
May 1, 1967	Lost forward Don Kojis, guard Gerry Ward and center George Wilson to the expansion draft.
Aug. 1967	Signed Craig Spitzer as a free agent.
Oct. 2, 1967	Obtained center Reggie Harding from Detroit for cash and a draft choice.
Oct. 20, 1967	Obtained guard Flynn Robinson for cash and two draft choices from Cincinnati for guard Guy Rodgers.
Nov. 1, 1967	Acquired Ken Wilburn from Trenton (EBL).
Nov. 2, 1967	Placed Jim Burns on waivers.
Nov. 28, 1967	Placed Reggie Harding on waivers.
1968	
Jan. 9, 1968	Obtained center Jim Barnes and a draft choice from Los Angeles for center Erwin Mueller.
Apr. 23, 1968	Johnny "Red" Kerr resigned as Head Coach.
May 6, 1968	Lost forward McCoy McLemore, forward Dave Schellhase and center Craig Spitzer to the expansion draft.
May 27, 1968	Hired Dick Motta as Head Coach.
Sept. 23, 1968	Obtained center Erwin Mueller from Los Angeles for forward Keith Erickson.
Nov. 7, 1968	Obtained forward Bob Love and guard Bob Weiss from Milwaukee for guard Flynn Robinson.
Dec. 1, 1968	Sold Jim Barnes to Boston.
1969	
Jan. 31, 1969	Sold Erwin Mueller to Seattle for cash and a draft choice.
Sept. 2, 1969	Obtained guard Shaler Halimon and forward Chet Walker from Philadelphia for forward Jim Washington and future consideration
Sept. 5, 1969	Obtained center Bob Kauffman and a third-round draft choice from Seattle for forward Bob Boozer and forward Barry Clemens.
Sept. 9, 1969	Traded Mike Lynn to Los Angeles for a draft choice.
Oct. 12, 1969	Obtained center Walt Wesley and a draft choice from Cincinnati for guard Norm Van Lier and center Dave Newmark.
Oct. 14, 1969	Obtained center want westey and a dran choice from chickman for goald worm van ber and center bave newmark. Obtained Al Tucker off waivers.
1970	
Jan. 5, 1970	Obtained Ed Manning from Baltimore for Al Tucker.
Apr. 23, 1970	Obtained conter Jim Fox and a draft choice from Phoenix for guard Clem Haskins.
May 11, 1970	Lost forward Loy Petersen, forward Ed Manning and center Walt Wesley to the expansion draft; Bob Kauffman traded to Philadelphi
Sept. 15, 1970	Cost forward by Petersen, forward on warning and better war wesley to the expansion drait, bod xadifinal fraded to Prinadelphi Signed free agent A.W. Holf.
Oct. 16, 1970 Oct. 20, 1970	Obtained guard Matt Guokas from Philadelphia for a draft choice. Traded Shaler Halimon to Portland for second-round draft pick in 1971; signed free agent Jim King.
UUI. ZU, 13/U	i i dueu silalet naliitiuti to rottialiu toi second-toutiu utati piok iii isri, signeu tree agent siiti kiitg.
1971	
	Total d Diel Oille to Dee Diese for fatour de fatoles
Jan. 9, 1971	Traded Dick Gibbs to San Diego for future draft choice.
Jan. 20, 1971	Obtained forward Howard Porter from the Pittsburgh Condors (ABA) for center Paul Ruffner and cash.
Jan. 20, 1971 Jan. 26, 1971	Obtained forward Howard Porter from the Pittsburgh Condors (ABA) for center Paul Ruffner and cash. Waived A.W. Holt.
Jan. 20, 1971 Jan. 26, 1971 Apr. 15, 1971	Obtained forward Howard Porter from the Pittsburgh Condors (ABA) for center Paul Ruffner and cash. Waived A.W. Holt. Released George T. Johnson.
Jan. 20, 1971 Jan. 26, 1971 Apr. 15, 1971 May 14, 1971	Obtained forward Howard Porter from the Pittsburgh Condors (ABA) for center Paul Ruffner and cash. Waived A.W. Holt. Released George T. Johnson. Obtained forward Charlie Paulk from Cincinnati for guard Matt Guokas and a draft choice.
Jan. 20, 1971 Jan. 26, 1971 Apr. 15, 1971 May 14, 1971 Nov. 9, 1971	Obtained forward Howard Porter from the Pittsburgh Condors (ABA) for center Paul Ruffner and cash. Waived A.W. Holt. Released George T. Johnson. Obtained forward Charlie Paulk from Cincinnati for guard Matt Guokas and a draft choice. Obtained guard Norm Van Lier and a draft choice from Cincinnati for center Jim Fox and a draft choice.
Jan. 20, 1971 Jan. 26, 1971 Apr. 15, 1971 May 14, 1971 Nov. 9, 1971	Obtained forward Howard Porter from the Pittsburgh Condors (ABA) for center Paul Ruffner and cash. Waived A.W. Holt. Released George T. Johnson. Obtained forward Charlie Paulk from Cincinnati for guard Matt Guokas and a draft choice.
Jan. 20, 1971 Jan. 26, 1971 Apr. 15, 1971 May 14, 1971 Nov. 9, 1971 Dec. 10, 1971	Obtained forward Howard Porter from the Pittsburgh Condors (ABA) for center Paul Ruffner and cash. Waived A.W. Holt. Released George T. Johnson. Obtained forward Charlie Paulk from Cincinnati for guard Matt Guokas and a draft choice. Obtained guard Norm Van Lier and a draft choice from Cincinnati for center Jim Fox and a draft choice.
Jan. 9, 1971 Jan. 20, 1971 Jan. 26, 1971 Apr. 15, 1971 May 14, 1971 Nov. 9, 1971 Dec. 10, 1971	Obtained forward Howard Porter from the Pittsburgh Condors (ABA) for center Paul Ruffner and cash. Waived A.W. Holt. Released George T. Johnson. Obtained forward Charlie Paulk from Cincinnati for guard Matt Guokas and a draft choice. Obtained guard Norm Van Lier and a draft choice from Cincinnati for center Jim Fox and a draft choice. Traded Charles Paulk to New York for a future draft choice. Acquired Pome Murray from Baltimore.
Jan. 20, 1971 Jan. 26, 1971 Apr. 15, 1971 May 14, 1971 Nov. 9, 1971 Dec. 10, 1971	Obtained forward Howard Porter from the Pittsburgh Condors (ABA) for center Paul Ruffner and cash. Waived A.W. Holt. Released George T. Johnson. Obtained forward Charlie Paulk from Cincinnati for guard Matt Guokas and a draft choice. Obtained guard Norm Van Lier and a draft choice from Cincinnati for center Jim Fox and a draft choice. Traded Charles Paulk to New York for a future draft choice. Acquired Pome Murray from Baltimore. Obtained center Dennis Awtrey from Philadelphia for a draft choice and cash.
Jan. 20, 1971 Jan. 26, 1971 Apr. 15, 1971 May 14, 1971 Nov. 9, 1971 Dec. 10, 1971 1972 Aug. 9, 1972	Obtained forward Howard Porter from the Pittsburgh Condors (ABA) for center Paul Ruffner and cash. Waived A.W. Holt. Released George T. Johnson. Obtained forward Charlie Paulk from Cincinnati for guard Matt Guokas and a draft choice. Obtained guard Norm Van Lier and a draft choice from Cincinnati for center Jim Fox and a draft choice. Traded Charles Paulk to New York for a future draft choice. Acquired Pome Murray from Baltimore.
Jan. 20, 1971 Jan. 26, 1971 Apr. 15, 1971 May 14, 1971 Nov. 9, 1971 Dec. 10, 1971 1972 Aug. 9, 1972 Oct. 18, 1972 Oct. 20, 1972	Obtained forward Howard Porter from the Pittsburgh Condors (ABA) for center Paul Ruffner and cash. Waived A.W. Holt. Released George T. Johnson. Obtained forward Charlie Paulk from Cincinnati for guard Matt Guokas and a draft choice. Obtained guard Norm Van Lier and a draft choice from Cincinnati for center Jim Fox and a draft choice. Traded Charles Paulk to New York for a future draft choice. Acquired Pome Murray from Baltimore. Obtained center Dennis Awtrey from Philadelphia for a draft choice and cash.
Jan. 20, 1971 Jan. 26, 1971 Apr. 15, 1971 Apr. 15, 1971 Nov. 9, 1971 Dec. 10, 1971 1972 Aug. 9, 1972 Oct. 18, 1972 Oct. 20, 1972 1973 Sept. 4, 1973	Obtained forward Howard Porter from the Pittsburgh Condors (ABA) for center Paul Ruffner and cash. Waived A.W. Holt. Released George T. Johnson. Obtained forward Charlie Paulk from Cincinnati for guard Matt Guokas and a draft choice. Obtained guard Norm Van Lier and a draft choice from Cincinnati for center Jim Fox and a draft choice. Traded Charles Paulk to New York for a future draft choice. Acquired Pome Murray from Baltimore. Obtained Center Dennis Awtrey from Philadelphia for a draft choice and cash. Obtained forward Gar Heard and a draft choice from Seattle for forward Kennedy McIntosh.
Jan. 20, 1971 Jan. 26, 1971 Apr. 15, 1971 May 14, 1971 Nov. 9, 1971 Dec. 10, 1971 1972 Aug. 9, 1972 Oct. 18, 1972 Oct. 20, 1972 1973 Sept. 4, 1973 Sept. 10, 1973	Obtained forward Howard Porter from the Pittsburgh Condors (ABA) for center Paul Ruffner and cash. Waived A.W. Holt. Released George T. Johnson. Obtained forward Charlie Paulk from Cincinnati for guard Matt Guokas and a draft choice. Obtained guard Norm Van Lier and a draft choice from Cincinnati for center Jim Fox and a draft choice. Traded Charles Paulk to New York for a future draft choice. Acquired Pome Murray from Baltimore. Obtained center Dennis Awtrey from Philadelphia for a draft choice and cash. Obtained forward Gar Heard and a draft choice from Seattle for forward Kennedy McIntosh.
Jan. 20, 1971 Jan. 26, 1971 Apr. 15, 1971 May 14, 1971 Nov. 9, 1971 Dec. 10, 1971 1972 Aug. 9, 1972 Oct. 18, 1972	Obtained forward Howard Porter from the Pittsburgh Condors (ABA) for center Paul Ruffner and cash. Waived A.W. Holt. Released George T. Johnson. Obtained forward Charlie Paulk from Cincinnati for guard Matt Guokas and a draft choice. Obtained guard Norm Van Lier and a draft choice from Cincinnati for center Jim Fox and a draft choice. Traded Charles Paulk to New York for a future draft choice. Acquired Pome Murray from Baltimore. Obtained Center Dennis Awtrey from Philadelphia for a draft choice and cash. Obtained forward Gar Heard and a draft choice from Seattle for forward Kennedy McIntosh.

ALL-TIME TRANSACTIONS / 1974-1978

1974	
Jan. 7, 1974	Traded forward John Hummer to Seattle for a draft choice and cash.
Feb. 13, 1974	Traded Larry Cannon to Philadelphia for a future draft choice.
May 20, 1974	Lost center Dennis Awtrey to the expansion draft.
May 28, 1974	Traded forward Howard Porter for a 1974 first-round draft choice and cash.
Sept. 3, 1974	Obtained center Nate Thurmond from Golden State for center Clifford Ray, a draft choice and cash.
Sept. 4, 1974	Obtained guard Matt Guokas and two draft choices from Buffalo for guard Bob Weiss.
Sept. 12, 1974	Signed free agent Bill Hewitt.
Sept. 18, 1974	Obtained Mickey Johnson from Portland for a future draft choice.
Nov. 11, 1974	Obtained forward John Block from New Orleans for guard Rick Adelman.
Nov. 27, 1974	Waived Bill Hewitt.
1975	
Sept. 5, 1975	Obtained Fred Foster from Cleveland for a 1976 draft choice.
Nov. 27, 1975	Traded forward Rowland Garrett and center Nate Thurmond to Cleveland for forward Eric Fernsten and center Steve Patterson;
Dec. 9, 1975	obtained Jack Marin from Buffalo for a draft choice. Traded Matt Guokas to Kansas City for 1977 second- and third-round draft picks.
DEG. 3, 13/3	Traded Mail buokas to kalisas Gify for 1977 Second- and inition outle diali picks.
1976	
Aug. 5, 1976	Selected Artis Gilmore No. 1 in the ABA Dispersal Draft.
Aug. 25, 1976	Hired Ed Badger as the third Head Coach in the history of the franchise. Obtained Tem Krein from Weekington for Kulture considerations.
Sept. 13, 1976	Obtained Tom Kropp from Washington for future considerations.
Sept. 15, 1976	Released Steve Patterson.
Oct. 4, 1976 Oct. 13, 1976	Traded Allen Murphy to Los Angeles for a future draft choice. John Block retired.
Oct. 16, 1976	Signed free agent Paul McCracken.
Oct. 18, 1976	Waived Bobby Wilson.
Oct. 21, 1976	Waived Leon Benbow.
Oct. 28, 1976	Released Willie Smith.
Oct. 29, 1976	Signed free agent Wilbur Holland.
Nov. 18, 1976	Acquired John Mengelt from Detroit.
Nov. 19, 1976	Waived Paul McCracken: released Eric Fernsten.
Nov. 30, 1976	Traded Bob Love to the N.Y. Nets for 1977 second-round pick and cash.
Dec. 13, 1976	Waived Dallas Smith.
1977	
Jan. 11, 1977	Signed free agent Phil Hicks.
Jan. 21, 1977	Waived Phil Hicks; re-signed free agent Hicks.
Feb. 1, 1977	Waived Phil Hicks.
Feb. 2, 1977	Signed Leon Benbow and placed him on injured list.
Feb. 3, 1977	Signed free agent Phil Hicks.
Sept. 7, 1977	Released Keith Starr.
Oct. 5, 1977	Waived Leon Benbow.
Oct. 6, 1977	Waived Phil Hicks.
Oct. 14, 1977	Waived John Laskowski.
Oct. 16, 1977	Signed free agent Nick Weatherspoon.
Oct. 17, 1977	Waived Cliff Pondexter and Tom Kropp; Acquired Glenn Hansen from New Orleans for a 1978 draft choice.
Nov. 14, 1977	Waived Glenn Hansen.
Dec. 8, 1977	Signed free agent Jim Ard.
1978	
Jan. 7, 1978	Placed Jim Ard on injured list; signed free agent Cliff Pondexter.
Jan. 23, 1978	Signed free agent Cazzie Russell; waived Nick Weatherspoon.
Feb. 17, 1978	Placed Scott May on injured list; signed free agent Derrek Dickey.
May 12, 1978	Hired Rod Thorn as General Manager.
June 6, 1978	Hired Larry Costello as the fourth Head Coach in team history.
Aug. 10, 1978	Waived Cliff Pondexter.
Aug. 11, 1978	Traded Chuck Jura to Cleveland for future considerations.
Aug. 24, 1978	Traded Derrek Dickey to Los Angeles for future considerations.
Sept. 1, 1978	Hired Scotty Robertson as Assistant Coach.
Oct. 9, 1978	Obtained John Brown from Atlanta for future draft considerations.
Oct. 11, 1978	Obtained Charles Dudley from Golden State for future considerations; waived Jim Ard; waived Norm Van Lier.
Oct. 12, 1978	Placed Tate Armstrong and Len Kosmalski on injured list; placed Tom Boerwinkle on suspended list.

ALL-TIME TRANSACTIONS / 1978-1981

1978 (CONT	.)
Oct. 13, 1978	Obtained Andre Wakefield off waivers from Phoenix.
Oct. 25, 1978	Signed free agent Ollie Johnson.
Oct. 26, 1978	Obtained Scott Lloyd from San Diego for a 1981 draft choice; waived Andre Wakefield.
Nov. 29, 1978	Waived Tom Boerwinkle.
1979	
Jan. 2, 1979	Waived Len Kosmalski and Steve Sheppard.
Feb. 16, 1979	Larry Costello fired as Head Coach; Scotty Robertson named Interim Coach.
Apr. 28, 1979	Hired Jerry Sloan as Head Coach.
June 22, 1979	Traded Wilbur Holland to Utah for Rickey Williams.
June 23, 1979	Acquired two 1979 draft choices from Denver.
June 28, 1979	Hired Phil Johnson as Assistant Coach.
July 17, 1979	Signed free agent Mickey Johnson.
July 18, 1979	Signed free agent Delmer Beshore.
Aug. 2, 1979 Aug. 28, 1979	Signed free agent Coby Dietrick. Acquired Ricky Sobers from Indiana (compensation for Mickey Johnson).
Sept. 5, 1979	Obtained Coby Dietrick from San Antonio for Tate Armstrong and cash.
Sept. 15, 1979	Signed free agent Roger Brown.
Sept. 16, 1979	Signed No. 1 pick Dave Greenwood.
Sept. 25, 1979	Waived Charles Dudley.
Oct. 12, 1979	Signed free agent Sam Smith.
Oct. 20, 1979	Signed free agent Dennis Awtrey.
Dec. 4, 1979	Waived Roger Brown.
Dec. 5, 1979	Signed free agent Dwight Jones.
1980	
Feb. 4, 1980	Waived Sam Smith.
Feb. 13, 1980	Traded Mark Lansberger to Los Angeles for Oliver Mack and two second-round draft choices (1980 and 1981).
June 9, 1980	Traded rights to Cedrick Hordges to Denver for future draft considerations.
June 10, 1980	Traded rights to Calvin Garrett to Houston for a 1982 draft choice; traded No. 1 pick Kelvin Ransey to Portland for Ronnie Lester and a future draft choice.
Aug. 1, 1980	Signed free agent Jeff Wilkins.
Aug. 12, 1980	Signed free agent Rickey Green.
Aug. 14, 1980	Signed free agent Dennis Awtrey.
Aug. 15, 1980	Seattle agreed to compensate Bulls with future draft considerations for signing Awtrey.
Sept. 9, 1980	Waived John Mengelt.
Sept. 12, 1980 Oct. 6, 1980	Signed free agent Larry Kenon; sent two 1981 second-round draft choices and cash to San Antonio as compensation. Waived Jeff Wilkins and Ron Charles.
Oct. 8, 1980	Bobby Wilkerson sold to Bulls from Denver, waived Rickey Green.
Oct. 9, 1980	Placed Ronnie Lester on the injured list.
Oct. 23, 1980	Activated Ronnie Lester off the injured list; waived Oliver Mack.
Nov. 3, 1980	Placed Ronnie Lester on the injured list; signed Ricky Sobers.
Nov. 21, 1980	Veteran free agent Ollie Johnson signed with Philadelphia; Bulls received cash from Philadelphia as compensation.
1981	
Mar. 6, 1981	Activated Ronnie Lester off the injured list; placed Scott May on the injured list.
June 8, 1981	Acquired a 1981 and a 1982 draft choice from Atlanta in exchange for two 1981 draft choices.
June 10, 1981	Acquired the draft rights to Mike Oliver from Indiana for the draft rights to Ray Blume and a draft choice.
June 20, 1981	Veteran free agent Bobby Wilkerson signed with Cleveland.
Aug. 13, 1981	Signed free agent Steve Hayes.
Sept. 9, 1981	Signed free agent Jackie Robinson.
Oct. 1, 1981	Acquired Johnny High from Phoenix for a 1983 third-round draft pick. Acquired the draft rights to Torry Chatta from Unyatan for each
Oct. 2, 1981 Oct. 12, 1981	Acquired the draft rights to Terry Stotts from Houston for cash. Waived Torry Stotts
Oct. 12, 1981 Oct. 20, 1981	Waived Terry Stotts. Waived Johnny High.
Oct. 27, 1981	Waived Scott Mav.
Oct. 28, 1981	Waived Sam Worthen.
Nov. 6, 1981	Signed No. 1 pick Orlando Woolridge; waived Steve Hayes.
Dec. 9, 1981	Acquired Tracy Jackson from Boston for cash.
Dec. 11, 1981	Waived Roger Burkman.
Dec. 22, 1981	Waived Jackie Robinson.
, 1001	

ALL-TIME TRANSACTIONS / 1982-1985

r a future second-round draft choice
a future second-round draft choice
in 1984 and two in 1985).
IS.
u.
Antonio for Cono Donko
Antonio for Gene Banks. overall) and second-round pick
ht of first refusal in exchange for a
fusal in exchange for two future
C-+
first refusal in exchange for cash. 10/29/85); signed free agent guard

ALL-TIME TRANSACTIONS / 1986-1987

1986	
Feb. 5, 1986	Placed guard Quintin Dailey on the suspended list.
Feb. 12, 1986	Signed guard Michael Holton (CBA-Florida) to a 10-day contract.
Feb. 22, 1986	Signed guard Michael Holton to a second 10-day contract; signed guard Tony Brown (CBA-Kansas City) to a 10-day contract; placed center Jawann Oldham on injured list (broken left cheek bone).
Mar. 1, 1986	Signed guard Michael Holton to contract for remainder of the season; signed guard Tony Brown to a second 10-day contract.
Mar. 5, 1986	Placed Dave Corzine on injured list (broken left hand); activated center Jawann Oldham.
Mar. 13, 1986	Waived guard Tony Brown.
Mar. 14, 1986	Placed center Jawann Oldham on injured list (re-injured left cheek bone); signed forward Rod Higgins (CBA - Tampa Bay) to a 10-day contract; activated guard Michael Jordan.
Mar. 24, 1986	Signed forward Rod Higgins to a second 10-day contract.
Mar. 27, 1986	Waived forward Rod Higgins.
Apr. 13, 1986	Returned center Jawann Oldham to playoff roster; replaced Michael Holton with Jawann Oldham on playoff roster.
May 19, 1986	Fired Stan Albeck and named Doug Collins as Head Coach.
May 27, 1986	Released Assistant Coach Mike Thibault.
June 17, 1986	Allowed Quintin Dailey to become a free agent by declining to exercise option clause; signed 1985 draft picks Mike Brown and Calvin Duncan; traded the draft rights of second-round pick Larry Krystkowiak and 1987 and 1992 second round picks to Portland for Steve Colter
June 20, 1986	Named Gene Littles and Johnny Bach as assistant coaches.
Aug. 5, 1986	Free agent Michael Holton signed an offer sheet with Portland; Chicago agreed not to exercise right of first refusal in exchange for a 1992 second-round draft choice.
Aug. 22, 1986	Acquired Earl Cureton and Sacramento's second-round draft choice from Detroit for Sidney Green.
Aug. 27, 1986	Waived Calvin Duncan.
Sept. 9, 1986	Signed free agent Gene Banks to a new contract.
Sept. 18, 1986	Traded Kyle Macy to Indiana for two second-round draft choices.
Sept. 25, 1986	Jawann Oldham signed an offer sheet with New York and Chicago matched the offer.
Oct. 1, 1986 Oct. 2, 1986	Signed 1986 first-round draft choice Brad Sellers. Agreed to forbear right of first refusal on Orlando Woolridge in exchange for a New Jersey Nets first-round draft choice and two second-round draft cicks.
Oct. 4, 1986	Signed Elston Turner to an offer sheet and Denver agreed not to exercise its right of first refusal in exchange for a 1988 second-round draft choice.
Oct. 23, 1986	Acquired Granville Waiters from Houston for a future draft choice.
Oct. 30, 1986	Traded Jawann Oldham to New York for a 1987 first-round draft choice (Denver's first pick and future considerations); waived center Mike Smrek; placed Gene Banks on the injured list (suffered broken right foot on 10/21).
Nov. 3, 1986	Claimed Darren Daye off waivers.
Dec. 8, 1986	Waived Darren Daye and activated Gene Banks.
Dec. 31, 1986	Acquired Sedale Threatt from Philadelphia in exchange for Steve Colter and a future second-round draft pick.
1987	
Jan. 9, 1987	Placed Sedale Threatt on the injured list (broken right ring finger).
Jan. 10, 1987	Signed Fred Cofield to a 10-day contract.
Jan. 20, 1987	Signed Fred Cofield to a second 10-day contract.
Jan. 29, 1987	Released Fred Cofield and signed Perry Young to a 10-day contract.
Feb. 9, 1987	Signed Perry Young to a second 10-day contract.
Feb. 11, 1987	Traded Earl Cureton to the L.A. Clippers for a 1989 draft choice.
Feb. 13, 1987	Activated Sedale Threatt and released Perry Young.
Feb. 15, 1987	Acquired Ben Poquette from Cleveland in exchange for a future second-round draft choice.
June 9, 1987	Promoted Special Assignments Scout/Assistant Coach Billy McKinney to Assistant Vice President/Basketball Operations.
June 22, 1987	Acquired Artis Gilmore from San Antonio in exchange for a second-round pick.
Sept. 28, 1987	Extended Head Coach Doug Collins' contract throughout the 1989-90 season.
Oct. 1, 1987	Assistant Coach Gene Littles resigned to pursue other endeavors.
Oct. 8, 1987	Signed the following free agents and rookies to contracts: Dave Corzine, Rickie Winslow, Tony White, Anthony Wilson, Doug Altenberger, Ervin Leavy and Scott Meents.
Oct. 10, 1987	Named Phil Jackson as Assistant Coach.
Oct. 14, 1987	Signed Scottie Pippen.
Oct. 16, 1987	Waived Anthony Wilson and Ervin Leavy.
Oct. 19, 1987	Picked up Tom Sheehey off of waivers from Boston. Signed Horace Grant.
Oct. 22, 1987	
Oct. 26, 1987	Waived Scott Meents and Tom Sheehey.
Nov. 3, 1987	Waived Doug Altenberger and Pete Myers.
Nov. 9, 1987	Re-signed Granville Waiters; waived Rickie Winslow.
Nov. 12, 1987	Traded a 1988 second-round draft pick to New York for Rory Sparrow; waived Tony White.
Dec. 24, 1987	Waived Artis Gilmore.

ALL-TIME TRANSACTIONS / 1988-1990

1988	
Feb. 25, 1988	Acquired Sam Vincent from Seattle for Sedale Threatt.
Mar. 2, 1988	Signed Elston Turner.
June 23, 1988	Lost Mike Brown to Charlotte in the Expansion Draft.
June 27, 1988	Traded Charles Oakley to New York for center Bill Cartwright and the exchange of 1988 first- and third-round draft choices.
July 21, 1988	Billy McKinney re-signed as Assistant Vice President/Basketball Operations.
July 25, 1988	Named Jim Stack Scout.
July 29, 1988	Signed first-round draft pick Will Perdue.
Aug. 1, 1988	Signed Sam Vincent to a new contract.
Sept. 7, 1988	Signed Jerry Krause to a multi-year contract.
Sept. 20, 1988	Signed Michael Jordan to a multi-year contract extension.
Oct. 7, 1988	Signed Mike Lang, Charles Davis, John Fox, Jack Haley, Anthony Jones, Derrick Lewis, Kevin McKenna, Ed Nealy, Ralph Tally, Jamie Waller and David Wood
Oct. 10, 1988	Waived Mike Lang.
Oct. 12, 1988	Waived Jamie Waller.
Oct. 13, 1988	Waived Ralph Tally.
Oct. 20, 1988	Waived Kevin McKenna.
Oct. 25, 1988	Waived Derrick Lewis.
Oct. 26, 1988	Waived John Fox.
Nov. 3, 1988	Placed Scottie Pippen and Charles Davis on the injured list.
Nov. 17, 1988	Waived David Wood.
Nov. 18, 1988	Activated Scottie Pippen off the injured list.
Nov. 21, 1988	Waived Anthony Jones.
Nov. 29, 1988	Activated Charles Davis off the injured list.
Dec. 14, 1988	Traded Ed Nealy and a 1989 second-round draft pick to Phoenix for Craig Hodges.
1989	
Apr. 16, 1989	Placed Craig Hodges on the injured list; signed Dominic Pressley to a 10-day contract.
Apr. 23, 1989	Activated Craig Hodges off the injured list; released Dominic Pressley.
June 15, 1989	Sam Vincent drafted by Orlando in the Expansion Draft.
June 26, 1989	Traded Brad Sellers to Seattle for the 18th pick in the College Draft.
June 27, 1989	Traded Dave Corzine to Orlando for the Magic's regular second-round draft choice in 1990 and the Magic's regular second-round draft choice in 1992. Seattle agreed not to draft B.J. Armstrong with the 16th and 17th choices in the first round of the draft in exchange for the Bulls' 1993 second-round pick; hired Clarence Gaines Jr., as Scout/Special Assistant to Vice President/Basketball Operations Jerry Krause.
June 30, 1989	Extended the contract of Jim Stack as a Scout and gave him the additional responsibility of Special Assistant to Vice President/Basketball Operations Jerry Krause.
July 6, 1989	Terminated the contract of Head Coach Doug Collins.
July 10, 1989	Hired Phil Jackson as Head Coach.
July 27, 1989	Signed first-round draft pick Jeff Sanders.
Aug. 10, 1989	Hired Jim Cleamons as Assistant Coach.
Aug. 24, 1989	Signed unrestricted free agent Craig Hodges to a multi-year contract.
Sept. 12, 1989	Signed first-round draft pick B.J. Armstrong.
Oct. 5, 1989	Signed the following free agents: Matt Brust, Mike Doktorczyk, Stewart Granger, Jimmy McClain, Adrian McKinnon, Greg Spurling, David Wood and Jack Haley. Acquired Ed Nealy from the Phoenix Suns for future draft considerations.
Oct. 11, 1989	Waived Jimmy McClain, Greg Spurling and David Wood.
Oct. 20, 1989	Waived Stewart Granger.
Oct. 31, 1989	Waived Matt Brust, Mike Doktorczyk and Adrian McKinnon.
Nov. 2, 1989	Placed Jeff Sanders on the injured list.
Dec. 18, 1989	Waived Jack Haley; activated Jeff Sanders off injured list.
1990	
Mar. 25, 1990	Placed Craig Hodges on injured list with a lower back strain; signed Clifford Lett to a 10-day contract.
Apr. 4, 1990	Signed Clifford Left to a second 10-day contract.
Apr. 14, 1990	Activated Craig Hodges off injured list; released Clifford Lett.
June 20, 1990	Trainer Mark Pfeil resigned.
June 26, 1990	Acquired Dennis Hopson from the New Jersey Nets for a 1990 first-round draft pick and the best of three 1992 second-round choices;
יייווי בט, וטטט	renounced the rights to Charles Davis.
June 27, 1990	Named Herb Brown as European Representative/Assistant Coach/Scout.
July 20, 1990	Unrestricted free agent Ed Nealy signed with Phoenix.
July 25, 1990 July 25, 1990	Signed rookie/free agent Scott Williams.
Aug. 8, 1990	Named Robert "Chip" Schaefer as Trainer.
Aug. 0, 1990 Aug. 11, 1990	Signed Horace Grant to a three-year contract extension.
Oct. 2, 1990	Signed the following players for training camp: Rodney Blake, Ben Gillery, Gary Massey, Craig Neal, Greg Spurling and Keith Williams.
001. L, 1000	orginal monorming prayers for maining samp, meaney brake, son clinery, sary massey, stary mean, steg opening and kellin williams.

ALL-TIME TRANSACTIONS / 1990-1993

1990 (CONT Dct. 4, 1990	Signed unrestricted free agent Cliff Levingston.
Oct. 10, 1990	Signed Ben Mitchell; waived Rodney Blake.
Oct. 15, 1990	Waived Greg Spurling, Keith Williams and Craig Neal.
Oct. 19, 1990	Waived Ben Mitchell.
Oct. 29, 1990	Waived Ben Gillery and Gary Massey.
1991	
June 17, 1991	Extended the contract of Scottie Pippen.
July 1, 1991	Renewed the option on the contract of Cliff Levingston, extending the contract through the 1991-92 season.
July 12, 1991	Re-signed John Paxson.
Aug. 26, 1991	Re-signed Bill Cartwright.
Sept. 26, 1991	Signed Mark Randall.
Sept. 27, 1991	Signed rookies and free agents Jerry Adams, Anthony Bowie, David Caldwell, Tony Harris, Chris Munk, Chuck Nevitt, John Potter, Ken Redfield, Oliver Taylor, Wayne Tinkle and Jamal Walker.
Sept. 30, 1991	Waived Jerry Adams, David Caldwell, Tony Harris, John Potter, Wayne Tinkle and Jamal Walker.
Oct. 14, 1991	Waived Ken Redfield.
Oct. 24, 1991	Waived Chris Munk and Oliver Taylor.
Oct. 30, 1991	Waived Chuck Nevitt and Anthony Bowie.
Nov. 4, 1991	Traded Dennis Hopson to Sacramento for Bobby Hansen and the Kings' 1992 second-round draft pick.
Nov. 7, 1991	Signed Rory Sparrow; placed Craig Hodges on the injured list with a sprained left knee.
Nov. 11, 1991	Signed Scott Williams and placed him on the suspended list.
Nov. 17, 1991	Signed Chuck Nevitt; placed Bill Cartwright on the injured list with a broken left hand.
Nov. 23, 1991	Waived Rory Sparrow; activated Scott Williams off suspended list.
Dec. 17, 1991	Waived Chuck Nevitt; activated Craig Hodges off the injured list.
Dec. 28, 1991	Waived Mark Randall; activated Bill Cartwright off the injured list.
1992	
Mar. 30, 1992	Signed Phil Jackson to a three-year contract extension.
June 22, 1992	Did not exercise the option to guarantee Bobby Hansen's contract for the 1992-93 season.
July 7, 1992	Traded the rights to draft pick Litterial Green to Orlando for a 1993 second-round draft pick.
July 10, 1992	Waived Craig Hodges.
Aug. 12, 1992	Signed rookie Byron Houston.
Aug. 19, 1992	Signed rookie Corey Williams.
Aug. 20, 1992	Named Ivica Dukan as Supervisor of European Scouting.
Sept. 18, 1992	Traded Byron Houston to Golden State for the Warriors' 1993 first-round draft pick; traded that pick plus two future conditional second-round picks to Dallas for Rodney McCray.
Oct. 14, 1992	Waived Irving Thomas and Kelsey Weems.
Oct. 21, 1992	Waived Anderson Hunt.
Oct. 27, 1992	Waived Ricky Blanton.
Oct. 28, 1992	Waived Joe Courtney and Keith Tower.
Nov. 4, 1992	Waived Jo Jo English and Gerald Madkins.
Dec. 2, 1992	Placed Corey Williams on the injured list with abdominal strain; signed Jo Jo English.
Dec. 15, 1992	Activated Corey Williams off the injured list and waived Jo Jo English.
1993	
Jan. 8, 1993	Placed Scott Williams on the injured list with tendonitis in right knee.
Jan. 12, 1993	Signed Joe Courtney to a 10-day contract.
Jan. 18, 1993	Activated Scott Williams off the injured list and placed Rodney McCray on the injured list with a sprained right knee; signed Joe Courtney to a second 10-day contract.
Jan. 28, 1993	Joe Courtney's second 10-day contract expired; signed Darrell Walker to a 10-day contract.
Feb. 7, 1993	Signed Darrell Walker to a second 10-day contract.
Feb. 10, 1993	Placed John Paxson on the injured list; signed Ricky Blanton to a 10-day contract.
Feb. 17, 1993	Signed Darrell Walker for the rest of the season.
Feb. 20, 1993	Ricky Blanton's 10-day contract expired.
Feb. 22, 1993	Placed Bill Cartwright on the injured list; signed Mark Acres to a 10-day contract.
Feb. 23, 1993	Activated Rodney McCray off the injured list.
Feb. 25, 1993	Acquired Ed Nealy from Golden State for a conditional second-round draft pick in 2001; released Mark Acres.
Mar. 19, 1993	Placed Trent Tucker on the injured list; activated John Paxson off the injured list.
Mar. 24, 1993	Placed Corey Williams on the injured list; activated Bill Cartwright off the injured list.
Mar. 30, 1993	Placed Darrell Walker on the injured list; activated Trent Tucker off the injured list.

ALL-TIME TRANSACTIONS / 1993-1994

1993 (CONT)

1333 (GUN1.)	
Apr. 20, 1993	Placed Ed Nealy on the injured list; activated Darrell Walker off the injured list.
July 19, 1993	Signed rookie forward/guard Toni Kukoc to a multi-year contract.
July 26, 1993	Signed rookie forward Corie Blount.
Sept. 16, 1993	Scott Williams signed a qualifying offer.
Sept. 29, 1993	Signed Steve Kerr, Jerome Lane, Bill Wennington and Al Hamilton.
Oct. 6, 1993	Michael Jordan retired.
Oct. 7, 1993	Signed Randy Allen, Jaren Jackson, Pete Myers and Dirkk Surles.
Oct. 10, 1993	Will Perdue signed a multi-year contract extension.
Oct. 15, 1993	Waived Randy Allen.
Oct. 20, 1993	Signed B.J. Armstrong to a multi-year contract extension.
Oct. 26, 1993	Waived Dirkk Surles.
Oct. 28, 1993	Waived Jerome Lane and Jaren Jackson.
Nov. 3, 1993	Waived Corey Williams.
Nov. 4, 1993	Waived Al Hamilton; re-acquired Jo Jo English from Minnesota for a future conditional draft pick; placed John Paxson and Scott Williams on the injured list.
Nov. 8, 1993	Placed Scottie Pippen on the injured list.
Nov. 30, 1993	Activated Scottie Pippen off the injured list; placed Will Perdue on the injured list.

1994

1007	
Jan. 4, 1994	Waived Jo Jo English; activated Will Perdue off the injured list; placed Bill Cartwright on the injured list.
Jan. 12, 1994	Activated John Paxson off the injured list.
Jan. 19, 1994	Activated Bill Cartwright off the injured list; placed Stacey King on the injured list.
Feb. 1, 1994	Activated Scott Williams off the injured list; placed Dave Johnson on the injured list.
Feb. 16, 1994	Activated Stacey King off the injured list; placed Toni Kukoc on the injured list.
Feb. 23, 1994	Traded Stacey King to Minnesota for Luc Longley and possible future considerations.
Feb. 25, 1994	Activated Toni Kukoc off the injured list; placed Bill Cartwright on the injured list.
Mar. 1, 1994	Waived Dave Johnson.
Mar. 8, 1994	Placed John Paxson on the injured list; signed Jo Jo English to a 10-day contract.
Mar. 15, 1994	Placed Will Perdue on the injured list; activated Bill Cartwright.
Mar. 18, 1994	Signed Jo Jo English to a second 10-day contract.
Mar. 28, 1994	Signed Jo Jo English for the remainder of the season.
Apr. 8, 1994	Placed Bill Cartwright on the injured list; activated John Paxson.
Apr. 9, 1994	Placed Jo Jo English on the injured list; activated Will Perdue.
Apr. 22, 1994	Placed Corie Blount on the injured list; activated Bill Cartwright.
May 31, 1994	Bulls announced the team will not pick up the option year of the contract of Assistant Coach Johnny Bach.
June 28, 1994	Hired Jimmy Rodgers as Assistant Coach.
Aug. 22, 1994	John Paxson retired.
Sept. 19, 1994	Signed Ron Harper.
Sept. 21, 1994	Signed Larry Krystkowiak.
Sept. 22, 1994	Re-signed Bill Wennington.
Sept. 28, 1994	Re-signed Steve Kerr.
Sept. 29, 1994	Signed Greg Foster and Jud Buechler.
Oct. 12, 1994	Signed Dickey Simpkins; waived Walter Palmer.
Oct. 14, 1994	Waived Joe Courtney and Mark Davis.
Oct. 18, 1994	Waived Evric Gray.
Oct. 31, 1994	Waived Kenny Harris.
Nov. 3, 1994	Waived Kevin Franklin; placed Jud Buechler, Kevin Rankin and Bill Wennington on the injured list.
Nov. 14, 1994	Waived Kevin Rankin.
Nov. 16, 1994	Activated Jud Buechler and Bill Wennington off the injured list; placed Larry Krystkowiak and Luc Longley on the injured list.
Nov. 18, 1994	Waived Jo Jo English; signed Pete Myers.
Dec. 2, 1994	Activated Larry Krystkowiak; placed Corie Blount on the injured list.
Dec. 12, 1994	Waived Greg Foster.
Dec. 13, 1994	Activated Corie Blount.

ALL-TIME TRANSACTIONS / 1995-1997

1995	
Jan. 4, 1995	Activated Luc Longley; placed Larry Krystkowiak on the injured list.
Mar. 18, 1995	Michael Jordan returned; placed Dickey Simpkins on the injured list.
Mar. 21, 1995	Activated Larry Krystkowiak; placed Jud Buechler on the injured list.
Apr. 1, 1995	Activated Dickey Simpkins; placed Larry Krystkowiak on the injured list.
Apr. 17, 1995	Activated Jud Buechler; placed Corie Blount on the injured list.
July 1, 1995	Lost B.J. Armstrong to the Expansion Draft (Toronto).
Aug. 29, 1995	Hired John Paxson as an Assistant Coach.
Oct. 2, 1995	Acquired Dennis Rodman in a trade from San Antonio for Will Perdue.
Oct. 5, 1995	Signed Randy Brown and Jack Haley.
Oct. 26, 1995	Signed James Edwards; waived John Shasky.
Oct. 31, 1995	Waived Kenny Harris and Ronnie McMahan.
Nov. 2, 1995	Placed James Edwards and Jack Haley on the injured list.
Nov. 14, 1995	Placed Dennis Rodman on the injured list.
Dec. 6, 1995	Activated Dennis Rodman; placed Jason Caffey on the injured list.
Dec. 18, 1995	Activated Jason Caffey; placed James Edwards on the injured list.
1996	
Feb. 1, 1996	Activated James Edwards; placed Luc Longley on the injured list.
Feb. 20, 1996	Activated Luc Longley; placed James Edwards on the injured list.
Mar. 4, 1996	Placed Bill Wennington on the injured list; signed John Salley to a 10-day contract.
Mar. 10, 1996	Activated James Edwards; placed Dickey Simpkins on the injured list.
Mar. 14, 1996	Signed John Salley to a second 10-day contract.
Mar. 16, 1996	Activated Bill Wennington; placed Jason Caffey on the injured list.
Mar. 19, 1996	Activated Dickey Simpkins; placed James Edwards on the injured list.
Mar. 23, 1996	Signed John Salley for the remainder of the season.
Mar. 28, 1996	Activated Jason Caffey; placed Luc Longley on the injured list.
Apr. 5, 1996	Activated James Edwards; placed John Salley on the injured list.
Apr. 14, 1996 Apr. 10, 1000	Activated Luc Longley, placed Jason Caffey on the injured list. Activated John Salley, placed Bill Wennington on the injured list.
Apr. 18, 1996 Apr. 19, 1996	Activated Jack Haley, placed bill wennington on the injured list. Activated Jack Haley, placed Ron Harper on the injured list.
July 12, 1996	Renounced the rights to Travis Knight.
July 23, 1996	Promoted Jim Stack to Assistant Vice President of Basketball Operations.
July 24, 1996	Signed Michael Jordan to a one-year contract.
Aug. 5, 1996	Re-signed Dennis Rodman.
Sept. 3, 1996	Hired Frank Hamblen and Bill Cartwright as assistant coaches.
Oct. 23, 1996	Signed Thomas Hamilton.
Oct. 24, 1996	Waived Corey Beck and Fred Herzog.
Oct. 29, 1996	Waived Eric Gingold, Shawn Harlan and Matt Steigenga.
Oct. 31, 1996	Placed Jason Caffey and Thomas Hamilton on the injured list.
Nov. 11, 1996	Placed Dickey Simpkins on the injured list; activated Jason Caffey.
Nov. 22, 1996	Placed Robert Parish on the injured list; activated Dickey Simpkins.
Dec. 4, 1996	Placed Luc Longley on the injured list; activated Robert Parish.
Dec. 18, 1996	Waived Thomas Hamilton.
1997	
Jan. 14, 1997	Placed Ron Harper on the injured list; activated Luc Longley.
Jan. 23, 1997	Placed Dennis Rodman on suspended list; activated Ron Harper.
Feb. 11, 1997	Placed Randy Brown on the injured list; activated Dennis Rodman.
Feb. 24, 1997	Placed Bill Wennington on the injured list; activated Randy Brown.
Mar. 3, 1997	Placed Toni Kukoc on the injured list.
Mar. 4, 1997 Mar. 27, 1007	Activated Bill Wennington.
Mar. 27, 1997 Apr. 2, 1007	Placed Dennis Rodman on the injured list; activated Toni Kukoc. Stand Brigg Williams: placed Bill Magnington on the injured list.
Apr. 2, 1997 Apr. 12, 1007	Signed Brian Williams; placed Bill Wennington on the injured list.
Apr. 12, 1997	Signed Matt Steigenga; placed Toni Kukoc on the injured list. Re-signed Head Coach Phil Jackson.
July 23, 1997 Aug. 27, 1997	Re-signed Michael Jordan.
Sept. 3, 1997	Re-signed Michael Jordan. Signed Joe Kleine.
Sept. 8, 1997	Re-signed Bill Wennington.
Sept. 22, 1997	Acquired Scott Burrell in a trade from Golden State for Dickey Simpkins.
Oct. 1, 1997	Signed Dante Calabria, Boris Gorenc, Rusty LaRue, Kornel David and Eric Gingold to one-year contracts.

ALL-TIME TRANSACTIONS / 1997-1999

1997 (CONT.)
Oct. 2, 1997	Signed Keith Booth.
Oct. 23, 1997	Re-signed Dennis Rodman.
Oct. 28, 1997	Waived Eric Gingold, Kornel David and Dante Calabria.
Oct. 30, 1997	Waived Boris Gorenc and Rusty LaRue.
Nov. 8, 1997	Placed Bill Wennington on the injured list; activated Keith Booth.
Nov. 14, 1997	Placed Steve Kerr on the injured list.
Nov. 15, 1997	Signed Rusty LaRue.
Nov. 21, 1997	Placed Keith Booth on the injured list; activated Bill Wennington.
Dec. 9, 1997	Placed Rusty LaRue on the injured list; activated Steve Kerr.
1998	
Jan. 10, 1998	Placed Bill Wennington on the injured list; activated Scottie Pippen.
Jan. 16, 1998	Placed Steve Kerr on the injured list; activated Rusty LaRue.
Jan. 23, 1998	Placed Joe Kleine on the injured list; activated Bill Wennington.
Jan. 31, 1998	Placed Rusty LaRue on the injured list; activated Joe Kleine.
Feb. 19, 1998	Traded Jason Caffey to Golden State for David Vaughn and 1998 and 2000 second round picks.
Mar. 2, 1998	Signed Dickey Simpkins; waived David Vaughn.
Mar. 7, 1998	Placed Randy Brown on the injured list; activated Steve Kerr.
Mar. 17, 1998	Placed Luc Longley on the injured list; activated Randy Brown.
Mar. 28, 1998	Placed Joe Kleine on the injured list; activated Luc Longley.
Apr. 4, 1998	Placed Toni Kukoc on the injured list; activated Keith Booth. Placed List landay on the injured list activated lan Vision.
Apr. 9, 1998	Placed Luc Longley on the injured list; activated Joe Kleine.
Apr. 15, 1998	Placed Keith Booth on the injured list; activated Toni Kukoc.
July 23, 1998	Hired Tim Floyd as Director of Basketball Operations. Hired Gar Forman as Scout.
Aug. 1, 1998 Aug. 6, 1998	Hired Fred Tedeschi as Head Athletic Trainer.
Aug. 0, 1330 Aug. 20, 1998	Re-signed Assistant Coach Frank Hamblen.
Aug. 26, 1998	Hired Jim Wooldrige as Assistant Coach.
Aug. 20, 1998 Aug. 27, 1998	Re-signed Assistant Coach Bill Cartwright.
1999	
Jan. 13, 1999	Michael Jordan retired.
Jan. 15, 1999	Named Tim Floyd Head Coach.
Jan. 21, 1999	Renounced the rights to Jud Buechler, James Edwards, Michael Jordan, Joe Kleine, Dennis Rodman and John Salley, traded Steve Kerr to San Antonio for Chuck Person and a future first round draft pick; signed Corey Benjamin, Kornel David, Charles Jones, Rusty LaRue, Dickey Simpkins, Curtis Staples, Matt Steigenga, Bill Wennington and Robert Werdann.
Jan. 22, 1999	Traded Scottie Pippen to the Houston Rockets for Roy Rogers and a second round draft pick; traded a future second round draft pick to the Milwaukee Bucks for Andrew Lang, signed Cory Carr.
Jan. 23, 1999	Traded Luc Longley to Phoenix for Mark Bryant, Martin Muursepp, Bubba Wells and a future first round draft pick.
Jan. 25, 1999 Jan. 25, 1999	Renounced the rights to Scott Burrell and signed Brent Barry.
Jan. 27, 1999	Signed Priest Lauderdale; waived Curtis Staples, Martin Muursepp and Bubba Wells.
Jan. 30, 1999	Signed Mario Bennett.
Feb. 1, 1999	Waived Roy Rogers and Robert Werdann.
Feb. 3, 1999	Waived Priest Lauderdale and Matt Steigenga.
Feb. 4, 1999	Signed Jeff Sanders; placed Charles Jones and Jeff Sanders on the injured list.
Feb. 16, 1999	Waived Mario Bennett; activated Charles Jones.
Feb. 19. 1999	Placed Corey Benjamin and Bill Wennington on the injured list.
Feb. 27, 1999	Placed Keith Booth and Cory Carr on the injured list; activated Corey Benjamin and Bill Wennington.
Mar. 9, 1999	Placed Charles Jones and Rusty LaRue on the injured list: activated Keith Booth and Cory Carr.
Mar. 18, 1999	Placed Corey Benjamin and Andrew Lang on the injured list; activated Charles Jones and Rusty LaRue.
Mar. 25, 1999	Placed Ron Harper on the injured list; activated Corey Benjamin.
Apr. 9, 1999	Placed Brent Barry on the injured list; activated Ron Harper.
Apr. 23, 1999	Placed Charles Jones on the injured list; activated Brent Barry.
May 3, 1999	Placed Randy Brown on the injured list; activated Charles Jones.
Jul. 9, 1999	Frank Hamblen resigned as Assistant Coach.
Jul. 15, 1999	Signed first-round draft pick Ron Artest.
Jul. 16, 1999	Tex Winter resigned as Assistant Coach.
Jul. 26, 1999	Signed No. 1 draft pick Elron Brand.
Aug. 8, 1999	Waived Charles Jones.
Aug 10 1000	Hirad Dill Darry on Aggintant Cooch

Aug. 10, 1999

Aug. 12, 1999

Hired Bill Berry as Assistant Coach.

Traded Brent Barry to Seattle for Hersey Hawkins and James Cotton.

ALL-TIME TRANSACTIONS / 1999-2000

1999 (CONT.)	
Aug. 24, 1999	Signed second-round draft pick Michael Ruffin.
Aug. 25, 1999	Signed free agents Will Perdue, Cory Carr and Brett Robisch; signed second-round draft pick Lari Ketner.
Aug. 27, 1999	Hired Phil Johnson as Assistant Coach.
Aug. 30, 1999	Signed free agent B.J. Armstrong.
Sept. 14, 1999	Signed free agent Fred Hoiberg.
Sept. 16, 1999	Re-signed Dickey Simpkins.
Sept. 22, 1999	Waived Keith Booth.
Sept. 27, 1999	Hired Don Haskins as Consultant.
Sept. 29, 1999	Traded a 2000 second round draft pick to Dallas for Chris Anstey.
Oct. 4, 1999	Signed Maceo Baston and Doug Swenson.
Oct. 19, 1999	Waived James Cotton.
Oct. 20, 1999	Waived Maceo Baston and Brett Robisch.
Oct. 27, 1999	Waived Cory Carr.
Oct. 28, 1999	Signed Dedric Willoughby, waived Doug Swenson.
Nov. 1, 1999	Waived Rusty LaRue; placed B.J. Armstrong (left knee arthroscopic surgery), Corey Benjamin (right ankle sprain) and Lari Ketner (left wrist sprain) on the injured list.
Nov. 17, 1999	Activated Corey Benjamin and Lari Ketner; placed Fred Hoiberg (right quad tendon strain) and Dickey Simpkins (left Achilles tendonitis) on the injured list.
Nov. 27, 1999	Activated Dickey Simpkins; placed Lari Ketner (left knee patella tendonitis) on the injured list.
Dec. 8, 1999	Activated B.J. Armstrong; placed Toni Kukoc (back spasms) on the injured list.
Dec. 15, 1999	Activated Fred Hoiberg and placed Hersey Hawkins (left medial gastroc tear) on the injured list.
Dec. 17, 1999	Activated Lari Ketner and placed Randy Brown (left knee tendonitis) on the injured list.
Dec. 20, 1999 Dec. 29, 1999	Signed Rusry LaRue and waived Lari Ketner. Signed Khalid Reeves and waived Rusry LaRue.
2000	
Jan. 3, 2000	Activated Randy Brown and waived Kornel David: placed Fred Hoiberg (right quad tendon strain) on the injured list.
Jan. 4, 2000	Hired Pete Myers as Scout; waived Khalid Reeves and Dedric Willoughby.
Jan. 7, 2000	Signed Math Maloney.
Jan. 10, 2000	Signed Chris Carr and Dedric Willoughby to 10-day contracts; placed B.J. Armstrong (left knee loose body) on the injured list.
Jan. 20, 2000	Signed Chris Carr to a second 10-day contract.
Jan. 21, 2000	Activated Hersey Hawkins.
Jan. 30, 2000	Signed Chris Carr for the remainder of the season.
Feb. 16, 2000	Traded Toni Kukoc to the Philadelphia 76ers as part of a three-way trade with the Golden State Warriors, received John Starks and the Washington Wizards' conditional No. 1 draft pick from Golden State and Bruce Bowen from the 76ers; placed Corey Benjamin (left ankle sprain) on the injured list.
Feb. 18, 2000	Waived Bruce Bowen.
Feb. 24, 2000	Activated Fred Hoiberg.
Mar. 5, 2000	Activated Corey Benjamin and placed Ron Artest (right ankle sprain) on the injured list.
Mar. 15, 2000	Activated Ron Artest and placed Michael Ruffin (right shoulder tendonitis) on the injured list.
Mar. 21, 2000	Waived John Starks.
Mar. 29, 2000	Activated Michael Ruffin and placed B.J. Armstrong (left knee tendonitis) on the injured list.
Apr. 8, 2000	Activated B.J. Armstrong and placed Randy Brown (lower back spasms) on the injured list.
Apr. 18, 2000	Activated Randy Brown and placed Ron Artest (sprained right ankle) on the injured list.
June 20, 2000	Waived Will Perdue.
Jul. 5, 2000	Hired B.J. Armstrong as Special Assistant to VP/Basketball Operations.
Aug. 2, 2000	Signed Ron Mercer.
Aug. 16, 2000	Signed Dragan Tarlac.
Sept. 7, 2000	Signed Brad Miller to an offer sheet; renounced the rights to Dickey Simpkins.
Sept. 19, 2000	Waived Hersey Hawkins.
Sept. 20, 2000	Renounced the rights to Chris Anstey, B.J. Armstrong and Matt Maloney.
Sept. 25, 2000	Signed Jamal Crawford.
Sept. 26, 2000	Signed Marcus Fizer.
Sept. 28, 2000	Acquired Bryce Drew from Houston for future considerations.
Oct. 2, 2000	Signed draft picks Khalid El-Amin and A.J. Guyton. Signed Toby Bailey, Lorenzo Coleman, Steve Goodrich, and Johnny Taylor.
Oct. 14, 2000	Waived Lorenzo Coleman.
Oct. 19, 2000	Signed draft pick Jake Voskuhl.
Oct. 20, 2000	Waived Johnny Taylor.
Oct. 24, 2000	Waived Toby Bailey.
Oct. 26, 2000	Signed draft pick Dalibor Bagaric.

ALL-TIME TRANSACTIONS / 2000-2002

Oct. 30, 2000) Waived Steve Goodrich; placed Corey Benjamin (right shoulder tendonitis), Dalibor Bagaric (right knee contusion) and Jake Voskul
Jul. 00, 2000	(left foot tendonitis) on the injured list.
Nov. 11, 2000	Placed Bryce Drew (left hamstring strain) and Brad Miller (right hand fracture) on the injured list; activated Corey Benjamin and Jake Voskuhl.
Nov. 21, 2000	Placed Jake Voskuhl (right hip flexor strain) on the injured list; activated Dalibor Bagaric.
Dec. 1, 2000	Placed A.J. Guyton (sprained right knee) on the injured list; activated Jake Voskuhl.
Dec. 15, 2000	Placed Jake Voskuhl (left foot tendonitis) on the injured list; activated Bryce Drew.
Dec. 19, 2000	Placed Dalibor Bagaric (right knee tendonitis) on the injured list; activated Brad Miller
2001	
Feb. 18, 2001	Placed Michael Ruffin (broken right hand) on the injured list; activated Dalibor Bagaric.
Feb. 28, 2001	Placed Khalid El-Amin (left knee tendonitis) on the injured list; activated A.J. Guyton.
Mar. 2, 2001	Placed Dragan Tarlac (left ankle tendonitis) on the injured list; activated Michael Ruffin.
Mar. 16, 2001	Placed Michael Ruffin (broken left hand) on the injured list; activated Dragan Tarlac.
Mar. 20, 2001	Waived Khalid El-Amin.
Mar. 27, 2001	Signed Steve Goodrich; placed Bryce Drew (torn right plantar fascia) on the injured list.
Mar. 29, 2001	Placed Dragan Tarlac (right ankle sprain) on the injured list.
Apr. 13, 2001	Placed Jamal Crawford (hyperextended left knee) on the injured list; activated Dragan Tarlac.
June 14, 2001	Acquired Charlotte's 2001 second-round draft pick (45th overall) in exchange for the draft rights to Roberto Duenas.
June 27, 2001	Traded Elton Brand to the L.A. Clippers for Brian Skinner and the draft rights to Tyson Chandler.
luly 13, 2001	Acquired Charles Oakley and the Raptors' 2002 second-round draft pick from Toronto in exchange for Brian Skinner.
luly 18, 2001	Signed Eddie Robinson to an offer sheet. Renounced the rights to Corey Benjamin, Steve Goodrich and Dragan Tarlac.
July 20, 2001	Acquired Greg Anthony from Portland in exchange for the Raptors' 2002 second-round draft choice. Renounced the rights to Bryce Drew.
Sept. 24, 2001	Signed free agent Kevin Ollie.
Sept. 26, 2001	Signed second-round pick Trenton Hassell.
Oct. 1, 2001	Re-signed Fred Hoiberg. Signed first-round picks Eddy Curry and Tyson Chandler. Traded Sean Lampley to Miami for a future second-round draft pick.
Oct. 12, 2001	Picked up the option on Ron Artest's contract for the 2002-03 season.
Oct. 25, 2001	Waived Michael Ruffin.
Oct. 29, 2001	Traded Jake Voskuhl to Phoenix for Phoenix's second-round draft pick in 2003 and Soumaila Samake. Waived Soumaila Samake.
Oct. 31, 2001	Placed Ron Artest (broken right ring finger), Jamal Crawford (torn ACL, left knee) and Eddie Robinson (non-acute fracture, left big toe) on the injured list.
Nov. 10, 2001	Activated Eddie Robinson and placed A.J. Guyton (left ankle tendonitis) on the injured list.
Nov. 21, 2001	Activated A.J. Guyton and placed Eddie Robinson (left big toe sesamoiditis) on the injured list.
Dec. 20, 2001	Activated Ron Artest and placed A.J. Guyton (left hamstring strain) on the injured list.
Dec. 24, 2001	Head Coach Tim Floyd resigned. Bill Berry named Interim Head Coach.
Dec. 28, 2001	Named Bill Cartwright Head Coach and Pete Myers Assistant Coach.
2002	
Jan. 3, 2002	Activated A.J. Guyton and placed Dalibor Bagaric (low back pain) on the injured list.
Jan. 15, 2002	Activated Eddie Robinson and placed A.J. Guyton (left elbow bursitis) on the injured list.
Jan. 26, 2002	Activated Dalibor Bagaric and A.J. Guyton from the injured list and placed Greg Anthony (partial tear, right Achilles) and Ron Mercer (sprained MCL, right knee) on the injured list.
Feb. 19, 2002	Acquired Jalen Rose, Travis Best, Norm Richardson and a conditional second-round draft pick from Indiana for Ron Artest, Ron Mercer, Brad Miller and Kevin Ollie.
eb. 20, 2002	Activated Greg Anthony and placed Norm Richardson (left ankle sprain) on the injured list.
Mar. 1, 2002	Waived Greg Anthony.
Mar. 3, 2002	Activated Jamal Crawford.
Mar. 11, 2002	Bulls and Head Coach Bill Cartwright agreed to exercise the three-year option on Cartwright's contract.
Apr. 3, 2002	Activated Norm Richardson and placed A.J. Guyton (left shoulder bruise) on the injured list.
Apr. 13, 2002	Activated A.J. Guyton and placed Charles Oakley (left shoulder tendonitis) on the injured list.
luly 8, 2002	Named Bob Thornton Assistant Coach.
luly 10, 2002	Signed draft pick Jay Williams.
luly 30, 2002	Signed free agent Corie Blount.
Aug. 13, 2002	Signed draft pick Roger Mason, Jr.
Aug. 16, 2002	Signed free agent Donyell Marshall.
Sept. 5, 2002	Named Mike Wilhelm Assistant Coach/Advance Scout.
Sept. 18, 2002	Signed free agents Rick Brunson and Doug Overton.
Sept. 30, 2002	Signed draft pick Lonny Baxter and free agent David Graves.
Oct. 21, 2002	Waived David Graves and Doug Overton.
	and the state of t
001. 21, 2002 Oct. 25, 2002 Oct. 25, 2002	Acquired Erick Barkley and cash from the San Antonio Spurs in exchange for future considerations. Waived Erick Barkley.

ALL-TIME TRANSACTIONS / 2002-2004

Oct. 28, 2002	Placed Dalibor Bagaric (lower leg tenosynovitis), Rick Brunson (right knee tendonitis) and Roger Mason, Jr.
	(right shoulder surgery) on the injured list.
Nov. 8, 2002	Activated Dalibor Bagaric and placed Corie Blount (left knee tendonitis) on the injured list.
Nov. 19, 2002	Activated Corie Blount and placed Dalibor Bagaric (left knee tendonitis) on the injured list.
Dec. 16, 2002 Dec. 28, 2002	Activated Dalibor Bagaric and placed Corie Blount (left hip contusion) on the injured list. Activated Corie Blount and placed Dalibor Bagaric (left knee tendonitis) on the injured list.
DEG. 28, 2002	ACIIVAIEU GONE BIOUNI AND PIAGEU DANDON BAYANG (IEN KNEE TENDONNIS) ON THE INJUIEU IIST.
2003	
Jan. 20, 2003	Activated Rick Brunson and placed Jay Williams (left ankle sprain) on the injured list.
Jan. 31, 2003	Activated Jay Williams and placed Lonny Baxter (left knee tendonitis) on the injured list.
Feb. 1, 2003	Activated Dalibor Bagaric and placed Marcus Fizer (right knee sprain) on the injured list.
Feb. 12, 2003	Activated Lonny Baxter and placed Dalibor Bagaric (right knee tendonitis) on the injured list.
Feb. 21, 2003	Activated Roger Mason, Jr. and placed Rick Brunson (right knee tendonitis) on the injured list.
Mar. 6, 2003	Activated Dalibor Bagaric and placed Eddie Robinson (right hamstring pull) on the injured list.
Mar. 18, 2003	Activated Rick Brunson and placed Fred Hoiberg (right Achilles tendonitis) on the injured list.
Mar. 22, 2003	Activated Eddie Robinson and placed Dalibor Bagaric (left ankle sprain) on the injured list.
Apr. 7, 2003	Bulls announced the resignation of Executive Vice President - Basketball Operations Jerry Krause.
Apr. 11, 2003 Apr. 13, 2003	Activated Dalibor Bagaric and placed Tyson Chandler (Esophagitis) on the injured list. Activated Fred Hoiberg and placed Donyell Marshall (right shoulder strain) on the injured list.
Apr. 14, 2003 Apr. 14, 2003	Activated theu house g and placed buryen watshalt (fight shoulder shall) out the injured list. Bulls announced the hiring of John Paxson, Executive Vice President - Basketball Operations.
June 26, 2003	Conveyed to Toronto the draft rights to forward Matt Bonner (45th selection) in exchange for a future second-round pick.
July 15, 2003	Named Johnny Bach Assistant Coach: signed draft pick Kirk Hinrich.
July 16, 2003	Named Ron Adams Assistant Coach.
July 20, 2003	Signed free agent Scottie Pippen.
July 31, 2003	Re-signed free agent Corie Blount.
Aug. 20, 2003	Signed free agent Kendall Gill .
Sept. 4, 2003	Issued contract buyout of Dalibor Bagaric.
Oct. 20, 2003	Waived Josh Davis.
Oct. 23, 2003	Waived Trenton Hassell.
Oct. 27, 2003	Placed Kirk Hinrich (viral illness), Linton Johnson III (right ankle sprain) and Jay Williams (injuries to pelvis and left knee) on the injured list.
Nov.7,2003	Placed Marcus Fizer (inflamed right knee) and Roger Mason, Jr. (left groin strain) on the injured list and activated Kirk Hinrich and Linton Johnson III.
Nov. 18, 2003	Placed Linton Johnson III (right ankle sprain) on the injured list and activated Marcus Fizer.
Nov. 24, 2003	Relieved Bill Cartwright of his head coaching duties.
Nov. 28, 2003	Named Scott Skiles the 15th Head Coach in franchise history.
Dec. 1, 2003	Traded Lonny Baxter, Donyell Marshall and Jalen Rose to the Toronto Raptors in exchange for Antonio Davis, Chris Jefferies and Jerome Williams; placed Tyson Chandler (low back pain) on the injured list and activated Linton Johnson III.
Dec. 16, 2003	Acquired Rick Brunson from the Toronto Raptors in exchange for Roger Mason, Jr.
Dec. 16, 2003	Placed Scottie Pippen (left knee arthroscopy) on the injured list.
2004	
Jan. 6, 2004	Waived guard Linton Johnson III.
Jan. 7, 2004	Signed free agent Ronald Dupree to a 10-day contract.
Jan. 13, 2004	Activated Scottie Pippen and placed Chris Jefferies (left ankle sprain) on the injured list.
Jan. 17, 2004	Signed Ronald Dupree to a second 10-day contract.
Jan. 25, 2004	Placed Kendall Gill (right Achilles strain) on the injured list and activated Chris Jefferies.
Jan. 27, 2004	Signed Ronald Dupree to a contract for the remainder of the season.
Jan. 31, 2004	Activated Tyson Chandler and placed Chris Jefferies (right ankle sprain) on the injured list.
Feb. 12, 2004	Placed Scottie Pippen (sore left knee) on the injured list and activated forward Chris Jeffries.
Feb. 17, 2004	Waived guard Jay Williams.
Feb. 26, 2004	Activated Kendall Gill and placed Chris Jeffries (low back pain) on the injured list. Placed Corie Blount on the injured list and signed Linton Johnson III to a 10-day contract.
Feb. 28, 2004 Mar. 2, 2004	Praceu cone Brount on the injured list and signed Littlett Johnson III to a to-day contract. Waived Corie Blount.
Mar. 4, 2004 Mar. 4, 2004	warved cone cloud Signed free agent Paul Shirley to a 10-day contract and placed Marcus Fizer (left ankle sprain) on the injured list.
Mar. 9, 2004 Mar. 9, 2004	Signed Linton Johnson III to a second 10-day contract.
Mar. 15, 2004 Mar. 15, 2004	Waived Rick Brunson, signed Paul Shirley to his second 10-day contract and signed free agent Jannero Pargo to a 10-day contract.
Mar. 19, 2004	Signed Linton Johnson III to a contract for the remainder of the season.
Mar. 25, 2004	Signed Paul Shirley and Jannero Pargo for the remainder of the season; activated Marcus Fizer and placed Paul Shirley (bruised kidney) on the injured list.
Apr. 7, 2004	Activated Chris Jefferies and placed Kendall Gill (migraine headaches) on the injured list.
May 3, 2004	Bulls named Jay Hillock Director of Pro Personnel.

ALL-TIME TRANSACTIONS / 2004-2006

2004 (CONT.)
June 24, 2004	Acquired the rights to Luol Deng, the No. 7 pick in the 2004 Draft, from Phoenix in exchange for a Bulls future conditional first round pick, the rights to the No. 31 pick in the second round of the 2004 Draft (Jackson Vroman), and an undisclosed amount of cash.
July 27, 2004	Signed draft pick Ben Gordon; signed draft pick Luol Deng.
Aug. 5, 2004	Re-signed Jamal Crawford and traded him and Jerome Williams to New York for Dikembe Mutombo, Othella Harrington, Frank Williams and Cezary Trybankski.
Aug. 11, 2004	Signed free agent Andrés Nocioni.
Aug. 20, 2004	Waived Paul Shirley.
Sept. 8, 2004	Traded Dikembe Mutombo to the Houston Rockets for Eric Piatkowski, Adrian Griffin and Mike Wilks.
Sept. 30, 2004	Signed undrafted free agent Jared Reiner.
Oct. 4, 2004	Waived Chris Jefferies; signed draft pick Chris Duhon.
Oct. 5, 2004	Signed free agent Gary Trent; Scottie Pippen retired.

uct. 4, 2004 Waived Critis Jerierles; signed drait plick Critis dunon
Oct. 5, 2004 Signed free agent Gary Trent; Scottie Pippen retired.
Oct. 20, 2004 Waived Mike Wilks.
Waived Gary Trent and Cezary Trybanksi.

Nov. 1, 2004 Waived Eddie Robinson; placed Jannero Pargo (left knee tendonitis), Tommy Smith (left ankle sprain) and Frank Williams (left hamstring

strain) on the injured list

Nov. 19, 2004 Placed Jared Reiner (left calf strain) on the injured list and activated Jannero Pargo.

Placed Jannero Pargo (left hamstring strain) on the injured list and activated Frank Williams

2005

Jan. 5, 2005	Waived Tommy Smith.
Jan. 14, 2005	Placed Frank Williams (left hamstring strain) on the injured list and activated Jannero Pargo.
Feb. 5, 2005	Placed Antonio Davis (mid-back strain) on the injured list and activated Jared Reiner.
Feb. 16, 2005	Placed Jared Reiner (left quadriceps strain) on the injured list and activated Antonio Davis.
Mar. 4, 2005	Placed Luol Deng (right ankle sprain) on the injured list and activated Frank Williams.
Mar. 16, 2005	Placed Frank Williams (left groin strain) on the injured list and activated Jared Reiner.
Mar. 21, 2005	Placed Jared Reiner (left hip flexor strain) on the injured list and activated Luol Deng.
Apr. 5, 2005	Placed Luol Deng (right wrist ligament tear) on the injured list and activated Jared Reiner.
Apr. 18, 2005	Signed free agent Lawrence Funderburke and placed Eddy Curry (irregular heartbeat) on the injured list.
Apr. 20, 2005	Placed Tyson Chandler (sprained left ankle) on the injured list and activated Frank Williams.
June 16, 2005	Bulls agree to contract extension with Head Coach Scott Skiles.
Aug. 9, 2005	Bulls sign undrafted free agent Eddie Basden.
Aug. 15, 2005	Matched contract offer from Toronto (Aug. 9) for restricted free agent Chris Duhon.
Aug. 24, 2005	Re-signed restricted free agent Othella Harrington.
Sept. 2, 2005	Signed free agent Malik Allen.
Sept. 21, 2005	Re-signed restricted free agent Tyson Chandler.
Sept. 23, 2005	Signed free agent Darius Songaila.
Oct. 3, 2005	Re-signed free agent Jannero Pargo.
Oct. 4, 2005	Conveyed to the New York Knicks the contract of Antonio Davis and the signed-and-traded contract of Eddy Curry. In exchange, New York
	conveyed to Chicago the contracts of Tim Thomas and Michael Sweetney, the signed-and-traded contract of Jermaine Jackson, New
0 . 40 0005	York's conditional 2006 first-round pick and New York's regular second-round draft choice in 2007 and 2009.
Oct. 18, 2005	Waived Jermaine Jackson.
Oct. 24, 2005	Exercised the fourth-year option on Kirk Hinrich.
Oct. 27, 2005	Waived Randy Holcomb.

2006

Nov. 2, 2005

Jan. 5, 2006	Signed Randy Holcomb to a 10-day contract.
Jan. 17, 2006	Signed Stephen Graham to a 10-day contract.
Jan. 20, 2006	Assigned Eddie Basden to the D-League's Tulsa 6Gers.
Jan. 27, 2006	Signed James Thomas to a 10-day contract.
Feb. 6, 2006	Signed James Thomas to a second 10-day contract.
Mar. 1, 2006	Waived Tim Thomas.
Mar. 5, 2006	Signed Luke Schenscher to a 10-day contract.
Mar. 15, 2006	Signed Luke Schenscher to a second 10-day contract.
Mar. 22, 2006	Signed Randy Livingston to a 10-day contract.
Mar. 25, 2006	Signed Luke Schenscher for remainder of the season.
Apr. 1, 2006	Signed Randy Livingston to second 10-day contract.
Apr. 11, 2006	Signed Randy Livingston for remainder of the season.
June 28, 2006	Acquired the draft rights to No. 4 pick Tyrus Thomas and Viktor Khryapa from Portland in exchange for the draft rights to No. 2 pick
	LaMarcus Aldridge (Texas) and a future second-round pick.
June 28, 2006	Acquired the draft rights to No. 13 pick Thabo Sefolosha (Switzerland) from Philadelphia for the draft rights to No. 16 pick
	Rodney Carney (Memphis), New York's 2007 second-round pick and cash.

Waived Kasib Powell.

ALL-TIME TRANSACTIONS / 2006-2008

2006 (CONT	;)
July 5, 2006	Named Jim Paxson Consultant.
July 7, 2006	Waived Othella Harrington.
July 13, 2006	Signed free agent Ben Wallace.
July 14, 2006	Acquired P.J. Brown and J.R. Smith from New Orleans/Oklahoma City in exchange for Tyson Chandler.
July 20, 2006	Traded J.R. Smith to Denver in exchange for Howard Eisley and two future second-round draft picks.
July 21, 2006	Requested waivers on Howard Eisley.
July 31, 2006	Signed free agent Adrian Griffin.
Aug. 1, 2006	Signed draft picks Thabo Sefolosha and Tyrus Thomas.
Aug. 18, 2006	Acquired Martynas Andriuskevicius from Cleveland in exchange for Eddie Basden.
Aug. 23, 2006	Named Michael Irr Assistant Strength Coach, Casey Owens Video Coordinator and Adam Tatalovich as Assistant Video Coordinator.
Oct. 6, 2006	Waived Eric Chenowith.
Oct. 10, 2006	Waived Scott Merritt.
Oct. 12, 2006	Waived Jeff Varem.
Oct. 24, 2006	Picked up fourth-year option on Luol Deng, Ben Gordon and Viktor Khryapa.
Oct. 30, 2006	Waived Luke Schenscher.
Oct. 31, 2006	Signed Kirk Hinrich to a multi-year contract extension.
Dec. 11, 2006	Assigned Martynas Andriuskevicius to the D-League's Dakota Wizards.
2007	
luly 18, 2007	Re-signed free agent Andrés Nocioni.
July 18, 2007	Signed free agent Joe Smith.
July 27, 2007	Signed draft picks Joakim Noah and Aaron Gray.
Aug. 2, 2007	Signed draft pick JamesOn Curry.
Sept. 6, 2007	Matt Lloyd promoted to Director of College Scouting.
Oct. 2, 2007	Signed free agents Andre Barrett, Joseph Blair, Justin Cage, Thomas Gardner and Jared Homan.
Oct. 8, 2007	Waived Justin Cage.
Oct. 10, 2007	Waived Joseph Blair.
Oct. 19, 2007	Exercised third-year options on Thabo Sefolosha and Tyrus Thomas.
Oct. 22, 2007	Waived Andre Barrett and Jared Homan.
Nov. 15, 2007	Assigned JamesOn Curry to the Iowa Energy of the D-League.
Dec. 7, 2007	Waived Thomas Gardner and picked up Demetris Nichols on waivers.
Dec. 17, 2007	Recalled JamesOn Curry from the D-League.
Dec. 18, 2007	Assigned Demetris Nichols to the D-League.
Dec. 24, 2007	Relieved Scott Skiles of head coaching duties.
Dec. 27, 2007	Named Jim Boylan Interim Head Coach.
Jan. 7, 2008	Recalled Demetris Nichols from the D-League; assigned JamesOn Curry to the lowa Energy of the D-League.
2008	
Jan. 24, 2008	Recalled Jameson Curry from the D-League.
lan. 29, 2008	Named Michael Brown Assistant Coach.
eb. 6, 2008	Waived Viktor Khryapa.
Feb. 21, 2008	Acquired Drew Gooden, Larry Hughes, Shannon Brown and Cedric Simmons from Cleveland in exchange for Ben Wallace, Joe Smith and Chicago's 2009 regular second round draft pick; also traded Adrian Griffin to Seattle.
eb. 29, 2008	Assigned Demetris Nichols to the Iowa Energy of the D-League.
Mar. 15, 2008	Recalled Demetris Nichols from the D-League and assigned Shannon Brown and Cedric Simmons to the lowa Energy.
Apr. 1, 2008	Recalled Shannon Brown and Cedric Simmons from the Iowa Energy of the D-League.
June 11, 2008	Named Vinny Del Negro Head Coach.
June 26, 2008	Acquired Omer Asik from Portland in exchange for Denver's 2009 regular second-round pick, New York's 2009 regular second-round pick, and Chicago's 2010 regular second-round pick.
July 2, 2008	Signed draft pick Derrick Rose.
luly 3, 2008	Named Del Harris, Bernie Bickerstaff and Bob Ociepka assistant coaches.
luly 24, 2008	Re-signed free agent Demetris Nichols.
luly 31, 2008	Re-signed free agent Luol Deng. Waived JamesOn Curry.
Sept. 30, 2008	Signed free agents Elton Brown, Roger Powell, Michael Ruffin and Darius Washington.
Oct. 1, 2008	Re-signed Ben Gordon.
Oct. 20, 2008	Waived Elton Brown and Darius Washington.
Oct. 23, 2008	Waived Roger Powell and Michael Ruffin.
Oct. 24, 2008	Exercised fourth-year options on Thabo Sefolosha and Tyrus Thomas, and third-year option on Joakim Noah.
Oct. 27, 2008	Re-signed Michael Ruffin.
Nov. 13, 2008	Signed Lindsey Hunter.
N= 17 0000	

Nov. 17, 2008

Waived Demetris Nichols.

ALL-TIME TRANSACTIONS / 2009-2011

2009	
Feb. 18, 2009	Acquired Brad Miller and John Salmons from Sacramento in exchange for Andrés Nocioni, Drew Gooden, Cedric Simmons and Michael Ruffin.
Feb. 19, 2009	Received Tim Thomas, Jerome James and Anthony Roberson from the New York Knicks for Larry Hughes. Traded Thabo Sefolosha to Oklahoma City in exchange for a 2009 first-round draft pick.
Mar. 10, 2009	Signed Linton Johnson III to a 10-day contract.
Mar. 20, 2009	Re-signed Linton Johnson III to a second 10-day contract.
Apr. 7, 2009	Signed Linton Johnson III for the remainder of the season.
Apr. 9, 2009	Signed DeMarcus Nelson for the remainder of the season.
May 21, 2009	Gar Forman named General Manager.
July 1, 2009	Randy Brown named Director of Player Development.
July 9, 2009	Signed draft picks James Johnson and Taj Gibson.
July 13, 2009	Signed Jannero Pargo.
July 14, 2009	Reached settlement, and subsequently waived Tim Thomas.
July 15, 2009	Re-signed Lindsey Hunter.
July 20, 2009	Waived Anthony Roberson.
July 30, 2009	Waived Linton Johnson III and DeMarcus Nelson
Sept. 22, 2009	Re-signed Aaron Gray
Sept. 26, 2009 Oct. 1, 2009	Signed Derrick Byars, Steven Hill, Chris Richard and Curtis Stinson. Waived Steven Hill.
Oct. 2, 2009	Waived Curlis Stinson.
Oct. 22, 2009	Waived Chris Richard.
Oct. 26, 2009	Exercised third-year option on Derrick Rose and fourth-year option on Joakim Noah.
Oct. 28, 2009	Waived Derrick Byars.
2010	
Jan. 25, 2010	Traded Aaron Gray to New Orleans for Devin Brown.
Feb. 5, 2010	Signed Chris Richard to a 10-day contract.
Feb. 15, 2020	Re-signed Chris Richard to a second 10-day contract.
Feb. 18, 2010	Traded John Salmons and Bulls' second round picks in 2011 and 2012 to Milwaukee for Hakim Warrick and Joe Alexander.
	Traded Tyrus Thomas to Charlotte for Ronald "Flip" Murray, Acie Law and a future first round draft pick.
Mor 9 9010	Released Chris Richard.
Mar. 3, 2010 Mar. 5, 2010	Waived Lindsey Hunter. Signed Chris Richard. Named Lindsey Hunter Player Development Assistant.
Apr. 9, 2010	Waived Jerome James. Signed Rob Kurz for the remainder of the season.
May 4, 2010	Relieved Vinny Del Negro of his head coaching duties.
June 23, 2010	Named Tom Thihodeau Head Coach.
June 30, 2010	Waived Rob Kurz and Chris Richard.
July 8, 2010	Traded Kirk Hinrich, the draft rights to No. 17 pick Kevin Seraphin and cash considerations to Washington, in exchange for the draft
	rights to Vladimir Veremeenko (Belarus). Signed Carlos Boozer.
July 9, 2010	Signed and traded the contract of Hakim Warrick to Phoenix in exchange for Phoenix's regular 2011 second-round draft choice.
July 13, 2010	Signed Kyle Korver. Signed Omer Asik.
July 15, 2010	Named Scottie Pippen Team Ambassador.
July 19, 2010	Signed Ronnie Brewer.
July 22, 2010	Acquired C.J. Watson from the Golden State Warriors for a future second-round draft pick.
July 26, 2010	Signed Kurt Thomas.
Aug. 11, 2010	Signed Keith Bogans.
Sept. 9, 2010	Named Ron Adams, Andy Greer, Rick Brunson and Adrian Griffin as Assistant Coaches. Named Michael Reinsdorf President and Chief Operating Officer.
Sept. 13, 2010	Named Ed Pinckney Assistant Coach.
Oct. 4, 2010	Signed Joakim Noah to a multi-year contract extension.
Oct. 6, 2010	Waived Chris Richard.
Oct. 21, 2010	Waived John Lucas III, Roger Powell and Kyle Weaver.
Oct. 25, 2010	Exercised third-year options on Taj Gibson and James Johnson, and the fourth-year option on Derrick Rose.
Nov. 26, 2010	Signed John Lucas III.
2011	
Jan. 4, 2011	Waived John Lucas III.
Jan. 27, 2011	Assigned James Johnson to the D-League.
Feb. 14, 2011	Recalled James Johnson from the D-League.
Feb. 22, 2011	Assigned the contract of forward James Johnson to the Toronto Raptors in exchange for Miami's 2011 regular first-round draft
March 3, 2011	choice held by Toronto.
ıvıdı GH 3, ZUH	Signed Rasual Butler.

ALL-TIME TRANSACTIONS / 2011-2014

2011 (CONT.)	
March 20, 2011	Signed John Lucas III and Jannero Pargo.
June 24, 2011	Acquired the draft rights to No. 23 pick Nikola Mirotic (Montenegro) from Minnesota in exchange for the draft rights to the No. 26 pick Norris Cole and the No. 43 pick Malcolm Lee, as well as cash considerations.
June 29, 2011	Exercised the fourth-year option on Taj Gibson.
Dec. 9, 2011	Signed draft pick Jimmy Butler.
Dec. 12, 2011	Re-signed Brian Scalabrine.
Dec. 14, 2011	Signed Richard Hamilton.
Dec. 16, 2011	Waived Keith Bogans and Jannero Pargo.
Dec. 21, 2011	Signed Derrick Rose to a multi-year contract extension.
2012	
Jan. 11, 2012	Signed Mike James.
Jan. 28, 2012	Waived Mike James.
Feb. 14, 2012	Signed Mike James.
March 14, 2012	Signed Mike James.
April 5, 2012	Signed Mike James.
July 16, 2012	Traded Kyle Korver to Atlanta in exchange for a trade exception and cash considerations.
July 19, 2012	Signed Vladimir Radmanovic.
July 23, 2012	Signed Kirk Hinrich.
July 24, 2012	Signed Marco Belinelli.
July 27, 2012	Signed Nazr Mohammed.
July 31, 2012	Signed Nate Robinson.
Aug. 8, 2012	Signed draft pick Marquis Teague.
Oct. 1, 2012	Signed Head Coach Tom Thibodeau to a contract extension.
Oct. 1, 2012	Signed Ryan Allen, Vance Cooksey, Andre Emmett, Kyrylo Fesenko and Marko Jaric.
Oct. 4, 2012	Waived Vance Cooksey.
Oct. 15, 2012	Waived Andre Emmett.
Oct. 18, 2012	Waived Kyrylo Fesenko.
Oct. 24, 2012	Waived Ryan Allen and Marko Jaric.
Oct. 30, 2012	Exercised the third-year option on Jimmy Butler.
Oct. 31, 2012	Signed Taj Gibson to a multi-year extension.
2013	
Jan. 6, 2013	Signed free agent Daequan Cook.
March 2, 2013	Signed free agent Lou Amundson to a 10-day contract.
March 19, 2013	Signed free agent Malcolm Thomas to a 10-day contract.
March 29, 2013	Signed Malcolm Thomas to a second 10-day contract.
April 8, 2013	Signed Malcolm Thomas for the remainder of the season.
July 10, 2013	Signed Mike Dunleavy.
July 10, 2013	Signed draft picks Tony Snell and Erik Murphy.
July 10, 2013	Waived Richard Hamilton.
July 11, 2013	Re-signed Nazr Mohammed.
July 23, 2013	Waived Malcolm Thomas.
Sept. 27, 2013	Signed free agents Patrick Christopher, Mike James, Dahntay Jones, Kalin Lucas, Dexter Pittman, and D.J. White.
Oct. 2, 2013	Waived Kalin Lucas and Patrick Christopher.
Oct. 8, 2013	Waived Dahntay Jones.
Oct. 26, 2013	Waived D.J. White and Dexter Pittman.
Oct. 30, 2013	Exercised the fourth-year option on Jimmy Butler and the third-year option on Marquis Teague.
Dec. 13, 2013	Signed free agent D.J. Augustin.
Dec. 16, 2013	Waived guard Mike James.
Dec. 26, 2013	Assigned guard Marquis Teague to the Iowa Energy of the NBA Development League.
2014	noognoo gaara marqara raagaa ta'ina ta'aa chargi ar ma nan ba'ralapinani caagaa.
2014 Jan. 7, 2014	Traded Luol Deng to the Cleveland Cavaliers in exchange for multiple draft picks and Andrew Bynum.
Jan. 7, 2014	Waived Andrew Bynum.
Jan. 10, 2014	Signed Cartier Martin to a 10-day contract.
Jan. 15, 2014	Recalled guard Marquis Teague from the lowa Energy of the NBA Development League.
Jan. 20, 2014	Signed Cartier Martin to a second 10-day contract.
Jan. 21, 2014	Traded Marquis Teague to the Brooklyn Nets in exchange for Tornike Shengelia.
Jan. 22, 2014	Signed Mike James to a 10-day contract.
	Other and James's Marrian day to a 10 days annotated
Feb. 18, 2014	Signed Jarvis Varnado to a 10-day contract.

ALL-TIME TRANSACTIONS / 2014-2016

2014 (CONT.)	
March 2, 2014	Signed Jimmer Fredette.
April 3, 2014	Waived Erik Murphy.
April 7, 2014	Signed Ronnie Brewer.
April 10, 2014	Signed Mike James and Lou Amundson.
April 14, 2014	Waived Tornike Shengelia.
April 14, 2014	Signed Greg Smith.
June 26, 2014	Acquired the draft rights to the No. 11 pick, Doug McDermott, and forward Anthony Randolph from the Denver Nuggets in exchange for the draft rights to the No. 16 pick, Jusuf Nurkic, and the No. 19 selection, Gary Harris.
July 14, 2014	Traded forward Greg Smith to the Dallas Mavericks for the rights to Tadija Dragicevic.
July 14, 2014	Traded forward Anthony Randolph, cash considerations and two future second-round picks to the Orlando Magic for the rights to Milovan Rakovic.
July 15, 2014	Waived Lou Amundson, Ronnie Brewer and Mike James.
July 15, 2014	Amnestied Carlos Boozer.
July 18, 2014	Signed Pau Gasol.
July 18, 2014	Signed Nikola Mirotić.
July 21, 2014	Re-signed Kirk Hinrich.
July 21, 2014	Signed Cameron Bairstow.
July 22, 2014	Signed Doug McDermott.
July 22, 2014	Signed Aaron Brooks.
Sept. 18, 2014	Signed E'Twaun Moore.
Sept. 22, 2014	Re-signed Nazr Mohammed.
Sept. 26, 2014	Signed Kim English, Ben Hansbrough and Solomon Jones.
Oct. 18, 2014	Waived Solomon Jones, Ben Hansbrough and Kim English.
Oct. 27, 2014	Exercised the third-year option for Tony Snell.
2015	
May 28, 2015	Relieved Tom Thibodeau of his head coaching duties.
June 2, 2015	Named Fred Hoiberg Head Coach.
June 17, 2015	Named Jim Boylen Associate Head Coach.
June 25, 2015	Named Pete Myers Assistant Coach.
June 29, 2015	Kirk Hinrich exercised his player option for the 2015-16 season.
July 7, 2015	Named Randy Brown and Charlie Henry Assistant Coaches.
July 7, 2015	Signed Bobby Portis.
July 9, 2015	Signed Jimmy Butler to a multi-year contract extension.
July 12, 2015	Signed Cristiano Félicio.
July 14, 2015	Re-signed Mike Dunleavy.
July 14, 2015	Re-signed Aaron Brooks.
Sept. 28, 2015	Signed Jake Anderson, Jordan Crawford and Marcus Simmons.
Oct. 1, 2015	Signed Stefhon Hannah.
Oct. 13, 2015	Waived Jake Anderson and Stefhon Hannah.
Oct. 22, 2015	Waived Jordan Crawford and Marcus Simmons.
Oct. 30, 2015	Exercised the fourth-year option for Tony Snell and the third-year option for Doug McDermott.
Nov. 22, 2015	Assigned Cameron Bairstow to the Austin Spurs of the D-League.
Dec. 7, 2015	Recalled Cameron Bairstow from the Austin Spurs of the D-League.
Dec. 31, 2015	Assigned Cristiano Felicio to the Canton Charge of the D-League.
2016	
Jan. 13, 2016	Recalled Cristiano Félicio from the Canton Charge of the NBA G League.
Jan. 15, 2016	Assigned Cristiano Felicio to the Canton Charge of the NBA G League.
Jan. 16, 2016	Recalled Cristiano Félicio from the Canton Charge of the NBA G League.
Feb. 1, 2016	Assigned Mike Dunleavy to the Santa Cruz Warriors of the NBA G League.
Feb. 3, 2016	Recalled Mike Dunleavy from the Santa Cruz Warriors of the NBA G League.
Feb. 18, 2016	Acquired Justin Holiday from the Atlanta Hawks and a 2018 second-round pick from the Utah Jazz and sent Kirk Hinrich to Atlanta.
April 16, 2016	Horace Grant named Special Advisor to President and Chief Operating Officer Michael Reinsdorf.
June 17, 2016	Acquired Spencer Dinwiddie from the Detroit Pistons in exchange for Cameron Bairstow.
June 22, 2016	Acquired Robin Lopez, Jose Calderon and Jerian Grant from the New York Knicks in exchange for Derrick Rose, Justin Holiday and Chicago's second-round selection in the 2017 NBA Draft.
July 7, 2016	Signed Rajon Rondo.
July 7, 2016	Traded Jose Calderon along with Denver's 2018 second round pick and Chicago's own 2019 second round pick to the LA. Lakers for the draft rights to Ater Majok. Waived Spencer Dinwiddie.
July 7, 2016	Traded Mike Dunleavy and the draft rights to Vladimir Veremeenko (Washington's 48th-overall selection in 2006) to the Cleveland Cavaliers for draft rights to Albert Miralles (Toronto's 39th-overall selection in 2004).

ALL-TIME TRANSACTIONS / 2016-2017

20	10	10	•	w	- ۱
ZU	10	lL	Ul	M	ı.,

ZUIU (GUNI.,	/
July 15, 2016	Signed Paul Zipser.
July 15, 2016	Signed Dwyane Wade.
July 16, 2016	Signed Denzel Valentine.
July 20, 2016	Signed Isaiah Canaan.
July 28, 2016	Signed Spencer Dinwiddie.
Sept. 26, 2016	Signed D'Vauntes Smith-Rivera, Thomas Walkup, Vince Hunter and J.J. Avila as free agents.
Oct. 4, 2016	Waived Vince Hunter.
Oct. 17, 2016	Traded Tony Snell to Milwaukee in exchange for Michael Carter-Williams.
Oct. 21, 2016	Waived J.J. Avila, Spencer Dinwiddie, D'Vauntes Smith-Rivera and Thomas Walkup.
Oct. 27, 2016	Signed R.J. Hunter.
Oct. 28, 2016	Exercised fourth-year option on Doug McDermott, and third-year options on Jerian Grant and Bobby Portis.
Nov. 8, 2016	Assigned R.J. Hunter to the Windy City Bulls of the NBA G League.
Nov. 14, 2016	Recalled R.J. Hunter from the Windy City Bulls of the NBA G League.
Nov. 26, 2016	Assigned Cristiano Felício to the Windy City Bulls of the NBA G League.
	Assigned Jerian Grant to the Windy City Bulls of the NBA G League.
	Assigned R.J. Hunter to the Windy City Bulls of the NBA G League.
Nov. 27, 2016	Recalled Cristiano Felício from the Windy City Bulls of the NBA G League.
	Recalled Jerian Grant from the Windy City Bulls of the NBA G League.
	Recalled R.J. Hunter from the Windy City Bulls of the NBA G League.
Dec. 5, 2016	Assigned Doug McDermott to the Windy City Bulls of the NBA G League.
Dec. 7, 2016	Assigned R.J. Hunter to the Windy City Bulls of the NBA G League.
	Assigned Paul Zipser to the Windy City Bulls of the NBA G League.
Dec. 7, 2016	Recalled R.J. Hunter from the Windy City Bulls of the NBA G League.
	Recalled Doug McDermott from the Windy City Bulls of the NBA G League.
	Recalled Paul Zipser from the Windy City Bulls of the NBA G League.
Dec. 9, 2016	Assigned Jerian Grant to the Windy City Bulls of the NBA G League.
	Assigned R.J. Hunter to the Windy City Bulls of the NBA G League.
	Assigned Paul Zipser to the Windy City Bulls of the NBA G League.
Dec. 10, 2016	Recalled Jerian Grant from the Windy City Bulls of the NBA G League.
	Recalled Paul Zipser from the Windy City Bulls of the NBA G League.
Dec. 11, 2016	Recalled R.J. Hunter from the Windy City Bulls of the NBA G League.
Dec. 17, 2016	Assigned Paul Zipser to the Windy City Bulls of the NBA G League.
Dec. 19, 2016	Recalled Paul Zipser from the Windy City Bulls of the NBA G League.
Dec. 29, 2016	Waived R.J. Hunter.
2017	
Jan. 6, 2017	Assigned Paul Zipser to the Windy City Bulls of the NBA G League.
Jan. 8, 2017	Recalled Paul Zipser from the Windy City Bulls of the NBA G League.
Jan. 28, 2017	Assigned Denzel Valentine to the Windy City Bulls of the NBA G League.
Jan. 29, 2017	Recalled Denzel Valentine from the Windy City Bulls of the NBA G League.
Jan. 30, 2017	Assigned Denzel Valentine to the Windy City Bulls of the NBA G League.
Feb. 4, 2017	Recalled Denzel Valentine from the Windy City Bulls of the NBA G League.
Feb. 23, 2017	Traded Taj Gibson, Doug McDermott and a 2018 second-round pick to Oklahoma City for Cameron Payne, Anthony Morrow and Joffrey Lauvergne.
March 20, 2017	Assigned Cameron Payne to the Windy City Bulls of the NBA G League.
March 22, 2017	Recalled Cameron Payne from the Windy City Bulls of the NBA G League.
March 23, 2017	Assigned Cameron Payne to the Windy City Bulls of the NBA G League.
March 24, 2017	Recalled Cameron Payne from the Windy City Bulls of the NBA G League.
March 28, 2017	Assigned Cameron Payne to the Windy City Bulls of the NBA G League.
March 29, 2017	Recalled Cameron Payne from the Windy City Bulls of the NBA G League.
June 22, 2017	Traded Jimmy Butler and the No. 16 pick in the 2017 NBA Draft (Justin Patton) to the Minnesota Timberwolves in exchange for Kris Dunn, Zach LaVine and the No. 7 pick in the 2017 NBA Draft (Lauri Markkanen).
July 5, 2017	Signed Lauri Markkanen.
July 6, 2017	Re-signed Cristiano Felício.
July 10, 2017	Signed Justin Holiday.
July 14, 2017	Signed Antonio Blakeney to a two-way contract.
	Claimed David Nucha off waivers from the LA Lakers

Acquired Quincy Pondexter, a 2018 second-round pick and cash considerations from the New Orleans Pelicans in exchange for the

Claimed David Nwaba off waivers from the L.A. Lakers.

Signed Ryan Arcidiacono to a two-way contract.

draft rights to Ater Majok and cash considerations. Named Doug Collins Senior Advisor to Basketball Operations.

Aug. 1, 2017

Sept. 1, 2017

Sept. 19, 2017

ALL-TIME TRANSACTIONS / 2017-2018

2017 (CONT	
Sept. 25, 2017	Signed Jarrell Eddie and Jaylen Johnson.
	Re-signed Nikola Mirotić.
	Waived Dwyane Wade.
Sept. 28, 2017	Signed Bronson Koenig.
Oct. 13, 2017	Waived Jaylen Johnson and Bronson Koenig.
Oct. 16, 2017	Waived Jarrell Eddie and Diamond Stone.
	Claimed Kay Felder off waivers.
Nov. 30, 2017	Assigned Zach LaVine and Nikola Mirotić to the Windy City Bulls of the NBA G League.
Dec. 1, 2017	Assigned Kay Felder to the Windy City Bulls of the NBA G League.
	Recalled Zach LaVine and Nikola Mirotić from the Windy City Bulls of the NBA G League.
	Recalled Kay Felder from the Windy City Bulls of the NBA G League.
Dec. 5, 2017	Assigned Kay Felder to the Windy City Bulls of the NBA G League.
Dec. 9, 2017	Assigned Zach LaVine to the Windy City Bulls of the NBA G League.
	Recalled Zach LaVine from the Windy City Bulls of the NBA G League.
	Recalled Kay Felder from the Windy City Bulls of the NBA G League.
Dec. 16, 2017	Assigned Kay Felder to the Windy City Bulls of the NBA G League.
	Assigned Cristiano Felício to the Windy City Bulls of the NBA G League.
Dec. 17, 2017	Recalled Kay Felder from the Windy City Bulls of the NBA G League.
	Recalled Cristiano Felicio from the Windy City Bulls of the NBA G League.
Dec. 19, 2017	Waived Kay Felder.
Dec. 28, 2017	Assigned Cristiano Felício to the Windy City Bulls of the NBA G League.
Dec. 29, 2017	Recalled Cristiano Felicio from the Windy City Bulls of the NBA G League.
Dec. 31, 2017	Assigned Zach LaVine to the Windy City Bulls of the NBA G League.
	Recalled Zach LaVine from the Windy City Bulls of the NBA G League.
2018	
Jan. 1, 2018	Assigned Zach LaVine to the Windy City Bulls of the NBA G League.
	Recalled Zach LaVine from the Windy City Bulls of the NBA G League.
Jan. 2, 2018	Assigned Zach LaVine to the Windy City Bulls of the NBA G League.
	Assigned Cristiano Felício to the Windy City Bulls of the NBA G League.
	Recalled Zach LaVine from the Windy City Bulls of the NBA G League.
	Recalled Cristiano Felício from the Windy City Bulls of the NBA G League.
Jan. 3, 2018	Assigned Zach LaVine to the Windy City Bulls of the NBA G League.
	Assigned Cristiano Felício to the Windy City Bulls of the NBA G League.
	Recalled Zach LaVine from the Windy City Bulls of the NBA G League.
	Recalled Cristiano Felício from the Windy City Bulls of the NBA G League.
Jan. 5, 2018	Assigned Cristiano Felicio to the Windy City Bulls of the NBA G League.
Jan. 7, 2018	Recalled Cristiano Felicio from the Windy City Bulls of the NBA G League.
Jan. 19, 2018	Assigned Cristiano Felício to the Windy City Bulls of the NBA G League.
	Assigned Paul Zipser to the Windy City Bulls of the NBA G League.
Jan. 21, 2018	Recalled Cristiano Felício from the Windy City Bulls of the NBA G League.
	Recalled Paul Zipser from the Windy City Bulls of the NBA G League.
Feb. 1, 2018	Traded Nikola Mirotić and a 2018 second-round pick to the New Orleans Pelicans in exchange for Omer Asik, Jameer Nelson,
	Tony Allen and a protrected 2018 first-round pick.
	Waived Quincy Pondexter.
Feb. 5, 2018	Assigned Cameron Payne to the Windy City Bulls of the NBA G League.

Feb. 6, 2018

Feb. 7, 2018

Feb. 8, 2018

Feb. 9, 2018

Waived Willie Reed.

Waived Tony Allen.

Assigned Lauri Markkanen to the Windy City Bulls of the NBA G League. Assigned Kris Dunn to the Windy City Bulls of the NBA G League. Recalled Lauri Markkanen from the Windy City Bulls of the NBA G League. Recalled Kris Dunn from the Windy City Bulls of the NBA G League.

Assigned Cristiano Felício to the Windy City Bulls of the NBA G League.

Recalled Cristiano Felício from the Windy City Bulls of the NBA G League.

Traded Jameer Nelson to the Detroit Pistons for Willie Reed and the right to swap picks in the 2022 NBA Draft.

Acquired Noah Vonleh and cash considerations from the Portland Trail Blazers for the draft rights to Milovan Rakovic.

ALL-TIME TRANSACTIONS / 2018-2019

2018 (CONT., Feb. 12, 2018	Assigned Kris Dunn to the Windy City Bulls of the NBA G League.
	Assigned Cristiano Felício to the Windy City Bulls of the NBA G League.
	Assigned Noah Vonleh to the Windy City Bulls of the NBA G League.
	Recalled Kris Dunn from the Windy City Bulls of the NBA G League.
	Recalled Cristiano Felicio from the Windy City Bulls of the NBA G League.
	Recalled Noah Vonleh from the Windy City Bulls of the NBA G League.
Feb. 13, 2018	Assigned Cristiano Felício to the Windy City Bulls of the NBA G League.
	Recalled Cameron Payne from the Windy City Bulls of the NBA G League.
	Recalled Cristiano Felício from the Windy City Bulls of the NBA G League.
March 1, 2018	Signed Jarell Eddie to a 10-day contract.
March 2, 2018	Assigned Jarell Eddie to the Windy City Bulls of the NBA G League.
March 4, 2018 March 24, 2018	Recalled Jarell Eddie from the Windy City Bulls of the NBA G League. Signed Jaylen Johnson.
March 25, 2018	Signeu Jaylen Johnson.
Wd1611 25, 2010	Signed C.J. Fair.
March 26, 2018	Waived C.J. Fair.
Waldi 20, 2010	Signed Sean Kilpatrick.
July 3, 2018	Signed Wendell Carter Jr.
0, 2010	Signed Chandler Hutchison.
July 7, 2018	Traded Jerian Grant to the Orlando Magic as part of a three-team deal that also included the Bulls acquiring guard
	Julyan Stone from the Charlotte Hornets.
July 8, 2018	Exercised right of first refusal and matched the offer sheet extended to guard Zach LaVine by the Sacramento Kings.
July 12, 2018	Waived Sean Kilpatrick.
July 14, 2018	Signed free agent Jabari Parker.
	Waived Paul Zipser.
July 10, 9010	Waived Julyan Stone.
July 19, 2018 July 23, 2018	Signed Antonio Blakeney. Claimed Antonius Cleveland off waivers.
July 25, 2016 July 25, 2018	Signed Rawle Alkins to a Two-Way contract.
July 31, 2018	Re-signed Ryan Arcidiacono.
Aug. 14, 2018	Signed Derrick Walton Jr.
Sept. 17, 2018	Signed Kaiser Gates.
0001111112010	Signed JaKarr Sampson.
Oct. 13, 2018	Waived Antonius Cleveland.
	Waived Kaiser Gates.
	Waived JaKarr Sampson.
	Waived Derrick Walton Jr.
Oct. 15, 2018	Claimed Tyler Ulis and converted contract to Two-Way.
Oct. 20, 2018	Signed Shaquille Harrison.
Oct. 21, 2018	Waived Omer Asik.
Oct. 30, 2018	Exercised third-year option on Lauri Markkanen, and fourth-year option on Kris Dunn and Denzel Valentine.
Dec. 3, 2018	Relieved Fred Hoiberg of his head coaching duties.
Dec. 3, 2018	Named Jim Boylen Head Coach.
Dec. 4, 2019	Assigned Kris Dunn to the Windy City Bulls. Assigned Bobby Portis to the Windy City Bulls.
Dec. 5 ,2019	Assigned boodly Points to the Windy City Bulls. Recalled Kris Dunn from the Windy City Bulls.
DEG. 0 ,2010	Recalled Robby Portis from the Windy City Bulls.
Dec. 10. 2018	Assigned Antonio Blakenev to the Windy City Bulls.
DG0. 10, E010	Recalled Antonio Blakeney from the Windy City Bulls.
Dec. 26, 2018	Signed Brandon Sampson to a Two-Way.
500, 20, 20,0	Waived Tyler Ulis.
2019	,
Jan. 3, 2019	Traded Justin Holiday to the Memphis Grizzlies for MarShon Brooks, Wayne Selden Jr., a 2019 second-round pick and a 2020
-,	second-round pick.
	Waived Cameron Payne.
Jan. 7, 2019	Traded a 2020 second-round pick to the Houston Rockets for Michael Carter-Williams and cash considerations.
	Waived MarShon Brooks.
	Waived Michael Carter-Williams.
Jan. 22, 2019	Traded Tadija Dragicevic to the Houston Rockets for Carmelo Anthony and cash considerations.
Feb. 1, 2019	Traded a 2020 second-round pick to the Oklahoma City Thunder for Timothe Luwawu-Cabarrot and cash considerations. Waived Carmelo Anthony.
	waven campin without

ALL-TIME TRANSACTIONS / 2019

2019 (CONT.)

2019 (CUN1.)	
Feb. 5, 2019	Assigned Antonio Blakeney to the Windy City Bulls
Feb. 6, 2019	Traded Jabari Parker, Bobby Portis and a 2023 second-round pick to the Washington Wizards for Otto Porter Jr.
	Recalled Antonio Blakeney from the Windy City Bulls.
Feb. 9, 2019	Assigned Antonio Blakeney to the Windy City Bulls.
Feb. 10, 2019	Recalled Antonio Blakeney from the Windy City Bulls.
March 29, 2019	Signed Walt Lemon Jr.
March 31, 2019	Signed JaKarr Sampson to a 10-day contract.
May 3, 2019	Signed Head Coach Jim Boylen to a contract extension.
July 1, 2019	Signed Coby White.
July 2, 2019	Signed Adam Mokoka to a Two-Way.
July 3, 2019	Named Chris Fleming Assistant Coach.
3417 O, 2010	Named Roy Rogers Assistant Coach.
July 6, 2019	Signed Thaddeus Young.
July 7, 2019	Tomas Satoransky was traded by the Washington Wizards to the Chicago Bulls for a 2020 second-round draft pick and a 2022
341,7,2010	second-round draft pick. The 2020 second-round pick is Chicago's or Memphis' pick, whichever is more favorable. The 2022
	second-round pick is right to swap the Lakers' pick for either Chicago's or Detroit's, whichever is more favorable.
July 8, 2019	Signed Daniel Gafford.
July 11, 2019	Re-signed Ryan Arcidiacono.
July 18, 2019	Signed Luke Kornet
341) 10, E010	Signed Shaquille Harrison
Sept. 9, 2019	Waived Antonio Blakeney
Sept. 13, 2019	Signed Justin Simon
Sept. 24, 2019	Signed Perrion Callandret
Sept. 27, 2019	Signed Milton Doyle
Oct. 4, 2019	Signed Simisola Shittu
Oct. 17, 2019	Waived Perrion Callandret.
Oct. 18, 2019	Waived Luol Deng.
Oct. 19, 2019	Waived Milton Dovle.
	Waived Simisola Shittu.
	Waived Justin Simon.
Oct. 22, 2019	Signed Max Strus to a Two-Way.
Oct. 28, 2019	Assigned Chandler Hutchison to the Windy City Bulls.
Oct. 30, 2019	Recalled Chandler Hutchison from the Windy City Bulls.
Nov. 2, 2019	Assigned Daniel Gafford to the Windy City Bulls.
Nov. 2, 2019	Recalled Daniel Gafford from the Windy City Bulls.
Nov. 7, 2019	Assigned Daniel Gafford to the Windy City Bulls.
	Assigned Denzel Valentine the Windy City Bulls.
Nov. 9, 2019	Recalled Daniel Gafford from the Windy City Bulls.
	Recalled Denzel Valentine from the Windy City Bulls.
Nov. 15, 2019	Assigned Daniel Gafford to the Windy City Bulls.
Nov. 18, 2019	Recalled Daniel Gafford from the Windy City Bulls.
Dec. 13, 2019	Assigned Cristiano Felício to the Windy City Bulls.
	Assigned Chandler Hutchison to the Windy City Bulls.
	Recalled Cristiano Felicio from the Windy City Bulls.
	Recalled Chandler Hutchison from the Windy City Bulls.
Dec. 17, 2019	Assigned Cristiano Felicio to the Windy City Bulls.
Dec. 22, 2019	Recalled Cristiano Felício from the Windy City Bulls.
Dec. 31, 2019	Assigned Chandler Hutchison to the Windy City Bulls.

2020

Jan. 1, 2020	Recalled Chandler Hutchison from the Windy City Bulls.
Jan. 3, 2020	Assigned Cristiano Felício to the Windy City Bulls.
	Assigned Chandler Hutchison to the Windy City Bulls.
Jan. 4, 2020	Recalled Cristiano Felicio from the Windy City Bulls.
	Recalled Chandler Hutchison from the Windy City Bulls.
Feb. 26, 2020	Assigned Wendell Carter Jr. to the Windy City Bulls.
	Assigned Daniel Gafford to the Windy City Bulls.
	Assigned Denzel Valentine to the Windy City Bulls.
	Recalled Wendell Carter Jr. from the Windy City Bulls.
	Recalled Daniel Gafford from the Windy City Bulls.
	Recalled Denzel Valentine from the Windy City Bulls.
March 2, 2020	Assigned Lauri Markkanen to the Windy City Bulls.
	Recalled Lauri Markkanen from the Windy City Bulls.
April 13, 2020	John Paxson transitioned to the role of Senior Advisor of Basketball Operations.
	Relieved GM Gar Forman of his duties.
	Named Arturas Karnisovas Executive VP – Basketball Operations.
May 1, 2020	Named Marc Eversley General Manager.
Aug. 14, 2020	Jim Boylen was relieved of his duties as Head Coach.
Sept. 15, 2020	Coby White was named to the NBA All-Rookie Second Team.
Sept. 22, 2020	Named Billy Donovan Head Coach.
Nov. 14, 2020	Named Maurice Cheeks, Josh Longstaff, John Bryant, Damian Cotter and Billy Schmidt assistant coaches.
Nov. 21, 2020	Denzel Valentine signed his qualifying offer.
	Signed Patrick Williams.
	Signed Devon Dotson Jr. to a Two-Way.
Nov. 22, 2020	Signed Adam Mokoka to a Two-Way.
Nov. 27, 2020	Signed Garrett Temple.
	Signed Noah Vonleh.
	Signed Zach Norvell Jr.
Dec. 14, 2020	Waived Noah Vonleh.
Dec.18, 2020	Waived Zach Norvell Jr.
	Waived Simisola Shittu.
	Waived Zach Norvell Jr.

ALL-TIME TRANSACTIONS / 2021

2021	
Jan. 27, 2021	Assigned Devon Dotson to the Canton Charge to participate in the G League Bubble.
March 1, 2021	Recalled Devon Dotson from the Canton Charge.
March 25, 2021	Traded Otto Porter Jr., Wendell Carter Jr. and two first-round picks with certain lottery provision protections (the first conveyed in the
	2021 Draft) to Orlando for Nikola Vucevic and Al-Farouq Aminu.
	Acquired Troy Brown Jr. from Washington, as well as Daniel Theis and Javonte Green from Boston, and sent Chandler Hutchison and
	Daniel Gafford to Washington and Luke Kornet to Boston; Chicago also received cash considerations from Washington and Boston.
Aug. 8, 2021	Acquired guard Lonzo Ball from the New Orleans Pelicans in a sign-and-trade agreement. Chicago traded Garrett Temple
	(also via sign-and-trade), Tomas Satoransky, a 2024 second-round Draft pick and cash considerations to New Orleans as part of the de
Aug. 10, 2021	Signed free agent Alex Caruso.
Aug. 11, 2021	Acquired DeMar DeRozan from the San Antonio Spurs in a sign-and-trade agreement. Chicago traded Thaddeus Young, Al-Farouq Aminu
	a protected first-round draft pick, and two second-round draft picks to San Antonio as part of the deal.
	Re-signed Javonte Green.
	Signed Tony Bradley.
Aug. 12, 2021	Signed Ayo Dosunmu.
Aug. 13, 2021	Signed Devon Dotson Jr. to a Two-Way.
Aug. 12, 2021	Signed Ayo Dosunmu.
	Signed Marko Simonović.
Aug. 13, 2021	Signed Devon Dotson Jr. to a Two-Way.
Aug. 28, 2021	Acquired Derrick Jones Jr. from the Portland Trail Blazers in a three-team sign-and-trade agreement between Chicago, Portland and
	Cleveland. Chicago signed and traded Lauri Markkanen to Cleveland and received a 2023 second round pick from Cleveland; Cleveland traded Larry Nance Jr. to Portland, and Portland traded Derrick Jones Jr. along with a lottery protected 2022 first round pick to Chicago.
Sept. 4. 2021	Signed Matt Thomas.
Sept. 6, 2021	Signed Alize Johnson.
υ σρι. υ, Ζυ Ζι	Signed Stanley Johnson.
	Signed Ethan Thomoson.
Sept. 7, 2021	Signed Tyler Cook.
Sept. 26. 2021	Signed Daniel Oturu.
Oct. 11, 2021	Waived Daniel Oturu.
001111, 2021	Waived Ethan Thompson.
Oct. 16, 2021	Waived Stanley Johnson.
	Signed Tyler Cook to a Two-Way.
Dec. 9, 2021	Signed Stanley Johnson to a 10-day contract.
Dec. 10, 2021	Signed Alfonzo McKinnie to a 10-day contract.
Dec. 20, 2021	Signed Alfonzo McKinnie to second 10-day contract.
Dec. 22, 2021	Signed Mac McClung to a 10-day contract.
	Signed Ersan Ilyasova to 10-day contract.
Dec. 26, 2021	Waived Alize Johnson.

Signed Alfonzo McKinnie.

Signed Jordan Bell to 10-day contract.

Dec. 30, 2021

ALL-TIME TRANSACTIONS / 2022

2022

Jan. 1, 2022	Signed Mac McClung to second 10-day contract.
Jan. 14, 2022	Signed Malcolm Hill to 10-day contract.
Jan. 17, 2022	Waived Devon Dotson.
Jan. 19, 2022	Waived Malcolm Hill and then signed him to Two-Way contract.
Feb. 19, 2022	Waived Alfonzo McKinnie.
Signed Tristan Tho	ompson.
June 23, 2022	Drafted Dalen Terry with 18th overall pick in 2022 NBA Draft.
July 6, 2022	Signed Andre Drummond.
	Signed Derrick Jones Jr. to multi-year contract.
July 7, 2022	Re-Signed Zach LaVine to multi-year contract.
	Signed Dalen Terry.
	Signed Justin Lewis to a Two-Way contract.
Aug. 2, 2022	Signed Goran Dragić.
Sept. 7, 2022	Signed Malcolm Hill to a Two-Way contract.

				,	-LO	_				F7.	DOT	orr	per	TOT	107	PF	DO.	071	70	ייים	DTO	
EAR 274	GP	MIN	FGM	FGA 170	PCT. .376	3FG	3FGA	PCT.	FTM	FTA	PCT.	OFF.	DEF.	TOT. 69	AST.	PF	DQ.	STL.	TO	BLK	PTS 182	AV
3-74 4-75	55 12	618 340	64 43	170 104	.376 .413	-	-	-	54 28	76 39	.711 .718	16 6	53 20	26	56 35	63 31	0	36 16	-	1	114	3. 9.
'OT	67	958	107	274	.391	-	_	_	<i>82</i>	115	.713	22	73	95	<i>91</i>	94	0	52		2	296	4.
														•••	•	•	•			-		
_					0 - W	_			FTM	FTA	DOT	OFF	nrr	TOT	AOT	nr	nn	OTI	TO	DI I/	DTO	AV
EAR 9-10	GP 8	MIN 29	FGM 1	FGA 6	PCT. .167	3FG 0	3FGA	PCT. .000	FTM 2	FTA 3	PCT. .667	OFF. 2	DEF. 3	TOT. 5	AST. 2	PF 9	DQ. O	STL.	TO 0	BLK 1	PTS 4	A\ 0
0 10	U	LU	'	U	.107	U	'	.000	L	U	.007	L	U	U	L	U	U		U		7	U
					- AR																	
'R 8-19	GP 10	MIN 120	FGM 13	FGA 39	PCT. .333	3FG 3	3FGA 12	PCT. .250	FTM 8	FTA 12	PCT. .667	OFF.	DEF. 15	TOT. 26	AST. 13	PF 7	DQ. O	STL.	TO 8	BLK O	PTS 37	A۱
J 10	10	ILU	10	00	.000	U	IL	.200	U	IL	.007	"	10	LU	10	,	U		U	U	UI	u
			,		- VIL			DOT	FTM	FTA	DOT	OFF	DEF	TOT	AOT	DE	DO.	071	TO	DI I/	DTO	A1
EAR 15-06	GP 54	MIN 701	FGM 121	FGA 247	PCT. .490	3FG	3FGA	PCT. 1,000	FTM 23	FTA 38	PCT. .605	OFF. 44	DEF. 96	TOT. 140	AST. 20	PF 92	DQ. O	STL. 14	TO 34	BLK 16	PTS 266	A\ 4
16-07	60	638	107	258	.415	Ö	i	.000	28	34	.824	42	77	119	16	85	Ö	17	21	16	242	4
OT	114	1339	228	505	.452	1	2	.500	51	72	.708	86	173	259	36	177	0	31	55	32	508	4.
IL-FI	1ROU	O AM	IINU -	6-8.	<i>220</i> ·	- WAI	KE FO	REST	r													
EAR	GP	MIN	FGM	FGA	PCT.	3FG	3FGA	PCT.	FTM	FTA	PCT.	OFF.	DEF.	TOT.	AST.	PF	DQ.	STL.	TO	BLK	PTS	A۱
0-21	6	67	2	10	.200	1	6	.167	4	5	.800	2	17	19	2	7	0	2	3	0	9	1
OT	2	3	0	2	.000	0	0		0	0	-	2	0	2	0	0	0	0	0	0	0	0.
OU I	AMUI	IDSO	N - 6	9, 22	25 - N	EVAD	A-LA	S VE	GAS													
EAR	GP	MIN	FGM	FGA	PCT.	3FG	3FGA	PCT.	FTM	FTA	PCT.	OFF.	DEF.	TOT.	AST.	PF	DQ.	STL.	TO	BLK	PTS	A۱
2-13 3-14	1	2	0	1	.000	0	0		0	0	_	1 0	0	1 0	0	0	0	0	0	0	0	0
OT	2	3	O	2	.000	O	Ö		O	O		2	Ö	2	0	0	O	Ö	0	Ö	0	0
'HRI	C AN	c <i>TFV</i>	- 7-0	249	- AUS	CTRA	114															
EAR	GP	MIN	FGM	FGA	PCT.	3FG	3FGA	PCT.	FTM	FTA	PCT.	OFF.	DEF.	TOT.	AST.	PF	DQ.	STL.	TO	BLK	PTS	A۱
9-00	73	1007	161	364	.442	1	6	.167	116	147	.789	90	190	280	65	189	4	29	80	25	439	6
e DEC	лит	ווחע	/ _ G_	1 100	- PO	DTI A	ND. I	IEVA	n/I./	ле и	ECAS											
EAR	GP	MIN	FGM	FGA	PCT.	3FG	3FGA	PCT.	FTM	FTA	PCT.	OFF.	DEF.	TOT.	AST.	PF	DQ.	STL.	TO	BLK	PTS	A۱
11-02	36	961	113	287	.394	29	90	.322	47	70	.671	16	72	88	203	72	1	49	58	4	302	8
2VAN	I ARC	INIAI	CONO	- 6-3	208	- WI	LAN	NVA														
EAR	GP	MIN	FGM	FGA	PCT.	3FG	3FGA	PCT.	FTM	FTA	PCT.	OFF.	DEF.	TOT.	AST.	PF	DQ.	STL.	TO	BLK	PTS	A۱
7-18	24	304	17	41	.415	9	31	.290	5	6	.833	1	24	25	35	18	0	13	13	0	48	2
B-19	81	1961	187	418	.447	81	217	.373	89	102	.873	27	192	219	269	171	0	65	63	4	544	E
9-20	58	930	90	220	.409	54	138	.391	27	38	.711	20	90	110	96	96	1	27	37	3	261	4
0-21 '0T	44 207	450 3645	49 343	117 796	.419 .431	25 169	67 453	.373 .373	13 134	20 166	.650 .807	5 53	62 368	67 421	56 456	47 332	0 1	9 114	10 123	0 7	136 <i>989</i>	4.
INA A	DN _	G_0	22N -	. CIM	INNA	TI																
<i>ini i</i> Ear	GP	MIN	FGM	FGA	PCT.	3FG	3FGA	PCT.	FTM	FTA	PCT.	OFF.	DEF.	TOT.	AST.	PF	DO.	STL.	TO	BLK	PTS	A۱
7-78	14	116	8	16	.500	-	-	-	2	3	.667	8	24	32	7	18	Ö	0	14	0	18	1
3.J. A	RMS	TRON	IG - 6	-2. 18	85 - IL	DWA																
EAR	GP	MIN	FGM	FGA	PCT.	3FG	3FGA	PCT.	FTM	FTA	PCT.	OFF.	DEF.	TOT.	AST.	PF	DQ.	STL.	TO	BLK	PTS	A۱
9-90	81	1291	190	392	.485	3	6	.500	69	78	.885	19	83	102	199	105	0	46	83	6	452	5
0-91 1 no	82	1731	304	632	.481	15	30	.500	97 10.4	111	.874	25 10	124	149	301	118	0	70	107	4	720	8
1-92 2-93	82 82	1875 2492	335 408	697 818	.481 .499	35 63	87 139	.402 .453	104 130	129 151	.806 .861	19 27	126 122	145 149	266 330	88 169	0	46 66	94 83	5 6	809 1009	9 12
LUU	82	2770	479	1007	.476	60	135	.444	194	227	.855	28	142	170	323	147	1	80	131	9	1212	14
3-94	82	2577	418	894	.468	108	253	.427	206	233	.884	25	161	186	244	159	Ó	84	103	8	1150	14
3-94 4-95	27	583	83	186	.446	13	29	.448	22	25	.880	2	45	47	78	34	0	7	40	1	201	7
4-95 9-00		13319	2217	4626	.479	297	679	.437	822	954	.862	145	803	948	1741	820	1	399	641	39	5553	10
1-95 3-00	518					D																
4-95 9-00 07			NG -	6-3, i	<u> 175 - 1</u>	UUKE	_															
4-95 9-00 <i>ot</i> <i>ate</i> Ear	ARM GP	STRO Min	FGM	FGA	PCT.	3FG	3FGA	PCT.	FTM	FTA	PCT.	OFF.	DEF.	TOT.	AST.	PF	DQ.	STL.	TO	BLK	PTS	A
4-95 9-00 ot ate	ARM	STRO						PCT.	FTM 22 10	FTA 27 13	PCT. .815 .769	OFF. 24 7	DEF. 44 13	TOT. 68 20	AST. 74 31	PF 42 22	DQ. 0 0	STL. 23 10	TO 58 21	BLK 0 0	PTS 284 66	A)

/EAR	GP	ST - E	FGM	FGA	PCT.	3FG	3FGA	PCT.	FTM	FTA	PCT.	OFF.	DEF.	TOT.	AST.	PF	DQ.	STL.	TO	BLK	PTS	AVE
19-00 10-01	72 76	2238 2363	309 327	759 815	.407 .401	60 43	191 148	.314 .291	188 210	279 280	.674 .750	62 59	246 235	308 294	202 228	159 254	0 7	119 152	166 159	39 45	866 907	12.0 11.9
10-01 11-02	27	823	152	351	.433	45 36	91	.396	81	129	.628	40	200 91	131	77	108	6	75	69	23	421	15.6
ОТ	175	5424	788	1925	.409	139	430	.323	479	688	.696	161	572	733	<i>507</i>	521	13	346	394	107	2194	12.5
		K - 7-	-,																			
/EAR 0-11	GP 82	MIN 989	FGM 78	FGA 141	PCT. .553	3FG 0	3FGA O	PCT.	FTM 73	FTA 145	PCT. .503	OFF. 112	DEF. 194	TOT. 306	AST. 32	PF 153	DQ. 2	STL. 20	TO 64	BLK 56	PTS 229	AV 0
1-12	66	971	70 79	156	.506	0	0		47	103	.456	127	223	350	32	121	0	30	68	68	205	3.
7-18	4	61	2	6	.333	0	0	-	0	1	.000	2	8	10	1	6	0	1	4	2	4	1.0
ТОТ	152	2021	159	303	.525	0	0	-	120	249	.482	241	425	666	65	280	2	51	136	126	438	2.
		STIN .	- 6-0 , FGM	. 183 FGA	- TEX	AS 3FG	3FGA	PCT.	FTM	FTA	PCT.	OFF.	DEF.	TOT.	AST.	PF	DO.	STL.	TO	BLK	PTS	AVI
/EAR 3-14	GP 61	MIN 1857	291	694	.419	132	321	.411	195	221	.882	UFF. 15	111	126	303	140	иц. О	511.	TO 116	3	909	14.9
DENN	IIS A	WTRE	Y - 6-	10, 2	<i>50</i> - 9	SANT	A CLA	IRA														
/EAR	GP	MIN	FGM	FGA	PCT.	3FG	3FGA	PCT.	FTM	FTA	PCT.	OFF.	DEF.	TOT.	AST.	PF	DQ.	STL.	TO	BLK	PTS	AVI
72-73 73-74	79 68	1650 756	143 65	298 123	.480 .528	-	-		85 54	149 94	.570 .574	49	125	433 174	222 86	226 128	6	22	-	14	371 184	2.7
79-80	26	560	27	60	.450	0	0	-	32	50	.640	29	86	115	40	66	0	12	27	15	86	3.3
TOT	173	2966	235	481	.489	0	0	-	171	293	.584	78	211	722	348	420	9	34	27	29	641	3.7
		BAGA		-,-																		
YEAR 00-01	GP 35	MIN 259	FGM 17	FGA 65	PCT. .262	3FG 0	3FGA	PCT. .000	FTM 13	FTA 28	PCT. .464	OFF. 22	DEF. 34	TOT. 56	AST. 10	PF 44	DQ. O	STL.	TO 21	BLK 16	PTS 47	AVI
01-02	50	638	72	178	.404	0	i	.000	41	70	.586	55	107	162	23	108	Ö	17	46	24	185	3.
02-03	10	76	8	26	.308	0	0	-	3	4	.750	7	13	20	4	- 11	0	3	5	3	19	1.9
TOT	95	973	97	269	.361	0	2	.000	57	102	.559	84	154	238	37	163	0	29	72	43	251	2.6
<i>Came</i> Year	FRON GP	BAIR Min	STON FGM	V - 6 - Fga	9, 22 PCT.	0 - N 3FG	EW M 3FGA	<i>EXIC</i> PCT.	FTM	FTA	PCT.	OFF.	DEF.	TOT.	АОТ	PF	nn	STL.	TO	BLK	PTS	AVO
YEAH 14-15	18	64	3	14	.214	3ru	Jrua ()	P61.	4 4	FIA 5	.800	urr. 6	DET. 2	1 01. 8	AST.	8	DQ. O	31L. 2	3	BLK 1	10	0.8
15-16	18	103	13	40	.325	1	5	.200	7	8	.875	4	24	28	6	19	Ō	2	4	3	34	1.9
TOT	36	167	16	54	.296	1	5	.200	11	13	.846	10	26	36	7	27	0	4	7	4	44	1.2
		<u>LL - 6</u>				050	OFOA	DOT	FTM	FTA	PCT.	OFF.	DEF	TOT	AOT	nr	DO.	OTI	TO	DIV	DTO	810
YEAR 21-22	GP 35	MIN 1212	FGM 162	FGA 383	PCT. .423	3FG 110	3FGA	PCT.	FTM	FTA	PI:I	III	DEF.	TOT.	AST.	PF	DQ.	STL.	TO	BLK	PTS	AVI
			IUL	000	.420	110	260	.423	21	28	.750	35	155	190	178	85	0	64	82	31	455	ไป.โ
GENE	BAN	KS - I				110	200	.423	21					190	178	85	U	64		31	455	IJ.L
YEAR	GP	KS - U	6-7, 2 FGM	15 - 1 Fga	DUKE PCT.	3FG	3FGA	PCT.	FTM	28 FTA	.750 PCT.	35 OFF.	155 DEF.	TOT.	AST.	PF	DQ.	STL.	82 TO	BLK	PTS	AVI
YEAR 85-86	GP 82	MIN 2139	6-7, 2 FGM 356	15 - 1 FGA 688	DUKE PCT . .517	3FG	3FGA 19	PCT. .000	FTM 183	28 FTA 255	.750 PCT. .718	35 OFF. 178	155 DEF. 182	TOT. 360	AST. 251	PF 212	DQ. 4	STL. 81	82 TO 139	BLK 10	PTS 895	AVI
YEAR 85-86 86-87	GP	MIN	6-7, 2 FGM	15 - 1 Fga	DUKE PCT.	3FG	3FGA 19 5	PCT.	FTM	28 FTA	.750 PCT.	35 OFF.	155 DEF.	TOT.	AST.	PF	DQ.	STL.	82 TO	BLK	PTS	AVI 10.9
YEAR 85-86 86-87 TOT	GP 82 63 145	MIN 2139 1822	6-7, 2 FGM 356 249 605	FGA 688 462 1150	PCT. .517 .539 .526	3FG 0 0	3FGA 19 5 24	PCT. .000 .000	FTM 183 112	28 FTA 255 146	.750 PCT. .718 .767	35 OFF. 178 115	155 DEF. 182 193	TOT. 360 308	AST. 251 170	PF 212 173	DQ. 4 3	STL. 81 52	82 TO 139 113	BLK 10 17	PTS 895 610	AVI 10.9
YEAR 85-86 86-87 <i>TOT</i> JIM B YEAR	69 82 63 145 ARN GP	MIN 2139 1822 3961 ES - 6 MIN	6-7, 2 FGM 356 249 605 6-8, 2 FGM	FGA 688 462 1150 40 -1 FGA	DUKE PCT. .517 .539 .526 EXAS	3FG 0 0	3FGA 19 5 24	PCT. .000 .000	FTM 183 112 295	28 FTA 255 146 401	.750 PCT718 .767 .736	35 OFF. 178 115	155 DEF. 182 193	TOT. 360 308 668	AST. 251 170 421	PF 212 173 385	DQ. 4 3 7	STL. 81 52	82 TO 139 113	BLK 10 17	PTS 895 610 1505	10.8 9.1 10.4
YEAR 35-86 36-87 707 JIM B YEAR 37-68	69 82 63 145 ARN	MIN 2139 1822 3961 ES - 6 MIN 712	6-7, 2 FGM 356 249 605 6-8, 2 FGM 120	FGA 688 462 1150 40 -1 FGA 264	PCT517 .539 .526 [EXAS] PCT455	3FG 0 0 0	3FGA 19 5 24	PCT. .000 .000	FTM 183 112 295 FTM 74	28 FTA 255 146 401 FTA 103	.750 PCT718 .767 .736 PCT718	35 OFF. 178 115 293	155 DEF. 182 193 375	TOT. 360 308 668 TOT. 204	AST. 251 170 421 AST. 28	PF 212 173 385 PF 128	DQ. 4 3 7 DQ. 3	STL. 81 52 133	TO 139 113 252	BLK 10 17 27	PTS 895 610 1505 PTS 314	AVI 10.9 10.4 10.4
YEAR 85-86 86-87 <i>TOT</i>	6P 82 63 145 ARN 6P 37	MIN 2139 1822 3961 ES - 6 MIN	6-7, 2 FGM 356 249 605 6-8, 2 FGM	FGA 688 462 1150 40 -1 FGA	DUKE PCT. .517 .539 .526 EXAS	3FG 0 0 0	3FGA 19 5 24	PCT. .000 .000	FTM 183 112 295	28 FTA 255 146 401	.750 PCT718 .767 .736	35 OFF. 178 115 293	155 DEF. 182 193 375	TOT. 360 308 668	AST. 251 170 421	PF 212 173 385	DQ. 4 3 7	STL. 81 52 133	TO 139 113 252	BLK 10 17 27	PTS 895 610 1505	AVI 10.9.1 10.4 AVI 8.5
YEAR 85-86 86-87 TOT JIM B YEAR 67-68 68-69 TOT	6P 82 63 145 ARN 6P 37 49 86	MIN 2139 1822 3961 ES - 6 MIN 712 595 1307	6-7, 2 FGM 356 249 605 6-8, 2 FGM 120 92 212	FGA 688 462 1150 40 -1 FGA 264 202 466	PCT517 .539 .526 FEXAS PCT455 .455 .455	3FG 0 0 0 3FG 	3FGA 19 5 24 2ASO 3FGA 	PCT. .000 .000 .000 PCT.	FTM 183 112 295 FTM 74 65 139	28 FTA 255 146 401 FTA 103 92 195	.750 PCT718 .767 .736 PCT718 .707 .713	35 OFF. 178 115 293 OFF.	DEF. 182 193 375 DEF.	TOT. 360 308 668 TOT. 204 194 398	AST. 251 170 421 AST. 28 27 55	PF 212 173 385 PF 128 107 235	DQ. 4 3 7 PQ. 3 2 5	STL. 81 52 133 STL.	TO 139 113 252	BLK 10 17 27	PTS 895 610 1505 PTS 314 249 563	AVO 10.9.7. 10.4 AVO 8.5. 5.
YEAR 35-86 36-87 707 JIM B YEAR 37-68 68-69 TOT AND A YEAR	GP 82 63 145 2ARN GP 37 49 86	MIN 2139 1822 3961 ES - 6 MIN 712 595 1307	6-7, 2 FGM 356 249 605 6-8, 2 FGM 120 92 212	FGA 688 462 1150 40 -1 FGA 264 202 466	PCT517 .526 .526 .455 .455 .455	3FG 0 0 0 -EL P 3FG	3FGA 19 5 24 PASO 3FGA	PCT. .000 .000 .000 PCT. - -	FTM 183 112 295 FTM 74 65	28 FTA 255 146 401 FTA 103 92	.750 PCT718 .767 .736 PCT718 .707	35 OFF. 178 115 293	155 DEF. 182 193 375	TOT. 360 308 668 TOT. 204 194	AST. 251 170 421 AST. 28 27	PF 212 173 385 PF 128 107	DQ. 4 3 7 DQ. 3 2	STL. 81 52 133	TO 139 113 252	BLK 10 17 27	PTS 895 610 1505 PTS 314 249	AVU 10.4 10.4 AVU 8.5 6.2
YEAR 35-86 36-87 707 JIM B YEAR 37-68 68-69 707 AND A YEAR 06-07	6P 82 63 145 6P 37 49 86 8E BA GP 6	MIN 2139 1822 3961 ES - 6 MIN 712 595 1307 IRRET	6-7, 2 FGM 356 249 605 120 92 212 7 - 5-FGM 4	FGA 688 462 1150 FGA 688 462 1150 FGA 202 466 110, 12 FGA 8	PCT539 .526 FEXAS PCT455 .455 .455 .73 - S PCT500	3F6 0 0 0 3F6 	3FGA 19 5 24 2ASO 3FGA - - - 1 HAL 3FGA	PCT	FTM 183 112 295 FTM 74 65 139	28 FTA 255 146 401 FTA 103 92 195	.750 PCT718 .767 .736 PCT718 .707 .713	35 OFF. 178 115 293 OFF. -	DEF	TOT. 360 308 668 TOT. 204 194 398	AST. 251 170 421 AST. 28 27 55	PF 212 173 385 PF 128 107 235	DQ. 4 3 7 DQ. 3 2 5 DQ.	STL. 81 52 133 STL.	TO 139 113 252 TO	BLK BLK	PTS 895 610 1505 PTS 314 249 563	AVU 10.4 10.4 AVU 8.5 6.2
YEAR 35-86 36-87 TOT SIIM B YEAR 57-68 68-69 TOT AND A YEAR 06-07	6P 82 63 145 6P 84 86 6P 6 6 6P 6	MIN 2139 1822 3961 ES - 6 MIN 712 595 1307 MRRET MIN 29 MRRY -	6-7, 2 FGM 356 249 605 FGM 120 92 212 T - 5- FGM 4	115 - 1 FGA 688 462 1150 40 - 1 FGA 264 202 466 10, 12 FGA 8	PCT500 PCT517 .539 .526 PCT455 .455 .455 PCT500 PCT500	3FG 0 0 0 0 0 0 0 0 0 0 0 0 0 0 0 0 0 0 0	3FGA 19 5 24 PASO 3FGA - 1 HAL 3FGA 0	PCT	FTM 183 112 295 FTM 74 65 139 FTM 0	FTA 255 146 401 103 92 195 FTA 0	PCT718 .707 .718 .707 .713	0FF. 178 0FF. 1 0FF. 1	DEF. 4	TOT. 360 308 668 TOT. 204 194 398 TOT. 5	AST. 28 27 55 AST. 7	PF 128 107 235 PF 4	DQ. 4 3 7 7 DQ. 3 2 5 DQ. 0	STL. 81 52 133 STL STL. 0	TO 139 113 252 TO 4	BLK BLK	PTS 895 610 1505 PTS 8 8 8 9 9 9 9 9 9 9 9 9 9 9 9 9 9 9 9	AVI 10.8 9.1 10.4 AVI 8.8 5. 6.8
YEAR 95-86 96-87 TOT TOT YEAR 98-69 97-07 MANDA YEAR 98-99	GP 82 63 145 ARM. GP 37 49 86 GP 6 TT BA GP 37	MIN 2139 1822 3961 MIN 712 595 1307 MIN 29 MIN 1181	6-7, 2 F6M 356 249 605 F6M, 2 120 92 212 T - 5- F6M 4 F6M 141	FGA 462 1150 FGA 264 202 466 FGA 8 8 195 - FGA 356	PCT517 .539 .526 PCT455 .455 .455 PCT500 PCT500 PCT396	3FG 0 0 0 0 0 0 0 0 0 0 0 0 0 0 0 0 0 0 0	3FGA 19 5 24 2A 3FGA - - - - 1 HAL 3FGA 0 3FGA 172	PCT	FTM 183 112 295 FTM 74 65 139 FTM 0	28 FTA 255 146 401 FTA 103 92 195 FTA 0	.750 PCT718 .767 .736 PCT718 .707 .713	0FF. 178 115 293 OFF 1	DEF	TOT. 360 308 668 TOT. 204 194 398 TOT. 5	AST. 251 1770 421 AST. 28 27 55 AST. 7	PF 212 173 385 PF 128 107 235	DQ. 4 3 7 DQ. 3 2 5 DQ. 0	STL. 81 52 133 STL STL. 0	TO 139 113 252 TO 4	BLK BLK 0	PTS 895 610 1505 PTS 314 249 563 PTS 8	AVC 8.8.5 6.4.4 AVC 1.3
YEAR 85-86 86-87 TOT TOT JIM B YEAR 67-68 68-69 TOT AND A YEAR 06-07 BREN YEAR 98-99	GP 82 63 145 ARM. GP 37 49 86 GP 6 TT BA GP 37	MIN 2139 1822 3961 ES - 6 MIN 712 595 1307 MRRET MIN 29 MRRY -	6-7, 2 F6M 356 249 605 F6M, 2 120 92 212 T - 5- F6M 4 F6M 141	FGA 462 1150 FGA 264 202 466 FGA 8 8 195 - FGA 356	PCT500 PCT517 .539 .526 PCT455 .455 .455 PCT500 PCT500	3FG 0 0 0 0 0 0 0 0 0 0 0 0 0 0 0 0 0 0 0	3FGA 19 5 24 2A 3FGA - - - - 1 HAL 3FGA 0 3FGA 172	PCT	FTM 183 112 295 FTM 74 65 139 FTM 0	FTA 255 146 401 103 92 195 FTA 0	PCT718 .707 .718 .707 .713	0FF. 178 0FF. 1 0FF. 1	DEF. 4	TOT. 360 308 668 TOT. 204 194 398 TOT. 5	AST. 28 27 55 AST. 7	PF 128 107 235 PF 4	DQ. 4 3 7 7 DQ. 3 2 5 DQ. 0	STL. 81 52 133 STL STL. 0	TO 139 113 252 TO 4	BLK BLK 0	PTS 895 610 1505 PTS 8 8 8 9 9 9 9 9 9 9 9 9 9 9 9 9 9 9 9	AVC 10.8 9.7 10.4 AVC 8.8 5. 6.3

	BAU	M - 6	·5, 2l	<u> 10 - 1</u>	TEMP	LE																
YEAR 69-70	GP 3	MIN 13	FGM 3	FGA 11	PCT. .273	3FG	3FGA	PCT.	FTM	FTA O	PCT.	OFF.	DEF.	TOT.	AST.	PF	DQ.	STL.	TO	BLK	PTS 6	AV6 2.0
19-70 10-71	62	543	123	293	.420	-	-	-	0 40	58	.690		-	4 125	0 31	1 55	0		-		286	4.E
OT	65	556	126	304	.414	-	-	-	40	58	.690	-	-	129	31	56	Ö	-	-	-	292	4.5
LONN	Y BA	XTER	- 6-8	, 26 0) - MA	ARYL	AND															
EAR	GP	MIN	FGM	FGA	PCT.	3FG		PCT.	FTM	FTA	PCT.	OFF.	DEF.	TOT.	AST.	PF	DQ.	STL.	TO	BLK	PTS	AVE
02-03 03-04	55 14	682 147	96 27	206 49	.466 .551	0 1		.000 1.000	70 5	103 8	.680 .625	65 11	100 24	165 35	16 5	135 31	1 2	9	46 11	22 6	262 60	4.8
TOT	69	829	123	255	.482	1		.333	<i>75</i>	111	.676	76	124	200	21	166	3	10	57	28	<i>322</i>	4.7
MARC	O BE	LINE	LI - I	6- <i>5,</i> 1	95 -	ITAL	Y															
/EAR	GP	MIN	FGM	FGA	PCT.	3FG		PCT.	FTM	FTA	PCT.	OFF.	DEF.	TOT.	AST.	PF	DQ.	STL.	TO	BLK	PTS	AVO
2-13	73	1882	241	610	.395	79	221	.357	141	168	.839	13	127	140	148	140	1	44	82	6	702	9.6
JORDA			,				OFOA	DOT	FTM	FTA	DOT	orr	DEE	TOT	AOT	nr.	no.	OTI	TO	DI I/	DTO	AM
/EAR 21-22	GP 1	MIN 2	FGM O	FGA O	PCT.	3FG 0	3FGA O	PCT.	FTM O	FTA O	PCT.	OFF.	DEF. O	TOT.	AST.	PF 2	DQ. O	STL. 1	TO	BLK O	PTS 0	AV6 0.0
EON .	BENI	BOW ·	- 6-4,	185	- JAC	KSON	IVILL	E														
EAR	GP	MIN	FGM	FGA	PCT.	3FG	3FGA	PCT.	FTM	FTA	PCT.	OFF.	DEF.	TOT.	AST.	PF	DQ.	STL.	TO	BLK	PTS	AVO
4-75 5-76	39 76	252 1586	35 219	94 551	.372 .397	-	-		15 105	18 140	.833 .750	14 65	24 111	38 176	25 158	41 186	0 1	11 62	-	6 11	85 543	2.1
TOT		1838	254	<i>645</i>	.394	-	-	-	<i>120</i>		.759	79	135	214	<i>183</i>	227	1	73	-	17	<i>628</i>	5.5
CORE	Y BEI	<i>VJAM</i>	IN - 6	-6, 2	05 -	OREG	ON S	TATE														
/EAR	GP	MIN	FGM	FGA	PCT.	3FG	3FGA	PCT.	FTM	FTA	PCT.	OFF.	DEF.	TOT.	AST.	PF	DQ.	STL.	TO	BLK	PTS	AVI
18-99 19-00	31 48	320 862	44 145	117 350	.376 .414	3 31	14 89	.214 .348	27 49	40 82	.675 .598	15 21	25 67	40 88	10 54	46 122	0 2	11 31	21 74	8 22	118 370	3.i 7.
19-00 10-01	40 65	857	115	302	.381	21	81	.259	49 56	83	.675	38	62	100	69	128	2	63	16	16	307	4.
TOT		2039	304	769	.395	55		.299		205	.644	74	154	228	133	296	4	105	111	46	<i>795</i>	5.5
MARIO	N RF	NNFT	T - 6-	9 22	n – A	RI7N	NA S	TATE														
/EAR	GP	MIN	FGM	FGA	PCT.	3FG	3FGA	PCT.	FTM	FTA	PCT.	OFF.	DEF.	TOT.	AST.	PF	DQ.	STL.	TO	BLK	PTS	AVI
98-99	3	19	2	6	.333	0	0	-	3	4	.750	2	3	5	0	4	0	1	1	0	7	2.3
DELM																						
/EAR /9-80	GP 68	MIN 869	FGM 88	FGA 250	PCT. .352	3FG 10		PCT. .385	FTM 58	FTA 87	PCT. .667	OFF. 16	DEF. 47	TOT. 63	AST. 139	PF 105	DQ. O	STL. 58	TO 104	BLK 5	PTS 244	AV (
TRAVI	IS RF	ST - 12	5-11. 1	<i>R5</i> -	GFNA	RGIA 1	TFCH															
/EAR	GP	MIN	FGM	FGA	PCT.	3FG		PCT.	FTM	FTA	PCT.	OFF.	DEF.	TOT.	AST.	PF	DO.	STL.	TO	BLK	PTS	AVI
01-02	30	793	112	254	.441	8	25	.320	47	51	.922	10	71	81	149	72	3	32	40	1	279	9.3
ANTO!																						
/EAR	GP	MIN	FGM	FGA	PCT.	3FG		PCT.	FTM	FTA	PCT.	OFF.	DEF.	TOT.	AST.	PF	DQ.	STL.	TO	BLK	PTS	AVI
7-18 8-19	19 57	314 829	53 166	143 396	.371 .419	15 36	52 91	.288 .396	30 50	39 76	.769 .658	4 7	29 99	33 106	20 42	19 41	0	7 12	11 35	9	151 418	7.9 7.5
TOT	76	1143	219	539	.406	<i>51</i>	143		80	115	.696	11	128	139	62	60	0	19	46	10	569	7.5
DICK	BLA	INTOI	I - 6 -	7, 215	5 - LO	UISI	ANA S	TATI	E													
าเษกา		MIN	FGM	FGA 7	PCT. .429	3FG	3FGA	PCT.	FTM O	FTA O	PCT.	OFF. 2	DEF.	TOT. 3	AST.	PF 1	DQ. 0	STL. 2	TO	BLK O	PTS 6	AV I
/EAR	GP 2		3						Ü	Ü		-	·	Ü			Ü	-	·	Ü	Ü	0.0
/EAR 92-93	2	13	3		enii	TUEDI	u eni	IENE	AIIA													
/EAR 32-93 IOHN .	2 BLO (13	-10, 2			THERI 3FG		<i>IFOR</i> PCT.		FTA	PCT.	OFF.	DEF.	TOT.	AST.	PF	DQ.	STL.	TO	BLK	PTS	AVI
YEAR 32-93 IOHN Y EAR 14-75	2 BLO GP 50	13 CK - 6	FGM 150	210 - FGA 317	PCT. .473				FTM 105	134	.784	63	151	214	44	110	0	STL . 38	TO	31	405	8.
/EAR 32-93 <i>IOHN</i> /EAR 74-75 75-76	2 BLO GP 50 2	13 CK - 6 MIN 882 7	FGM 150	210 - FGA 317 4	PCT. .473 .500				FTM 105 0	134 2	.784 .000	63 0	151 2	214 2	44 0	110 2	0	38 1	TO -	31 0	405 4	8: 2.0 7.9
/EAR 82-93 10 <i>HN</i> /EAR 4-75 5-76 707	2 BLO (GP 50 2 52	13 CK - 6 MIN 882 7 889	FGM 150 2 152	210 - FGA 317 4 321	PCT. .473 .500 .474	3FG - - -	3FGA		FTM 105	134	.784	63	151	214	44	110	0	38	TO	31	405	8.
/EAR 92-93 OHN /EAR 4-75 75-76 TOT CORIE /EAR	2 BLO0 GP 50 2 52 52 EBLO GP	13 CK - 6 MIN 882 7 889 DUNT MIN	FGM 150 2 152 152 FGM	210 - FGA 317 4 321 0, 242 FGA	PCT473 .500 .474 2 - CI PCT.	3FG - - - - <i>NCIN</i> 3FG	3FGA - - - NATI 3FGA		FTM 105 0 105	134 2 136 FTA	.784 .000 .772	63 0 <i>63</i> OFF.	151 2 153 DEF.	214 2 216 Tot.	44 0 44 AST.	110 2 112 PF	0 0 0	38 1 39 STL.	TO	31 0 31	405 4 409 PTS	2.1 7.1
/EAR 32-93 /OHN / /EAR 74-75 75-76 /TOT CORIE /EAR 33-94	2 BLO0 GP 50 2 52 52 EBLO GP 67	13 CK - 6 MIN 882 7 889 DUNT MIN 690	FGM 150 2 152 152 - 6-10 FGM 76	210 - FGA 317 4 321 0, 242 FGA 174	PCT473 .500 .474 2 - CI PCT437	3FG - - - - NCIN 3FG 0	3FGA - - - - NATI 3FGA	PCT.	FTM 105 0 105 FTM 46	134 2 136 FTA 75	.784 .000 .772 PCT. .613	63 0 63 OFF. 76	151 2 153 DEF. 118	214 2 216 TOT. 194	44 0 44 AST. 56	110 2 112 PF 93	0 0 0	38 1 39 STL. 19	TO 52	31 0 31 BLK 33	405 4 409 PTS 198	AV 3.
/EAR 32-93 /OHN / /EAR 74-75 75-76 fot CORIE /EAR 33-94 94-95	2 BLOC GP 50 2 52 52 EBLO GP 67 68	13 CK - 6 MIN 882 7 889 DUNT - MIN 690 889	FGM 150 2 152 152 - 6-10 FGM 76 100	210 - FGA 317 4 321 0, 242 FGA 174 210	PCT. .473 .500 .474 2 - CI PCT. .437 .476	3FG - - - - NCIN 3FG 0	3FGA - - - NATI 3FGA 0 2	PCT. - - -	FTM 105 0 105 105 FTM 46 38	134 2 136 FTA 75 67	.784 .000 .772 PCT. .613 .567	63 0 63 OFF. 76 107	151 2 153 DEF. 118 133	214 2 216 TOT. 194 240	44 0 44 AST. 56 60	110 2 112 PF 93 146	0 0 0	38 1 39 STL. 19 26	TO 52 59	31 0 31 BLK 33 33	405 4 409 PTS 198 238	AV 3.1 3.1
YEAR 92-93 IOHN I YEAR 74-75 75-76 TOT CORIE YEAR 93-94 94-95 02-03 03-04	2 BLO0 GP 50 2 52 52 EBLO GP 67	13 CK - 6 MIN 882 7 889 DUNT MIN 690	FGM 150 2 152 152 - 6-10 FGM 76	210 - FGA 317 4 321 0, 242 FGA 174	PCT473 .500 .474 2 - CI PCT437	3FG - - - - NCIN 3FG 0	3FGA - - - - NATI 3FGA	PCT.	FTM 105 0 105 FTM 46	134 2 136 FTA 75	.784 .000 .772 PCT. .613	63 0 63 OFF. 76	151 2 153 DEF. 118	214 2 216 TOT. 194	44 0 44 AST. 56	110 2 112 PF 93	0 0 0	38 1 39 STL. 19	TO 52	31 0 31 BLK 33	405 4 409 PTS 198	8. 2.0

EAR 1-82	GP 49	MIN 546	FGM 102	FGA 222	PCT. .459	3FG 4	3FGA 18	PCT. .222	FTM 18	FTA 28	PCT. .643	OFF. 14	DEF. 27	TOT. 41	AST. 68	PF 57	DQ.	STL. 23	TO 54	BLK 2	PTS 226	AV (
ΩМ	RNFI	RWINI	(IF-	7-N. S	265 -	TFNI	VFSSI	FF														
AR	GP	MIN	FGM	FGA	PCT.	3FG	3FGA	PCT.	FTM	FTA	PCT.	OFF.	DEF.	TOT.	AST.	PF	DO.	STL.	TO	BLK	PTS	AVI
3-69	80	2365	318	831	.383	-	-	-	145	222	.653	-	-	889	178	317	11	-	-	-	781	9.8
1-70	81	2335	348	775	.449	-	-	-	150	226	.664	-	-	1016	229	255	4	-	-	-	846	10.4
)-71	82	2370	357	736	.485	-	-	-	168	232	.724	-	-	1133	397	275	3	-	-	-	882	10.8
-72	80	2022	219	500	.438	-	-	-	118	180	.656	-	-	897	281	253	4	-	-	-	556	7.
2-73	8	176	9	24	.375	-	-	-	12	20	.600	-	-	54	40	22	0	-	-	-	30	3.
3-74	46	602	58	119	.487	-	-	-	42	60	.700	53	160	213	94	80	0	16	-	18	158	3.
4-75	80	1175	132	271	.487	-	-	-	73	95	.768	105	275	380	272	163	0	25	-	45	337	4.
5-76	74	2045	265	530	.500	-	-	-	118	177	.667	263	529	792	283	263	9	47	-	52	648	8.
G-77	82	1070	134	273	.491	-	-	-	34	63	.540	101	211	312	189	147	0	19	-	19	302	3.
7-78	22	227	23	50	.460	-	-	-	10	13	.769	14	45	59	44	36	0	3	26	4	56	2.
OT	635	14387	1863	4109	.453	-	-	-	870	1288	.675	536	1220	5745	2007	1811	31	110	26	138	4596	7.
EIT	H BOL	GANS	- 6-5	, 215	- KEI	VTUC	KY															
EAR 1-11	GP	MIN	FGM	FGA	PCT.	3FG	3FGA		FTM		PCT.	OFF.	DEF.	TOT.	AST.	PF	DQ.	STL.	TO	BLK	PTS	AVE
-11	82	1461	124	307	.404	90	237	.380	21	32	.656	19	129	148	101	113	0	38	41	9	359	4.4
<i>eit</i> Ear	H BOO GP	<i>OTH -</i> Min	6-6, FGM	235 - Fga	· MAR PCT.	R YLAI 3FG	ID 3FGA	PCT.	FTM	FTA	PCT.	OFF.	DEF.	TOT.	AST.	PF	DO.	STL.	TO	BLK	PTS	AV
7-98	6	17	2	FUA 6	.333	0	OFUA	.000	6 FIIW	6	1.000	Urr. 2	2	4	A01.	3	DŲ.	011.	3	DLK	10	1.
7-90 8-99	39	432	49	151	.325	1	10	.100	21	42	.500	25	68	93	38	60	0	22	39	11	120	3.
0-33 OT	45	449	51	157	.325	1		.091	27	48	.563	27	<i>70</i>	<i>97</i>	39	<i>63</i>	0	22	42	11	130	2.5
UI	43	443	JI	137	,323	'	"	.031	21	40	.303	21	70	31	33	UJ	U	22	42	"	130	Z
<i>ob</i> Ear	<i>B002</i> Gp	ER - (6-8, 2 FGM	?20 - Fga	KANS PCT.	SAS S 3FG	<i>Tate</i> 3Fga	PCT.	FTM	FTA	PCT.	OFF.	DEF.	TOT.	AST.	PF	DO.	STL.	TO	BLK	PTS	AVI
6-67	80	2451	538	1104	.487	aru	JIUA	rui.	360	461	.781	UIT.	DET.	679	90	212	DQ.	OIL.	10	DLK	1436	18.1
0-07 7-68	77	2988	622	1265	.492	-	-	-	411	535	.768	-	-	756	121	229	1	-	-		1655	21.
8-69	79	2872	661	1375	.481				394	489	.806			614	156	218	2		-	-	1716	21.
OT	236	8311	1821	<i>3744</i>	.486		_	_		1485	.785	-	_	2049	<i>367</i>	659	3	_		_		20.4
									,,,,,	,,,,,				2010	007	000	٠				1001	
<i>,akl</i> Ear	. U3 B GP	OOZE Min	FGM	FGA	<i>ע - טו</i> .PCT	OKE 3FG	3FGA	PCT.	FTM	FTA	PCT.	OFF.	DEF.	TOT.	AST.	PF	DO.	STL.	TO	BLK	PTS	AV
1-11	59	1882	431	845	.510	0.0	0.01		171	244	.701	130	435	565	145	186	0	45	149	18	1033	17.
1-12	66	1948	448	842	.532	Ö	1	.000	95	137	.693	114	450	564	125	168	1	63	115	24	991	15.1
2-13	79	2546	544	1140	.477	Ö	ż	.000	193	264	.731	175	596	771	179	239	i	66	176	28	1281	16.
3-14	76	2141	447	980	.456	Ö	2	.000	148	193	.767	137	495	632	118	216	Ó	53	154	22	1042	13.
OT	280	8517	1870	3807	.491	0		.000	607	838	.724	<i>556</i>		2532	567	809	2	227	594	92	4347	15.5
IATE	ВОИ	MAN	- 6-1	0, 23	O - W	ICHI.	TA ST	ATE														
EAR	GP	MIN	FGM	FGA	PCT.	3FG		PCT.	FTM		PCT.	OFF.	DEF.	TOT.	AST.	PF	DQ.	STL.	TO	BLK	PTS	AV
6-67	9	65	8	21	.381	-	-	-	6	8	.750	-	-	28	2	18	0	-	-	-	22	2.4
		DLEY	_																			
EAR	GP	MIN	FGM	FGA	PCT.	3FG	3FGA	PCT.			PCT.	OFF.	DEF.	TOT.	AST.	PF	DQ.	STL.	TO	BLK	PTS	AVI
1-22	55	549	72	123	.585	0	0	-	19	29	.655	67	119	186	27	62	0	10	34	33	163	3.0
		RADL		-,-							805									B17:		
EAR 2-83	GP 58	MIN 683	FGM 82	FGA 159	PCT. .516	3FG	3FGA 5	PCT. .200	FTM 36	FTA 45	PCT. .800	OFF. 27	DEF. 78	TOT. 105	AST. 106	PF 91	DQ. O	STL. 49	TO 59	BLK 10	PTS 201	AVI 3.1
							U	.200	JU	70	.000	LI	10	100	100	UI	U	-70	JU	ıu	LUI	0.1
<i>lto</i> Ear	N BR GP	AND - Min	- 6-8, FGM	260 FGA	<i>- DUI</i> PCT.	KE 3FG	3FGA	PCT.	FTM	FTA	PCT.	OFF.	DEF.	TOT.	AST.	PF	DO.	STL.	TO	BLK	PTS	AV
EAN 9-00	81	2999	630	1306	.482	Jru	2 2	.000	367	536	.685	348	462	810	155	259	иц. З	66	228	132	1627	20.
0-00 N-01	74	2906	578	1215	.402	0	2	.000	334	472	.708	285	461	746	240	243	4	71	219	118	1490	20.
0*01 0T		5905	1208	2521	.479	0		.000		1008	.695	<i>633</i>	<i>923</i>	1556	395	502	7	137	447		<i>3117</i>	20.
ліи	. RDA	TZ - 6	-2 1	R5 - 9	STAM	CNRN																
					PCT.	3FG	3FGA	PCT.	FTM	FTA	PCT.	OFF.	DEF.	TOT.	AST.	PF	DO.	STL.	TO	BLK	PTS	AV
EAR	GP	MIN	FGM	FGA	P61.	ฮเบ	JUA	rui.	1 1 1 1 1 1	IIA	rui.	UII.	DEF.	101.	AUI.	- 11	υų.	UIL.	10	DLI	110	AV

	BREN	/ER -																				
/EAR 35-86	GP 4	MIN 18	FGM 3	FGA 9	PCT. .333	3FG	3FGA O	PCT.	FTM		PCT.	OFF.	DEF. O	TOT. 0	AST.	PF 1	DQ. O	STL.	TO 2	BLK O	PTS 7	AVG 1.8
10-00	4	10	ð	ď	.000	U	U	-	1	1	1.000	U	U	U	U	- 1	U	U	2	U	1	1.0
RONI	VIE BI	REWE	R - 6	-7, 22	27 - A	RKAN	ISAS															
/EAR	GP	MIN	FGM	FGA	PCT.	3FG	3FGA		FTM	FTA	PCT.	OFF.	DEF.	TOT.	AST.	PF	DQ.	STL.	TO	BLK	PTS	AVG
0-11 1-12	81 ee	1781	205	427 445	.480	6 10	27 69	.222	87 E0	133	.654	55 72	207	262	140 137	82	0	106	55 En	22	503	6.2
1-12 3-14	66 1	1635 2	190 0	440	.427	19 0	09	.275	56 0	100 0	.560	12	159 0	231 0	0	64 0	0	72 0	59 0	21 0	455 0	6.9 0
TOT	148	2418	395	872	.453	25	96	.260	143	233	.614	127	366	493	277	166	Ō	178	114	43	958	6.5
AARO	N BR	OOK	S - 6-	0. 16	1 - OR	EGOI	ı															
/EAR	GP	MIN	FGM	FGA	PCT.	3FG	3FGA	PCT.	FTM	FTA	PCT.	OFF.	DEF.	TOT.	AST.	PF	DQ.	STL.	TO	BLK	PTS	AVG
4-15	82	1885	344	817	.421	121	313	.387	145	174	.833	32	134	166	261	189	2	54	157	15	954	11.6
5-16 TOT	69 151	1108 2993	188 532	469 1286	.401 .414	66 187	185 498	.357 .376	49 194	64 238	.766 .815	21 53	80 214	101 267	180 441	132 321	0 2	30 84	82 239	10 25	491 1445	7.1 9.6
n E I/I	N DDI	. ווועור		210	- TEXI	ne-e	AN AI	ITON	ın													
/EAR	GP	MIN	FGM	FGA	PCT.	3FG		PCT.	FTM	FΤΔ	PCT.	OFF.	DEF.	TOT.	AST.	PF	DO.	STL.	TO	BLK	PTS	AVG
09-10	11	93	8	36	.222	4	17	.235	0	0	-	2	13	15	7	10	0	3	5	1	20	1.8
IOHN	BRO	WN -	6-7.	220 -	MISS	SOUR	ı															
/EAR	GP	MIN	FGM	FGA	PCT.	3FG	3FGA	PCT.	FTM	FTA	PCT.	OFF.	DEF.	TOT.	AST.	PF	DQ.	STL.	TO	BLK	PTS	AVG
78-79	77	1265	152	317	.479	-	-	-	84	98	.857	83	155	238	104	180	5	18	89	10	388	5.0
MIKE	BRO	WN-	<i>6-10,</i>	260	- GEO	RGE	WASI	HING	TON													
YEAR	GP	MIN	FGM	FGA	PCT.	3FG	3FGA		FTM	FTA	PCT.	OFF.	DEF.	TOT.	AST.	PF	DQ.	STL.	TO	BLK	PTS	AVG
86-87	62	818	106	201	.527	0	0	-	46	72	.639	71	143	214	24	129	2	20	59	7	258	4.2
37-88 TOT	46 108	591 1409	78 184	174 375	.448 .491	0 0	1 1	.000 .000 .	41 87	71 143	.577 .608	66 137	93 236	159 373	28 52	85 214	0 2	11 31	38 97	4 11	197 455	4.3 4.2
D I E	וווחם	W _ 6	-11 2	20 _	LOUIS		TEC	u														
/EAR	GP	MIN	FGM	FGA	PCT.	3FG	3FGA	PCT.	FTM	FTA	PCT.	OFF.	DEF.	TOT.	AST.	PF	DQ.	STL.	TO	BLK	PTS	AVG
06-07	72	1446	170	418	.407	0		.000	96	122	.787	129	218	347	48	187	1	24	85	52	436	6.1
RANI	NY RR	NWN	- 6-2	2. 191	- HOU	ISTN	N: NF	w m	FXIC.	n ST	4TF											
YEAR	GP	MIN	FGM	FGA	PCT.	3FG	3FGA		FTM	FTA	PCT.	OFF.	DEF.	TOT.	AST.	PF	DQ.	STL.	TO	BLK	PTS	AVG
95-96	68	671	78	192	.406	1	11	.091	28	46	.609	17	49	66	73	88	0	57	31	12	185	2.7
96-97	72	1057	140	333	.420	4	22	.182 .000	57	84 78	.679 .718	34 34	77 60	111 94	133 151	116	0	81 71	58 63	17 12	341	4.7
97-98 98-99	71 39	1147 1139	116 132	302 319	.384	0	5 10	.000	56 78	103	.757	27	105	132	149	118 93	1	68	80	8	288 342	8.8
99-00	59	1625	157	435	.361	3	6	.500	62	84	.738	23	121	144	202	120	i	61	105	15	379	6.4
TOT	309	5639	623	1581	.394	8	54	.148	281	395	.711	135	412	547	708	535	2	338	337	64	1535	5.0
ROGE	R BR	OWN	- 6-1	1, 23() - KA	NSAS	S															
/EAR /9-80	GP 4	MIN 37	FGM 1	FGA 3	PCT. .333	3FG	3FGA 0	PCT.	FTM O	FTA O	PCT.	OFF. 2	DEF. 8	TOT. 10	AST.	PF 4	DQ. 0	STL.	TO	BLK 3	PTS 2	AVG 0.5
										U		۷	U	IU	1	4	U	U	U	J	۷	0.0
Shan /ear	INUN GP	<i>BKU</i>	FGM	6-4, 2	<u>211 - 1</u> PCT.	MICH 3FG			FTM	ETA	PCT.	OFF.	DEF.	TOT.	AST.	PF	DO.	STL.	TO	BLK	PTS	AVG
07-08	6	22	3	15	.200	0		.000	3	6	.500	1	1	2	[]	2	0	1	5	2	9	1.5
TONY	' BRO	WN -	6-6.	200 -	- ARK	ANSA	ıs															
YEAR	GP	MIN	FGM	FGA	PCT.	3FG	3FGA			FTA	PCT.	OFF.	DEF.	TOT.	AST.	PF	DQ.	STL.	TO	BLK	PTS	AVG
85-86	10	132	18	41	.439	0	2	.000	9	13	.692	5	11	16	14	16	0	5	4	1	45	4.5
					1 5 - 0																	
/EAR 20-21		MIN 237	FGM 29		PCT. .527		3FGA 24		FTM 5			OFF. 9	DEF. 35	TOT. 44	AST. 10	PF 20	DQ. O	STL. 7		BLK 2	PTS 71	AVG 5.5
								.000	U	U	.uuu	U	JU	-1**	10	20	U	,	U	L	/1	U.U
<i>rick</i> /ear	<i>BRUI</i> GP	VSON Min	- <i>6-4</i> FGM		PCT.			דחם	ETM	ETA	PCT.	UEE	DEF.	TOT.	AST.	PF	DQ.	STL.	TO	BLK	PTS	AVG
7 EAK 02-03	6 P 17	196	23	FGA 50	.460	316 4		.667	FTM 10		.833	UFF. 4	DET. 15	1 01. 19	ASI. 36	20	иц. О	SIL.	10 17	3 RFK	60	3.5
02-03 03-04	37	402	38	101	.376	11		.478	27	31	.871	9	28	37	80	44	0	25	33	3	114	3.1
	54	598	61		.404	15		.517	37		.860	13	43	56	116	64	Ö	35	50	6	174	
тот	K BRY	/ANT	- 6-9	, 245	- SE	TON H	IALL															
тот	GP	/ANT MIN 1204	- 6-9 FGM 168	FGA	PCT.		3FGA	PCT. .000			PCT. .645	OFF. 92	DEF. 140		AST.	PF 149	DQ. 2	STL. 34		BLK 16	PTS 407	

EAR 33-84	GP 29	MIN 317	FGM 52	FGA 133	PCT. .391	3FG 0	3FGA O	PCT.	FTM 14	FTA 33	PCT. .424	OFF. 37	DEF. 43	TOT. 80	AST. 13	PF 48	DQ. O	STL. 9	TO 16	BLK 11	PTS 118	AVG 4.1
		HLER					_ `					-	-		-	-	-	-				
EAR	GP	MIN	FGM	FGA	PCT.	3FG	3FGA	PCT.	FTM	FTA	PCT.	OFF.	DEF.	TOT.	AST.	PF	DQ.	STL.	TO	BLK	PTS	AVG
4-95	57	605	90	183	.492	15	48	.313	22	39	.564	36	62	98	50	64	0	24	30	12	217	3.8
95-96	74	740	112	242	.463	40	90	.444	14	22	.636	45	66	111	56	70	0	34	39	7	278	3.8
96-97	76	703	58	158	.367	18	54	.333	5	14	.357	45	81	126	60	50	0	23	27	21	139	1.8
97-98	74	608	85	176	.483	25	65	.385	3	6	.500	24	53	77	49	47	0	22	21	15	198	2.7
TOT	281	2656	345	759	.455	98	257	.381	44	81	.543	150	262	412	215	231	0	103	117	55	832	3.0
		IRKM																				
YEAR 81-82	GP 6	MIN 30	FGM O	FGA 4	PCT. .000	3FG 0		PCT. .000	FTM 5	FTA 6	PCT. .833	OFF. 2	DEF. 4	TOT. 6	AST. 5	PF 6	DQ. O	STL . 6	TO	BLK 2	PTS 5	AVG 0.8
III/I I	DIIDN	S - 6-	2 10	5 _ M	שדםר	WEC1	TEDNI															
/EAR	GP	MIN	FGM	FGA	PCT.	3FG	3FGA	PCT.	FTM	FTA	PCT.	OFF.	DEF.	TOT.	AST.	PF	DQ.	STL.	TO	BLK	PTS	AVG
67-68	3	11	2	7	.286	-	-	-	0	0	-	-	-	2	1	1	0	-	-	-	4	1.3
SCO'	TT BU	RREL	L - 6-	7, 218	? - C O	NNE	CTICL	IT														
YEAR	GP	MIN	FGM	FGA	PCT.	3FG	3FGA			FTA	PCT.	OFF.	DEF.	TOT.	AST.	PF	DQ.	STL.	TO	BLK	PTS	AVG
97-98	80	1096	159	375	.424	51	144	.354	47	64	.734	80	118	198	65	131	1	64	50	37	416	5.2
		TLER																				
YEAR	GP	MIN	FGM	FGA	PCT.	3FG	3FGA	PCT.		FTA	PCT.	OFF.	DEF.	TOT.	AST.	PF	DQ.	STL.	TO	BLK	PTS	AVG
11-12	42	359	32	79	.405	2	105	.182	43	56	.768	23	33	56	14	20	0	11	14	5	109	2.6
2-13 3-14	82 67	2134 2591	239 275	512	.467 .397	40	105 240	.381 .283	187 260	233 338	.803 .769	136 87	192 243	328	115 175	97 106	0	78 127	62 102	31 36	705 878	8.6 13.1
13-14 14-15	65	2513	421	693 912	.462	68 73	193	.203	386	463	.834	114	265	330 379	212	108	0	114	93	36	1301	20.0
15-16	67	2474	470	1035	.454	64	205	.312	395	475	.832	79	279	358	321	124	1	110	132	43	1399	20.9
6-17	76	2809	570	1252	.455	91	248	.367	585	676	.865	129	341	470	417	112	Ó	143	159	32	1816	23.9
TOT		12880	2007		.448	338			1856		.828	568	1353		1254	567	1	583	562		6208	15.6
RASI	JAL B	UTLE	R - 6-	7. 21!	5 - LA	SAL	LE															
YEAR	GP	MIN	FGM	FGA	PCT.	3FG	3FGA	PCT.		FTA	PCT.	OFF.	DEF.	TOT.	AST.	PF	DQ.	STL.	TO	BLK	PTS	AVG
10-11	6	26	6	11	.545	4	7	.571	0	0	-	0	1	1	0	3	0	0	2	0	16	2.7
		FFEY			- ALA																	
YEAR	GP	MIN	FGM	FGA	PCT.	3FG		PCT.		FTA	PCT.	OFF.	DEF.	TOT.	AST.	PF	DQ.	STL.	TO	BLK	PTS	AVG
95-96	57	545	71	162	.438	0	1	.000	40	68	.588	51	60	111	24	91	3	12	48	7	182	3.2
96-97 97-98	75 51	1405 710	205 100	385 199	.532 .503	0	1	.000	139 68	211 103	.659 .660	135 76	166 97	301 173	89 36	149 92	0 1	25 13	97 48	9 17	549 268	7.3 5.3
ฮ/-ซอ TOT		2660	<i>376</i>	746	.504	0		.000	247	<i>382</i>	.647	262	323	585	149	332	4	50	193	33	999	5.5
елі	nu ci	INAAI	I - 6-	กวก	1 _ I/I	IIDDI	IV CT	NTE														
	GP	MIN	FGM	FGA	PCT.	3FG		PCT.	FTM	FTA	PCT.	OFF.	DEF.	TOT.	AST.	PF	DQ.	STL.	TO	BLK	PTS	AVG
		592	63	173	.364	25	94	.266	30	33	.909	6	44	50	37	35	0	22	21	1	181	4.6
YEAR	39																					
YEAR 16-17	39 S CA	RR - 6	-, -											_								
YEAR 16-17 <i>Chri</i> Year	39 IS CAL	RR - 6 Min	FGM	FGA	PCT.	3FG	3FGA	PCT.	FTM	FTA	PCT.	OFF.	DEF.	TOT.	AST.	PF	DQ.	STL.	TO	BLK	PTS	AVG
YEAR 16-17	39 S CA	RR - 6	-, -							FTA 106	PCT. .858	OFF. 36	DEF. 124	TOT. 160	AST. 81	PF 101	DQ. O	STL. 30	TO 112	BLK 14	PTS 492	AVG 9.8
YEAR 16-17 CHRI YEAR 99-00 COR	39 IS CAL GP 50 Y CAR	RR - 6 MIN 1092 RR - 6	FGM 185 - 4, 21	FGA 463 5 - T L	PCT. .400	3FG 31 TECH	3FGA 92	PCT. .333	FTM 91	106	.858	36	124	160	81	101	Ö	30	112	14	492	9.8
YEAR 16-17 CHRI YEAR 99-00 COR YEAR	39 IS CAI GP 50 V CAR GP	RR - 6 Min 1092 RR - 6 Min	FGM 185 - 4, 21 FGM	FGA 463 5 - TL FGA	PCT. .400 XAS PCT.	3FG 31 TECH 3FG	3FGA 92 3FGA	PCT. .333 PCT.	FTM 91 FTM	106 FTA	.858 PCT.	36 OFF.	124 DEF.	160 TOT.	81 AST.	101 PF	0 DQ.	30 STL.	112 TO	14 BLK	492 PTS	9.8 AVG
YEAR 16-17 CHRI YEAR 99-00 COR YEAR	39 IS CAL GP 50 Y CAR	RR - 6 MIN 1092 RR - 6	FGM 185 - 4, 21	FGA 463 5 - T L	PCT. .400	3FG 31 TECH	3FGA 92	PCT. .333	FTM 91	106	.858	36	124	160	81	101	Ö	30	112	14	492	9.8
YEAR 16-17 CHRI YEAR 99-00 COR YEAR 98-99	39 IS CAL GP 50 Y CAR GP 42 HAEL	RR - 6 MIN 1092 RR - 6 MIN 624	FGM 185 -4, 21 FGM 71	FGA 463 5 - TL FGA 216	PCT. .400 XAS PCT. .329	3FG 31 TECH 3FG 5	3FGA 92 3FGA 30	PCT. .333 PCT. .167	FTM 91 FTM 24	106 FTA 32 SE	.858 PCT. .750	36 OFF. 8	124 DEF. 41	160 TOT. 49	81 AST. 66	101 PF 66	DQ. 0	30 STL. 21	112 TO 46	14 BLK 7	492 PTS 171	9.8 AVG 4.1
YEAR 16-17 CHRI YEAR 99-00 COR YEAR 98-99 MICI YEAR	39 IS CAL GP 50 Y CAR GP 42	RR - 6 MIN 1092 RR - 6 MIN 624	FGM 185 - 4, 21 FGM 71	FGA 463 5 - TL FGA 216	PCT. .400 XAS PCT. .329	3FG 31 TECH 3FG 5	3FGA 92 3FGA 30 190 - 3FGA	PCT. .333 PCT. .167	FTM 91 FTM 24	106 FTA 32	.858 PCT750 PCT.	36 OFF. 8	124 DEF.	160 TOT.	AST. 66	101 PF	0 DQ.	30 STL.	112 TO	14 BLK	492 PTS	9.8 AVG
YEAR 6-17 CHRI YEAR 99-00 CORI YEAR 98-99 MICI YEAR 6-17	39 S CAI GP 50 Y CAR GP 42 HAEL GP 45	RR - 6 MIN 1092 RR - 6 MIN 624 CARTI MIN 846	FGM 185 -4, 21 FGM 71 ER-W1 FGM 112	FGA 463 5 - TE FGA 216 ILLIAI FGA 306	PCT400 EXAS PCT329 MS - PCT366	3FG 31 TECH 3FG 5 6-6, 1 3FG	3FGA 92 3FGA 30 190 - 3FGA 64	PCT333 PCT167 SYR PCT234	FTM 91 FTM 24 PACUS FTM	106 FTA 32 SE FTA	.858 PCT. .750	36 OFF. 8	124 DEF. 41	160 TOT. 49	81 AST. 66	101 PF 66	0 DQ. 0	30 STL. 21	112 TO 46	14 BLK 7	492 PTS 171	9.8 AVG 4.1
YEAR 16-17 CHRI YEAR 99-00 CORI 98-99 MICI 16-17	39 S CAI GP 50 Y CAR GP 42 HAEL GP 45	RR - 6 MIN 1092 RR - 6 MIN 624 CART	FGM 185 -4, 21 FGM 71 ER-W1 FGM 112	FGA 463 5 - TE FGA 216 ILLIAI FGA 306	PCT400 EXAS PCT329 MS - PCT366	3FG 31 TECH 3FG 5 6-6, 1 3FG 15	3FGA 92 3FGA 30 190 - 3FGA 64	PCT. .333 PCT. .167 SYR PCT. .234	FTM 91 FTM 24 PACUS FTM 58	106 FTA 32 SE FTA	.858 PCT750 PCT.	36 OFF. 8	124 DEF. 41	160 TOT. 49	AST. 66	101 PF 66	0 DQ. 0	30 STL. 21	112 TO 46	14 BLK 7	492 PTS 171	9.8 AVG 4.1
YEAR 16-17 CHRI YEAR 99-00 COR YEAR 98-99 MICJ YEAR 16-17	39 IS CAL GP 50 Y CAR GP 42 HAEL GP 45 DELL	RR - 6 MIN 1092 RR - 6 MIN 624 CARTI MIN 846	FGM 185 -4, 21 FGM 71 FGM 112	FGA 463 5 - TL FGA 216 ILLIAI FGA 306	PCT400 EXAS PCT329 MS - PCT366	3FG 31 TECH 3FG 5 6-6, 1 3FG 15	3FGA 92 3FGA 30 190 - 3FGA 64	PCT. .333 PCT. .167 SYR PCT. .234	FTM 91 FTM 24 PACUS FTM 58	106 FTA 32 SE FTA 77	.858 PCT. .750 PCT. .753	36 OFF. 8 OFF. 24	124 DEF. 41 DEF. 129	160 TOT. 49 TOT. 153	AST. 66 AST. 113	PF 66 PF 102	0 DQ. 0 DQ. 1	30 STL. 21 STL. 38	112 TO 46 TO 66	14 BLK 7 BLK 23	PTS 171 PTS 297	9.8 AVG 4.1 AVG 6.6
YEAR 6-17 CHRI YEAR 99-00 COR YEAR 98-99 MICI YEAR 6-17 WEN YR 8-19 99-20	39 IS CAL GP 50 Y CAR GP 42 HAEL GP 45 DELL GP	RR - 6 MIN 1092 RR - 6 MIN 624 CART MIN 846	FGM 185 -4, 21. FGM 71 FGM 112 FGM 180 183	FGA 463 5 - TE FGA 216 ILLIA 1 FGA 306 - G- FGA 371 343	PCT400 EXAS PCT329 MS - PCT366 10, 23 PCT485 .534	3FG 31 3FG 5 6-6, 15 59 - 1	3FGA 92 3FGA 30 190 - 3FGA 64 DUKE 3FGA	PCT	FTM 91 FTM 24 PACUS FTM 58 FTM 89 112	106 FTA 32 SE FTA 77	.858 PCT750 PCT753 PCT795 .737	36 OFF. 8 OFF. 24	DEF. 41 DEF. 129 DEF. 220 266	160 TOT. 49 TOT. 153 TOT. 307 405	AST. 66 AST. 113 AST. 78 51	PF 152 162	DQ. 0 DQ. 1	30 STL. 21 STL. 38	112 TO 46 TO 66 TO 65 72	BLK 7 BLK 23 BLK 23	PTS 171 PTS 297 PTS 455 484	9.8 AVG 4.1 AVG 6.6 AVG 10.3 11.3
YEAR 6-17 CHRI YEAR 99-00 COR YEAR 98-99 WEAR 6-17 WEN YR 8-19	39 S CAI GP 50 S CAR GP 42 S CAR GP 45 S CAR GP 45 S CAR GP 45 S CAR GP 44 S C	RR - 6 MIN 1092 RR - 6 MIN 624 CART MIN 846 CART MIN 1110	FGM 185 -4, 21: FGM 71 ER-W/ FGM 112 ER JR. FGM 180	FGA 463 5 - TE FGA 216 ILLIA 1 FGA 306 1 - 6 - FGA 371	PCT400 EXAS PCT329 MS366 10, 24 PCT485	3FG 31 3FG 5 6-6, 15 3FG 15 3FG 6	3FGA 92 3FGA 30 190 - 3FGA 64 DUKE 3FGA 32 29 22	PCT167 SYA PCT234	FTM 91 FTM 24 PACUS FTM 58 FTM 89	106 FTA 32 SE FTA 77 FTA 112 152 111	.858 PCT750 PCT753 PCT795	36 OFF. 8 OFF. 24	124 DEF. 41 DEF. 129 DEF. 220	160 TOT. 49 TOT. 153	AST. 113 AST. 78	PF 102 PF 152	DQ. 0 DQ. 1	30 STL. 21 STL. 38	112 TO 46 TO 66	BLK 7 BLK 23 BLK 36 24	PTS 171 PTS 297 PTS 455	9.8 AVG 4.1 AVG 6.6 10.3 10.9

	00	8,0107	FORE	FO.	DOT		FRAN			FT*	DOT	055	Prr	TOT	AOT	DF.	DO.	CTI	70	D: '	DTO	
EAR	GP 70	MIN	FGM	FGA	PCT.	3FG	3FGA	PCT.		FTA	PCT.	OFF.	DEF.	TOT.	AST.	PF	DQ.	STL.	TO	BLK	PTS	AV
8-89	78 71	2333	365 292	768 598	.475	0	0	-	236 227	308 280	.766	152	369 328	521 465	90	234	2 6	21 38	190 123	41	966	12
9-90 D-91	71 79	2160 2273	318	649	.488 .490		0	-	124	280 178	.811 .697	137 167	319	400 486	145 126	243 167		32	113	34 15	811 760	11.
ภ-ยา -92	79 64	1471	208	445	.490	0	0	-	96	159	.604	93	231	486 324	87	131	0	32 22	75	10 14	760 512	9
-92 2-93	63	1253	141	343	.407	0	0	-	72	98	.735	83	150	233	83	154	1	20	62	10	354	5
2-33 3-94	42	780	98	191	.513	0	0		39	57	.684	43	109	152	57	83	Ö	8	50	8	235	5
)T		10270		2994	.475	0	0	_	<i>794</i>		.735		<i>1506</i>	2181		1012	9	141	613		<i>3638</i>	9
										,,,,,		0,0	1000	2.01	000	1012	٠	***	0.0		0000	
<i>lex</i> Ar	CAKI GP	<i>USU -</i> Min	FGM	<u>186 -</u> Fga	PCT.	IS A& 3FG	ANN 3FGA	PCT.	FTM	FTA	PCT.	OFF.	DEF.	TOT.	AST.	PF	DO.	STL.	TO	BLK	PTS	A۱
-22	41	1147	102	256	.398	42	126	.333	58	73	.795	33	115	148	165	106	2	71	57	15	304	7
yso	N CH	ANDL	ER -	7-1, 2.	3 5 - I	DOMI	NGUL	Z (C	A) HS	S												
AR	GP	MIN	FGM	FGA	PCT.	3FG		PCT.		FTA	PCT.	OFF.	DEF.	TOT.	AST.	PF	DQ.	STL.	TO	BLK	PTS	A۱
1-02	71	1389	151	304	.497	0	0	-	134	222	.604	114	229	343	54	179	1	28	99	93	436	- (
2-03	75	1827	257	484	.531	0	0	-	177	291	.608	169	345	514	76	220	3	37	135	106	691	6
3-04	35	782	67	158	.424	0	1	.000	79	118	.669	82	188	270	23	87	2	17	38	43	213	١
4-05 5-06	80 79	2189 2121	207 160	419 283	.494 .565	0	2	.000 .000	226 97	336 193	.673 .503	261 265	514 449	775 714	65 81	268 298	4 14	69 41	118 123	141 104	640 417	8
)-U0)T		8308	842	200 1648	.511	0		.000	713		.615	891	1725	2616		1052	2 4	192		487	2397	i
								_	7.10		1010	00,		2010	200	1002		102	0.0	101	2007	•
eiv (:ar	<i>MAP</i> GP	PELL Min	FGM	, 240 Fga	PCT.	3FG		PCT.	FTM	FTA	PCT.	OFF.	DEF.	TOT.	AST.	PF	DQ.	STL.	TO	BLK	PTS	A
6-67	19	179	40	89	.449	-	-	-	14	21	.667	-	-	38	12	31	0	-	-	-	94	L
ARE	RY CL	EMEN	IS - 6	-6, 21	15 - 0	HIO I	VESL	EYAN	ı													
AR	GP	MIN	FGM	FGA	PCT.	3FG	3FGA	PCT.	FTM	FTA	PCT.	OFF.	DEF.	TOT.	AST.	PF	DQ.	STL.	TO	BLK	PTS	A
6-67	60	986	186	444	.419	-	-	-	68	90	.756	-	-	201	39	143	1	-	-	-	440	Ī
7-68	78	1631	301	670	.449	-	-	-	123	170	.724	-	-	375	98	223	4	-	-	-	725	(
3-69	75	1444	235	628	.374	-	-	-	82	125	.656	-	-	318	125	163	1	-	-	-	552	-
OT	213	4061	722	1742	.414	-	-	-	273	385	.709			894	262	529	6				1717	8
	COF	IFI N -	C_2	100	000	2011	FAO	FFDI	MILE	uici	A.											
EAD	CD		,			,						ULL	DEE	TOT	AOT	nr	nn	ОТІ	TO	DIV	пто	۸۱
	GP 5	MIN	FGM	FGA	PCT.	3FG	3FGA	PCT.	FTM	FTA	PCT.		DEF.	TOT.	AST.	PF 1	DQ.	STL.	TO	BLK	PTS	
6-87	5	MIN 27	FGM 2	FGA 11	PCT. .182	3FG 0	3FGA	PCT. .000	FTM O			OFF.	DEF.	TOT. 5	AST.	PF 1	DQ. 0	STL. 2	TO	BLK O	PTS 4	
6-87	5 IY CO	MIN 27 LLINS	FGM 2	FGA 11 2, 175	PCT. .182 - NE	3FG 0	3FGA 1	PCT. .000	FTM 0	FTA O	PCT.	1	4	5	4	1	Ö	2	1	0	4	
EAR	5 <u>1y co</u> G P	MIN 27 <i>LLIN</i> S MIN	FGM 2 S - 6- FGM	FGA 11 2, 175 FGA	PCT. .182 - NE PCT.	3FG 0	3FGA	PCT. .000	FTM 0 TE FTM	FTA O	PCT.			5 TOT.	AST.	PF	DQ.				PTS	A\ O
6-87 //////// EAR 0-71	5 IY CO GP 55	MIN 27 LL/// MIN 478	FGM 2 S - 6- FGM 92	FGA 11 2, 175 FGA 214	PCT. .182 - NE PCT. .430	3FG 0 W M/ 3FG	3FGA 1	PCT. .000	FTM 0 TE FTM 35	FTA O FTA 45	PCT778	1	4	5 TOT. 54	4 AST. 60	PF 43	DQ.	2	1	0	PTS 219	A\ 4
6-87 //////// EAR D-71 I-72	5 IY CO GP 55 19	MIN 27 LL///\S MIN 478 134	FGM 2 - 6- FGM 92 26	FGA 11 2, 175 FGA 214 71	PCT. .182 - NE PCT. .430 .366	3FG 0 W M. 3FG -	3FGA 1	PCT. .000	FTM 0 TE FTM 35 10	FTA 0 45 11	PCT	1	4	TOT. 54 12	4 AST. 60 10	PF 43 11	DQ. 0	2	1	0	PTS 219 62	A\ 4
3-87 IMIM EAR 1-71 -72 OT	5 IY CO GP 55 19 74	MIN 27 LLINS MIN 478 134 612	FGM 2 6 - 6 - 7 FGM 92 26 118	FGA 11 2, 175 FGA 214 71 285	PCT. .182 5 - NE PCT. .430 .366 .414	3FG 3FG - -	3FGA 1 EXICO 3FGA	PCT000 STA PCT.	FTM 0 TE FTM 35 10 45	FTA O FTA 45	PCT778	1	4	5 TOT. 54	4 AST. 60	PF 43	DQ.	2	1	0	PTS 219	A'
6-87 IMM EAR 0-71 1-72 OT	5 IY CO GP 55 19	MIN 27 LLINS MIN 478 134 612	FGM 2 6 - 6 - 7 FGM 92 26 118	FGA 11 2, 175 FGA 214 71	PCT. .182 5 - NE PCT. .430 .366 .414	3FG 3FG - -	3FGA 1 EXICO 3FGA	PCT000 STA PCT	FTM 0 TE FTM 35 10 45	FTA 0 45 11	PCT	1	4	TOT. 54 12	4 AST. 60 10	PF 43 11	DQ. 0	2	1	0	PTS 219 62	A\ 4 3
6-87 IMIM EAR 1-71 -72 OT EAR	5 IY CO GP 55 19 74 E COL	MIN 27 LLINS MIN 478 134 612	FGM 2 S - 6-7 FGM 92 26 118	FGA 11 2, 175 FGA 214 71 285	PCT. .182 5 - NE PCT. .430 .366 .414 - NEW	3FG 0 3FG - - -	3FGA 1 EXICO 3FGA	PCT000 STA PCT	FTM 0 TE FTM 35 10 45	FTA 0 45 11 56	PCT. .778 .909 .804	OFF	DEF.	5 TOT. 54 12 66	AST. 60 10 70	PF 43 11 54	DQ. 0 0	STL	TO -	BLK	PTS 219 62 281	A\\ 4\\ 3\\ A\\
6-87 IMMM EAR 1-71 1-72 OT STEV EAR 6-87	5 IY CO GP 55 19 74 E COL GP 27	MIN 27 LLINS MIN 478 134 612 LTER MIN 473	FGM 2 FGM 92 26 118 - 6-3 FGM 49	FGA 11 2, 175 FGA 214 71 285 , 175 - FGA 142	PCT. .182 PCT. .430 .366 .414 - NEW PCT. .345	3FG 0 W M1 3FG - - - - - - - - - 0	3FGA 1 EXICO 3FGA (ICO 3 3FGA 9	PCT. .000 STA PCT. 	FTM 0 TE FTM 35 10 45 E FTM 33	FTA 45 11 56 FTA 39	PCT778 .909 .804 PCT846	0FF. 9	DEF. 33	5 TOT. 54 12 66 TOT. 42	4 AST. 60 10 70 AST. 94	PF 43 11 54 PF 38	DQ. 0 0 DQ. 0	STL. 19	TO 32	BLK 6	PTS 219 62 281 PTS 131	A\(3 \)
6-87 IMMM EAR 0-71 1-72 OT EAR 6-87 DAEQ EAR	5 IY CO GP 55 19 74 E COL GP 27	MIN 27 LLINS MIN 478 134 612 LTER MIN 473	FGM 2 FGM 92 26 118 - 6-3, FGM 49	FGA 11 2, 175 FGA 214 71 285 , 175 - FGA 142	PCT. .182 PCT. .430 .366 .414 - NEW PCT. .345	3FG 0 3FG - - - 7 MEX 3FG 0	3FGA 1 SFGA 3FGA 	PCT000 STA PCT STATI	FTM 0 TE FTM 35 10 45 FTM	FTA 45 11 56	PCT778 .909 .804	OFF.	DEF.	TOT. 54 12 66	AST. 60 10 70	PF 43 11 54	DQ. 0 0	STL.	TO	BLK	PTS 219 62 281	A\\ 4\\ 3\\ A\\ 4\\
6-87 IMMM EAR 0-71 1-72 OT EAR 6-87 DAEC EAR 2-13	5 IY CO. GP 55 19 74 E COL GP 27 QUAN GP 33	MIN 27 LLINS MIN 478 134 612 LTER MIN 473 COOL MIN 276	FGM 2 6 - 6-7 FGM 92 26 118 - 6-3, FGM 49 (- 6-7 FGM 30	FGA 11 2, 175 FGA 214 71 285 , 175 - FGA 142 FGA 108	PCT. .182 7 - NE PCT. .430 .366 .414 - NEW PCT. .345 7 - OH PCT. .278	3FG 0 3FG - - 3FG 0 1/0 \$3	3FGA 1 EXICO 3FGA 2 (ICO 3 3FGA 9 TATE 3FGA	PCT000 STA PCT PCT PCT.	FTM 0 TE FTM 35 10 45 E FTM 33	FTA 45 11 56 FTA 39	PCT778 .909 .804 PCT846	OFF. OFF. 9	DEF. 33	5 TOT. 54 12 66 TOT. 42	AST. 60 10 70 AST. 94	PF 38	DQ. 0 0 0 0	STL. 19	TO 32	BLK 6	PTS 219 62 281 PTS 131	A\\ 4\\ 3\\ A\\ 4\\
6-87 IMMM EAR 0-71 1-72 OT EAR 6-87 DAEC EAR 2-13 TYLE	5 IY CO. GP 55 19 74 E COL GP 27 QUAN GP 33	MIN 27 LLINS MIN 478 134 612 LTER MIN 473 COOL MIN 276	FGM 2 6 - 6-7 FGM 92 26 118 - 6-3, FGM 49 (- 6-7 FGM 30	FGA 11 2, 175 FGA 214 71 285 , 175 - FGA 142 FGA	PCT. .182 7 - NE PCT. .430 .366 .414 - NEW PCT. .345 7 - OH PCT. .278	3FG 0 3FG 0 15 15 15 15 15 15 15 15 15 15 15 15 15	3FGA 1 EXICO 3FGA 2 (ICO 3 3FGA 9 TATE 3FGA	PCT	FTM 0 TE FTM 35 10 45 E FTM 33 7	FTA 45 11 56 FTA 39	PCT778 .909 .804 PCT788	OFF. 9	DEF. 33	5 TOT. 54 12 66 TOT. 42 TOT. 43	AST. 94	PF 38	0	STL. 19	TO 32	BLK 6	PTS 219 62 281 PTS 131 PTS 82	A\ 4 3 3 4 4 4 4 4 4 4 4 4 4 4 4 4 4 4 4
IMIM EAR D-71 1-72 OT EAR 6-87 DAEQ EAR EAR	5 (IY CO) 6P (55 19 74 (F CO) 6P (27 27 (NAN) 6P (33 (R CO)	MIN 27 LLINS MIN 478 134 612 LTER MIN 473 COOD MIN 276 OK - &	FGM 2 6 - 6-7 FGM 92 26 118 - 6-3 FGM 49 FGM 30 FGM 30	FGA 11 11 22, 1775 FGA 214 71 285 FGA 142 FGA 108 FGA	PCT	3FG 0 3FG - - 3FG 0 1/0 \$3	SFGA 1 EXICO SFGA 3FGA 9 TATE 3FGA 61	PCT000 STA PCT PCT PCT.	FTM 0 TE FTM 35 10 45 E FTM 33	FTA 45 11 56 FTA 39	PCT778 .909 .804 PCT846	OFF. OFF. 9	DEF. 33	5 TOT. 54 12 66 TOT. 42	AST. 60 10 70 AST. 94	PF 43 11 54 PF 38	DQ. 0 0 0 0	STL. 19 STL. 2	TO 32	BLK 6 BLK 5	PTS 219 62 281 PTS 131	A\\ 4\\ 3\\ A\\ 4\\
IMMM EAR 1-71 -72 OT EAR 3-87 DAEQ EAR -13 YLE EAR -22	5 (IV CO) (F) (F) (F) (F) (F) (F) (F) (F) (F) (F	MIN 27 LLINS MIN 478 134 612 LTER 4 MIN 473 COOD MIN 276 DK - E MIN 200	FGM 2 FGM 92 26 118 -6-3, FGM 49 (1-6-FGM 30 30 3-8, 2 FGM 23	FGA 11 22, 1753 FGA 214 71 285 .1755 - FGA 108 FGA 38	PCT	3FG 0 3FG 0 15 3FG 0 15 3FG 0 15 3FG 0 15	3FGA 1 1 2 3FGA 9 2 3FGA 61 3FGA 61 3FGA 0	PCT	FTM 0 TE FTM 35 10 45 E FTM 33 FTM 7	FTA 45 11 56 FTA 39 FTA 9	PCT	OFF. 9	DEF. 33 DEF. 41	5 TOT. 54 12 66 TOT. 42 TOT. 43	AST. 60 10 70 AST. 94 AST. 9	PF 43 11 54 PF 13	DQ. 0 DQ. 0	2 STL STL. 19 STL. 2	TO 32 TO 9	BLK	PTS 219 62 281 131 PTS 82 PTS	A' A' A' A'
IMMM EAR 3-71 -72 OT ETEV EAR 6-87 -13 -14 EAR 1-13 -22	5 GP 55 19 74 E COL GP 27 NUAN GP 33 R COL GP 20	MIN 27 LLINS MIN 478 134 612 LTER 473 MIN 473 COOD MIN 276 DK - E MIN 200	FGM 2 6 - 6 FGM 92 26 118 - 63 FGM 49 (- 6 FGM 30 6 8 8 FGM 23 - 6 6 11	FGA 11 22, 1773 FGA 214 71 285 1775 - FGA 142 FGA 108 108 155 - 1 FGA 38	PCT182 5 - NE PCT430 .366 .414 - NEW PCT345 7 - OR PCT278 10 WA PCT605	3FG 0 3FG 0 3FG 0 3FG 0 3FG 0 15	3FGA 3FGA 3FGA 9 3FGA 61 3FGA 61	PCT	FTM 35 10 45 E FTM 33 FTM 7	FTA 45 11 56 FTA 39 FTA 32	PCT778 .909 .804 PCT846 PCT778 .656	OFF. 9 OFF. 2	DEF. 33 DEF. 41 DEF. 37	TOT. 54 12 66 TOT. 42 TOT. 43 TOT. 53	AST. 94 AST. 9 AST. 9	PF 43 11 54 PF 13 PF 28	DQ. 0 DQ. 0 DQ. 0	\$TL	TO 32 TO 9	BLK 6 BLK 4	PTS 219 62 281 131 PTS 82 PTS 67	A' A
6-87 IMMM EAR 10-71 1-72 10-75 1-72 10-75	5	MIN 27 LLINS MIN 478 134 612 LTER: MIN 473 COOD MIN 276 DK - E MIN 200	FGM 2 FGM 92 26 118 FGM 49 (-6-3) FGM 30 30 3-8, 2 FGM 23	FGA 11 22, 175 FGA 214 71 285 1755 - FGA 142 FGA 108 FGA 38	PCT. 182 PCT. 430 .366 .414 PCT. 345 PCT. 278 PCT. 605	3FG 0 3FG 0 3FG 0 3FG 0 3FG 0 15 3FG 15	3FGA 3FGA 3FGA 3FGA 3FGA 61 3FGA 3FGA	PCT	FTM 21 FTM 21 FTM 21	FTA 45 11 56 FTA 39 FTA 32 FTA	PCT	OFF. 9 OFF. 16	DEF. 33 DEF. 41 DEF. 37	TOT. 54 12 66 TOT. 42 TOT. 43 TOT. 53	AST. 9 AST. 3	PF 43 11 54 PF 13 PF 28 PF	DQ. 0 DQ. 0 DQ. 0	\$TL. 2 \$TL. 4	TO 32 TO 7	BLK 6 BLK 4	PTS 219 62 281 PTS 131 PTS 82 PTS 67	A' A' A' A' A' A'
6-87 IMMM EAR 6-971 1-72 OT ETEV EAR 6-87 0AEQ EAR 1-22 DAVE EAR EAR 2-83	5 GP 55 19 74 E COL GP 27 QUAN GP 33 R COL GP 20	MIN 27 LLINS MIN 478 134 612 LTER: MIN 473 COOD MIN 276 DK - E MIN 200 ZINE MIN 2496	FGM 2 FGM 92 26 118 FGM 49 FGM 30 FGM 30 FGM 23 FGM 44 FGM 44 FGM 457	FGA 11 22, 1753 FGA 214 71 285 FGA 142 FGA 142 FGA 38 FGA 38	PCT 182 PCT 4300 . 366 . 414 PCT 345 PCT 345 PCT 345 PCT 605 PCT 605 PCT 497	3FG 0 3FG 0 3FG 0 3FG 0 3FG 0 3FG 0	3FGA 61 3FGA 0 3FGA 2	PCT	FTM 21 FTM 232	FTA 45 11 56 FTA 39 FTA 32 FTA 322	PCT778 .909 .804 PCT778 .846 PCT778 .656	OFF. 2 OFF. 16	DEF. 33 DEF. 41 DEF. 474	TOT. 54 12 66 TOT. 42 TOT. 43 TOT. 717	AST. 94 AST. 3	PF 43 11 54 PF 13 PF 28	DQ. 0 DQ. 0 DQ. 0	2	TO 32 TO 7	BLK 6 BLK 4 BLK 109	PTS 219 62 281 131 PTS 82 PTS 67	A\\ 4\\ 3\\ 3\\ 4\\ 2\\ A\\ 14\\ 14\\ 14\\ 14\\ 14\\ 14\\ 14\
6-87 IMMM EAR 0-71 1-72 FOT EAR 6-87 DAEC EAR 1-22 DAVE EAR 2-83 3-84	5 GP 55 19 74 E COL GP 27 RUAN GP 33 R COL GP 20	MIN 27 LLINS MIN 478 134 612 LTER: MIN 473 COODI MIN 276 OK - E MIN 200 ZINE MIN 2496 2674	FGM 2 6 - 6-7 FGM 92 26 118 - 6-3, FGM 49 (7 - 6-6 30 13 - 6-11 FGM 49 7 - 6-11 7 - 6-11 7 - 6-11 7 - 6-11	FGA 11 2, 175 FGA 214 71 285 1775 FGA 142 FGA 108 FGA 38 FGA 38	PCT. 182 PCT. 4300 .366 .414 -NEM PCT. 345 PCT. 278 PCT. 605	3FG 0	3FGA 9 TATE 3FGA 61 3FGA 2 9	PCT	FTM 35 10 45 E FTM 33 3 FTM 21 FTM 232 231	FTA 45 11 56 FTA 39 FTA 32 22 275	PCT	OFF. 9 OFF. 2 OFF. 16	DEF. 33 DEF. 41 DEF. 474 406	5 TOT. 54 12 66 TOT. 42 TOT. 43 TOT. 53	AST. 94 AST. 3	PF 43 11 54 PF 13 PF 28 PF 242 227	DQ. 0 DQ. 0 DQ. 0	2 STL. 19 STL. 2 STL. 47 58	TO 32 TO 7 TO 228 175	BLK 6 BLK 4 BLK 109 120	PTS 219 62 281 131 PTS 82 PTS 67 PTS 1146 1004	A\\ 4\\ 3\\ 3\\ 4\\ 2\\ 14\\ 12\\ 12\\ 12\\ 12\\ 12\\
6-87 IMMM EAR 3-71 1-72 OT ETEV EAR 6-87 DAEG 7-13 TYLE EAR 1-22 DAVE EAR 2-83 3-84 4-85	5 GP 55 19 74 E COL GP 27 BUAN GP 33 8 COL GP 20	MIN 27 LLINS MIN 478 134 612 LTER 4 MIN 473 COOJ MIN 276 DK - E MIN 200 ZINE MIN 200	FGM 2 6 - 6-7 FGM 92 26 118 - 6-3 FGM 49 (- 6-6-7 FGM 30 6-8, 2 FGM 23 - 6-11 FGM 457 FGM 457	FGA 11 2, 175 FGA 214 71 285 FGA 142 FGA 108 FGA 38 FGA 108 FGA 108 FGA 214 FGA 38 FGA 38	PCT. 182 F - NE 430 .366 .414 PCT. 345 PCT. 278 PCT. 278 FCT. 497 .467 .486	3FG 0	3FGA 2 9 1 1 3FGA 2 9 1 1	PCT	FTM 35 10 45 E FTM 33 FTM 7 FTM 21 FTM 21 FTM 21 49	FTA 45 11 56 FTA 39 FTA 32 22 275 200	PCT778 .909 .804 PCT778 .846 PCT778 .656 PCT720 .840 .745	OFF. 9 OFF. 2 OFF. 16 OFF. 243 169 130	DEF. 33 DEF. 41 DEF. 37 DEF. 427 4406 292	TOT. 54 12 66 TOT. 42 TOT. 43 TOT. 53	AST. 9 AST. 3 AST. 3	PF 43 11 54 PF 13 PF 28 PF 242 227 189	DQ. 0 DQ. 0 DQ. 0 DQ. 4 3 2 2	2 STL STL. 19 STL. 4 STL. 4 STL. 47 58 32	TO 32 TO 7 TO 228 175 124	BLK 6 BLK 4 BLK 4	PTS 219 62 281 131 PTS 82 PTS 67 PTS 1146 11004 701	A\\ 4\\ 3\\ A\\\ 2\\ A\\\ 12\\ 8\\\ 12\\ 8\\\ 12\\ 8\\\ 12\\ 8\\\ 12\\ 8\\\ 12\\ 8\\\ 14\\ 12\\ 8\\\ 12\\ 8\\\ 14\\ 12\\ 8\\\ 12\\ 8\\\ 14\\ 12\\ 12\\ 8\\\ 14\\ 12\\ 12\\ 12\\ 12\\ 12\\ 12\\ 1
6-87 IMMM EAR 3-71 -72 OT ETEV EAR 6-87 DAEG EAR -13 YLE EAR -22 DAVE EAR 4-85 5-86	5 IY CO GP 55 19 74 E COL GP 27 QP 33 R COL GP 20 E COR GP 82 82 82 87	MIN 27 LLINS MIN 478 612 LTER 4 MIN 473 COOD MIN 276 MIN 200 ZINE MIN 2496 2496 24964 2062 1709	FGM 2 6 - 6-7 FGM 92 26 118 - 6-3, FGM 49 (- 6-6-7 FGM 30 6-8, 22 FGM 23 FGM 457 FGM 255	FGA 11 2, 175 FGA 214 71 285 175 175 168 168 175 175 175 175 175 175 175 17	PCT	3FG 0 3FG 0 3FG 0 3FG 0 3FG 0 15 3FG 0 15 3FG 0	3FGA 1 SFGA 9 TATE 3FGA 61 3FGA 2 9 3FGA 2 9 1 12	PCT	FTM 23 23 231 149 127	FTA 45 11 56 FTA 39 FTA 32 2275 2000 171	PCT	0FF. 9 0FF. 16 0FF. 18	DEF. 33 DEF. 41 DEF. 474 406 292 301	TOT. 54 12 66 TOT. 42 TOT. 43 TOT. 575 422 433	AST. 94 AST. 94 AST. 94 AST. 91 AST. 91 AST. 91 AST. 154 154 150 150	PF 43 11 54 PF 13 PF 28 PF 242 227 189 133	DQ. 0 DQ. 0 DQ. 0 DQ. 4 3 2 0 0	\$TL STL. 19 \$TL. 4 \$TL. 47 58 58 58 58 58 58 58 58 58 5	TO 32 TO 7 TO 228 175 124 104	BLK 6 BLK 4 BLK 4 BLK 4	PTS 131 PTS 82 PTS 67 PTS 67	A' A
6-87 IMMM EAR 3-71 -72 OT ETEV EAR 6-87 DAEC EAR 1-13 YLE EAR 1-22 DAVE EAR 4-85 5-86 6-87	5 IY CO GP 55 19 74 E COL GP 27 QUAN GP 33 R COL GP 20 F COR 82 82 82 82 82 87 82	MIN 27 LLINS MIN 478 134 612 LTER: MIN 276 MIN 200 ZINE MIN 2496 2674 2062 2087	FGM 2 6 - 6 FGM 922 26 118 - 6-3, FGM 49 (- 6 FGM 30 6-8, 2 FGM 23 FGM 457 385 276 275 285 294	FGA 11 22, 1775 FGA 214 71 285 FGA 142 FGA 108 FGA 38 FGA 920 824 568 519 619	PCT. 182 FOR PCT. 182 FOR PCT. 430 366 414 PCT. 278 FOR PCT. 278 FOR PCT. 278 FOR PCT. 497 467 4867 4867 491 475	3FG 0	3FGA 1 2 3FGA 61 3FGA 0 3FGA 2 9 1 12 5 5	PCT	FTM 21 PTM 21 PTM 21 PTM 21 PTM 295 PT	FTA 45 11 56 FTA 39 FTA 32 275 200 171 129	PCT778 .846 .778 .656 .840 .743 .736	OFF. 2 OFF. 2 OFF. 16 OFF. 243 169 130 132 199	DEF. 33 DEF. 41 DEF. 474 406 292 301 341	TOT. 54 12 66 TOT. 42 TOT. 43 TOT. 53 TOT. 717 575 422 423 540	AST. 94 AST. 3 AST. 154 AST. 154 AST. 202 140 150 209	PF 43 11 54 PF 38 PF 13 PF 28 PF 242 227 189 133 202	DQ. 0 DQ. 0 DQ. 4 3 2 0 1 1	\$TL. 2 \$TL. 4 \$TL. 47 581. 47 582 2838	TO 32 TO 9 TO 7 TO 124 104 114	BLK 6 BLK 5 BLK 4 BLK 109 120 64 53 87	PTS 219 62 281 131 PTS 82 PTS 67 PTS 1146 1004 7011 640 683	A' 2 3 3 3 A' 2 4 4 1 2 4 5 5 6 5 6 6 6 6 6 6 6 6 6 6 6 6 6 6 6
3-87 MMM 	5 IY CO GP 55 19 74 E COL GP 27 QP 33 R COL GP 20 E COR GP 82 82 82 87	MIN 27 LLINS MIN 478 612 LTER 4 MIN 473 COOD MIN 276 MIN 200 ZINE MIN 2496 2496 24964 2062 1709	FGM 2 6 - 6-7 FGM 92 26 118 - 6-3, FGM 49 (- 6-6-7 FGM 30 6-8, 22 FGM 23 FGM 457 FGM 255	FGA 11 2, 175 FGA 214 71 285 175 175 168 168 175 175 175 175 175 175 175 17	PCT	3FG 0 3FG 0 3FG 0 3FG 0 3FG 0 15 3FG 0 15 3FG 0	3FGA 1 SFGA 9 TATE 3FGA 61 3FGA 2 9 3FGA 2 9 1 12	PCT	FTM 23 23 231 149 127	FTA 45 11 56 FTA 39 FTA 32 2275 2000 171	PCT	0FF. 9 0FF. 16 0FF. 18	DEF. 33 DEF. 41 DEF. 474 406 292 301	TOT. 54 12 66 TOT. 42 TOT. 43 TOT. 575 422 433	AST. 94 AST. 94 AST. 94 AST. 91 AST. 91 AST. 91 AST. 154 154 150 150	PF 43 11 54 PF 13 PF 28 PF 242 227 189 133	DQ. 0 DQ. 0 DQ. 0 DQ. 4 3 2 0 0	\$TL STL. 19 \$TL. 4 \$TL. 47 58 58 58 58 58 58 58 58 58 5	TO 32 TO 7 TO 228 175 124 104	BLK 6 BLK 4 BLK 4 BLK 4	PTS 131 PTS 82 PTS 67 PTS 67	A\\ 4\\ 3\\ 3\\ 4\\ 2\\ 14\\ 12\\ 12\\ 12\\ 12\\ 12\\

JOE C					- MI.																	
YEAR 92-93	GP 5	MIN 34	FGM 4	FGA 9	PCT. .444	3FG 0	3FGA O	PCT.	FTM 3	FTA 4	PCT. .750	OFF. 2	DEF. O	TOT. 2	AST.	PF 9	DQ. 0	STL. 2	TO	BLK 1	PTS 11	AVG. 2.2
JAMA	L CR	AWFO)RD -	6-5 ,	190 -	MIC	HIGAI	V														
YEAR 00-01	GP 61	MIN 1050	FGM 107	FGA 304	PCT. .352	3FG 41	3FGA 117	PCT. .350	FTM 27	FTA 34	PCT. .794	OFF.	DEF. 80	TOT. 89	AST. 141	PF 68	DQ. O	STL. 43	TO 85	BLK 14	PTS 282	AVG. 4.6
01-02	23	481	89	187	.476	26	58	.448	10	13	.769	5	29	34	55	18	0	18	32	5	214	9.3
02-03	80	1992	334	808	.413	86	242	.355	104	129	.806	21	164	185	334	126	0	77	134	25	858	10.7
03-04 TOT	80 244	2811 6334	509 1039	1318 2617	.386 .397	165 318	521 938	.317 .339	200 341	240 416	.833 .820	46 81	237 510	283 591	405 935	161 373	0 0	111 249	193 444	29 73	1383 2737	17.3 11.2
EARL	CUR	ETON	- 6-9). <i>210</i>	- RO	BERT	MOR	RIS	(PA):	DET	ROIT	MER	CY									
YEAR 86-87	GP 43	MIN 1105	FGM 129	FGA 276	PCT. .467	3FG	3FGA	PCT. .000			PCT. .534	OFF. 113	DEF. 114	TOT. 227	AST. 70	PF 102	DQ.	STL. 15	TO 45	BLK 26	PTS 297	AVG. 6.9
EDDY										,,,		0			,,,	102	-			2.0	201	0.0
YEAR	GP	MIN	FGM	FGA	PCT.	3FG	3FGA		FTM	FTA	PCT.	OFF.	DEF.	TOT.	AST.	PF	DQ.	STL.	TO	BLK	PTS	AVG.
01-02 02-03	72 81	1150 1571	189 335	377 573	.501 .585	0	0	-	105 179	160 287	.656 .624	111 116	161 237	272 353	25 37	173 226	3	16 18	69 137	53 62	483 849	6.7 10.5
03-04	73	2154	417	840	.496	1		1.000	235	350	.671	143	308	451	68	258	11	24	177	83	1070	14.7
04-05	63	1808	393	790	.538	0	0	-	226	314	.720	116	222	338	37	202	4	21	163	58	1012	16.1
тот		6683	1334	2580	.517	1		1.000	745	1111	.671	486	928	1414	167	859	18	79	546	256	3414	11.8
QUIN Year	TIN D GP	MIN	Y - 6 - FGM	3, 18 FGA	<i>0 - S/</i> PCT.	an Fr 3fg	<i>ANCI</i> 3FGA		FTM	FTA	PCT.	OFF.	DEF.	TOT.	AST.	PF	DQ.	STL.	TO	BLK	PTS	AVG.
82-83	76	2081	470	1008	.466	5	25	.200	206	282	.730	87	173	260	280	248	7	72	205	10	1151	15.1
83-84 84-85	82 79	2449 2101	583 525	1229 1111	.474 .473	4 7	32 30	.125 .233	321 205	396 251	.811 .817	61 57	174 151	235 208	254 191	218 192	4 0	109 71	220 154	11 5	1491 1262	18.2 16.0
85-86	35	723	203	470	.432	Ó	8	.000	163	198	.823	20	48	68	67	86	0	22	67	5	569	16.3
TOT	272	7354	1781	3818	.466	16	95	.168	895	1127	.794	225	546	771	792	744	11	274	646	31	4473	16.4
KORN	IEL D. GP		- 6-9) - HU PCT.	NGAI		DOT	FTM	FTA	DOT	OFF	nrr	TOT	AOT	nr	nn	ОТІ	TO	nıv	DTO	AVO
YEAR 98-99	6P 50	MIN 902	FGM 109	FGA 243	.449	3FG	3FGA	PCT. .000	FTM 90	FTA 111	PCT. .811	OFF. 70	DEF. 103	TOT. 173	AST. 40	PF 88	DQ. 0	STL. 23	TO 48	BLK 17	PTS 308	AVG. 6.2
99-00	26	443	63	148	.426	0	3	.000	42	52	.808	22	51	73	16	49	0	13	31	2	168	6.5
TOT	76	1345	172	391	.440	0		.000	132	163	.810	92	154	246	56	137	0	36	79	19	476	6.3
ANTO				9, 24 Fga	5 - TL PCT.	EXAS 3FG	<i>EL-Pi</i> 3FGA		FTM	FTA	DOT	OFF	nrr	TOT	AOT	nr	nn	ОТІ	TO	nıv	DTO	AVG.
YEAR 03-04	GP 65	MIN 2032	FGM 220	540	.407	016	Jrua ()	P61.	FTM 139	FTA 181	PCT. .768	OFF. 158	DEF. 370	TOT. 528	AST. 123	PF 161	DQ.	STL. 29	TO 93	BLK 57	PTS 579	8.9
04-05	72	1843	193	419	.461	0	0	-	115	152	.757	152	276	428	80	147	Ö	27	96	41	501	7.0
TOT	137	3875	413	959	.431	0	0	-	254	333	.763	310	646	956	203	308	1	56	189	98	1080	7.9
CHAR										FT.1	DOT	055	DEF	707	107	D.F.	D0	071	70	DIII	DTO	4110
YEAR 88-89	GP 49	MIN 545	FGM 81	FGA 190	PCT. .426	3FG 4	3FGA 15	PCT. .267	FTM 19	FTA 26	PCT. .731	OFF. 47	DEF. 67	TOT. 114	AST. 31	PF 58	DQ.	STL. 11	TO 22	BLK 5	PTS 185	AVG. 3.8
89-90	53	429	58	158	.367	7	25	.280	7	8	.875	25	56	81	18	52	Ö	10	20	8	130	2.5
TOT	102	974	139	348	.399	11	40	.275	26	34	.765	72	123	195	49	110	1	21	42	13	315	3.1
DARR					- UCL																	
YEAR 86-87	GP 1	MIN 7	FGM O	FGA O	PCT.	3FG 0	3FGA 0	PCT.	FTM O	FTA O	PCT.	OFF.	DEF. 1	TOT. 1	AST.	PF 2	DQ. O	STL. O	TO	BLK O	PTS ()	AVG. 0.0
LUOL	DEN	G - 6:	9, 22	?O - D	UKE																	
YEAR	GP C1	MIN	FGM	FGA 645	PCT. .434	3FG	3FGA	PCT.	FTM 120	FTA	PCT. .741	OFF. 92	DEF. 230	TOT. 322	AST.	PF	DQ.	STL . 48	TO 118	BLK 27	PTS	AVG.
	61 78	1663 2604	280 442	954	.434	31 21	117 78	.265 .269	207	162 276	.750	92 127	389	522 516	135 147	98 128	0	48 72	105	50	711 1112	11.7 14.3
04-05 05-06		3071	630	1218	.517	1	7	.143	279	359	.777	148	431	579	204	167	1	97	153	48	1540	18.8
05-06 06-07	82			nnn	.479	8	22	.364	204	265	.770	136 80	258 215	394 295	155 94	117 85	1	57 60	120	29	1070	17.0 14.1
05-06 06-07 07-08	63	2128	429 265	896 501		0	าก	ΛUU	150											25	gan	
05-06 06-07			429 265 473	591 1014	.448 .466	8 32	20 83	.400 .386	152 252	191 330	.796 .764	131	381	512	143	129	0	66	72 134	25 61	690 1230	17.6
05-06 06-07 07-08 08-09 09-10 10-11	63 49 70 82	2128 1665 2651 3208	265 473 531	591 1014 1155	.448 .466 .460	32 115	83 333	.386 .345	252 253	330 336	.764 .753	131 116	381 360	512 476	143 230	129 162	0	66 78	134 156	61 48	1230 1430	17.6 17.4
05-06 06-07 07-08 08-09 09-10 10-11 11-12	63 49 70 82 54	2128 1665 2651 3208 2129	265 473 531 311	591 1014 1155 755	.448 .466 .460 .412	32 115 79	83 333 215	.386 .345 .367	252 253 127	330 336 165	.764 .753 .770	131 116 77	381 360 273	512 476 350	143 230 157	129 162 81	0	66 78 56	134 156 96	61 48 36	1230 1430 828	17.6 17.4 15.3
05-06 06-07 07-08 08-09 09-10 10-11	63 49 70 82	2128 1665 2651 3208	265 473 531	591 1014 1155	.448 .466 .460	32 115	83 333	.386 .345	252 253	330 336	.764 .753	131 116	381 360	512 476	143 230	129 162	0	66 78	134 156	61 48	1230 1430	17.6 17.4

	ar de	HULL		U, L	LU	וטטכ	IILNI	UNL	ırun													
EAR	GP	MIN	FGM	FGA	PCT.	3FG		PCT.			PCT.	OFF.	DEF.	TOT.	AST.	PF	DQ.	STL.	TO	BLK	PTS	AVG
-22	76	2743	774	1535	.504	50	142	.352	520	593	.877	56	336	392	374	178	1	68	181	24	2118	27.9
DERR	REK DI	CKE	'-6 -2	7, 220	o - Cl	NCIN	NATI															
EAR	GP	MIN	FGM	FGA	PCT.	3FG	3FGA	PCT.	FTM	FTA	PCT.	OFF.	DEF.	TOT.	AST.	PF	DQ.	STL.	TO	BLK	PTS	AVG
-78	25	220	27	68	.397	-	-	-	14	19	.737	15	33	48	10	27	0	4	23	2	68	2.7
OBY	<i>DIET</i>	RICK	- 6-1	1, 23l	D - SA	IN JO	SE Si	TATE														
EAR	GP	MIN	FGM	FGA	PCT.	3FG	3FGA		FTM	FTA	PCT.	OFF.	DEF.	TOT.	AST.	PF	DQ.	STL.	TO	BLK	PTS	AVG
9-80 :0-81	79 82	1830 1243	227 146	500 320	.454 .456	1 2	9 6	.111 .333	90 77	118 111	.763 .694	101 79	262 186	363 265	216 118	230 176	2	89 48	112 88	51 53	545 371	6.9 4.5
1-82	74	999	92	200	.460	Ō	1	.000	38	54	.704	63	125	188	87	131	1	49	44	30	222	3.0
OT	235	4072	465	1020	.456	3	16	.188	205	283	.724	243	573	816	421	537	4	186	244	134	1138	4.8
ACK	TE DII	IKINS	- 6-	5, 210) - VO	ORH	EES															
EAR	GP	MIN	FGM	FGA	PCT.	3FG	3FGA	PCT.	FTM		PCT.	OFF.	DEF.	TOT.	AST.	PF	DQ.	STL.	TO	BLK	PTS	AVE
-72	18	89	17	41	.415	-	-	-	11	20	.550	-	-	20	7	10	0	-	-	-	45	2.5
IYO I	DOSU	NMU	- 6-4	, 200	- ILL	INOI	S															
EAR	GP	MIN	FGM	FGA	PCT.	3FG		PCT.			PCT.	OFF.	DEF.	TOT.	AST.	PF	DQ.	STL.	TO	BLK	PTS	AVG
1-22	77	2110	278	535	.520	70	186	.376	53	78	.679	27	187	214	256	182	2	60	108	29	679	8.8
DEVO	N DO	TSON	- 6-2	2, 185	-KA	NSAS	S															
EAR	GP	MIN	FGM	FGA	PCT.	3FG	3FGA			FTA	PCT.	OFF.	DEF.	TOT.	AST.	PF	DQ.	STL.	TO	BLK	PTS	AVG
0-21 1-22	11 11	50 85	11 11	21 23	.524 .478	1 2	7 9	.143 .222	0 5	9	.556	2	3 8	5 9	7 15	3 11	0	4	0 5	0	23 29	2.1. 2.6
OT	22	135	22	44	.500	3		.188	5	9	.556	3	11	14	22	14	0	5	5	0	52	2.4
DVI	E DR	CW _	G. 2 1	QE _	I/AI D	лолі	en															
EAR	GP	MIN	FGM	FGA	PCT.	3FG	3FGA	PCT.	FTM	FTA	PCT.	OFF.	DEF.	TOT.	AST.	PF	DQ.	STL.	TO	BLK	PTS	AVG
0-01	48	1305	124	327	.379	40	105	.381	14	19	.737	12	57	69	185	99	1	32	68	3	302	6.3
CHAF	RLES I	וחווח	FY - <i>f</i>	i-2. 1	RN - I	WASH	IINGT	rnn														
EAR	GP	MIN	FGM	FGA	PCT.	3FG		PCT.	FTM	FTA	PCT.	OFF.	DEF.	TOT.	AST.	PF	DQ.	STL.	TO	BLK	PTS	AVG
8-79	43	684	45	125	.360	-	-	-	28	42	.667	25	61	86	116	82	0	32	64	1	118	2.7
CHRI	S DUI	HON -	6-1.	185 -	DUKI	E																
EAR	GP	MIN	FGM	FGA	PCT.	3FG	3FGA	PCT.	FTM	FTA	PCT.	OFF.	DEF.	TOT.	AST.	PF	DQ.	STL.	TO	BLK	PTS	AVG
4-05	82	2177	172	488	.352	94	265	.355	49	67			190	213	398	205	1				110	
5-06 6-07	74			FOO			070			67	.731	23						82	119	3	487	
		2155 1906	215	538 483	.400 .408	100 88	278	.360	117	143	.818	28	192	220	373	152	0	70	117	3	487 647	8.7
7-08	78 66	2155 1906 1490		538 483 344	.400 .408 .387	100 88 54	278 245 155														487	8.7 7.2
	78 66	1906	215 197 133	483	.408	88	245	.360 .359 .348	117 76	143 101	.818 .752	28 23	192 146	220 169 116	373 310	152 150	0	70 69	117 105	3 6	487 647 558	8.7 7.2 5.8
ОТ	78 66 300	1906 1490 7727	215 197 133 717	483 344 1853	.408 .387 .387	88 54 336	245 155	.360 .359 .348	117 76 65	143 101 80	.818 .752 .813	28 23 19	192 146 97	220 169 116	373 310 263	152 150 92	0 0 0	70 69 48	117 105 71	3 6 2	487 647 558 385	8.7 7.2 5.8
OT VIKE	78 66	1906 1490 7727	215 197 133 717	483 344 1853	.408 .387 .387	88 54 336	245 155	.360 .359 .348 .356	117 76 65	143 101 80	.818 .752 .813	28 23 19	192 146 97	220 169 116	373 310 263	152 150 92	0 0 0	70 69 48	117 105 71	3 6 2	487 647 558 385	8.7 7.2 5.8 6.9
<i>TOT</i> MIKE EAR 3-14	78 66 300 E DUN GP 82	1906 1490 7727 LEAV MIN 2584	215 197 133 717 Y - 6 - FGM 333	483 344 1853 9, 23 FGA 774	.408 .387 .387 20 - D PCT. .430	88 54 336 UKE 3FG 123	245 155 943 3FGA 324	.360 .359 .348 .356 PCT . .380	117 76 65 307 FTM 140	143 101 80 391 FTA 164	.818 .752 .813 .785 PCT. .854	28 23 19 93 OFF. 46	192 146 97 625 DEF. 299	220 169 116 718 TOT. 345	373 310 263 1344 AST. 186	152 150 92 599 PF 163	0 0 1 1 DQ.	70 69 48 269 STL. 64	117 105 71 412 TO 108	3 6 2 14 BLK 46	487 647 558 385 2077 PTS 929	8.7 7.2 5.8 6.9 AVG 11.3
OT MIKE EAR 3-14 1-15	78 66 300 EDUM GP 82 63	1906 1490 7727 LEAV MIN 2584 1838	215 197 133 717 Y - 6 - FGM 333 209	483 344 1853 9, 23 FGA 774 481	.408 .387 .387 20 - D PCT. .430 .435	88 54 336 UKE 3FG 123 107	245 155 943 3FGA 324 263	.360 .359 .348 .356 PCT. .380 .407	117 76 65 307 FTM 140 70	143 101 80 391 FTA 164 87	.818 .752 .813 .785 PCT. .854 .805	28 23 19 93 OFF. 46 28	192 146 97 625 DEF. 299 220	220 169 116 718 TOT. 345 248	373 310 263 1344 AST. 186 114	152 150 92 599 PF 163 123	0 0 1 1 0 0 0 0	70 69 48 269 STL. 64 39	117 105 71 412 TO 108 60	3 6 2 14 BLK 46 21	487 647 558 385 2077 PTS 929 595	8.7 7.2 5.8 6.9 11.3 9.4
MIKE EAR 3-14 1-15 5-16	78 66 300 E DUN GP 82	1906 1490 7727 LEAV MIN 2584	215 197 133 717 Y - 6 - FGM 333 209 77	483 344 1853 9, 23 FGA 774	.408 .387 .387 20 - D PCT. .430	88 54 336 UKE 3FG 123 107 39	245 155 943 3FGA 324	.360 .359 .348 .356 PCT. .380 .407 .394	117 76 65 307 FTM 140	143 101 80 391 FTA 164	.818 .752 .813 .785 PCT. .854	28 23 19 93 OFF. 46	192 146 97 625 DEF. 299	220 169 116 718 TOT. 345	373 310 263 1344 AST. 186	152 150 92 599 PF 163	0 0 1 1 DQ.	70 69 48 269 STL. 64	117 105 71 412 TO 108	3 6 2 14 BLK 46	487 647 558 385 2077 PTS 929	8.7 7.2 5.8 6.9 11.3 9.4 7.2
EAR 3-14 4-15 5-16 OT	78 66 300 DUM GP 82 63 31 176	1906 1490 7727 LEAV MIN 2584 1838 703 5125	215 197 133 717 Y - 6 - FGM 333 209 77 619	483 344 1853 9, 23 FGA 774 481 188 1443	.408 .387 .387 PCT. .430 .435 .410	88 54 336 UKE 3FG 123 107 39 269	245 155 943 3FGA 324 263 99 686	.360 .359 .348 .356 PCT. .380 .407 .394	117 76 65 307 FTM 140 70 29	143 101 80 391 FTA 164 87 37	.818 .752 .813 .785 PCT. .854 .805 .784	28 23 19 93 OFF. 46 28 8	192 146 97 625 DEF. 299 220 75	220 169 116 718 TOT. 345 248 83	373 310 263 1344 AST. 186 114 39	152 150 92 599 PF 163 123 66	0 0 1 1 0 0 0 0	70 69 48 269 STL. 64 39 14	117 105 71 412 TO 108 60 26	3 6 2 14 BLK 46 21 10	487 647 558 385 2077 PTS 929 595 222	8.7 7.2 5.8 6.9 11.3 9.4 7.2
TOT MIKE EAR 3-14 4-15 5-16 TOT	78 66 300 EDUNI GP 82 63 31 176	1906 1490 7727 MIN 2584 1838 703 5125	215 197 133 717 Y - 6- FGM 333 209 77 619	483 344 1853 9, 23 FGA 774 481 188 1443	.408 .387 .387 PCT. .430 .435 .410 .429	88 54 336 UKE 3FG 123 107 39 269	245 155 943 3FGA 324 263 99 686	.360 .359 .348 .356 .356 .207 .380 .407 .394 .392	117 76 65 307 FTM 140 70 29 239	143 101 80 391 FTA 164 87 37 288	.818 .752 .813 .785 PCT. .854 .805 .784 .830	28 23 19 93 OFF. 46 28 8	192 146 97 625 DEF. 299 220 75 594	220 169 116 718 TOT. 345 248 83 676	373 310 263 1344 AST. 186 114 39 339	152 150 92 599 PF 163 123 66 352	0 0 1 1 0 0 0	70 69 48 269 STL. 64 39 14 117	117 105 71 412 TO 108 60 26 194	3 6 2 14 BLK 46 21 10 77	487 647 558 385 2077 PTS 929 595 222 1746	8.7 7.2 5.8 6.9 11.3 9.4 7.2 9.9
MIKE EAR 3-14 4-15 5-16 OT KRIS EAR	78 66 300 DUM GP 82 63 31 176	1906 1490 7727 LEAV MIN 2584 1838 703 5125	215 197 133 717 Y - 6 - FGM 333 209 77 619	483 344 1853 9, 23 FGA 774 481 188 1443	.408 .387 .387 PCT. .430 .435 .410	88 54 336 UKE 3FG 123 107 39 269	245 155 943 3FGA 324 263 99 686	.360 .359 .348 .356 PCT. .380 .407 .394	117 76 65 307 FTM 140 70 29	143 101 80 391 FTA 164 87 37	.818 .752 .813 .785 PCT. .854 .805 .784	28 23 19 93 OFF. 46 28 8	192 146 97 625 DEF. 299 220 75	220 169 116 718 TOT. 345 248 83	373 310 263 1344 AST. 186 114 39	152 150 92 599 PF 163 123 66	0 0 1 1 0 0 0 0	70 69 48 269 STL. 64 39 14	117 105 71 412 TO 108 60 26	3 6 2 14 BLK 46 21 10	487 647 558 385 2077 PTS 929 595 222	8.7 7.2 5.8 6.9 AVG 11.3 9.4 7.2 9.9
OT MIKE EAR 3-14 1-15 5-16 OT (RIS EAR 7-18 3-19	78 66 300 GP 82 63 31 176 DUNI GP 52 46	1906 1490 7727 MIN 2584 1838 703 5125 V - 6- MIN 1525 1389	215 197 133 717 Y - 6- FGM 333 209 77 619 4, 20 FGM 286 215	483 344 1853 9, 23 FGA 774 481 188 1443 8 - P FGA 666 506	.408 .387 .387 PCT. .430 .435 .410 .429 PCT. .429 .425	88 54 336 UKE 3FG 123 107 39 269 DENC 3FG 43 34	245 155 943 3FGA 324 263 99 686 E 3FGA 134 96	.360 .359 .348 .356 PCT. .380 .407 .394 .392 PCT. .321 .354	117 76 65 307 FTM 140 70 29 239 FTM 84 55	143 101 80 391 FTA 164 87 37 288 FTA 114 69	.818 .752 .813 .785 PCT. .854 .805 .784 .830 PCT. .737 .797	28 23 19 93 OFF. 46 28 8 82 OFF. 24 19	192 146 97 625 DEF. 299 220 75 594 DEF. 197 168	220 169 116 718 TOT. 345 248 83 676 TOT. 221 187	373 310 263 1344 AST. 186 114 39 339 AST. 310 277	152 150 92 599 PF 163 123 66 352 PF 174 166	0 0 0 1 0 0 0 0 0	70 69 48 269 STL. 64 39 14 117 STL. 104 68	117 105 71 412 TO 108 60 26 194 TO 150 104	3 6 2 14	487 647 558 385 2077 PTS 929 595 222 1746 PTS 699 519	8.7 7.2 5.8 6.9 11.3 9.4 7.2 9.9 13.4 11.3
EAR 3-14 1-15 5-16 00 (CRIS) EAR 7-18 3-19 3-20	78 66 300 GP 82 63 31 176 DUNI GP 52 46 51	1906 1490 7727 LEAV MIN 2584 1838 703 5125 V - 6- MIN 1525 1389 1269	215 197 133 717 Y - 6- FGM 333 209 77 619 4, 20 286 215 152	483 344 1853 9, 23 FGA 774 481 188 1443 8 - P FGA 666 506 342	408 .387 .387 PCT. .430 .435 .410 .429 PCT. .429 .425 .444	88 54 336 UKE 3FG 123 107 39 269 DENC 3FG 43 34 29	245 155 943 3FGA 324 263 99 686 E 3FGA 134 96 112	.360 .359 .348 .356 PCT. .380 .407 .394 .392 PCT. .321 .354 .259	117 76 65 307 FTM 140 70 29 239 FTM 84 55 40	143 101 80 391 FTA 164 87 37 288 FTA 114 69 54	.818 .752 .813 .785 PCT. .854 .805 .784 .830 PCT. .737 .797 .741	28 23 19 93 OFF. 46 28 8 82 OFF. 24 19 23	192 146 97 625 DEF. 299 220 75 594 DEF. 197 168 163	220 169 116 718 TOT. 345 248 83 676 TOT. 221 187 186	373 310 263 1344 AST. 186 114 39 339 AST. 310 277 173	152 150 92 599 PF 163 123 66 352 PF 174 166 158	0 0 0 1 DQ. 0 0 0	70 69 48 269 STL. 64 39 14 117 STL. 104 68 101	117 105 71 412 108 60 26 194 150 104 68	3 6 2 14	487 647 558 385 2077 PTS 929 595 222 1746 PTS 699 519 373	8.7 7.2 5.8 6.9 11.3 9.4 7.2 9.9 13.4 11.3 7.3
MIKE EAR 3-14 1-15 5-16 OT (RIS EAR 7-18 3-19 3-20 OT	78 66 300 GP 82 63 31 176 DUNI GP 52 46 51 227	1906 1490 7727 MIN 2584 1838 703 5125 V - 6- MIN 1525 1389 1269 5516	215 197 133 717 Y - 6 - FGM 333 209 77 619 4, 20 FGM 286 215 152 771	483 344 1853 9, 23 FGA 774 481 188 1443 8 - P FGA 666 506 342 1827	.408 .387 .387 .00 - D PCT. .430 .410 .429 PCT. .429 .425 .444 .422	88 54 336 UKE 123 107 39 269 DENC 43 34 29 127	245 155 943 324 263 99 686 E 3FGA 134 96 112 415	.360 .359 .348 .356 PCT. .380 .407 .394 .392 PCT. .321 .354 .259 .306	117 76 65 307 FTM 140 70 29 239 FTM 84 55 40 215	143 101 80 391 FTA 164 87 37 288 FTA 114 69	.818 .752 .813 .785 PCT. .854 .805 .784 .830 PCT. .737 .797	28 23 19 93 OFF. 46 28 8 82 OFF. 24 19	192 146 97 625 DEF. 299 220 75 594 DEF. 197 168	220 169 116 718 TOT. 345 248 83 676 TOT. 221 187	373 310 263 1344 AST. 186 114 39 339 AST. 310 277	152 150 92 599 PF 163 123 66 352 PF 174 166	0 0 0 1 0 0 0 0 0	70 69 48 269 STL. 64 39 14 117 STL. 104 68	117 105 71 412 TO 108 60 26 194 TO 150 104	3 6 2 14	487 647 558 385 2077 PTS 929 595 222 1746 PTS 699 519	8.7 7.2 5.8 6.9 11.3 9.4 7.2 9.9 13.4 11.3 7.3
MIKE EAR 3-14 1-15 5-16 007 (RIS EAR 1-18 3-19 3-20 07	78 666 300 F DUNN 6P 82 63 31 176 DUNN 6P 52 46 51 227	1906 1490 7727 MIN 2584 1838 703 5125 V - 6- MIN 1525 1389 1259 5516	215 197 133 717 Y - 6- FGM 333 209 77 619 44, 20 FGM 286 215 152 771	483 344 1853 9, 23 FGA 481 188 1443 8 - P FGA 666 506 342 1827	.408 .387 .387 .70 - D PCT. .430 .435 .410 .429 .429 .425 .444 .422	88 54 336 UKE 123 107 39 269 DENC 43 34 29 127 OUIS	245 155 943 324 263 99 686 E 3FGA 134 96 112 415	.360 .359 .348 .356 PCT. .380 .407 .394 .392 PCT. .321 .354 .259 .306	117 76 65 307 FTM 140 70 29 239 FTM 84 55 40 215	143 101 80 391 FTA 164 87 37 288 FTA 69 54 296	.818 .752 .813 .785 PCT. .854 .805 .784 .830 PCT. .737 .797 .741 .726	28 23 19 93 OFF. 46 28 8 82 OFF. 24 19 23 90	192 146 97 625 DEF. 299 220 75 594 DEF. 197 168 163 670	220 169 116 718 TOT. 345 248 83 676 TOT. 221 187 186 760	373 310 263 1344 AST. 186 114 39 339 AST. 310 277 173 948	152 150 92 599 PF 163 123 66 352 PF 174 166 158 675	0 0 1 0 0 0 0 0 0	70 69 48 269 STL 64 39 14 117 STL 104 68 101 351	117 105 71 412 108 60 26 194 150 150 104 68 411	3 6 2 14 BLK 46 21 10 77	487 647 558 385 2077 PTS 929 595 222 1746 PTS 699 519 373 1884	8.7 7.2 5.8 6.9 AVG 11.3 9.4 7.2 9.9 AVG 13.4 11.3 7.3 8.3
MIKE EAR 3-14 4-15 5-16 OT KRIS EAR 7-18 3-19 3-20 TOT EAR	78 66 300 GP 82 63 31 176 DUNI GP 52 46 51 227	1906 1490 7727 MIN 2584 1838 703 5125 V - 6- MIN 1525 1389 1269 5516	215 197 133 717 Y - 6 - FGM 333 209 77 619 4, 20 FGM 286 215 152 771	483 344 1853 9, 23 FGA 774 481 188 1443 8 - P FGA 666 506 342 1827	.408 .387 .387 .70 - D PCT. .430 .435 .410 .429 .429 .425 .444 .422	88 54 336 UKE 123 107 39 269 DENC 43 34 29 127	245 155 943 324 263 99 686 E 3FGA 134 96 112 415	.360 .359 .348 .356 PCT. .380 .407 .394 .392 PCT. .321 .354 .259 .306	117 76 65 307 FTM 140 70 29 239 FTM 84 55 40 215	143 101 80 391 FTA 164 87 37 288 FTA 69 54 296	.818 .752 .813 .785 PCT. .854 .805 .784 .830 PCT. .737 .797 .741 .726	28 23 19 93 OFF. 46 28 8 82 OFF. 24 19 23	192 146 97 625 DEF. 299 220 75 594 DEF. 197 168 163 670	220 169 116 718 TOT. 345 248 83 676 TOT. 221 187 186	373 310 263 1344 AST. 186 114 39 339 AST. 310 277 173 948	152 150 92 599 PF 163 123 66 352 PF 174 166 158	0 0 0 1 DQ. 0 0 0	70 69 48 269 STL. 64 39 14 117 STL. 104 68 101	117 105 71 412 108 60 26 194 150 104 68	3 6 2 14	487 647 558 385 2077 PTS 929 595 222 1746 PTS 699 519 373 1884	8.7 7.2 5.8 6.9 11.3 9.4 7.2 9.9 AVG 13.4 11.3 7.3 8.3
MIKE EAR 3-14 4-15 5-16 OT EAR 7-18 3-19 9-20 OT BONA EAR 3-04	78 66 300 GP 82 63 31 176 DUNI GP 52 46 51 227 ALD D GP 47	1906 1490 7727 MIN 2584 1838 703 5125 V - 6- MIN 1525 1269 5516 UPRE MIN 893	215 197 133 717 Y - 6- F6M 333 209 77 619 4, 20 286 215 215 25 152 771 E - 6 F6M	483 344 1853 9, 23 FGA 774 481 188 1443 8 - P. FGA 666 506 342 1827 7-7, 20 FGA 282	.408 .387 .387 .70 - D PCT. .430 .435 .410 .429 PCT. .429 .425 .444 .422 .425 .444 .422 .394	88 54 336 54 376 123 107 39 269 DENC 43 34 29 127 OUIS 3FG 4	245 155 943 3FGA 324 263 99 686 E 3FGA 134 96 112 415 MANA 9	.360 .359 .348 .356 .356 .380 .407 .394 .392 .364 .259 .306 .374 .444	117 76 65 307 FTM 140 70 29 239 FTM 84 55 40 215 TE FTM	143 101 80 391 FTA 164 87 37 288 FTA 149 54 296	.818 .752 .813 .785 PCT. .854 .805 .784 .830 PCT. .737 .797 .741 .726	28 23 19 93 OFF. 46 28 8 8 22 OFF. 24 19 23 90	192 146 97 625 DEF. 299 220 75 594 DEF. 168 163 670	220 169 116 718 TOT. 345 248 83 676 TOT. 221 187 186 760	373 310 263 1344 AST. 186 114 39 3339 AST. 310 277 173 948	152 150 92 599 PF 163 123 66 3 52 PF 174 166 158 675	0 0 0 1 0 0 0 0 0 0	70 69 48 269 STL 64 39 14 117 STL 104 68 101 351	117 105 71 412 108 60 26 194 150 104 68 411	3 6 2 14 8 8 46 46 21 10 77 8 8 17 10 10 10	487 647 558 385 2077 PTS 929 595 222 1746 PTS 699 519 373 1884	8.7 7.2 5.8 6.9 AVG 11.3 9.4 7.2 9.9 AVG 13.4 11.3 7.3 8.3
MIKE EAR 3-14 4-15 5-16 OT EAR 7-18 3-19 9-20 OT BONA EAR 3-04	78 666 300 GP 82 63 31 176 DUNN GP 52 46 51 227 ALD D GP	1906 1490 7727 MIN 2584 1838 703 5125 V - 6- MIN 1525 1269 5516 UPRE MIN 893	215 197 133 717 Y - 6- F6M 333 209 77 619 4, 20 286 215 215 25 152 771 E - 6 F6M	483 344 1853 9, 23 FGA 774 481 188 1443 8 - P. FGA 666 506 342 1827 7-7, 20 FGA 282	.408 .387 .387 .70 - D PCT. .430 .435 .410 .429 PCT. .429 .425 .444 .422 .425 .444 .422 .394	88 54 336 UKE 3FG 123 107 39 269 DENC 43 34 29 127 OUIS 3FG 4	245 155 943 3F6A 324 263 99 686 E 3F6A 134 91 112 415 1415 1415 9 7F6A 9	.360 .359 .348 .356 .380 .407 .394 .392 .354 .259 .306 .37/ .444	117 76 65 307 FTM 140 70 29 239 FTM 84 55 40 215 TE FTM	143 101 80 391 FTA 164 87 37 288 FTA 114 69 54 296	.818 .752 .813 .785 PCT. .854 .805 .784 .830 PCT. .737 .741 .726	28 23 19 93 OFF. 46 28 8 8 22 OFF. 24 19 23 90	192 146 97 625 DEF. 299 220 75 594 DEF. 168 163 670	220 169 116 718 TOT. 345 248 83 676 TOT. 221 187 186 760	373 310 263 1344 AST. 186 114 39 3339 AST. 310 277 173 948	152 150 92 599 PF 163 123 66 3 52 PF 174 166 158 675	0 0 0 1 0 0 0 0 0 0	70 69 48 269 STL 64 39 14 117 STL 104 68 101 351	117 105 71 412 108 60 26 194 150 104 68 411	3 6 2 14 8 8 46 46 21 10 77 8 8 17 10 10 10	487 647 558 385 2077 PTS 929 595 222 1746 PTS 699 519 373 1884	6.2

YEAR	E S ED Gp	MIN	FGM	FGA	PCT.	3FG	3FGA		FTM	FTA	PCT.	OFF.	DEF.	TOT.	AST.	PF	DQ.	STL.	TO	BLK	PTS	AVG
95-96	28	274	41	110	.373	0	0	-	16	26	.615	15	25	40	11	61	1	1	21	9	98	3.5
	LID EL								FTM	FTA	DOT	OFF	DEE	TOT	AOT	DF	DO.	OTI	TO	DIV	DTO	AVO
EAR 10-01	GP 50	MIN 936	FGM 115	FGA 311	PCT. .370	3FG 28	3FGA 84	PCT. .333	FTM 56	FTA 72	PCT. .778	OFF. 21	DEF. 60	TOT. 81	AST. 145	PF 99	DQ. O	STL. 48	TO 54	BLK 2	PTS 314	AVG 6.3
	S ENU																					
YEAR 84-85	GP 3	MIN 3	FGM 1	FGA 2	PCT. .500	3FG 0	3FGA 0	PCT.	FTM O	FTA O	PCT.	OFF.	DEF.	TOT. 2	AST.	PF 1	DQ. O	STL.	TO	BLK O	PTS 2	AVG 0.7
										Ü			Ċ	-	Ü		Ü		Ċ	Ü	-	0.7
) ENG								FTM	FTA	DOT	OFF	nrr	TOT	AOT	nr	DO.	ОТІ	TO	DI I/	DTO	AVC
/EAR 92-93	GP 6	MIN 31	FGM 3	FGA 10	PCT. .300	3FG 0	3FGA 3	PCT. .000	FTM O	FTA 2	PCT. .000	OFF. 2	DEF. 4	TOT. 6	AST.	PF 5	DQ. O	STL. 3	TO 4	BLK 2	PTS 6	AVG 1.0
33-94	36	419	56	129	.434	8	17	.471	10	21	.476	9	36	45	38	61	Ö	8	36	10	130	3.6
TOT	42	450	59	139	.424	8	20	.400	10	23	.435	11	40	51	39	66	0	11	40	12	136	3.2
KEITI	H ERI	CKSO	N - 6	·5, 19	15 - U	CLA																
EAR	GP	MIN	FGM	FGA	PCT.	3FG	3FGA	PCT.	FTM	FTA	PCT.	OFF.	DEF.	TOT.	AST.	PF	DQ.	STL.	TO	BLK	PTS	AVG
66-67 67-68	76 78	1454 2257	235 377	641 940	.367 .401	-	-		117 194	159 257	.736 .755		-	339 423	119 267	199 276	2 15	-		-	587 948	7.7 12.2
TOT	154	3711	612	1581	.387	-	-	-	<i>311</i>	416	.748	-	-	762	<i>386</i>	475	17	-	-	-	<i>1535</i>	10.0
KAY	FELDI	SR - 5	-9. 1 <i>i</i>	76 - O	AKLA	IND																
/EAR	GP	MIN	FGM	FGA	PCT.	3FG	3FGA		FTM	FTA	PCT.	OFF.	DEF.	TOT.	AST.	PF	DQ.	STL.	TO	BLK	PTS	AVG
7-18	14	134	20	66	.303	4	18	.222	11	12	.917	1	13	14	20	11	0	3	15	1	55	3.9
	TIAN																			B111		****
/EAR 5-16	GP 31	MIN 321	FGM 40	FGA 72	PCT. .556	3FG 0	3FGA 4	PCT. .000	FTM 25	FTA 35	PCT. .714	OFF. 30	DEF. 72	TOT. 102	AST. 26	PF 31	DQ. O	STL. 6	TO 13	BLK 13	PTS 31	AVG 3.4
6-17	66	1040	128	221	.579	Ö	Ö	-	60	93	.645	124	187	311	40	110	1	25	33	17	316	4.8
7-18	55	977	127	215	.591	0	2	.000	54	81	.667	83	150	233	55	104	0	16	54	11	308	5.6
18-19 In on	60	746	95	179 54	.531	0	4	.000	50 18	73 23	.685 .783	79 55	139 47	218 102	37 16	69 34	0	11 10	33 18	7 2	240	4.0 3.9
19-20 20-21	22 18	386 84	34 7	13	.630 .538	0	2	.000	9	16	.563	10	16	26	9	34 10	0	4	4	0	86 23	1.3
TOT		3554	431	754	.572	0		.000	216	321	.673	381	611	992	183	358	1	72	155	50	1078	4.3
ERIC	FERN	STEN	I - 6 -1	0, 20	15 - S	AN FI	RANC															
/EAR /5-76	GP 33	MIN 259	FGM 33	FGA 84	PCT. .393	3FG	3FGA	PCT.	FTM 26	FTA 37	PCT. .703	OFF. 25	DEF. 44	TOT. 69	AST. 19	PF 20	DQ. O	STL. 7	TO	BLK 14	PTS 92	AVG 2.8
76-77	5 5	61	3	15	.200	-	-		8	ان 11	.703	20 9	7	16	6	9	0	1		3	14	2.8
TOT	38	320	36	99	.364	-	-	-	34	48	.708	34	51	85	25	29	O	8	-	17	106	2.8
MAR	CUS F	IZER	- 6-8	. 260	1 - 10 1	WA ST	TATE															
EAR	GP	MIN	FGM	FGA	PCT.	3FG	3FGA	PCT.	FTM	FTA	PCT.	OFF.	DEF.	TOT.	AST.	PF	DQ.	STL.	TO	BLK	PTS	AVG
10-01	72	1580	278	646	.430 .438	10	39 41	.256 .171	117 189	161 283	.727 .668	76 128	237 299	313 427	76 120	175 186	0 1	30 49	124 131	19 24	683 938	9.5 12.3
		1063	271					.1/1	100				200	461				40				
01-02 02-03	76 38	1963 809	371 178	848 383	.465	7 1	6	.167	88	134	.657	80	136	216	48	89	0	14	57	17	445	11.7
01-02 02-03 03-04	76 38 46	809 738	178 134	383 350	.465 .383	1 2	6 17	.118	90	120	.657 .750	80 61	141	202	43	97	0	16	57 51	17 8	445 360	11.7 7.8
)1-02)2-03)3-04	76 38 46	809	178 134	383	.465	1	6 17				.657	80						16	57	17	445	11.7
01-02 02-03 03-04 GREG	76 38 46 232 G FOS	809 738 5090 TER -	178 134 961 6-11,	383 350 2227 250	.465 .383 .432 - UCL	1 2 20 A; TE	6 17 103 XAS 1	.118 .194 EL-P /	90 484 1SO	120 698	.657 .750 .693	80 61 345	141 813	202 1158	43 287	97 547	0 1	16 109	57 51 363	17 8 68	445 360 2426	11.7 7.8 10.5
01-02 02-03 03-04 107 Gre Vear	76 38 46 232	809 738 5090	178 134 961	383 350 2227	.465 .383 .432	1 2 20	6 17 103	.118 .194	90 484	120	.657 .750	80 61	141	202	43	97	0	16	57 51	17 8	445 360	11.7 7.8
01-02 02-03 03-04 "OT GREG "EAR 04-95	76 38 46 232 G FOS GP 17	809 738 5090 TER - MIN 299	178 134 961 6-11, FGM 41	383 350 2227 250 FGA 86	.465 .383 .432 - UCL PCT. .477	2 20 A; TE 3FG 0	6 17 103 Exas 3Fga 0	.118 .194 EL-P /	90 484 150 FTM	120 698 FTA	.657 .750 .693 PCT.	80 61 345 OFF.	141 813 DEF.	202 <i>1158</i> Tot.	43 287 AST .	97 547 PF	0 1 DQ.	16 109 STL.	57 51 363 TO	17 8 68	445 360 2426 PTS	11.7 7.8 10.5
01-02 02-03 03-04 TOT GREG YEAR 04-95 IIM F YEAR	76 38 46 232 G FOS GP 17	809 738 5090 TER - MIN 299 6-10,	178 134 961 6-11, FGM 41 230 FGM	383 350 2227 250 FGA 86 - SOU FGA	.465 .383 .432 - UCL PCT. .477 ITH C.	1 2 20 A; TE 3FG 0	6 17 103 EXAS A 3FGA 0	.118 .194 EL-P) PCT.	90 484 4SO FTM 22	120 698 FTA 31	.657 .750 .693 PCT. .710	80 61 345 OFF. 18	141 813 DEF.	202 1158 TOT. 54	43 287 AST. 16	97 547 PF 54	DQ. 0	16 109 STL.	57 51 363 TO	17 8 68	445 360 2426 PTS 104	11.7 7.8 10.5 AVG 6.1
01-02 02-03 03-04 107 GREG (EAR 94-95 (EAR ('0-71	76 38 46 232 G FOS GP 17 FOX – 6 GP 82	809 738 5090 TER - MIN 299 6-10, MIN 1628	178 134 961 6-11, FGM 41 230 FGM 280	383 350 2227 250 FGA 86 - SOU FGA 611	.465 .383 .432 - UCL PCT. .477 PCT. .458	1 2 20 A; TE 3FG 0 AROL 3FG	6 17 103 EXAS A 3FGA 0	.118 .194 EL-P) PCT.	90 484 4SO FTM 22 FTM 239	120 698 FTA 31	.657 .750 .693 PCT. .710	80 61 345 OFF. 18	141 813 DEF. 36	202 1158 TOT. 54 TOT. 598	43 287 AST. 16 AST. 196	97 547 PF 54	0 1 DQ. 0	16 109 STL. 2	57 51 363 TO 17	17 8 68 BLK 8	445 360 2426 PTS 104 PTS 799	11.7 7.8 10.5 AVG 6.1
01-02 02-03 03-04 TOT GREG YEAR 04-95 IIM F YEAR	76 38 46 232 G FOS GP 17 FOX – 6 82 10	809 738 5090 TER - MIN 299 6-10,	178 134 961 6-11, FGM 41 230 FGM	383 350 2227 250 FGA 86 - SOU FGA	.465 .383 .432 - UCL PCT. .477 ITH C.	1 2 20 A; TE 3FG 0	6 17 103 EXAS A 3FGA 0	.118 .194 EL-P) PCT.	90 484 4SO FTM 22	120 698 FTA 31 FTA 321 28	.657 .750 .693 PCT. .710	80 61 345 OFF. 18	141 813 DEF. 36	202 1158 TOT. 54	43 287 AST. 16	97 547 PF 54 PF 213 21	DQ. 0	16 109 STL. 2	57 51 363 TO 17	17 8 68 BLK 8	445 360 2426 PTS 104	11.7 7.8 10.5 AVG 6.1
11-02 12-03 13-04 TOT GREG (EAR 14-95 (IM) F (EAR 0-71 11-72 (TOT	76 38 46 232 G FOS GP 17 FOX – 6 GP 82 10 92	809 738 5090 TER - MIN 299 6-10, MIN 1628 133 1761	178 134 961 6-11, FGM 41 230 FGM 280 20 300	383 350 2227 250 FGA 86 - SOU FGA 611 53 664	.465 .383 .432 — UCL PCT. .477 PCT. .458 .377 .452	1 2 20 20 A; TE 3FG 0 3FG	6 17 103 3FGA 0 1NA 3FGA	.118 .194 EL-P/ PCT.	90 484 4SO FTM 22 FTM 239 20 259	120 698 FTA 31 FTA 321 28	.657 .750 .693 PCT. .710	80 61 345 OFF. 18	141 813 DEF. 36	202 1158 TOT. 54 TOT. 598 54	43 287 AST. 16 AST. 196 6	97 547 PF 54 PF 213 21	DQ. 0	16 109 STL. 2	57 51 363 TO 17	17 8 68 BLK 8	445 360 2426 PTS 104 PTS 799 60	11.7 7.8 10.5 AVG 6.1 AVG 9.7 6.0
11-02 12-03 13-04 16 T 16 T 16 T 16 T 16 T 16 T 16 T 16 T	76 38 46 232 G FOS GP 17 FOX - 6 6P 82 10 92 MER F1 GP	809 738 5090 TER - MIN 299 6-10, MIN 1628 133 1761 REDE	178 134 961 6-11, FGM 41 230 FGM 280 20 300	383 350 2227 250 FGA 86 - SOU FGA 611 53 664 6-2, 7	.465 .383 .432 - UCL PCT. .477 PCT. .458 .377 .452 195 - PCT.	1 2 20 A; TE 3FG 0 SFG 3FG 3FG 3FG	6 17 103 3FGA 0 1NA 3FGA - - - - - - - - 3FGA 3FGA	.118 .194 EL-P) PCT. PCT. 	90 484 4SO FTM 22 FTM 239 20 259 NG FTM	FTA 321 28 349	.657 .750 .693 PCT. .710 PCT. .745 .714 .742	80 61 345 OFF. 18	DEF. 36 DEF DEF DEF.	TOT. 598 54 652	43 287 AST. 16 AST. 196 6 202	97 547 PF 54 PF 213 21 234	DQ. 0 0 0 0	16 109 STL. 2 STL	57 51 363 TO 17	17 8 68 BLK 8	445 360 2426 PTS 104 PTS 799 60 859	11.7 7.8 10.5 AVG 6.1 AVG 9.7 6.0 9.3
11-02 12-03 13-04 16 T 16 T 16 T 16 T 16 T 16 T 16 T 16 T	76 38 46 232 G FOS GP 17 FOX - GP 82 10 92	809 738 5090 TER - MIN 299 6-10, MIN 1628 133 1761	178 134 961 6-11, FGM 41 230 FGM 280 20 300	383 350 2227 250 FGA 86 - SOU FGA 611 53 664	.465 .383 .432 - UCL PCT. .477 ITH C. PCT. .458 .377 .452	1 2 20 20 A; TE 3FG 0 AROL 5FG	6 17 103 3FGA 0 1NA 3FGA - - - - - - - - 3FGA 3FGA	.118 .194 PCT PCT	90 484 4SO FTM 22 FTM 239 20 259	FTA 321 28 349	.657 .750 .693 PCT. .710 PCT. .745 .714 .742	80 61 345 OFF. 18	141 813 DEF. 36	TOT. 598 54 652	43 287 AST. 16 AST. 196 6 202	97 547 PF 54 PF 213 21 234	0 1 0 0 0 0	16 109 STL. 2	57 51 363 TO 17	17 8 68 BLK - -	445 360 2426 PTS 104 PTS 799 60 859	11.7 7.8 10.5 AVG 6.1 AVG 9.7 6.0 9.3
11-02 12-03 13-04 100T EAR 4-95 EAR 0-71 11-72 100T	76 38 46 232 G FOS GP 17 FOX - 6 6P 82 10 92 MER F1 GP	809 738 5090 TER – MIN 299 6-10, MIN 1628 133 1761 REDE MIN 56	178 134 961 6-11, FGM 41 230 20 20 300 TTE - FGM 13	383 350 2227 250 66 86 - SOU FGA 611 53 664 6-2, 1 FGA 29	.465 .383 .432 - UCL PCT. .477 ITH C. .458 .377 .452 I95 - PCT. .448 E - 6-	1 2 20 20 A; TE 3FG 0 AROL 3FG BRIG 4 9, 23	6 17 103 3FGA 0 1 1 1 1 1 1 1 1 1 1 1 1 1 1 1 1 1 1	.118 .194 PCT	90 484 4SO FTM 22 FTM 239 20 259 NG FTM 2	FTA 31 S21 28 349 FTA 2	.657 .750 .693 PCT. .710 PCT. .744 .742 PCT. 1.000	80 61 345 OFF. 18	141 813 DEF. 36	TOT. 598 54 652	43 287 AST. 16 AST. 196 6 202	97 547 PF 54 PF 213 21 234	DQ. 0 0 0 0	16 109 STL. 2 STL	57 51 363 TO 17	17 8 68 BLK 8	445 360 2426 PTS 104 PTS 799 60 859	11.7 7.8 10.5 AVG 6.1 AVG 9.7 6.0 9.3
1-02 2-03 3-04 OT GREG EAR 4-95 LIMI 1-72 OT LIMI EAR 3-14	76 38 46 232 GFOS 6P 17 17 6P 22 10 92 MER FF 6P 8	809 738 5090 TER – MIN 299 6-10, MIN 1628 133 1761 REDE MIN 56	178 134 961 6-11, FGM 41 230 20 20 300 TTE - FGM 13	383 350 2227 FGA 86 - SOU FGA 611 53 664 FGA 29	.465 .383 .432 - UCL PCT. .477 ITH C. .458 .377 .452 I95 - PCT. .448 E - 6-	1 2 20 20 A; TE 3FG 0 AROL 3FG BRIG 4 9, 23	6 17 103 3FGA 0 1 1 1 1 1 1 1 1 1 1 1 1 1 1 1 1 1 1	.118 .194 PCT	90 484 4SO FTM 22 FTM 239 20 259 NG FTM 2	FTA 31 28 349 FTA 2	.657 .750 .693 PCT. .710 PCT. .745 .714 .742	80 61 345 OFF. 18	DEF 6	TOT. 598 54 652	43 287 AST. 16 AST. 196 6 202	97 547 PF 54 PF 213 21 234	DQ. 0 0 0 0	\$TL. 2 \$TL STL. 0	57 51 363 TO 17 TO - - - TO 4	17 8 68 BLK 8	445 360 2426 PTS 104 PTS 799 60 859	AVU 6 AVU 9 6 AVU 4

DANI. Year	<i>EL G/</i> GP	AFFOR Min		i-10, 2 Fga	234 - Pct.	ARK/ 3FG	ANSA 3FGA		FTM	FTA	PCT.	OFF	DEE	TOT	AOT	nr	nn	OTI	TO	DLIV	PTS	AVG.
19-20	43	609	FGM 94	134	.701	3r 6	Jrua ()	PCT.	FTM 32	FTA 60	.533	OFF. 52	DEF. 54	TOT. 106	AST. 21	PF 98	DQ. 4	STL. 13	TO 29	BLK 56	220	5.1
20-21	31	383	60	87	.690	0	0	-	27	41	.659	44	59	103	17	54	0	11	22	34	147	4.7
TOT	74	992	154	221	.697	0	0	-	59	101	.584	96	113	209	38	152	4	24	51	90	367	5.0
					<i>225</i> -																	
YEAR 07-08	GP 4	MIN 45	FGM 9	FGA 23	PCT. .391	3FG 3	3FGA 12	PCT. .250	FTM O	FTA 2	PCT. .000	OFF.	DEF.	TOT. 4	AST.	PF 4	DQ. O	STL.	TO 4	BLK O	PTS 21	AVG. 5.3
										۷	.000	J		4		4	U	U	4	U	21	U.U
ROW YEAR	<i>Land</i> GP	<i>GAR</i> Min	RETT FGM	<i>- 6-6</i> Fga	<i>, 210</i> PCT.	- FLO 3FG		STA PCT.		FTA	PCT.	OFF.	DEF.	TOT	AST.	PF	DO.	STL.	TO	BLK	PTS	AVG.
72-73	35	211	FUIVI 52	118	.441	J10 -	3FGA	P61.	FTM 21	31	.677	Urr. -	DET.	TOT. 61	A01.	29	иц. O	ðIL.	10	DLK.	125	3.6
73-74	46	602	58	119	.370	-	-	-	21	32	.656	31	39	70	11	43	0	5	-	9	157	3.8
74-75 75-76	70 14	1183 324	228 57	474 131	.481 .435	-	-	-	77 38	97 44	.794 .864	80 27	167 48	247 75	43 7	124 32	0	24 8	-	13 4	533 152	7.6 10.9
TOT	164	2320	395	842	.469	-	-	-	<i>157</i>	204	.770		2254	453	69	228	0	37	-	26	968	5.9
PAU (GASO)L - 7:	·0, 22	27 - S	PAIN																	
YEAR	GP	MIN	FGM	FGA	PCT.	3FG	3FGA	PCT.	FTM	FTA	PCT.	OFF.	DEF.	TOT.	AST.	PF	DQ.	STL.	TO	BLK	PTS	AVG.
14-15 15-16	78 72	2681 2291	570 467	1153 995	.494 .469	12 24	26 69	.462 .348	294 229	366 289	.803 .792	220 155	699 638	919 793	210 294	147 148	0 1	25 42	158 164	147 146	1446 1187	18.5 16.5
TOT	150	4972	1037		.483	36		.379	523		.798	375	1337	1712	504	295	1	67	322		2633	17.6
GEOR					5 - EA				AN													
YEAR 85-86	GP 82	MIN 2065	FGM 519	FGA 1100	PCT. .472	3FG 4	3FGA 19	PCT. .211	FTM 283	FTA 322	PCT. .879	OFF. 78	DEF. 137	TOT. 215	AST. 144	PF 210	DQ. 4	STL. 49	TO 161	BLK 23	PTS 1325	AVG. 16.2
TAJ G	IBSO	N - 6	-9, 2	36 - S	SOUTH	HERN	CALI	FORI	VIA													
YEAR	GP	MIN	FGM	FGA	PCT.	3FG	3FGA	PCT.	FTM	FTA	PCT.	OFF.	DEF.	TOT.	AST.	PF	DQ.	STL.	TO	BLK	PTS	AVG.
09-10 10-11	82 80	2204 1742	311 234	629 502	.494 .466	0 1	0 8	.125	113 100	175 148	.646 .676	226 162	385 296	611 458	70 58	282 203	9	50 39	114 71	104 106	735 569	9.0 7.1
11-12	63	1284	200	404	.495	0	0	-	84	135	.622	135	197	332	47	131	1	27	60	81	484	7.7
12-13 13-14	65 82	1459 2351	214 429	441 896	.485 .479	0	4 7	.000 .000	89 211	131 281	.679 .751	125 200	220 358	345 558	61 91	166 207	2	27 41	76 150	90 112	517 1069	8.0 13.0
14-15	62	1692	254	506	.502	Ö	ó	-	132	184	.717	162	234	396	71	162	1	36	77	75	640	10.3
15-16 10:17	73 55	1936	263	500 530	.526 .521	0 2	3	.000	101	146 119	.692 .714	206 120	298 262	504 382	106 60	180	1	47 27	78 77	77 50	627 639	8.6 11.6
16-17 TOT		1502 14170	276 2181	4408	.021 . 495	3	12 34	.167 .088	85 915		.694			3586	564	123 1454	21	294		695	5280	9.4
			LIUI	7700			37		010	1010	,037	1000						LJT	100		3200	3,7
KEND	ALL	GILL -			- LL		34		0.0	1010	1037	1550						237	700		3200	3.7
KEND YEAR 03-04	DALL GP 56	GILL - MIN 1411					3FGA 38	PCT. .237	FTM 100	FTA 136	PCT. .735	OFF. 61	DEF. 129	TOT. 190	AST. 89	PF 107	DQ. 0	STL. 65	TO 83	BLK 16	PTS 539	AVG. 9.6
YEAR 03-04	GP 56	MIN 1411	- 6-5 , FGM 215	216 - FGA 548	- /LL/ PCT. .392	NOIS 3FG	3FGA 38	PCT. .237	FTM 100	FTA 136	PCT. .735	OFF. 61	DEF.	TOT.	AST.		-	STL.	TO	BLK	PTS	AVG.
YEAR 03-04 <i>Arti</i> Year	GP 56 S GIL GP	MIN 1411 Morl Min	- 6-5 , FGM 215 F - 7- 2	216 FGA 548 2, 24 FGA	- <i>ILLI</i> PCT. .392 <i>O - GA</i> PCT.	NOIS 3FG	3FGA 38	PCT. .237	FTM 100 JACI FTM	FTA 136 (SO/1 FTA	PCT. .735 VILL PCT.	OFF. 61 E OFF.	DEF. 129	TOT. 190	AST. 89	107 PF	DQ.	STL. 65	TO 83	BLK 16	PTS 539	AVG. 9.6
YEAR 03-04 ARTI : YEAR 76-77	GP 56 S <i>GIL</i> GP 82	MIN 1411 MORL MIN 2877	FGM 215 FGM 570	216 FGA 548 2, 24 FGA 1091	PCT. .392 O - GA PCT. .522	NOIS 3FG 9	3FGA 38	PCT. .237 EBB;	FTM 100 <i>JACI</i> FTM 387	FTA 136 (SOA FTA 586	PCT. .735 VILL PCT. .660	OFF. 61 E OFF. 313	DEF. 129 DEF. 757	TOT. 190 TOT. 1070	AST. 89 AST. 199	107 PF 266	DQ.	STL. 65 STL. 44	TO 83	BLK 16 BLK 203	PTS 539 PTS 1527	AVG. 9.6 AVG. 18.6
YEAR 03-04 ARTI: YEAR 76-77 77-78 78-79	GP 56 S GIL GP 82 82 82 82	MIN 1411 MORL MIN 2877 3067 3265	- 6-5, FGM 215 E - 7-2 FGM 570 704 753	216 • 548 2, 240 FGA 1091 1260 1310	PCT392 D - GA PCT522 .559 .575	NOIS 3FG 9 1RDN 3FG -	3FGA 38 ER WI 3FGA - -	PCT. .237 EBB;	FTM 100 JACI FTM 387 471 434	FTA 136 (SO) FTA 586 669 587	PCT. .735 V/LL PCT. .660 .704 .739	OFF. 61 E OFF. 313 318 293	DEF. 129 DEF. 757 753 750	TOT. 190 TOT. 1070 1071 1043	AST. 89 AST. 199 263 274	107 PF 266 261 280	DQ. 4 4 2	STL. 65 STL. 44 42 50	TO 83 TO 366 310	BLK 16 BLK 203 181 156	PTS 539 PTS 1527 1879 1940	AVG. 9.6 18.6 22.9 23.7
YEAR 03-04 ARTIS YEAR 76-77 77-78 78-79 79-80	GP 56 S GIL GP 82 82 82 48	MIN 1411 MORL MIN 2877 3067 3265 1568	FGM 215 FGM 570 704 753 305	216 • 548 2, 240 FGA 1091 1260 1310 513	PCT392 O - GA PCT522 .559 .575 .595	NOIS 3FG 9 1RDN/ 3FG - - -	3FGA 38 ER W/ 3FGA - - - -	PCT. .237 EBB;	FTM 100 JACI FTM 387 471 434 245	FTA 136 (SOA) FTA 586 669 587 344	PCT. .735 VILL PCT. .660 .704 .739 .712	OFF. 61 E OFF. 313 318 293 108	DEF. 129 DEF. 757 753 750 324	TOT. 190 TOT. 1070 1071 1043 432	AST. 89 AST. 199 263 274 133	107 PF 266 261 280 167	DQ. 4 4 2 5	STL. 65 STL. 44 42 50 29	TO 83 TO 366 310 133	BLK 16 BLK 203 181 156 59	PTS 539 PTS 1527 1879 1940 855	AVG. 9.6 18.6 22.9 23.7 17.8
YEAR 03-04 ARTIS YEAR 76-77 77-78 78-79 79-80 80-81	GP 56 S GIL GP 82 82 82 82	MIN 1411 MORL MIN 2877 3067 3265	- 6-5, FGM 215 E - 7-2 FGM 570 704 753	FGA 548 2, 240 FGA 1091 1260 1310 513 816 837	PCT392 D - GA PCT522 .559 .575	NOIS 3FG 9 1RDN 3FG -	3FGA 38 ER W/ 3FGA - - - 0	PCT. .237 EBB;	FTM 100 JACI FTM 387 471 434	FTA 136 (SOA) FTA 586 669 587 344 532 552	PCT. .735 V/LL PCT. .660 .704 .739	OFF. 61 E OFF. 313 318 293	DEF. 129 DEF. 757 753 750	TOT. 190 TOT. 1070 1071 1043 432 828 835	AST. 89 AST. 199 263 274	PF 266 261 280 167 295 287	DQ. 4 4 2	STL. 65 STL. 44 42 50	TO 83 366 310 133 236 227	BLK 16 BLK 203 181 156 59 198 220	PTS 539 PTS 1527 1879 1940	AVG. 9.6 AVG. 18.6 22.9 23.7 17.8 17.9 18.5
YEAR 03-04 ARTIS YEAR 76-77 77-78 78-79 79-80 80-81 81-82 87-88	GP 56 S GIL GP 82 82 82 48 82 48 82 24	MIN 1411 MORL MIN 2877 3067 3265 1568 2832 2796 372	FGM 215 FGM 570 704 753 305 547 546 41	FGA 548 2, 241 FGA 1091 1260 1310 513 816 837 80	PCT392 O - GA PCT522 .559 .575 .595 .670 .652 .513	NOIS 3FG 9 1RDN 3FG - - - 0 0	3FGA 38 ER W/ 3FGA - - - 0 0 1	PCT237 EBB; PCT	FTM 100 JACI FTM 387 471 434 245 375 424 19	FTA 136 (SO) FTA 586 669 587 344 532 552 37	PCT. .735 VVILL PCT. .660 .704 .739 .712 .705 .768 .514	OFF. 61 E OFF. 313 318 293 108 220 224 15	DEF. 129 DEF. 757 753 750 324 608 611 48	TOT. 190 TOT. 1070 1071 1043 432 828 835 63	AST. 89 AST. 199 263 274 133 172 136 9	107 PF 266 261 280 167 295 287 54	0 DQ. 4 4 2 5 2 4 0	STL. 65 STL. 44 42 50 29 47 49 5	TO 83 TO 366 310 133 236 227 28	BLK 16 BLK 203 181 156 59 198 220 12	PTS 539 PTS 1527 1879 1940 855 1469 1517 101	AVG. 9.6 18.6 22.9 23.7 17.8 17.9 18.5 4.2
YEAR 03-04 ARTIS YEAR 76-77 77-78 78-79 79-80 80-81 81-82 87-88 701	GP 56 S GIL GP 82 82 82 48 82 24 482	MIN 1411 MORL MIN 2877 3067 3265 1568 2832 2796 372 16777	FGM 215 FGM 570 704 753 305 547 546 41 3466	FGA 548 2, 240 FGA 1091 1260 1310 513 816 837 80 5907	PCT392 O - GA PCT522 .559 .575 .595 .670 .652 .513 .587	NOIS 3FG 9 1RDN/ 3FG - - 0 0 1	3FGA 38 ER W/ 3FGA - - - 0 0 1	PCT237 EBB; PCT	FTM 100 JACI FTM 387 471 434 245 375 424	FTA 136 (SO) FTA 586 669 587 344 532 552 37	PCT. .735 ////LL PCT. .660 .704 .739 .712 .705 .768	OFF. 61 E OFF. 313 318 293 108 220 224	DEF. 129 DEF. 757 753 750 324 608 611 48	TOT. 190 TOT. 1070 1071 1043 432 828 835	AST. 89 AST. 199 263 274 133 172 136	PF 266 261 280 167 295 287	0 DQ. 4 4 2 5 2 4	STL. 65 STL. 44 42 50 29 47 49 5	TO 83 366 310 133 236 227	BLK 16 BLK 203 181 156 59 198 220 12	PTS 539 PTS 1527 1879 1940 855 1469 1517	AVG. 9.6 AVG. 18.6 22.9 23.7 17.8 17.9 18.5
YEAR 03-04 ARTIS YEAR 76-77 77-78 78-79 79-80 80-81 81-82 87-88 TOT DREV	GP 56 S GIL GP 82 82 82 48 82 24 482	MIN 1411 MORL MIN 2877 3067 3265 1568 2832 2796 372 16777	FGM 215 FGM 570 704 753 305 547 546 41 3466	FGA 548 2, 240 FGA 1091 1260 1310 513 816 837 80 5907	PCT392 O - GA PCT522 .559 .575 .595 .670 .652 .513	NOIS 3FG 9 1RDN/ 3FG - - 0 0 1	3FGA 38 ER W/3 3FGA 	PCT237 PCT	FTM 100 JACI FTM 387 471 434 245 375 424 19	FTA 136 (SO) FTA 586 669 587 344 532 552 37	PCT. .735 ///LL PCT. .660 .704 .739 .712 .705 .768 .514	OFF. 61 E OFF. 313 318 293 108 220 224 15	DEF. 129 DEF. 757 753 750 324 608 611 48	TOT. 190 TOT. 1070 1071 1043 432 828 835 63 5342	AST. 89 AST. 199 263 274 133 172 136 9 1186	PF 266 261 280 167 295 287 54 1610	0 DQ. 4 4 2 5 2 4 0 DQ. 21	STL. 65 STL. 44 42 50 29 47 49 5	TO 83 TO 366 310 133 236 227 28	BLK 16 BLK 203 181 156 59 198 220 12	PTS 539 PTS 1527 1879 1940 855 1469 1517 101	AVG. 9.6 18.6 22.9 23.7 17.8 17.9 18.5 4.2
YEAR 03-04 ARTI: YEAR 76-77 77-78 78-79 80-81 81-82 87-88 TOT DREW YEAR 07-08	GP 56 S GILL GP 82 82 82 48 82 24 482 V GOOD 18	MIN 1411 MORE MIN 2877 3067 3265 1568 2832 2796 372 16777 DDEN MIN 558	FGM 215 FGM 215 FGM 215 FGM 704 753 305 547 546 41 3466 FGM 100	FGA 548 FGA 1091 1260 1310 513 816 837 80 5907 FGA 217	PCT	NOIS 3F6 9 RDM 3F6	3FGA 38 3FGA 3FGA 0 0 1 1 0 11 1 S	PCT	FTM 100 JAC) FTM 387 471 434 245 375 424 19 2355 5	FTA 136 ((SOM) FTA 586 669 587 344 532 552 37 33307	PCT735 VILL PCT735 .735 .704 .739 .705 .768 .514 .712 PCT813	OFF. 61 E OFF. 313 318 293 108 220 224 15 1491 OFF. 58	DEF. 129 DEF. 757 753 750 324 608 611 48 3851	TOT. 1900 TOT. 1070 1071 1043 432 828 835 63 5342 TOT. 167	AST. 89 AST. 199 263 274 133 172 136 9 1186	PF 266 261 280 167 54 1610 PF 59	DQ. 4 4 2 5 2 4 0 21	\$TL. 65 \$TL. 44 42 50 29 47 49 5 266	TO 83 TO 366 310 133 236 227 28 1300 1	BLK 16 BLK 203 181 156 59 198 220 12 1029	PTS 539 PTS 1527 1879 1940 855 1469 1517 101 9288	AVG. 9.6 18.6 22.9 23.7 17.8 17.9 18.5 4.2 19.3
YEAR 03-04 ARTIS YEAR 176-77 177-78 179-80 180-81 181-88 1707 PREV YEAR 07-08 08-09	6P 56 S G/LL 6P 82 82 82 48 82 24 482 V GOU 18 31	MIN 1411 MORE MIN 2877 3067 3265 1568 2832 2796 372 16777 DDEN MIN 558 918	FGM 215 FGM 215 FGM 215 FGM 704 753 305 547 546 41 3466 FGM 100 161	FGA 548 7. 244 7. 244 7. 244 7. 244 7. 244 7. 246 7. 247 80 7. 250 7. 250 7. 250 7. 352	PCT	NOIS 3FG 9 1RDM 3FG 0 0 1 1 0 1 INSA 3FG 0 0 0 0 0 1	3FGA 38 ER W. 3FGA	PCT	FTM 100 JAC) FTM 387 471 434 245 375 424 19 52 884	FTA 136 (SOM) FTA 586 669 587 344 532 552 37 3307 FTA 64 97	PCT735 IVILL PCT6660 .704 .739 .712 .705 .768 .514 .772 PCT813 .866	OFF. 61 E OFF. 313 318 293 108 220 224 15 1491 OFF. 58 82	DEF. 129 DEF. 757 753 750 324 608 611 48 3851 DEF. 109 184	TOT. 1900 TOT. 1070 1071 1043 432 828 835 63 5342 TOT. 167 266	AST. 89 AST. 199 263 274 133 172 136 9 1186	PF 266 261 280 167 295 54 1610 PF 59 103	0	\$TL. 65 \$TL. 44 42 50 29 47 49 5 266	TO 83 366 310 133 236 227 28 1300 1	BLK 16 BLK 203 181 156 59 198 220 12 1029 BLK 23 14	PTS 539 PTS 1527 1879 1940 855 1469 1517 101 9288 PTS 252 406	AVG. 9.6 18.6 22.9 23.7 17.8 17.9 18.5 4.2 19.3
YEAR 03-04 ARTI: YEAR 76-77 77-78 78-79 79-80 80-81 81-82 87-88 707 DREW YEAR 07-08 08-09 707	GP 56 S G/L GP 82 82 82 48 82 24 482 V GOU GP 18 31 49	MIN 1411 MORE MIN 2877 3067 3265 1568 2832 2796 372 16777 MIN 558 918	- 6-5, FGM 215 FG 7-2, FG 704 753 305 547 546 41 3466 - 6-1, 100 161 261	FGA 548 548 548 FGA 1091 1260 1310 513 816 837 80 5907 FGA 217 352 569	PCT	NOIS 3FG 9	3FGA 38 EFR W. 3FGA 0 0 1 1 0 0 1 1 1 1 5 5 3 FGA 3 3 3 6 6	PCT	FTM 100 JAC) FTM 387 471 434 245 375 424 19 52 884	FTA 136 (SOM) FTA 586 669 587 344 532 552 37 3307 FTA 64 97	PCT735 VILL PCT735 .704 .739 .705 .768 .514 .712 PCT813	OFF. 61 E OFF. 313 318 293 108 220 224 15 1491 OFF. 58 82	DEF. 129 DEF. 757 753 750 324 608 611 48 3851 DEF. 109 184	TOT. 1900 TOT. 1070 1071 1043 432 828 835 63 5342 TOT. 167	AST. 89 AST. 199 263 274 133 172 136 9 1186	PF 266 261 280 167 54 1610 PF 59	DQ. 4 4 2 5 2 4 0 21	\$TL. 65 \$TL. 44 42 50 29 47 49 5 266	TO 83 TO 366 310 133 236 227 28 1300 1	BLK 16 BLK 203 181 156 59 198 220 12 1029	PTS 539 PTS 1527 1879 1940 855 1469 1517 101 9288 PTS 252 406	AVG. 9.6 18.6 22.9 23.7 17.8 17.9 18.5 4.2 19.3
YEAR 03-04 ARTIS YEAR 76-77 77-78 78-79 -80-81 81-82 87-88 707 DREW YEAR 07-08 08-09 707	GP 56 S G/L GP 82 82 82 82 24 482 V GOO GP 18 31 49	MIN 1411 MORIE MIN 2877 3067 3265 1568 2832 2832 2796 372 16777 DDEN 558 918 1476	- 6-5, FGM 215 E-7-, FGM 704 753 305 547 546 41 3466 6-10 161 261	FGA 548 548 648 648 649 649 649 649 649 649 649 649 649 649	PCT	NOIS 3FG 9 1RDM 3FG - 0 1 0 1 1NSA 3FG 0 0 PRINT	3FGA 38 ER W/ 3FGA	PCT237 PCT	FTM 100 JAC) FTM 387 471 434 245 424 19 2355 424 19 52 84 136	FTA 136 (SOM) FTA 586 669 587 344 532 552 37 3307 FTA 64 97 161	PCT735 VILL PCT660 .704 .739 .712 .705 .768 .514 .712 PCT813 .866 .845	OFF. 61 E OFF. 313 318 293 108 220 224 15 1491 OFF. 58 82 140	DEF. 129 DEF. 757 753 750 324 608 611 48 3851 DEF. 109 184 293	TOT. 190 TOT. 1070 1071 1043 432 828 835 63 5342 TOT. 167 2666 433	AST. 89 AST. 199 263 274 133 172 136 9 1186 AST. 31 43 74	PF 266 261 280 167 295 54 1610 PF 59 103 162	DQ. 4 4 2 5 2 4 0 21	\$TL. 65 \$TL. 44 42 50 29 47 49 5 266 \$TL. 326 39	TO 83 TO 3666 310 133 2366 227 28 1300 1	BLK 203 181 156 59 198 220 12 20029 BLK 23 14 37	PTS 539 PTS 1527 1879 1940 855 1469 1517 101 9288 PTS 252 406 658	AVG. 9.6 AVG. 18.6 22.9 23.7 17.8 17.9 18.5 4.2 19.3 AVG. 14.0 13.1 13.4
YEAR 03-04 ARTIS YEAR 76-77 77-78 78-79 79-80 80-81 81-82 87-88 7707 DREW YEAR 07-08 08-09 7707 STEV YEAR	GP 56 S G/L GP 82 82 82 48 82 24 482 V GOU GP 18 31 49	MIN 1411 MORE MIN 2877 3067 3265 1568 2832 2796 372 16777 MIN 558 918	- 6-5, FGM 215 FG 7-2, FG 704 753 305 547 546 41 3466 - 6-1, 100 161 261	FGA 548 548 548 FGA 1091 1260 1310 513 816 837 80 5907 FGA 217 352 569	PCT	NOIS 3FG 9	3FGA 38 ER W/ 3FGA	PCT	FTM 100 JAC) FTM 387 471 434 245 375 424 19 52 884	FTA 136 (SOM) FTA 586 669 587 344 532 552 37 3307 FTA 64 97 161	PCT735 IVILL PCT6660 .704 .739 .712 .705 .768 .514 .772 PCT813 .866	OFF. 61 E OFF. 313 318 293 108 220 224 15 1491 OFF. 58 82	DEF. 129 DEF. 757 753 750 324 608 611 48 3851 DEF. 109 184	TOT. 1900 TOT. 1070 1071 1043 432 828 835 63 5342 TOT. 167 266	AST. 89 AST. 199 263 274 133 172 136 9 1186	PF 266 261 280 167 295 54 1610 PF 59 103	0	\$TL. 65 \$TL. 44 42 50 29 47 49 5 266	TO 83 366 310 133 236 227 28 1300 1	BLK 16 BLK 203 181 156 59 198 220 12 1029 BLK 23 14	PTS 539 PTS 1527 1879 1940 855 1469 1517 101 9288 PTS 252 406	AVG. 9.6 18.6 22.9 23.7 17.8 17.9 18.5 4.2 19.3
YEAR 03-04 ARTI YEAR 76-77 77-78 78-79 99-80 80-81 81-82 87-88 87-87 DREN 07-08 08-09 707 STEV YEAR 00-01	GP 56 S GIL GP 82 82 82 48 82 24 482 V GOU 18 31 49 E GOU 12	MIN 1411 MORE MIN 1411 2877 3067 3265 1568 2832 2796 372 16777 MIN 558 918 1476 MIN 133	FGM 215 FGM 215 FGM 215 FGM 215 FGM 570 704 753 305 547 546 41 3466 FGM 100 161 261 FGM 7 7 FGM 7	FGA 548 FGA 1091 1260 1310 513 816 837 80 5907 FGA 217 352 569 FGA 18	PCT	NOIS 3FG 9 RDM 3FG	3FGA 38 3FGA 	PCT237 EBB; PCT	FTM 100 JACI FTM 387 471 434 245 375 375 424 19 22355 FTM 52 84 136	FTA 136 (CSOM) FTA 586 669 587 344 532 552 37 7 161 FTA 7	PCT735 VVILL PCT660 .704 .739 .705 .768 .514 .712 PCT813 .866 .845	OFF. 61 E OFF. 313 318 293 108 220 224 15 1491 OFF. 882 140 OFF. 7	DEF. 129 DEF. 757 753 324 608 611 48 3851 DEF. 109 184 293	TOT. 190 TOT. 1070 1071 1043 432 828 835 63 5342 TOT. 167 266 433	AST. 89 AST. 199 263 274 133 172 136 9 1186 AST. 31 43 74 AST. 6	PF 266 261 280 167 54 1610 PF 59 103 162 PF 14	0 0 4 4 2 5 2 4 0 21	\$TIL. 65 \$TIL. 44 44 42 50 47 49 5 266 \$TIL. 13 26 39	TO 83 TO - 366 310 133 236 227 28 1300 1 TO 31 57 88	BLK 203 181 156 59 198 220 12 29 BLK 37	PTS 539 PTS 1527 1879 1940 855 1469 1517 1011 9288 PTS 252 406 658	AVG. 9.6 AVG. 18.6 22.9 23.7 17.8 17.9 18.5 4.2 19.3 AVG. 14.0 13.1 13.4 AVG. 1.6
YEAR 03-04 ARTIS 78-79 77-78 80-81 81-82 87-88 87-88 707 DREV YEAR 07-08 08-09 707 STEV YEAR 00-01	GP 56 S GILL GP 82 82 48 82 82 82 48 82 82 84 482 V GOU GP 18 31 49 GORD GP 12	MIN 1411 MORL 2877 3067 3265 1568 2832 2796 372 16777 DDEN MIN 133 DON - MIN	FGM 215 FGM 215 FGM 215 FGM 570 704 753 305 547 546 41 3466 FGM 100 161 261 FGM 7	FGA 548 548 548 FGA 548 FGA 1091 1260 513 816 837 80 5907 FGA 217 FGA 18 200 - FGA	PCT	NOIS 3FG 9 RDM 3FG 0 0 0 0 0 0 0 PRINK 3FG 1 1 1 1 1 1 1 1 1	3FGA 38 3FGA 	PCT	FTM 100 JAC) FTM 387 471 434 434 245 375 424 19 2355 5 52 84 136 FTM 4	FTA 136 (SOM) FTA 586 669 587 344 532 37 33307 FTA 64 97 161	PCT735 VVLLL PCT660 .704 .739 .705 .768 .514 .712 PCT813 .866 .845 PCT571	OFF. 61 E OFF. 313 318 293 108 220 224 15 1491 OFF. 58 82 140 OFF. 7	DEF. 129 DEF. 757 753 324 608 611 48 3851 DEF. 109 184 293 DEF. 14	TOT. 1990 TOT. 1070 1070 1071 1043 432 828 835 63 5342 TOT. 266 433 TOT. 21	AST. 89 AST. 199 263 274 133 172 136 9 1186 AST. 31 43 74 AST. 6	PF 266 261 280 167 54 1610 PF 59 103 162 PF 14	DQ. 4 4 2 5 5 2 4 0 DQ. 1 2 3 DQ.	\$TL. 65 \$TL 44 42 50 29 47 49 5 266 \$TL. 13 26 39	TO 83 TO 366 310 133 236 227 28 1300 1 TO 8	BLK 16 BLK 203 181 156 59 198 220 12 12 12 12 12 13 14 37	PTS 539 PTS 1527 1879 1940 855 1469 1517 101 9288 PTS 252 406 658	AVG. 18.6 18.6 17.9 17.8 17.9 18.5 14.0 13.1 13.4 AVG. 1.6
YEAR 03-04 ARTI: YEAR 76-77 77-78 78-79-80 80-81 81-82 87-88 707 DREW YEAR 07-08 08-09 707 STEV YEAR 00-01 BEN (904-05 05-06	GP 56 S GILL 82 82 82 82 82 82 82 82 82 82 82 82 82	MIN 1411 MORI 2877 3067 3265 1568 2832 2796 372 16777 DDEN MIN 133 DON - MIN 2002 2482	FGM 215 FGM 261 FGM 26	7. 216 - FGA 548 548 548 548 548 548 548 548 548 548	PCT	NOIS 3F6 9	3FGA 38 3FGA 3FGA 0 0 0 1 0 1 0 1 1 0 0 1 1 1 0 0 1 1 1 0 0 1 1 1 0 0 1 1 1 0 0 1 1 1 0 0 1 1 1 0 0 1 1 1 0 1	PCT	FTM 100 JAC) FTM 387 471 434 245 375 424 424 19 2355 FTM 4 136 FTM 4 136 FTM 4	FTA 136 (SOM) FTA 586 669 587 344 5522 37 33307 FTA 64 97 161 FTA 7	PCT735 VILL PCT6800 .704 .7739 .712 .705 .788 .514 .772 PCT813 .866 .845 PCT571	OFF. 61 E OFF. 313 318 293 108 2220 15 1491 OFF. 58 82 140 OFF. 7	DEF. 129 DEF. 757 753 750 324 608 3851 DEF. 109 184 293 DEF. 14	TOT. 1900 TOT. 1070 1071 1043 432 828 828 535 5342 TOT. 2666 433 TOT. 21 215 215 219	AST. 89 AST. 199 263 274 133 172 136 9 1186 AST. 6 AST. 6	PF 286 261 280 167 54 1610 PF 59 103 162 PF 14	DQ. 4 4 4 2 5 5 2 4 0 0 1 1 2 3 3 DQ. 0	\$TIL. 65 \$TIL. 44 44 42 50 29 47 49 5 266 \$TIL. 13 26 39 \$TIL. 2	T0 83 83 83 83 83 83 83 83 83 83 83 83 83	BLK 203 181 156 59 198 220 12 12 0029 BLK 23 14 37 BLK 10 5	PTS 539 PTS 1527 1879 1940 855 1469 1517 101 9288 PTS 252 406 658 PTS 19	AVG. 9.6 AVG. 18.6 22.9 23.7 17.8 17.9 18.5 4.2 19.3 AVG. 13.1 13.4 AVG. 16.9
YEAR 03-04 ARTI: YEAR 76-77 77-78 78-79 98-08 80-81 81-82 87-88 7707 DREV. YEAR 07-08 08-09 7707 STEV. YEAR 04-05 06-07	GP 56 S G/L GP 82 82 82 88 82 88 82 89 80 80 60 60 60 60 60 60 60 60 60 60 60 60 60	MIN 1411 MORI MIN 2877 3067 3265 1568 1568 2832 2796 372 16777 DDEN MIN 133 DON - MIN 2002 20482 2704	FGM 215 FGM 215 FGM 704 753 305 547 546 41 3466 FGM 100 161 261 FGM 7 7 FGM 434 486 609	216 - FGA 18 1056 1152 1338	PCT	NOIS 3F6 9	3FGA 38 ER W. 3FGA 0 0 1 1 0 1 1 0 3 3 6 CETO 3 3 3 6 CETO 3 3 3 6 CETO 3 3 3 3 6 3 3 3 6 6 6 7 8 8 8 9 9 9 9 9 9 9 9 9 9 9 9 9	PCT	FTM 100 JACJ FTM 387 471 434 245 375 424 19 2355 FTM 52 84 136 FTM 4	FTA 136 (SOM) FTA 586 669 587 344 532 552 37 33307 FTA 64 97 161 FTA 7	PCT735 .706 .660 .704 .739 .712 .705 .514 .772 PCT813 .866 .845 PCT571	OFF. 61 E OFF. 313 318 293 108 220 224 15 1491 OFF. 7	DEF. 129 DEF. 757 750 324 608 611 48 3851 DEF. 109 184 293 DEF. 14	TOT. 1990 TOT. 1070 1070 1071 1043 432 828 835 63 5342 TOT. 266 433 TOT. 215 TOT. 215 215 2258	AST. 89 AST. 199 263 274 133 172 136 9 1186 AST. 6	PF 14 PF 266 261 167 295 287 54 1610 PF 59 103 162 PF 14	DQ. 4 4 4 2 5 2 4 4 0 21 21 DQ. 1 2 3 DQ. 1 2 1	STL. 2 STL. 53 STL. 53 STL. 53 STL. 64	T0 83 366 310 133 236 227 28 1300 1 57 88 T0 8	BLK 203 181 1566 59 198 220 12 12 10029 BLK 1 1 BLK 1 1 5 17	PTS 539 PTS 1527 1940 855 1469 1517 101 9288 PTS 252 406 658 PTS 19	AVG. 9.6 AVG. 18.6 18.6 17.9 18.5 4.2 19.3 AVG. 14.0 13.1 13.4 AVG. 16.1 16.9 21.4
YEAR 03-04 ARTIS YEAR 78-79 79-80 80-81 81-82 87-88 87-89 707 DREW YEAR 07-08 08-09 707 STEV YEAR 00-01	GP 56 S G/L GP 82 82 82 48 82 24 482 24 482 V GOO GP 12 GOOD GP 82 80 82 72	MIN 1411 MORI 2877 3067 3265 1568 2832 2796 372 16777 DDEN MIN 133 DON - MIN 2002 2482	FGM 704 753 305 547 7546 41 3466 41 100 161 261 FGM 7 7 6-3, 444 486 609 464 598	7. 216 - FGA 548 548 548 548 548 548 548 548 548 548	PCT	NOIS 3F6 9	3FGA 38 3FGA 3FGA 0 0 0 1 0 1 0 1 1 0 0 1 1 1 0 0 1 1 1 0 0 1 1 1 0 0 1 1 1 0 0 1 1 1 0 0 1 1 1 0 0 1 1 1 0 1	PCT333 PCT405 .435 .413 .410 .410	FTM 100 JACI FTM 2434 245 375 471 4344 19 2355 424 19 52 84 136 FTM 4 FTM 233 211 380 2866 330	FTA 136 669 587 344 532 552 37 3307 FTA 64 9 97 161 FTA 270 268 440 440 382 382	PCT813 .866 .845 .787 .571 .571 .863 .787 .864 .864	OFF. 61 E OFF. 313 318 293 108 2220 15 1491 OFF. 58 82 140 OFF. 7	DEF. 129 DEF. 757 753 750 324 608 3851 DEF. 109 184 293 DEF. 14	TOT. 1900 TOT. 1070 1071 1043 432 828 828 535 5342 TOT. 2666 433 TOT. 21 215 215 219	AST. 89 AST. 199 263 274 133 172 136 9 1186 AST. 6 AST. 6	PF 286 261 280 167 54 1610 PF 59 103 162 PF 14	DQ. 4 4 4 2 5 5 2 4 0 0 1 1 2 3 3 DQ. 0	\$TIL. 65 \$TIL. 44 44 42 50 29 47 49 5 266 \$TIL. 13 26 39 \$TIL. 2	T0 83 83 83 83 83 83 83 83 83 83 83 83 83	BLK 203 181 156 59 198 220 12 12 0029 BLK 23 14 37 BLK 10 5	PTS 539 PTS 1527 1879 1940 855 1469 1517 101 9288 PTS 252 406 658 PTS 19	AVG. 9.6 AVG. 18.6 22.9 23.7 17.8 17.9 18.5 4.2 19.3 AVG. 13.1 13.4 AVG. 16.9

STEP	HEN	GRAH	IAM -	6-6.	215 -	CENT	TRAL	FLOR	RIDA:	OKI	AHO	WA S	TATE									
EAR	GP	MIN	FGM	FGA	PCT.	3FG	3FGA	PCT.	FTM	FTA	PCT.	OFF.	DEF.	TOT.	AST.	PF	DQ.	STL.	TO	BLK	PTS	AVG
5-06	3	20	1	5	.200	1	4	.250	2	2	1.000	0	3	3	1	3	0	0	1	0	5	1.7
IORA		RANT			15 - C																	
YEAR 17-88	GP 81	MIN 1827	FGM 254	FGA	PCT. .501	3FG 0	3FGA 2	PCT. .000	FTM	FTA 182	PCT. .626	OFF. 155	DEF. 292	TOT. 447	AST. 89	PF 221	DQ. 3	STL. 51	TO 86	BLK 53	PTS 622	AVG
38-89	79	2809	405	507 781	.519	0	5	.000	114 140	199	.020	240	441	681	168	251	1	86	128	62	950	7.7 12.0
39-90	80	2753	446	853	.523	Ō	0	-	179	256	.699	236	393	629	227	230	1	92	110	84	1071	13.4
90-91	78	2641	401	733	.547	1	6	.167	197	277	.711	266	393	659	178	203	2	95	92	69	1000	12.8
91-92 92-93	81 77	2859 2745	457 421	790 829	.578 .508	0 1	2 5	.000 .200	235 174	317 281	.741 .619	344 341	463 388	807 729	217 201	196 218	0 4	100 89	98 110	131 96	1149 1017	14.2 13.2
33-94	70	2570	460	878	.524	Ö	6	.000	137	230	.596	306	463	769	236	164	Ö	74	109	84	1057	15.1
TOT	546	18204	2844	5371	.530	2	26	.077	1176	1742	.675	1888	2833	4721	1316	1483	11	587	733	579	6866	12.6
IERIA	IN GR	RANT	- 6-4	. 198	- NO1	TRE D	AME															
EAR	GP	MIN	FGM	FGA	PCT.	3FG	3FGA		FTM	FTA	PCT.	OFF.	DEF.	TOT.	AST.	PF	DQ.	STL.	TO	BLK	PTS	AVG
16-17 17-18	63 74	1028 1686	128 209	301 503	.425 .416	49 61	134 187	.366	65 140	73 188	.890 .745	17 31	94 140	111 171	121 342	93 132	0	47 63	44 89	8 8	370 619	5.9 8.4
TOT	137	2714	<i>337</i>	<i>805</i>	.419	110	322		205	<i>261</i>	.785	48	235	283	463	225	0	110	133	16	989	7.2
4ARO	ON GR	RAY -	7-0. 2	70 -	PITTS	RURI	GH															
'EAR	GP	MIN	FGM	FGA	PCT.	3FG	3FGA		FTM	FTA	PCT.	OFF.	DEF.	TOT.	AST.	PF	DQ.	STL.	TO	BLK	PTS	AVG
07-08 08-09	61 56	613 715	103 81	204 167	.505 .485	0	1	.000	56 34	99 59	.566 .576	70 84	98 136	168 220	41 46	117 135	0 1	21 14	57 40	16 18	262 196	4.3 3.5
39-10	8	50	8	21	.400	0	0	.000	2	7	.286	04 5	110	16	2	100	0	0	40	10	18	2.3
TOT	125	1378	192	392	.490	Ö	-	.000	92	165	.558	159	245	404	89	262	1	35	98	34	476	3.8
IAVO	NTE	GREEI	V - 6-	4, 20	15 - R	ADFO	RD															
/EAR	GP	MIN	FGM	FGA	PCT.	3FG	3FGA		FTM	FTA	PCT.	OFF.	DEF.	TOT.	AST.	PF	DQ.	STL.	TO	BLK	PTS	AVG
20-21 21-22	16 65	128 1519	14 176	31 325	.452 .542	3 36	8 101	.375 .356	10 80	10 96	1.000	6 91	13 185	19 276	6 60	13 132	0	10 67	6 30	4 32	41 468	2.6 7.2
TOT	<i>81</i>	<i>1647</i>	190	356	.534	<i>39</i>		.358	90	106	.849	97	198	295	66	145	0	77	<i>36</i>	36	<i>509</i>	6.3
			- 6-9	,		VADA																
/EAR 33-84	GP 49	MIN 667	FGM 100	FGA 228	PCT. .439	3FG 0	3FGA O	PCT.	FTM 55	FTA 77	PCT. .714	OFF. 58	DEF. 116	TOT. 174	AST. 25	PF 128	DQ. 1	STL. 18	TO 60	BLK 17	PTS 255	AVG 5.2
34-85	48	740	108	250	.432	Ö	4	.000	79	98	.806	72	174	246	29	102	Ó	11	68	11	295	6.1
35-86	80	2307	407	875	.465	0	8	.000	262	335	.782	208	450	658	139	292	5	70	220	37	1076	13.5
TOT	177	3714	615	1353	.455	0	12	.000	396	510	.776	338	740	1078	193	522	6	99	348	65	1626	9.2
		EENW		- 6-9																	220	****
/EAR /9-80	GP 82	MIN 2791	FGM 498	FGA 1051	PCT. .474	3FG	3FGA 7	PCT. .143	FTM 337	FTA 416	PCT. .810	OFF. 223	DEF. 550	TOT. 773	AST. 182	PF 313	DQ. 8	STL. 60	TO 210	BLK 129	PTS 1334	AVG 16.3
30-81	82	2710	481	989	.486	Ó	2	.000	217	290	.748	243	481	724	218	282	5	77	192	124	1179	14.4
31-82	82	2914	480	1014	.473	0	3	.000	240	291	.825	192	594	786	262	292	1	70	180	93	1200	14.6
32-83	79	2355	312	686	.455	0	4	.000	165	233	.708	217	548	765	151	261	5	54	154	90	789	10.0
83-84 84-85	78 61	2718 1523	369 152	753 332	.490 .458	0	1	.000	213 67	289 94	.737 .713	214 108	572 280	786 388	139 78	265 190	9	67 34	149 63	72 21	951 371	12.2 6.1
TOT	464	15011	2292	4825	.475	1			1239	1613	.768			4222		1603	29	362	948		5824	12.6
4DRII	AN G	RIFFI	N - 6	·5, 23	30 - S	ETON	HAL	L														
/EAR	GP	MIN	FGM	FGA	PCT.	3FG	3FGA		FTM	FTA	PCT.	OFF.	DEF.	TOT.	AST.	PF	DQ.	STL.	TO	BLK	PTS	AVG
04-05 06-07	69 54	667 585	58 61	161 129	.360 .473	2 0	9 6	.222	33 15	44 19	.750 .789	52 40	94 69	146 109	53 59	78 78	0 1	43 32	30 38	4	151 137	2.2
07-08	22	222	24	60	.400	Ö	0	-	3	7	.429	19	18	37	22	19	Ó	12	16	1	51	2.3
TOT	145	1474	143	350	.409	2	15	.133	51	70	.729	111	181	292	134	175	1	87	84	9	339	2.4
	GUO		- 6-3			JOSE																
/EAR	GP 70	MIN 2200	FGM	FGA	PCT.	3FG	3FGA	PCT.	FTM	FTA 120	PCT.	OFF.	DEF.	TOT.	AST.	PF 100	DQ.	STL.	TO	BLK	PTS E10	AVG
70-71 74-75	78 82	2208 2089	206 255	418 500	.493 .510	-	-		101 78	138 103	.732 .757	24	115	157 139	342 178	189 154	1	45	-	17	513 588	6.6 7.2
5-76	18	278	36	74	.486	-	-	-	9	11	.818	4	12	16	28	23	0	5	-	1	81	4.5
TOT		4575	497	992	.501	-	-	•	188	252	.746	28	127	312	548	366	2	50	-	18	1182	6.6
	UYTU			85 - 1 Fga	<i>NDIA</i> PCT.		3FGA	рот	[TRA	ETA	рот	ULL	per	тпт	ДОТ	nr	nn	ОТІ	TO	BLK	PTS	AVG
A.J. G	CD.	MIN				aru	aruA	PCT.	FTM	FTA	PCT.	OFF.	DEF.	TOT.	AST.	PF	DQ.	STL.	10	nik	F19	AVU
4.<i>J. G</i> /ear	GP 33	MIN 630	FGM 78					.391	15	18	.833	10	26	36	64	35	Π	9				
4. <i>J. G</i>	GP 33 45	MIN 630 607 1237	78 88	192 244	.406 .361	27 46	69 123	.391 .374	15 22	18 27	.833 .815	10 12	26 32	36 44	64 81	35 23	0	9 10	24 37	5 7	198 244	6.0 5.4

/EAR 38-89 39-90 05-96 <i>TOT</i> SHALI /EAR 39-70	GP 51 11 1 63	MIN 289 58	FGM 37	FGA 78	PCT. .474	3FG 0	3FGA O	PCT.	FTM	FTA	PCT.	OFF.	DEF.	TOT.	AST.	PF	DQ.	STL.	TO	BLK	PTS	AVO
9-90 15-96 '07 S<i>HAL</i> EAR 19-70	11 1	58		70					36	46	.783	21	50	71	10	56	0	11	26	0	110	2.2
5-96 OT SHAL EAR 9-70	1		9	20	.450	Ö	Ö		7	7	1.000	7	11	18	4	7	Ö	Ö	7	1	25	2.3
<i>ot</i> SHALI EAR 9-70		7	2	6	.333	Ö	Ö		1	2	.500	1	1	2	Ö	2	Ö	Ö	1	Ö	5	5.0
EAR 9-70		354	48	104	.462	0	0	-	44	55	.800	29	62	91	14	65	0	11	34	1	140	2.2
EAR 9-70	ED U	A I IM	ON _	G-6 1	200 <u>-</u>	IITAI	и стл	TE														
9-70	CN N	MIN	FGM	FGA	PCT.	3FG	3FGA	PCT.	FTM	FTA	PCT.	OFF.	DEF.	TOT.	AST.	PF	DO.	STL.	TO	BLK	PTS	AVO
	38	517	96	244	.393	-	-		49	73	.671	-	-	68	69	58	0	-		-	241	6.3
0-71	2	23	1	8	.125	_	_	_	Ö	1	.000		_	2	4	5	Ö		_		2	1.1
OT	40	540	97	252	.385	-	-	-	49	74	.662	-	-	70	73	63	0	-	-	-	243	6.
)IPU	n D D	НАМІ	I TON	_ 6_7	7. 193		NNEC	TICI	IT													
EAR	GP	MIN	FGM	FGA	PCT.	3FG	3FGA		FTM	FTA	PCT.	OFF.	DEF.	TOT.	AST.	PF	DO.	STL.	TO	BLK	PTS	AV
-12	28	697	140	310	.352	17	46	.370	29	37	.784	20	46	66	84	56	Ō	12	49	1	326	11.
2-13	50	1088	204	475	.429	16	52	.308	66	77	.857	16	67	83	119	93	Ō	24	84	5	490	9.
OT	78	1785	344	785	.438	43	98	.439	95	114	.833	36	113	149	203	149	0	36	133	6	816	10.
RNRR	Y HA	INSEN	I - 6-	6. 19!	5 - 10	WA																
EAR	GP	MIN	FGM	FGA	PCT.	3FG	3FGA	PCT.	FTM	FTA	PCT.	OFF.	DEF.	TOT.	AST.	PF	DQ.	STL.	TO	BLK	PTS	AV
1-92	66	769	75	169	.444	7	25	.280	8	22	.364	15	58	73	68	128	0	26	28	3	165	2.
LEN	N HA	NSEN	-6-4	4. 20	5 - LO	UISI	ANA S	STAT	E													
EAR	GP	MIN	FGM	FGA	PCT.	3FG	3FGA		FTM	FTA	PCT.	OFF.	DEF.	TOT.	AST.	PF	DQ.	STL.	TO	BLK	PTS	AV
7-78	2	4	0	2	.000	-	-	-	0	0	-	0	0	0	0	0	0	0	1	0	0	0.
REG H	IARD	ING -	7-0,	255 ·	- DETI	ROIT	EAST	ERN	HS													
EAR 7-68	GP 14	MIN 305	FGM 27	FGA 71	PCT. .380	3FG	3FGA	PCT.	FTM 17	FTA 33	PCT. .515	OFF.	DEF.	TOT. 94	AST. 18	PF 35	DQ. O	STL.	TO	BLK	PTS 71	AV 5
						/			17	00	.010			04	10	00	U				/1	U
					MIAN	•••		DOT	FTM	FTA	DOT	OFF	DEF	TOT	AOT	DE	DO.	OTI	TO	DIV	DTO	AV
EAR 4-95	GP 77	MIN 1536	FGM 209	FGA 491	PCT. .426	3FG 31	3FGA 110	PCT. .282	FTM 81	FTA 131	PCT. .618	OFF. 51	DEF. 129	TOT. 180	AST. 157	PF 132	DQ.	STL. 97	TO 100	BLK 27	PTS 530	AV 6.
5-96	80	1886	234	501	.467	28	104	.269	98	139	.705	74	139	213	208	137	Ö	105	73	32	594	7.
6-97	76	1740	177	406	.436	68	188	.362	58	82	.707	46	147	193	191	138	Ö	86	50	38	480	6.
97-98	82	2284	293	665	.441	16	84	.190	162	216	.750	107	183	290	241	181	0	108	91	48	764	9.
8-99	35	1107	147	390	.377	27	85	.318	71	101	.703	49	131	180	115	80	0	60	65	35	392	11.
OT	350	8553	1060	2453	.432	170	571	.298	470	669	.703	327	729	1056	912	668	1	456	379	180	2760	7.
THE	LLAI	HARR	INGT	ON - U	6- <i>9, 2</i>	35 -	GEOH	RGET	OWN													
EAR	GP	MIN	FGM	FGA	PCT.	3FG	3FGA	PCT.	FTM	FTA	PCT.	OFF.	DEF.	TOT.	AST.	PF	DQ.	STL.	TO	BLK	PTS	AV
14-05	70	1271	217	424	.512	0	0	-	127	177	.718	106	186	292	56	188	2	24	84	18	561	8.
15-06 T ot	72	824 2095	135 352	273 697	.495 .505	0 0	0 0	-	77 204	123 300	.626 .680	54 160	100 286	154 446	39 95	131 319	1 3	7 31	61 145	13 31	347 908	4.1 6.4
UI	142	2093	332	03/	.303	U	U	-	204	300	.080	100	200	440	99	319	3	31	143	31	908	0.4
					i-4, 19															B.17		
'R B-19	GP 73	MIN 1430	FGM 184	FGA 426	PCT. .432	3FG 24	3FGA 89	PCT. .270	FTM 82	FTA 123	PCT. .667	OFF. 33	DEF. 189	TOT. 222	AST. 139	PF 124	DQ. O	STL. 89	TO 60	BLK 30	PTS 474	AV 6.
9-20	43	484	77	165	.467	16	42	.381	39	50	.780	22	64	86	49	55	1	34	19	19	209	4.
OT	116	1914	261	<i>591</i>	.442	40		.305	121	173	.699	55	253	308	188	179	1	123	79	43	683	5.
'I FM	ндс	KINS	- 6-3	195	- WE	CTFR	N KF	NTIII	vv													
EAR	GP	MIN	FGM	FGA	PCT.	3FG	3FGA		FTM	FTA	PCT.	OFF.	DEF.	TOT.	AST.	PF	DQ.	STL.	TO	BLK	PTS	AV
37-68	76	1477	273	650	.420	-	-	-	133	202	.658	-	-	227	165	175	1	-	-	-	679	8.
88-69	79	2874	537	1275	.421	-	-	-	282	361	.781	-	-	359	306	230	0	-	-	-	1356	17.
39-70	82	3214	668	1486	.450	-	-	-	332	424	.783	-	-	378	624	237	0	-	-	-	1668	20.
OT	237	7565	1478	3411	.433	-	-	-	747	987	.757	-	-	964	1095	642	1	-	-	-	3703	15.
REN	TON	HASS	ELL -	6-5,	200 -	- AUS	TIN F	PEAY														
EAR	GP	MIN	FGM	FGA	PCT.	3FG	3FGA	PCT.	FTM	FTA	PCT.	OFF.	DEF.	TOT.	AST.	PF	DQ.	STL.	TO	BLK	PTS	AV
01-02	78	2237	267	628	.425	60	165	.364	87	114	.763	65	190	255	172	184	2	55	101	44	681	8.
12-03	82	1999	144	392	.367	13	40	.325	41	55	.745	37	218	255	151	197	2	45	83	61	342	4.
OT	160	4236	411	1020	.403	73	205	.356	128	169	.757	102	408	510	323	381	4	100	184	105	1023	6.
IERS	EY H	AWKI	NS -	6-3, 2	200 -	BRAL	DLEY															
EAR 9-00	GP 61	MIN 1622	FGM 159	FGA 375	PCT. .424	3FG 55		PCT. .390	FTM 107	FTA 119	PCT. .899	OFF. 31	DEF. 144	TOT. 175	AST. 134	PF 146	DQ.	STL. 74	TO 100	BLK 15	PTS 480	AV 7.

/EAR 72-73	GP 78	MIN 1535	FGM 346	FGA 815	PCT. .425	3FG	3FGA	PCT.	FTM 115	FTA 177	PCT. .650	OFF.	DEF.	TOT. 447	AST. 58	PF 167	DQ.	STL.	TO	BLK	PTS 807	AVG 10.3
						UEDA	I CALL	END		1//	.000			447	UU	107	'				001	10.0
EAR	<i>newi</i> GP	MIN	FGM	FGA	PCT.	3FG	<i>CALI</i> 3FGA			FTA	PCT.	OFF.	DEF.	TOT.	AST.	PF	DO.	STL.	TO	BLK	PTS	AVG
4-75	18	467	56	129	.434	-	-	-	14	23	.609	30	86	116	24	46	1	9	-	10	126	7.0
					TULAN																	
EAR 6-77	GP 35	MIN 255	FGM 41	FGA 87	PCT. .471	3FG	3FGA	PCT.	FTM 11	FTA 13	PCT. .846	OFF. 25	DEF. 40	TOT. 65	AST. 23	PF 36	DQ. O	STL. 7	TO	BLK O	PTS 93	AVG 2.7
									"	10	.040	LU	40	00	LU	00	U	,		U	00	Lil
					FRES			DOT			DOT	055	DEE	TOT	107	DF.		071		BU	DTO	****
EAR 12-83	GP 82	MIN 2196	FGM 313	FGA 698	PCT. .448	3FG 13	3FGA 41	PCT. .317	FTM 209	FTA 264	PCT. .792	OFF. 159	DEF. 207	TOT. 366	AST. 175	PF 248	DQ . 3	STL. 66	TO 127	BLK 65	PTS 848	AVG 10.3
13-84	78	1577	193	432	.447	1	22	.045	113	156	.724	87	119	206	116	161	Ö	49	76	29	500	6.4
14-85	68	942	119	270	.441	10	37	.270	60	90	.667	55	92	147	73	91	Ō	21	49	13	308	4.5
15-86	5	81	9	23	.391	0	1	.000	5	6	.833	3	4	7	5	11	0	4	2	3	23	4.6
TOT	233	4796	634	1423	.446	24	101	.238	387	516	.750	304	422	726	369	511	3	140	254	110	1679	7.2
					0 - IL																	
EAR 1-22	GP 16	MIN 166	FGM 19	FGA 44	PCT. .432	3FG 10	3FGA 31	PCT. .323	FTM 7	FTA 10	PCT. .700	OFF. 9	DEF. 20	TOT. 29	AST.	PF 17	DQ. O	STL. 3	TO 3	BLK 2	PTS 55	AVG 3.4
							UI	JULU	,	10	.700	U	LU	LU	,	11	U	U	U	L	00	0.4
	HINE				- KAN		nrn-	пот	FTEF	FTA	пот	OFF	prr	TOT	AOT	pr	no.	חדו	70	PII	DTO	Auc
EAR 13-04	GP 76	MIN 2706	FGM 318	FGA 823	PCT. .386	3FG 144	3FGA 369	PCT. .390	FTM 135	FTA 168	PCT. .804	OFF. 42	DEF. 217	TOT. 259	AST. 517	PF 276	DQ. 9	STL. 101	TO 204	BLK 21	PTS 915	AVG 12.0
)4-05	77	2800	445	1122	.397	145	408	.355	171	216	.792	32	272	304	494	244	9	122	176	21	1206	15.7
15-06	81	2955	451	1078	.418	126	341	.370	256	314	.815	29	259	288	514	251	4	94	188	21	1284	15.9
16-07	80	2839	475	1061	.448	140	337	.415	237	284	.835	32	242	274	500	274	5	100	191	23	1327	16.6
17-08	75	2380	330	797	.414	84	240	.350	118	142	.831	28	216	244	452	224	2	87	157	19	862	11.5
18-09 19-10	51 74	1339 2481	183 308	419 753	.437 .409	69 104	169 280	.408 .371	68 85	86 113	.791 .752	16 24	107 236	123 260	197 330	126 204	0 1	66 85	87 113	19 24	503 805	9.9 10.9
2-13	60	1764	159	422	.377	71	182	.390	70	98	.714	16	142	158	314	192	4	63	99	25	459	7.7
3-14	73	2116	243	619	.393	85	242	.351	95	125	.760	31	161	192	286	203	2	80	120	26	666	9.1
5-16	35	555	47	118	.398	23	56	.411	15	16	.938	7	51	58	59	63	1	13	27	1	132	3.8
TOT	/48 /	23545	3101	7593	.408	1049	2792	.376	1285	1612	.797	211	2004	2281	3811	2201	37	857	1435	214	8536	11.4
							EACH				202										220	
EAR 18-89	GP 49	MIN 1112	FGM 187	FGA 394	PCT. .475	3FG 71	3FGA 168	PCT. .423	FTM 45	FTA 53	PCT. .849	OFF. 21	DEF. 63	TOT. 84	AST. 138	PF 82	DQ. O	STL. 41	TO 52	BLK 4	PTS 490	AVG 10.0
19-90	63	1055	145	331	.438	87	181	.423	30	33	.909	11	42	53	110	87	1	30	30	2	407	6.5
90-91	73	843	146	344	.424	44	115	.383	26	27	.963	10	32	42	97	74	Ö	34	35	2	362	5.0
91-92	56	555	93	242	.384	36	96	.375	16	17	.941	7	17	24	54	33	0	14	22	1	238	4.3
TOT	241	3565	571	1311	.436	238	560	.425	117	130	.900	49	154	203	399	276	1	119	139	9	1497	6.2
RED			- 6-5		-101																	
EAR	GP	MIN	FGM	FGA	PCT.	3FG	3FGA		FTM	FTA	PCT.	OFF.	DEF.	TOT.	AST.	PF	DQ.	STL.	TO	BLK	PTS	AVG
39-00	31	845	89	230	.387	32	94	.340	69	76	.908	7	103	110	85	66	0	40	43	2	279	9.0
)0-01)1-02	74 79	2247 1408	217 121	495 291	.438 .416	103 24	250 92	.412 .261	136 79	157 94	.866 .840	21 18	287 192	308 210	263 136	155 87	0 2	98 61	74 32	12 5	673 345	9.1 4.4
12-03	63	784	49	126	.389	5	21	.238	41	50	.820	11	126	137	70	59	Ō	40	25	5	144	2.3
OT	247	5284	476	1142	.417	164	457	.359	325	377	.862	57	708	765	554	367	2	239	174	24	1441	5.8
RANI	DY HO	LCOI	NB - I	6-9, 2	225 -	FRES	NO S	TATE	; SAI	V DIE	GO S	TATE										
EAR	GP	MIN	FGM	FGA	PCT.	3FG	3FGA	PCT.	FTM		PCT.		DEF.	TOT.	AST.	PF	DQ.	STL.	TO	BLK	PTS	AVG
5-06	4	0	11	1-1	1.000	0	0	-	0	0	-	1	0	1	0	2	0	0	0	0	2	0.5
UST							INGTO															
	GP 07	MIN	FGM	FGA	PCT.	3FG	3FGA		FTM	FTA	PCT.	OFF.	DEF.	TOT.	AST.	PF	DQ.	STL.	TO	BLK	PTS	AVG
/EAR	27 72	510 2265	64 290	155 792	.413	26 161	60 440	.433	22 135	27 167	.815 ggg	8 31	55 260	63 201	45 153	40 137	0	19 gn	26 a3	15 21	176 876	6.5
5-16		2265 1325	290 151	782 394	.371 .383	161 97	449 270	.359 .359	135 41	164 46	.823 .891	31 19	260 150	291 169	153 85	134 79	1	80 67	93 47	31 21	876 440	12.2 11.6
5-16 7-18			<i>505</i>	1331	.379	284	<i>779</i>		198		.835	58	465	<i>523</i>	<i>283</i>	253	1	<i>166</i>	166	<i>67</i>	1492	10.9
5-16 7-18 8-19	38 137	4100	ວບວ																			
5-16 7-18 8-19 *OT	38 137	4100		6-N	175 -	NFW	NRI F	ANS														
5-16 7-18 8-19 'OT	38 137	4100		6-0, Fga	175 - Pct.	NEW 3FG	ORLE 3FGA		FTM	FTA	PCT.	OFF.	DEF.	TOT.	AST.	PF	DQ.	STL.	TO	BLK	PTS	AVG
5-16 7-18 8-19 707 WILE YEAR 16-77	38 137 BUR H GP 79	4100 OLLA MIN 2453	ND - FGM 509	FGA 1120	PCT. .454				158	192	.823	78	175	253	253	201	3	169	-	16	1176	14.9
5-16 7-18 8-19 rot	38 <i>137</i> B <u>UR H</u> GP	4100 Olla Min	<i>ND -</i> FGM	FGA	PCT.																	

A.W.	HOL1	- 6-7	, 210	- JAC	:KSOI	V STA	ITE															
YEAR	GP	MIN	FGM	FGA	PCT.	3FG	3FGA	PCT.	FTM	FTA	PCT.	OFF.	DEF.	TOT.	AST.	PF	DQ.	STL.	TO	BLK	PTS	AVG.
70-71	6	14	1	8	.125	-	-	-	2	3	.667	-	-	4	0	1	0	-		-	4	0.7
MIKE							OFOA	DOT	FTM	FTA	DOT	OFF	DEE	TOT	AOT	DE	DO.	OTI	TO	DI I/	DTO	AVO
YEAR 85-86	GP 24	MIN 447	FGM 73	FGA 155	PCT. .471	3FG	3FGA 10	PCT. .100	FTM 24	FTA 38	PCT. .632	OFF. 10	DEF. 20	TOT. 30	AST. 48	PF 40	DQ. 1	STL. 23	TO 23	BLK O	PTS 171	AVG. 7.1
DENN	IS H	OPSO.	N - 6	·5, 20	10 - O	HIO S	STATI	5														
YEAR 90-91	GP 61	MIN 728	FGM 104	FGA 244	PCT. .426	3FG	3FGA 5	PCT. .200	FTM	FTA 83	PCT. .663	OFF. 49	DEF. 60	TOT. 109	AST. 65	PF 79	DQ. O	STL. 25	TO 59	BLK 14	PTS 264	AVG. 4.3
91-92	2	10	1	2	.500	Ó	0	.200	55 0	00	.000	0	0	0	00	2	0	1	0	0	2	1.0
TOT	63	738	105	246	.427	1	5	.200	55	83	.663	49	60	109	65	81	0	26	59	16	266	4.2
<i>Larr</i> Year	y Hu Gp	GHES MIN	- 6-5 FGM	5, 185 Fga	- ST. PCT.	LOU 3FG	/S 3FGA	DOT	rm.	FTA	PCT.	OFF.	DEF.	TOT.	AOT	PF	no.	STL.	TO	BLK	PTS	AVG.
YEAK 07-08	6P 28	WIIN 810	125	323	.387	24	316A 68	PCT. .353	FTM 62	80	.775	UFF. 12	75	1 01. 87	AST. 87	48	DQ. O	39	44	erk Brk	336	AVG. 12.0
08-09	30	792	127	308	.412	40	102	.392	67	82	.817	6	88 163	94	59	51	1	36	36	9	361	12.0
TOT	58	1602	252	631	.399	64		.376	129	162	.796	18	103	181	146	99	1	75	80	15	697	12.0
<i>John</i> Year	HUM GP	IMER Min	<i>- 6-9</i> FGM	, 230 Fga	<i>PR</i> PCT.	INCE 3FG	TON 3FGA	PCT.	FTM	FTA	PCT.	OFF.	DEF.	TOT.	AST.	PF	DO.	STL.	TO	BLK	PTS	AVG.
73-74	18	186	23	46	.500	-	-	-	14	28	.500	13	24	37	13	30	0	3	-	1	60	3.3
LIND					95 - A																	
YEAR 08-09	GP 28	MIN 266	FGM 27	FGA 82	PCT. .329	3FG 16	3FGA 48	PCT. .333	FTM 3	FTA 5	PCT. .600	OFF. 2	DEF. 10	TOT. 12	AST. 37	PF 28	DQ. O	STL. 20	TO 19	BLK 1	PTS 73	AVG. 2.6
09-10	13	122	5	30	.167	1	13	.077	2	2	1.000	1	13	14	9	12	0	1	4	0	13	1.0
TOT	41	388	32	112	.286	17		.279	5	7	.714	3	23	26	46	40	0	21	23	1	86	2.2
<i>Chan</i> Yr	<i>IDLEH</i> Gp	<i>R Hut</i> Min	CHIS FGM	ON - I	6-7, 1 . PCT.	97 - 1 3FG		F STA PCT.	TE FTM	FTA	PCT.	OFF.	DEF.	TOT.	AST.	PF	DO.	STL.	TO	BLK	PTS	AVG.
1 n 18-19	44	895	96	209	.459	14	50	.280	23	38	.605	31	154	185	34	59	0	23	25	6	229	5.2
19-20	28	527	80	175	.457	12	38	.316	46	78	.590	18	90	108	26	47	1	27	27	7	218	7.8
20-21 TOT	7 79	64 1486	5 181	18 402	.278 .450	1 27	3 91	.333 .297	2 71	2 118	1.000 .602	50	19 263	20 313	4 64	9 115	0 1	1 51	5 57	0 13	13 460	1.9 5.8
TRAC	Y JAC	:KSOI	V - 6-	6, 21	5 - NO	TRE	DAM	E														
YEAR	GP	MIN	FGM	FGA	PCT.	3FG	3FGA	PCT.	FTM	FTA	PCT.	OFF.	DEF.	TOT.	AST.	PF	DQ.	STL.	TO	BLK	PTS	AVG.
81-82 82-83	38 78	412 1309	69 199	146 426	.473 .467	0 2	0 13	.154	32 92	39 126	.821 .730	28 87	23 92	51 179	22 105	43 132	0	11 64	18 83	3 11	170 492	4.5 6.3
TOT	116	1721	268	572	.469	2	13	.154	124	165	.752	115	115	230	127	175	Ö	<i>75</i>	101	14	662	5.7
					OUQU																	
YEAR 11-12	GP 11	MIN 120	FGM 20	FGA 49	PCT. .408	3FG 6	3FGA 10	PCT. .600	FTM 7	FTA 8	PCT. .875	OFF. 2	DEF. 8	TOT. 10	AST. 29	PF 20	DQ. 2	STL. 4	TO 14	BLK 2	PTS 53	AVG. 4.8
13-14	11	77	5	21	.238	1	5	.200	Ó	2	.000	0	7	7	17	11	0	2	5	Ü	11	1.0
TOT	22	197	25	70	.357	7 DV/		.467	7 - CWO	10 CT/	.700	2	15	17	46	31	2	6	19	2	64	2.9
<i>unni</i> Year	GP GP	FERIE Min	FGM	FGA	30 - A PCT.	nna 3FG	AFGA	PCT.	E SNO FTM	STA FTA	PCT.	OFF.	DEF.	TOT.	AST.	PF	DO.	STL.	TO	BLK	PTS	AVG.
03-04	19	187	24	66	.364	16	39	.410	12	19	.632	5	23	28	6	36	()	4	18	7	76	4.0
ALIZE	ЈОН	NSON	- 6- 7	7, 212	- MI	ssou	IRI ST	ATE														
YEAR 21-22	GP 16	MIN 121	FGM 12	FGA 23	PCT. .522	3FG	3FGA 2	PCT. .000	FTM 4	FTA 7	PCT. .571	OFF. 16	DEF. 20	TOT. 36	AST. 8	PF 15	DQ. 0	STL.	TO 8	BLK ()	PTS 28	AVG. 1.8
								.uuU	4	,	.071	10	LU	υU	U	10	U	U	U	U	20	1.0
<i>uave</i> Year	JUNI GP	VSON Min	-6-7 FGM	7, 210 Fga	- 371 PCT.	RACU 3FG	3EGA	PCT.	FTM	FTA	PCT.	OFF.	DEF.	TOT.	AST.	PF	DQ.	STL.	TO	BLK	PTS	AVG.
93-94	17	119	17	54	.315	0	1	.000	13	21	.619	9	7	16	4	7	Ö	4	9	0	47	2.8
					15 - N		_															
YEAR 09-10	GP 65	MIN 757	FGM 95	FGA 210	PCT. .452	3FG 15	3FGA 46	PCT. .326	FTM 51	FTA 70	PCT. .729	OFF. 34	DEF. 94	TOT. 128	AST. 48	PF 126	DQ. 3	STL. 21	TO 62	BLK 43	PTS 256	AVG. 3.9
10-11	13	123	17	41	.415	2	9	.222	6	13	.462	6	18	24	14	25	1	8	18	9	42	3.2
TOT	78	880	112	251	.446	17	55	.309	57	83	.687	40	112	152	62	151	4	29	80	<i>52</i>	298	3.8

					3, 205																	
EAR	GP	MIN	FGM	FGA	PCT.	3FG	3FGA				PCT.		DEF.				DQ.	STL.	TO	BLK		AV
3-04 8-09	41 8	734 42	72 4	203 11	.355 .364	7 1	33 2	.212 .500	22 0	37 0	.595	59 3	124 5	183 8	27 2	90 6	2	37 1	37 2	32 0	173 9	4. 1
)T	49	776	76	214	.355	8		.229	22		.595	62	129	191	29	96	2	38	39	32	182	3.
IIC.K	FY II	THNS	NN -	6-1N.	190 -	· AIIR	NRA															
AR	GP	MIN	FGM	FGA	PCT.	3FG	3FGA	PCT.		FTA	PCT.	OFF.	DEF.				DQ.	STL.	TO	BLK		AV
1-75	38	291	53	118	.449	-	-	-	37	58	.638	32	62	94	20	57	1	10	-	11	143	3.
5-76	81	2390	478 538	1033 1205	.463	-	-	-	283 324	360 407	.786	279 297	479 531	758 828	130 195	292	8	93 103	-	66 64	1239	15. 17.
6-77 7-78	81 81	2847 2870	561	1215	.446 .462	-		-	362	446	.796 .812	218	520	738	267	315 317	10 8	92	270	68	1400 1484	18.
1-70 B-79	82	2594	496	1105	.449				273	329	.830	193	434	627	380	286	9	88	312	59	1265	15.
OT		10992	2126	4676	.455	-	-	-	1279		.799			3045		1267	36	386	582		5531	15.
DLLIL	S JOH	NSOI	I - 6-	6, 20	0 - TE	EMPL	E															
EAR	GP 71	MIN	FGM	FGA	PCT.	3FG	3FGA	PCT.			PCT.		DEF.				DQ.	STL.	TO	BLK		AV
8-79 9-80	71 79	1734 1535	281 262	540 527	.520 .497	1	11	.091	88 82	110 93	.800 .882	58 50	169 113	227 163	163 161	182 165	2	54 59	114 96	33 24	650 607	9. 7.
'0T		<i>3269</i>	543	1067	.509	1		.091	170	203	.837	108	282	<i>390</i>	<i>324</i>	347	2	113	<i>210</i>	<i>57</i>	1257	8.
STEV	E JOH	INSO	N - 6:	10, 2	35 - l	OREG	ON S	TATE														
EAR	GP	MIN	FGM	FGA	PCT.	3FG	3FGA	PCT.	FTM		PCT.	OFF.	DEF.				DQ.	STL.	TO	BLK		AV
33-84 M OE	31	594	113 281	198	.571	0	0 3	-	64	110	.582 .718	68 146	98 291	166	18 64	119 265	8 7	15 37	59 151	21 62	290	9. 10.
14-85 T OT	74 105	1659 2253	394	516 714	.545 .552	0		.000.	181 245	252 362	.677	214	281 389	437 603	82	200 384	15	52	210	83	743 1033	9.
													_	003	02	304	IJ	JZ	210	03	1033	3.
<i>inth</i> Ear	<i>Ony</i> Gp	<i>Jone</i> Min	S - 6 FGM	<i>-6, 19</i> Fga	15 - G . PCT.	EORG 3FG	<i>ietov</i> 3fga				. as V Pct.		DEF.	. TOT.	AST.	PF	DQ.	STL.	TO	BLK	PTS	AV
8-89	8	65	5	15	.333	0		.000	2		1.000	4	4	8	4	7	0	2	1	1	12	1.
חומי	WFI	I INN	F9 - I	G-11 2	230 -	AI R	INV S	ΤΔΤ	F (GA)												
EAR	GP	MIN	FGM	FGA	PCT.	3FG	3FGA			_	PCT.	OFF.	DEF.	TOT.	AST.	PF	DQ.	STL.	TO	BLK	PTS	AV
4-85	42	885	53	115	.461	0	2	.000	36	47	.766	49	162	211	34	125	3	12	40	31	142	3.
CHAR	RLES	IONE	S - 6-	9. 21	5 - AL	BAN	Y STA	TE (GA)													
EAR.	GP	MIN	FGM	FGA	PCT.	3FG	3FGA	PCT.			PCT.	OFF.	DEF.				DQ.	STL.	TO	BLK		AV
34-85	3	29	2	4	.500	0	0	-	4	6	.667	2	4	6	1	6	0	0	4	5	8	2.
					0 - RL									TOT	AOT	Dr	DO.	OTI	TO	DIV	DTO	AV
EAR 18-99	GP 29	MIN 476	FGM 39	FGA 123	PCT. .317	3FG 19	3FGA 61	PCT. .311	. FTM 11	FTA 22	PCT. .500	OFF. 9	DEF. 33	. TOT. 42	AST . 41	. PF 30	DQ. O	STL. 18	TO 29	BLK 5	PTS 108	AV 3.
								.011			.000	Ü	00	72	-11	00	Ü	10	LU	Ü	100	0.
<i>Jekh</i> Year	GP	UIVE:	FGM	- <i>6-6,</i> FGA	210 - PCT.	- UNL 3FG	JV 3FGA	PCT.	FTM	FTA	PCT.	OFF.	DEF.	TOT.	AST.	PF	DQ.	STL.	TO	BLK	PTS	AV
1-22	51	899	105	195	.538	20		.328	56	70	.800	60	109	169	30	105	2	25	30	33	286	5.
nwia	HT II	ONFS	- 6-1	N. 211	O - HO	NISTI	nn															
EAR	GP	MIN	FGM	FGA	PCT.	3FG	3FGA	PCT.			PCT.	OFF.	DEF.				DQ.	STL.	TO	BLK		AV
9-80	53	1170	207	387	.535	0	0	-	119	165	.721	83	213	296	90	159	0	24	102	37	533	10
80-81 81-82	81 78	1574 2040	245 303	507 572	.483 .530	0 1	0	1.000	125 172	161 238	.776 .723	127 156	274 351	401 507	99 114	200 217	1	40 49	126 155	36 36	615 779	7. 10.
12-83	49	673	86	193	.446	Ö	Ú	1.000	47	75	.627	56	139	195	40	90	0	18	66	14	219	4.
OT		5457	841		.507	1	_	1.000	463	639	.725	422	977	1399	343	666	1	131	449		2146	8.
<u>MI</u> CH	IAEL .	IORD.	AN -	6-6, 2	216 - I	NOR1	H CA	ROLI	NA								_					
/EAR	GP						0.0	PCT.			PCT.	OFF.	DEF.		AST.	PF	DQ.	STL.	TO	BLK		AV
84-85	82	3144	837	1625	.515	9	52	.173	630	746	.845	167	367	534	481	285	4	196	291	69	2313	28.
35-86	18	451	150	328	.457	3	18	.167	105	125	.840	23	41	64	53	46	0	37	45	21	408	22.
36-87 27 00	82	3281	1098	2279	.482	12 7	66	.182	833	972 ogn	.857 0.41	166	264	430	377	237	0	236 259	272	125	3041	37
87-88 88-89	82 81	3311 3255	1069 966	1998 1795	.535 .538	27	53 98	.132 .276	723 674	860 793	.841 .850	139 149	310 503	449 652	485 650	270 247	2	234	252 290	131 65	2868 2633	35. 32.
18-89 19-90	82	3197	1034	1964	.526	92	245	.276	593	699	.848	149	422	565	519	241	0	234	247	54	2753	33.
10-90 10-91	82	3034	990	1837	.539	29	93	.312	571	671	.040 .851	118	374	492	453	229	1	223	202	83	2580	31.
11-92	80	3102	943	1818	.519	27	100	.270	491	590	.832	91	420	511	489	201	1	182	200	75	2404	30
12-93	78	3067	992	2003	.495	81	230	.352	476	569	.837	135	387	522	428	188	Ó	221	207	61	2541	32.
	17	668	166	404	.411	16	32	.500	109	136	.801	25	92	117	90	47	Ö	30	35	13	457	26.
		3090	916	1850	.495	111	260	.427	548	657	.834	148	395	543	352	195	Ō	180	197	42	2491	30.
94-95	82	JUJU	010					074	400	F70	000	110	ากก	400	000	100	Π	1//	100		0.401	
14-95 15-96 16-97	82	3106	920	1892	.486	111	297	.374	480	576	.833	113	369	482	352	156	0	140	166	44	2431	29.
94-95 95-96 96-97 97-98	82 82	3106 3181		1893	.486 .465 .505	111 30 555	297 126 1670	.238	565	721 8115	.033 .784 .838	130	345	482 475 5836	283 5012	151	0	140 141 2306	185	45	2357	29. 28 31.

EAR	GP	MIN	FGM	FGA	PCT.	3FG	3FGA	PCT.	FTM	FTA	PCT.	OFF.	DEF.	TOT.	AST.	PF	DQ.	STL.	TO	BLK	PTS	AVI
9-70	64	775	94	221	.425	-		-	88	123	.715	-	-	211	76	117	1	-	-	-	276	4.5
<i>arr</i> Ear	Y KEI GP	<i>Non -</i> Min	- <i>6-9,</i> FGM	210 ·	- MEN PCT.	APHIS 3FG	3FGA	PCT.	FTM	FTA	PCT.	OFF.	DEF.	TOT.	AST.	PF	DQ.	STL.	TO	BLK	PTS	AVI
CAN 0-81	77	2161	454	946	.480) []	Orua	PUI.	180	245	.735	179	219	398	120	160	2	75	161	18	1088	14.
1-82	60	1036	192	412	.466	0	0	-	50	88	.568	72	108	180	65	71	0	30	82	7	434	7.5
2-83 97	5 142	25 3222	2 648	6 1364	.333 .475	0 0	0 0	-	0 230	333	.691	252	3 330	4 582	0 185	2 233	0 2	1 106	2 245	0 25	4 1526	0.8 10. 2
TEV	E KER	RR - 6	-3, 18	80 - A	IRIZO	NA																
EAR 3-94	GP 82	MIN 2036	FGM 287	FGA 577	PCT. .497	3FG 52	3FGA 124	PCT. .419	FTM 83	FTA 97	PCT. .856	OFF. 26	DEF. 105	TOT. 131	AST. 210	PF 97	DQ. O	STL. 75	TO 57	BLK 3	PTS 709	AV 1
1-95	82	1839	261	495	.527	89	170	.524	63	81	.778	20	99	119	151	114	0	44	48	3	674	8.2
5-96	82	1919	244	482	.506	122	237	.515	78	84	.929	25	85	110	192	109	0	63	42	2	688	8.
6-97 7-98	82 50	1861 1119	249 137	467 302	.533 .454	110 57	237 130	.464 .438	54 45	67 49	.806 .918	29 14	101 63	130 77	175 96	98 71	0	67 26	43 27	3 5	662 376	8. 7.
9T	<i>378</i>	8774		2323	.507	430		.479	<i>323</i>	<i>378</i>	.854	114	453	567	824	489	0	275	217	16	<i>3109</i>	8.
					- MAS																	
AR 3-00	GP 6	MIN 41	FGM 4	FGA 10	PCT. .400	3FG 0	3FGA 0	PCT.	FTM 2	FTA 2	PCT. 1.000	OFF. O	DEF. 7	TOT. 7	AST.	PF 8	DQ.	STL.	TO	BLK 1	PTS 10	AV 1.
					18 - I																	
EAR 6-07	GP 33	MIN 231	FGM 27	FGA 70	PCT. .386	3FG 0	3FGA 6	PCT. .000	FTM 19	FTA 26	PCT. .731	OFF. 20	DEF. 37	TOT. 57	AST. 21	PF 53	DQ. O	STL. 10	TO 16	BLK 1	PTS 73	AV 2.
7-08	9	105	12	31	.387	0	1	.000	8	14	.571	6	14	20	8	11	0	6	6	Ó	32	3.
)T	42	236	39	101	.386	0	7	.000	27	40	.675	26	51	77	29	64	0	16	22	1	105	2.
ean Ar	KILP GP	PATRI Min	CK -	6-4, 2 Fga	210 - PCT.	CINCI 3FG	NNA 3FGA		FTM	FTA	PCT.	OFF.	DEF.	TOT.	AST.	PF	DQ.	STL.	TO	BLK	PTS	AV
-18	9	214	47	107	.439	19	48	.396	26	32	.813	3	22	25	13	8	O.	6	12	3	139	15.
			175 -																			
EAR 1-71	GP 55	MIN 645	FGM 100	FGA 228	PCT. .439	3FG	3FGA	PCT.	FTM 64	FTA 79	PCT. .810	OFF.	DEF.	TOT. 68	AST. 78	PF 55	DQ. O	STL.	TO	BLK	PTS 264	AV
-72	73	1017	162	356	.455	-	-	-	89	113	.788	-	-	81	101	103	Ö	-	-	-	413	5.
2-73 OT	65 193	785 2447	116 378	263 847	.441 .446	-	-	-	44 197	52 244	.846 .807	-	-	76 225	81 260	76 234	0 0	-	-	-	276 953	4.
TAC	EY KI	NG -	6-11,	250 ·	- OKL	AHON	//A															
AR	GP 82	MIN	FGM	FGA	PCT.	3FG	3FGA	PCT.	FTM	FTA	PCT.	OFF.	DEF.	TOT. 384	AST.	PF	DQ.	STL.	TO	BLK	PTS	AV
3-90)-91	76	1777 1198	267 156	530 334	.504 .467	0	1	.000	194 107	267 152	.727 .704	169 72	215 136	208	87 65	215 134	0	38 24	119 91	58 42	728 419	8. 5.
-92	79	1268	215	425	.506	2	5	.400	119	158	.753	87	118	205	77	129	0	21	76	25	551	7.
2-93 3-94	76 31	1059 537	160 68	340 171	.471 .398	2	6 2	.333	86 36	122 53	.705 .679	105 50	102 82	207 132	71 39	128 64	0	26 18	70 43	20 12	408 172	5. 5.
)T		<i>5839</i>	866	1800	.481	4		.250	542	<i>752</i>	.721	483	653	1136	339	670	1	127		157	2278	6.
					TRE						DOT	OFF	DEF	707	107	D.F.		071		DI II	PTO	***
AR -98	GP 46	MIN 397	FGM 39	FGA 106	PCT. .368	3FG 0	3FGA 0	PCT.	FTM 15	FTA 18	PCT. .833	OFF. 27	DEF. 50	TOT. 77	AST. 30	PF 63	DQ. O	STL. 4	TO 28	BLK 5	PTS 93	AV 2.1
_					ARQU																	
AR 6-67	GP 78	MIN 1655	FGM 329	FGA 773	PCT. .426	3FG	3FGA	PCT.	FTM 134	FTA 222	PCT. .604	OFF.	DEF.	TOT. 479	AST. 70	PF 204	DQ. 3	STL.	TO -	BLK -	PTS 792	AV 10.
					- VAN																	
AR	GP oc		FGM		PCT.						PCT.			TOT.			DQ.			BLK		
-20)-21	36 13	559 94	82 9	187 27	.439	31 6	108 23	.287	20 2	28 4	.714 .500	22 1	62 14	84 15	32 4	54 1	1	11 2	14 1	26 7	215 26	6.I 2.I
T		653		214		37					.688	23	76	99	36	55	1	13		33		
VI F	KOR				CREIL																	
AR					PCT.									TOT.							PTS	

0-11 1-12 TOT	82 65 147	1649 1469 3118	242 178 420	557 412 969	.434 .432 .433	120 118 238	289 271 560	.415 .435 .425	77 55 132	87 66 153	.885 .833 .863	12 26 38	138 133 271	150 159 309	124 112 236	156 110 266	0 0 0	35 36 71	60 53 113	20 15 35	681 529 1210	8.3 8.1 8.2
			-,-	05 - I																		
/EAR /6-77	GP 53	MIN 480	FGM 73	FGA 152	PCT. .480	3FG	3FGA	PCT.	FTM 28	FTA 41	PCT. .683	OFF. 21	DEF. 26	TOT. 47	AST. 39	PF 77	DQ. 1	STL. 18	TO -	BLK 1	PTS 174	AVG. 3.3
				K - 6																		
/EAR 94-95	GP 19	MIN 287	FGM 28	FGA 72	PCT. .389	3FG 0	3FGA O	PCT.	FTM 27	FTA 30	PCT. .900	OFF. 19	DEF. 40	TOT. 59	AST. 26	PF 34	DQ. O	STL. 9	TO 25	BLK 2	PTS 83	AVG. 4.4
				235 -			OFOA	DOT	FTM	FTA	DOT	055	DEF	TOT	AOT	D.F.	DO.	OTI	TO	DI I/	DTO	AVO
/EAR 93-94	GP 75	MIN 1808	FGM 313	FGA 726	PCT. .431	3FG 32	3FGA 118	PCT. .271	FTM 156	FTA 210	PCT. .743	OFF. 98	DEF. 199	TOT. 297	AST. 252	PF 122	DQ. O	STL. 81	TO 167	BLK 33	PTS 814	AVG. 10.9
94-95	81	2584	487	967	.504	62	198	.313	235	314	.748	155	285	440	372	163	1	102	165	16	1271	15.7
95-96 96-97	81 57	2103 1610	386 285	787 605	.490 .471	87 50	216 151	.403 .331	206 134	267 174	.772 .770	115 94	208 167	323 261	287 256	150 97	0 1	64 60	114 91	28 29	1065 754	13.1 13.2
97-98	74	2235	383	841	.455	63	174	.362	155	219	.708	121	206	327	314	149	0	76	154	37	984	13.3
98-99 99-00	44 24	1654 868	315 148	750 388	.420	39 18	137 78	.285	159 118	215 155	.740 .761	65 37	245 93	310 130	235	82 51	0	49 44	121 75	11	828	18.8 18.0
70 <i>T</i>		12862		5064	.381 .458	351	1072	.231 .327		1554	.748	685		2088	124 1840	814	2	476	887	19 173	432 6148	16.0 14.1
MARI	K LAN	IDSBL	ERGE	R - 6-	8, 22	5 - N	IINNE	SOT	A; AR	rizoi	VA ST	ATE										
YEAR	GP	MIN	FGM	FGA	PCT.	3FG	3FGA	PCT.		FTA	PCT.	OFF.	DEF.	TOT.	AST.	PF	DQ.	STL.	TO	BLK	PTS	AVG.
77-78 78-79	62 80	926 1959	127 278	251 585	.506 .475		-	-	91 91	157 194	.580 .469	110 292	191 450	301 742	41 68	78 125	0	21 27	69 149	6 22	345 647	5.6 8.1
79-80	54	1136	183	346	.529	0	0	-	87	166	.524	157	293	450	32	113	1	23	75	17	453	8.4
TOT	196	4021	588	1182	.497	0	0	-	269	517	.520	559	934	1493	141	316	1	71	293	45	1445	7.4
ANDR			- <i>6-1</i> 1	,				DOT	FTM	FTA	DOT	OFF	DEF	TOT	AOT	nr	DO.	OTI	TO	DI I/	DTO	AVO
YEAR 98-99	GP 21	MIN 386	FGM 32	FGA 99	PCT. .323	3FG 0	3FGA O	PCT.	FTM 16	FTA 23	PCT. .696	OFF. 33	DEF. 60	TOT. 93	AST. 13	PF 43	DQ. O	STL. 5	TO 17	BLK 12	PTS 80	AVG. 3.8
				- TEX																		
YEAR 09-10	GP 12	MIN 135	FGM 21	FGA 45	PCT. .467	3FG 4	3FGA 12	PCT. .333	FTM 20	FTA 27	PCT. .741	OFF. 3	DEF. 11	TOT. 14	AST. 16	PF 8	DQ. O	STL. 4	TO 12	BLK O	PTS 66	AVG. 5.5
RUST	Y LAI	RUE -	6-3,	185 -	WAK	E FOI	REST															
YEAR	GP	MIN	FGM	FGA	PCT.	3FG	3FGA	PCT.	FTM	FTA	PCT.	OFF.	DEF.	TOT.	AST.	PF	DQ.	STL.	TO	BLK	PTS	AVG.
97-98 98-99	14 43	140 732	20 78	49 217	.408 .359	4 30	16 89	.250 .337	5 17	8 17	.625 1.000	1	7 47	8 56	5 63	12 66	0	3 33	6 34	1	49 203	3.5 4.7
99-00	4	129	15	43	.349	2	14	.143	5	7	.714	1	9	10	11	9	0	7	7	0	37	9.3
TOT IOHN	61 LASI	1001 KOWS	113 KI - L	309 6-6. 1	.366 90 - 1	36 INDIA	119 INA	.303	27	32	.844	11	63	74	79	87	0	43	47	4	289	4.7
YEAR	GP	MIN	FGM	FGA	PCT.	3FG	3FGA	PCT.	FTM	FTA	PCT.	OFF.	DEF.	TOT.	AST.	PF	DQ.	STL.	TO	BLK	PTS	AVG.
75-76 76-77	71 47	1570 562	284 75	690 212	.412 .354	-	-	-	87 27	120 30	.725 .900	52 16	167 47	219 63	55 44	90 22	0	56 32	-	10 2	655 177	9.2 3.8
TOT	118	2132	359	902	.398	-	-	-	114	<i>150</i>	.760	68	214	282	99	112	0	88	-	12	832	7.1
<i>IOFFI</i>	REY L	AUVE	RGNI	: - 6- i	11, 22	0 - F	RANC	Έ														
YEAR	GP	MIN	FGM	FGA	PCT.	3FG		PCT.		FTA	PCT.	OFF.	DEF.	TOT.	AST.	PF	DQ.	STL.	TO	BLK	PTS	AVG.
16-17	20	241	37	92	.402	6	20	.300	9	15	.600	21	47	68	19	12	1	7	16	0	89	4.5
zach Year	<i>LAVI</i> GP	INE -	6-5, 2	208 - Fga	UCLA PCT.	3FG	3FGA	PCT.	FTM	FTA	PCT.	OFF.	DEF.	TOT.	AST.	PF	DO.	STL.	TO	BLK	PTS	AVG.
17-18	24	656	136	355	.383	42	123	.341	87	107	.813	9	85	94	72	55	O.	24	43	4	401	16.7
18-19	63	2171	530	1135	.467	120	321	.374	312	375	.832	40	254	294	283	140	1	60	215	26	1492	23.7
19-20 on or	60	2085	539	1199	.450	184	484	.380	268	334	.802	41	248	289	254	131	1	88	206	28	1530	25.5
20-21 21-22	58 67	2034 2328	569 565	1123 1186	.507 .476	200 185	477 475	.419 .389	253 320	298 375	.849 .853	36 22	253 286	289 308	282 303	138 120	0	46 41	203 171	27 23	1591 1635	27.4 24.4
	UI		<i>2339</i>	4998	.461	731		.389	1240		.833	148	1126	1274	1194	584	2	259	838	108	6649	24.4

/R	GP	MIN	FGM	FGA	PCT.	3FG	3FGA	PCT.	FTM	FTA	PCT.	OFF.	DEF.	TOT.	AST.	PF	DQ.	STL.	TO	BLK	PTS	AVO
3-19	6	167	38	87	.437	2	5	.400	8	11	.727	4	23	27	30	14	0	11	10	1	86	14.
ONI	IIE LE	STER	? - 6- <i>i</i>	2, 175	i - 101	WA																
EAR	GP	MIN	FGM	FGA	PCT.	3FG	3FGA	PCT.	FTM	FTA	PCT.	OFF.	DEF.	TOT.	AST.	PF	DQ.	STL.	TO	BLK	PTS	AV
0-81	8 7E	83 2252	10 329	24	.417 .501	0	0 8	.500	10 208	11 256	.909 .813	3 75	3 138	6 213	7 362	5 1E0	0 2	2 80	9 185	0	30	3.1
1-82 2-83	75 65	1437	202	657 446	.aui .453	4 0	5	.000 .000	124	200 171	.813	75 46	126	172	332	158 121	2	80 51	134	14 6	870 528	11.I 8.
3-84	43	687	78	188	.415	1	5	.200	75	87	.862	20	26	46	168	59	1	30	72	6	232	5.
ОТ	191	4459	619	1315	.471	5	18	.278	417	525	.794	144	293	437	869	343	5	163	400	26	1660	8.
LIFI	ORD	LETT	- 6-3	. 170	- FLO	RIDA	ı															
EAR	GP	MIN	FGM	FGA	PCT.	3FG	3FGA	PCT.	FTM	FTA	PCT.	OFF.	DEF.	TOT.	AST.	PF	DQ.	STL.	TO	BLK	PTS	AV
9-90	4	28	2	8	.250	0	0	-	0	0	-	0	0	0	1	8	0	0	2	0	4	1.1
					<i>225</i> ·			_														
EAR O O1	GP	MIN	FGM	FGA	PCT.	3FG	3FGA ∆	PCT.	FTM	FTA	PCT.	OFF.	DEF.	TOT.	AST.	PF	DQ.	STL.	TO	BLK	PTS	A۷
0-91 1-92	78 79	1013 1020	127 125	282 251	.450 .498	1	6	.250 .167	59 60	91 96	.648 .625	99 109	126 118	225 227	56 66	143 134	0	29 27	50 42	43 45	314 311	4. 3.
OT	<i>157</i>	2033	252	<i>533</i>	.473	2		.200	<i>119</i>	<i>187</i>	.636	208	244	452	122	277	0	56	92	88	<i>625</i>	4.
ZANI	וו ז ער	/INGS	RTON	- 6-4	. 209	-10	UISIA	NA S	TATE													
EAR	GP	MIN	FGM	FGA	PCT.	3FG	3FGA	PCT.	FTM	FTA	PCT.	OFF.	DEF.	TOT.	AST.	PF	DQ.	STL.	TO	BLK	PTS	AV
5-06	5	22	0	2	.000	-	-	-	-	-	-	1	3	4	1	6	0	1	1	0	0	0.
<i>CO1</i>	TLL	OYD -	6-10 ,	230	- ARI	ZONA	STA	TE														
EAR 8-79	GP 67	MIN 465	FGM 42	FGA 120	PCT. .350	3FG	3FGA	PCT.	FTM 27	FTA	PCT. .574	OFF. 48	DEF. 45	TOT. 93	AST. 32	PF 86	DQ. O	STL .	TO 43	BLK 8	PTS 111	AV 1.
D-/8	D/	400	42	120	.300	-	-	-	21	47	.0/4	40	40	90	JΖ	80	U	ช	43	Ö	III	I.
					· NEW			DOT	FTM	FTA	DOT	OFF	DEE	TOT	AOT	DF	DO.	071	TO	DIV	DTO	AM
EAR 13-94	GP 27	MIN 513	FGM 85	FGA 176	PCT. .483	3FG 0	3FGA O	PCT.	FTM 34	FTA 45	PCT. .756	OFF. 42	DEF. 96	TOT. 138	AST. 63	PF 85	DQ. 2	STL. 10	TO 40	BLK 21	PTS 204	AV 7.
94-95	55	1001	135	302	.447	Ö	2	.000	88	107	.882	82	181	263	73	177	5	24	86	45	358	6.
95-96	62	1641	242	502	.482	Ö	Ō	-	80	103	.777	104	214	318	119	223	4	22	114	84	564	9.
96-97	59	1472	221	485	.456	0	2	.000	95	120	.792	121	211	332	141	191	5	23	111	66	537	9.
97-98	58	1703	277	609	.455	0	0	-	109	148	.736	113	228	341	161	206	7	34	130	62	663	11.4
TOT	261	6330	960	2074	.463	0	4	.000	406	523	.776	462	930	1392	557	882	23	113	481	278	2326	8.
ROBI	N LOI	PEZ -	7-0, 2	277 -	STAN	<i>IFORL</i>	7															
EAR	GP	MIN	FGM	FGA	PCT.	3FG	3FGA	PCT.	FTM	FTA	PCT.	OFF.	DEF.	TOT.	AST.	PF	DQ.	STL.	TO	BLK	PTS	AV
6-17	81	2271	382	775	.493	0	2	.000	75	104	.721	244	276	520	80	151	0	18	91	117	839	10.4
7-18 R-19	64 74	1690	342 304	645	.530 .568	4	14 31	.286	68 89	90 123	.756 .724	134 140	156 146	290 286	124 89	109 124	1 0	14 11	107	53 78	756 704	11.
อ-เช '0T	219	1606 5567	1028	535 1955	.526	11		.220 .234	232	317	.724 .732	518	578	200 1096	293	384	<i>1</i>	<i>43</i>	96 294		22 99	9.1 10. 3
RNR	INVF	- 6-8	215	- SN	UTHE	RN III	VIVF	29 <i>/T</i> V	,													
EAR	GP	MIN	FGM	FGA	PCT.	3FG	3FGA		FTM	FTA	PCT.	OFF.	DEF.	тот.	AST.	PF	DQ.	STL.	TO	BLK	PTS	AV
8-69 o 70	35	315	69	166	.416	-	-	-	42	58	.724	-	-	86 712	14	37 200	0	-	-	-	180	5 91
9-70 0-71	82	3123 3482	640 765	1373 1710	.466 .447	-	-	-	442 513	525 619	.842 .829	-	-	712 690	148 185	260 259	2 0	-	-	-	1722 2043	21. 25.
u-/1 1-72	81 79	3482	/65 819	1854	.447	-	-	-	399	509	.829		-	518	185 125	235	2	-	-		2043	25.
2-73	82	3033	774	1794	.431	-	-	-	347	421	.824			532	119	240	1	-	-		1895	23
3-74	82	3292	731	1752	.417	-	-	-	323	395	.818	183	309	492	130	221	i	84	-	28	1785	21.
4-75	61	2401	539	1256	.429	-	-	-	264	318	.830	99	286	385	102	209	3	63	-	12	1342	22.
5-76	76	2823	543	1391	.390	-	-	-	362	452	.801	191	319	510	145	233	3	63	-	10	1448	19
6-77 TOT	14 592 .	496 22073	68 4948	201 11497	.338 .430	-	-	-	35 2727 .	46 3343	.761 .816	38 511	35 949	73 3998	23 9991	47 1741	1 13	8 218	-	2 52	171 12623	12. 21.
						VI OD	יעח.	חעות								,						
UNIV	GP	AS III Min	FGM	<i>I, 103</i> FGA	PCT.	YLOR 3FG	3FGA	PCT.	FTM	FTA	PCT.	OFF.	DEF.	TOT.	AST.	PF	DQ.	STL.	TO	BLK	PTS	AV
		10	1	3	.333	0	1	.000	0	2	.000	0	0	0	1	0	Ö	0	0	0	2	1.
/EAR 0-11	2	10				_								-								
'EAR	2 49 51	726 736	143 144	358 361	.399 . 399	55 55	140	.393 .390	28 28	32 34	.875 .824	22 22	54 54	76 76	108 109	42 42	0	19 19	42 42	1	369 371	7. 7.

R	GP	MIN	FGM	Caba Fga	PCT.	3FG		PCT.	FTM		PCT.	OFF.	DEF.	TOT.	AST.	PF	DQ.	STL.	TO	BLK	PTS	AVG
1-19	29	546	69	175	.394	31	94	.330	27	35	.771	7	72	79	22	59	0	15	16	7	196	6.8
					· EAST																	
'EAR 9-80	GP 23	MIN 526	FGM 77	FGA 149	PCT. .517	3FG	3FGA 4	.000	FTM 23	FTA 33	PCT. .697	OFF. 25	DEF. 24	TOT. 49	AST. 33	PF 34	DQ. O	STL. 20	TO 26	BLK 3	PTS 183	AVG 8.0
0-81	3	16	1	6	.167	0	0	-	1	2	.500	0	1	1	1	3	Ö	1	0	Ö	3	1.0
ОТ	26	542	78	155	.503	0	4	.000	24	35	.686	25	25	50	34	37	0	21	26	3	186	7.2
					URDU																	
EAR 5-86	GP 82	MIN 2426	FGM 285	FGA 592	PCT. .483	3FG 58	3FGA 140	PCT. .414	FTM 73	FTA 90	PCT. .811	OFF. 41	DEF. 137	TOT. 178	AST. 446	PF 201	DQ. 1	STL. 81	TO 117	BLK 11	PTS 703	AVG 8.6
ИДТІ	T MAI	NNF	V - 6-	3 20	0 - V	annı	RRII	T. PE	:NNC	VI II	ania											
EAR	GP	MIN	FGM	FGA	PCT.	3FG	3FGA	PCT.	FTM	FTA	PCT.	OFF.	DEF.	TOT.	AST.	PF	DQ.	STL.	TO	BLK	PTS	AVG
9-00	51	1175	114	318	.358	62	174	.356	37	45	.822	10	54	64	138	42	0	32	63	3	327	6.4
					<i>JACK</i> :																	
EAR 9-70	GP 38	MIN 616	FGM 87	FGA 255	PCT. .341	3FG	3FGA	PCT.	FTM 37	FTA 48	PCT. .771	OFF.	DEF.	TOT. 197	AST. 34	PF 89	DQ. 1	STL.	TO -	BLK -	PTS 211	AVG 5.6
ACK	MAR	IN - U	6-6, 2	200 -	DUKE																	
EAR	GP	MIN	FGM	FGA	PCT.	3FG	3FGA	PCT.	FTM	FTA	PCT.	OFF.	DEF.	TOT.	AST.	PF	DQ.	STL.	TO	BLK	PTS	AVG
5-76 6-77	67 54	1631 869	302 167	718 359	.421 .465	-			134 31	155 39	.865 .795	59 27	153 64	212 91	118 62	134 85	0	38 13	-	5 6	738 365	11.0 6.8
OT		2500	469	1077	.435	-	-	-	165	194	.851	86	217	303	180	219	O	51	0	11	1103	9.1
AUR	I MA	RKKA	NEN	- 7-0 ,	227	- ARI	ZONA	1														
EAR	GP	MIN	FGM	FGA	PCT.	3FG	3FGA		FTM	FTA	PCT.	OFF.	DEF.	TOT.	AST.	PF	DQ.	STL.	TO	BLK	PTS	AVG
7-18 3-19	68 52	2020 1682	374 342	862 795	.434 .430	145 120	401 332	.362 .361	140 170	166 195	.843 .872	79 74	429 396	508 470	79 75	103 122	0	39 37	83 85	40 33	1033 974	15.2 18.7
3-20	50	1492	251	591	.425	109	317	.344	126	153	.824	60	253	313	74	74	0	42	81	23	737	14
0-21 '0T	51 221	1317 6511	250 1217	521 2769	.480 .440	119 493	296 1346	.402 .366	76 512	92 606	.826 .845	35 248	233 1311	268 1559	45 273	75 396	0 0	26 144	52 301	15 111	695 3439	13.6 15.6
DONY	/ELL I	WARS	SHALI	L - 6	9, 23	0 - C	ONNE	CTIC	UT													
EAR	GP	MIN	FGM	FGA	PCT.	3FG	3FGA	PCT.	FTM	FTA	PCT.	OFF.	DEF.	TOT.	AST.	PF	DQ.	STL.	TO	BLK	PTS	AVG
2-03 3-04	78 16	2378 408	421 57	918 136	.459 .419	33 11	87 27	.379 .407	167 14	221 20	.756 .700	234 28	465 71	699 99	137 28	234 47	3	95 13	135 22	85 20	1042 139	13.4 8.7
OT	94	2786	478	1054	.454	44	114	.386	181	241	.751	262	536	798	165	281	4	108	157	105	1181	12.6
					20 - K																	
EAR 1-14	GP 6	MIN 48	FGM 5	FGA 8	PCT. .625	3FG 3		PCT. .600	FTM 2	FTA 4	PCT. .500	OFF.	DEF. 4	TOT. 5	AST. 2	PF 3	DQ. O	STL.	TO	BLK O	PTS 15	AVG 2.5
ngf	R MA	ISON.	IR	6-5.	200 ·	- VIR	GINIA	,														
EAR	GP	MIN	FGM	FGA	PCT.	3FG	3FGA	PCT.	FTM	FTA	PCT.	OFF.	DEF.	TOT.	AST.	PF	DQ.	STL.	TO	BLK	PTS	AVG
2-03 3-04	17 3	113 43	11 1	31 11	.355 .091	6 1	18 6	.333 .167	2 0	2 0	1.000	2	10 3	12 3	12 3	20 5	0	4	5 2	0	30 3	1.8 1.0
OT	20	156	12	42	.286	7	24	.292	2		1.000	2	13	15	15	25	0	5	7	0	33	1.7
) - WI																	
EAR 4-85	GP 78	MIN 1523	FGM 191	FGA 386	PCT. .495	3FG 2	3FGA 16	PCT. .125	FTM 59	FTA 85	PCT. .694	OFF. 16	DEF. 51	TOT. 67	AST. 354	PF 133	DQ. O	STL. 73	TO 124	BLK 12	PTS 443	AVG 5.7
ሮበፕ	т ма	V - 6	-7 <i>2</i> 1	5 - III	IDIAN	И																
EAR	GP	MIN	FGM	FGA	PCT.	3FG	3FGA	PCT.	FTM	FTA	PCT.	OFF.	DEF.	TOT.	AST.	PF	DQ.	STL.	TO	BLK	PTS	AVE
6-77	72	2369	431	955	.451	-	-	-	188	227	.828	141	296	437	145	185	2	78	-	17	1050	14.6
7-78 B-79	55 37	1802 403	280 59	617 136	.454 .434	-	-	-	175 30	216 40	.810 .750	118 14	214 50	332 64	114 39	170 51	4 0	50 22	125 51	6 1	735 148	13.4 4.0
9-80	54	1298	264	587	.450	0	4	.000	144	172	.837	78	140	218	104	126	2	45	77	5	672	12.4
0-81 '0T	63	815	165	338	.488	0	0	-	113	149	.758	62	93	155	63	83	0	35	71	7	443	7.0
	281	6687	1199	2633	.455	0	4	.000	650	804	.808	413	793	1206	465	615	8	230	324	36	3048	10.8

EAR	MUU. GP	<i>LUNG</i> Min	FGM	, 103 FGA	PCT.			рот	FTM	ETV	PCT.	OFF.	DEF.	TOT	ДОТ	PF	DO.	ОТІ	TO	עום	рто	A۱
-22	1	WIIN 3	1 TUNI	rua 1		316	JFGA ()	PGI.	0	0	PG1.	UFF.	UEF.	TOT. 0	AST.	0	иц. О	STL.	TO 1	BLK O	PTS 2	AV 2
ΔIII	MCI	CRACI	KFN -	6-4	1 <i>2</i> 0 -	· CAI	CTAT	F-NA	RTH	RING	F											
AR	GP	MIN	FGM	FGA	PCT.				FTM		PCT.	OFF.	DEF.	TOT.	AST.	PF	DQ.	STL.	TO	BLK	PTS	A۱
-77	9	119	18	47	.383	-	-	-	11	18	.611	6	10	16	14	17	0	6	-	0	47	5
nnı	IFV I	ACCR/	1V - A	i- <i>R.</i> 2	35 -	וווח ו	cvii i	F														
AR	GP	MIN	FGM	FGA	PCT.			PCT.	FTM	FTA	PCT.	OFF.	DEF.	TOT.	AST.	PF	DQ.	STL.	TO	BLK	PTS	A۱
2-93	64	1019	92	204	.451	2	5	.400	36	52	.692	53	105	158	81	99	0	12	53	15	222	3
		DERM	OTT -	· <i>6-8,</i>	<i>218</i> ·	- CRE	IGHT	ON														
AR	GP	MIN	FGM	FGA	PCT.		3FGA		FTM	FTA	PCT.	OFF.	DEF.	TOT.	AST.	PF	DQ.	STL.	TO	BLK	PTS	A۱
-15	36 81	321 1861	43	107 644	.402 .452	13	41	.317	10	15	.667	6	37	43	6	29	0	4	17	1	109	3
5-16 3-17	44	1078	291 166	373	.445	110 56	259 150	.425 .373	72 59	84 67	.857 .881	37 14	158 116	195 130	59 45	127 57	0	14 11	53 32	6 4	764 447	9 10
0 T		<i>3260</i>	<i>500</i>	1124	.445	179	450		<i>141</i>	166	.849	57	311	<i>368</i>	110	213	0	29	102	11	1320	8
ENN	IEDY	MCIN	TOSH	I - 6-	7. 22	5 - E/	ISTER	RN M	ICHIE	AN												
AR	GP	MIN	FGM	FGA	PCT.			PCT.	FTM	FTA	PCT.	OFF.	DEF.	TOT.	AST.	PF	DQ.	STL.	TO	BLK	PTS	A
-72	43	405	57	168	.339	-	-	-	21	44	.477	-	-	89	18	41	0	-	-	-	135	- 1
?-73 ?T	3 46	33 438	8 65	13 181	.615 .359	-	-	-	0 21	2 46	.000 .457	0	0	9 98	1 19	4 45	0 0	-	-	-	16 151	3
,,,,	/					UODT	,,,,,,,	TEDI	_			_	-				_					•
<i>illi</i> Ar	GP	KINN <u>e</u> Min	FGM	FGA	<i>bu - I</i> I Pct.		HWE3 3FGA			FTA	PCT,	OFF.	DEF.	TOT.	AST.	PF	DO.	STL.	TO	BLK	PTS	A۱
5-86	9	83	10	23	.435	0	0	-	2		1.000	1	4	5	13	9	0	3	2	0	22	2
LFO	NZO	мскі	NNIE	- 6-8	. 215	- UW	-GRE	EN B	AY													
AR	GP	MIN	FGM	FGA	PCT.	3FG		PCT.	FTM		PCT.	OFF.	DEF.	TOT.	AST.	PF	DQ.	STL.	TO	BLK	PTS	A۱
-22	17	206	24	61	.393	9	27	.333	2	8	.250	13	20	33	5	26	0	2	7	3	59	3
		CLEM																				
EAR 6-67	GP 79	MIN 1382	FGM 258	FGA 670	PCT. .385	3FG	3FGA	PCT.	FTM 210	FTA 272	PCT. .772	OFF.	DEF.	TOT. 374	AST. 62	PF 189	DQ. 2	STL.	TO	BLK	PTS 726	A\ g
7-68	76	2100	374	940	.398			_	215	276	.779			430	130	219	4			-	963	12
OT	155	3482	632	1610	.393	-	-	-	425	548	.776	-	-	804	192	408	6	-	-	-	1689	10.
OHN	MEN	IGELT	- 6-2	2, 195	i – AU	BURI	V															
AR	GP	MIN	FGM	FGA	PCT.	3FG	3FGA	PCT.	FTM	FTA	PCT.	OFF.	DEF.	TOT.	AST.	PF	DQ.	STL.	TO	BLK	PTS	A۱
3-77	61	1178	209	458	.456	-	-	-	89	113	.788	29	81	110	114	102	2	37	-	4	507	8
7-78 o 70	81 70	1767 1705	325	675	.481	-	-	-	184	238	.773	41	88	129	232	169	0	51	124	4	834	10
8-79 9-80	75 36	1705 387	338 90	689 166	.491 .542	0	6	.000	150 39	182 49	.824 .796	25 3	93 20	118 23	187 38	148 54	1 0	46 10	120 36	4 0	826 219	11
OT .				1988	.484	0		.000	<i>462</i>	<i>582</i>	.794	98	282	<i>380</i>	<i>571</i>	<i>473</i>	3	144	<i>280</i>		2386	9.
NN I	MFRI	CER -	6-7	21N -	KFN1	TICK	,															
EAR	GP	MIN	FGM	FGA	PCT.	3FG	3FGA	PCT.	FTM	FTA	PCT.	OFF.	DEF.	TOT.	AST.	PF	DQ.	STL.	TO	BLK	PTS	A۱
0-01	61	2535	500	1121	.446	14	46	.304	188	228	.825	72	164	236	201	148	3	78	129	27	1202	19
-02 77	40 101	1503 4038	286 786	717 1838	.399 .428	17 31	57 103	.298 . 301	84 272	108 336	.778 .810	44 116	111 275	155 391	118 319	86 234	1 4	30 108	79 208	10 37	673 1875	16 18 ,
									-				-				•	•	-50			
<i>kau</i> Ar	GP	<i>LER -</i> Min	<i>/-U,</i> .	261 - Fga	PUKI PCT.	JUE 3FG	3FGA	PCT.	FTM	FTA	PCT.	OFF.	DEF.	TOT.	AST.	PF	DQ.	STL.	TO	BLK	PTS	A
)-01	57	1434	168	386	.435	1	5	.200	168	226	.743	144	275	419	107	176	5	33	73	38	505	8
1-02	48	1391	208	452	.460	2	4	.500	190	253	.751	176	225	401	101	156	2	52	74	29	608	12
8-09	27	746	108	226	.478	3	13	.231	99	116	.853	67	134	201	86	88	2	22	47	12	318	11
9-10 OT	82	1950	250	581	.430	37		.280		220	.827	83	316	399	154	189	1	44	107		719	
OT		5521									./8/	4/0	950	1420	448	609	10	151	301	108	2150	10.
IKN		IROTI									B0-	055	P==	70-	10-		n-			B	B	_
	GP 82	MIN 1654	FGM 253	FGA 624	PCT. .405	3FG 99	3FGA 313	PCT. .316	FTM 228	FTA 284	PCT. .803	OFF. 63	DEF. 341	TOT. 404	AST. 97	PF 172	DQ. 1	STL. 54	TO 89	BLK 54	PTS 833	A \
EAR		1646	248	609	.407	135	346	.390	146	181	.807	58	304	362	100	151	i	58	102	46	777	11
EAR 1-15	hh						377	.342	99	128	.773	61	323	384	75	128	Ö	53	80	55	744	10
EAR 1-15 1-16	66 70	1679	258	625	.413	129	0//	.042	UU	ILU	.//0	UI	ULU	004	70	ILU	U	UU	UU	ÜÜ	144	IU
EAR -15 -16 -17 -18	70 25		143	302 2160	.413 .474 .418	69 432	161	.429 . 361	65	79	.823 .801	18	141	159 1309	39	45 496	0	15	31 302	13	420	16 11.

NA71	III O		// CD	C 10	250	VE	UTILC	W														
VEAR	GP	<i>Tanni</i> Min	FGM	<i>6-10,</i> Fga	PCT.	- NEI 3FG	V <i>tuc</i> 3fga	PCT.	FTM	FTA	PCT.	OFF.	DEF.	TOT.	AST.	PF	DO.	STL.	TO	BLK	PTS	AVG.
12-13	63	693	66	180	.367	0	2	.000	34	47	.723	73	122	195	26	97	Ö	21	24	32	166	2.6
13-14	80	562	54	126	.429	0	0	-	16	30	.533	66	109	175	20	77	0	14	37	30	124	1.6
14-15 TOT	23 166	128 1383	13 133	30 336	.433 .396	0 0	0 2	.000	1 51	3 80	.333 .638	11 150	27 258	38 408	3 49	16 190	0 0	4 39	7 68	5 67	27 317	1.2 1.9
ANAI	и мо	KOKA	- 6-	5, 215	- KK	MFG	A BEI	илу/	FRAI	ICE												
YEAR	GP	MIN	FGM	FGA	PCT.	3FG	3FGA		FTM	FTA	PCT.	OFF.	DEF.	TOT.	AST.	PF	DQ.	STL.	TO	BLK	PTS	AVG.
19-20	11	112	12	28	.429	6	15	.400	2	4	.500	7	3	10	4	17	0	4	2	0	32	2.9
20-21 TOT	14 25	56 168	7 19	19 47	.368 .404	7	10 25	.100 .280	0 2	1 5	.000 . 400	1 8	4 7	5 15	5 9	5 22	0	2 6	5 7	1 1	15 47	1.1 1.9
				i-4, 19		-			-	•			•		•		•		•	·	-	
YEAR	GP	MIN	FGM	FGA	PCT.	3FG	3FGA	PCT.	FTM	FTA	PCT.	OFF.	DEF.	TOT.	AST.	PF	DQ.	STL.	TO	BLK	PTS	AVG.
14-15	56	504	62	139	.446	13	38	.342	12	20	.600	12	34	46	33	45	0	20	14	6	149	2.7
15-16 TOT	59 115	1263 1767	187 249	389 528	.481 .472	47 60	104 142	.452 .423	22 34	35 55	.629 .618	19 31	114 148	133 179	99 132	103 148	0 0	37 57	53 67	18 23	443 592	7.5 5.1
		MORI		- 6-6.	220		orgi.			-	1010	0,	7.10		102	770	٠	0,			002	011
YEAR	GP	MIN	FGM	FGA	PCT.	3FG	3FGA		FTM	FΤΔ	PCT.	OFF.	DEF.	TOT.	AST.	PF	DO.	STL.	TO	BLK	PTS	AVG.
16-17	9	87	12	29	.414	6	14	.429	11		1.000	1	1	2	6	4	0	2	0	0	41	4.6
ERWI	N ML	IELLE	R - 6	- <i>8, 23</i>	20 - S	AN F	RANC	<i>ISCO</i>	1													
YEAR	GP	MIN	FGM	FGA	PCT.	3FG	3FGA	PCT.	FTM	FTA	PCT.	OFF.	DEF.	TOT.	AST.	PF	DQ.	STL.	TO	BLK	PTS	AVG.
66-67	80	2136	422	957	.441	-	-	-	171	260	.658	-	-	497	131	223	2	-	-	-	1015	12.7
67-68 68-69	35 52	815 872	91 75	235 224	.387 .335	-			46 46	82 90	.561 .511	-	-	167 193	76 124	78 98	1	-	-	-	228 196	6.5 3.8
TOT	167	3823	588	1416	.415	-	-	-	<i>263</i>	<i>432</i>	.609	-	-	<i>857</i>	331	399	4	-	-	-	1439	8.6
FRIK	MIIR	РНУ -	- G-11), 230	- FI I	ORIDI	а															
YEAR	GP	MIN	FGM	FGA	PCT.	3FG	3FGA	PCT.	FTM	FTA	PCT.	OFF.	DEF.	TOT.	AST.	PF	DQ.	STL.	TO	BLK	PTS	AVG.
13-14	24	62	3	13	.231	0	3	.000	0	0	-	2	6	8	2	7	0	0	2	4	6	0.3
RONA	ILD "	FLIP"	MUH	RAY	- 6-3,	200	- SH	AW														
YEAR	GP	MIN	FGM	FGA	PCT.	3FG	3FGA	PCT.	FTM	FTA	PCT.	OFF.	DEF.	TOT.	AST.	PF	DQ.	STL.	TO	BLK	PTS	AVG.
09-10	29	680	108	272	.397	28	90	.311	48	63	.762	13	72	85	51	49	0	18	26	4	292	10.1
			-,-	90 - 1																B117		
YEAR 86-87	GP 29	MIN 155	FGM 19	FGA 52	PCT. .365	3FG 0	3FGA 6	PCT. .000	FTM 28	FTA 43	PCT. .651	OFF. 8	DEF. 9	TOT. 17	AST. 21	PF 25	DQ. O	STL. 14	TO 10	BLK 2	PTS 66	AVG. 2.3
93-94	82	2030	253	556	.455	8	29	.276	136	194	.701	54	127	181	245	195	1	78	136	20	650	7.9
94-95	71	1270	119	287	.415	10	39	.256	70	114	.614	57	82	139	148	125	1	58	88	15	318	4.5
TOT	182	3455	391	895	.437	18		.243	234	351	.667	119	218	337	414	345	2	150	234	37	1034	5.7
		- 6-7,			<u>VSAS</u>			DOT	FTM	FTA	DOT	OFF	DEF	TOT	AOT	DE	DO.	OTI	TO	DLV	DTO	A1/0
YEAR 88-89	GP 13	MIN 94	FGM 5	FGA 7	PCT. .714	3FG	3FGA	PCT.	FTM 1	FTA 2	PCT. .500	OFF.	DEF. 19	TOT. 23	AST.	PF 23	DQ. O	STL. 3	TO	BLK 1	PTS 11	AVG. 0.8
89-90	46	503	37	70	.529	Ö	2	.000	30	41	.732	46	92	138	28	67	0	16	17	4	104	2.3
92-93	11	79 CZC	10	23 100	.435	1	5 7	.200	2	2	1.000	4	12	16	2	6	0	3	2	1	23	2.1
TOT	70	676	52		.520	-		.143	33	45	.733	54	123	177	36	96	0	22	20	6	138	2.0
CHUC Year	K NE GP	MIN	- 7-5 , FGM	, 250 Fga	<i>- Nui</i> PCT.	3FG	<i>ARO</i> 3FGA	LINIA PCT.	STAT FTM	FTA	PCT.	OFF.	DEF.	TOT.	AST.	PF	DO.	STL.	TO	BLK	PTS	AVG.
91-92	4	9	1 1	3	.333) []	0 ()	- rui.	0	0	- rui.	0	1	1	дот.	2	O.) []	3		2	0.5
NAVE	NFU	/MAR	K - 7:	·0, 25	ก - ก	NI III	/RIA															
YEAR	GP	MIN	FGM	FGA	PCT.	3FG	3FGA	PCT.	FTM	FTA	PCT.	OFF.	DEF.	TOT.	AST.	PF	DQ.	STL.	TO	BLK	PTS	AVG.
68-69	81	1159	185	475	.389	-	-	-	86	139	.619	-	-	347	58	205	7	-	-	-	456	5.6
DEM	ETRIS	NICH	IOLS	- 6-8,	216	- SYF	RACU.	S <i>E</i>														
YEAR	GP	MIN	FGM	FGA	PCT.	3FG	3FGA	PCT.	FTM	FTA	PCT.	OFF.	DEF.	TOT.	AST.	PF	DQ.	STL.	TO	BLK	PTS	AVG.
07-08 08-09	11 2	30 5	5 1	15 4	.333 .250	3	10 1	.300 .000	0	0	-	0	4 0	4 0	1	4	0	0	2	3	13 2	1.2 1.0
08-09 TOT	13	35	6	19	.200 .316	3		.000 .273	0	0		0	4	4	2	5	0	0	2	3	1 5	1.U 1.2
			-			-		-	-	-		-		-	-	-	-	-	_	-		-

JOAK	IM N	OAH -	6-11,	232	- FLO	RIDA	ı															
YEAR	GP	MIN	FGM	FGA	PCT.	3FG	3FGA		FTM	FTA	PCT.	OFF.	DEF.	TOT.	AST.	PF	DQ.	STL.	TO	BLK	PTS	AVG.
07-08	74	1534	177	367	.482	0	1	.000	134	194	.691	174	242	416	84	173	0	68	89	64	488	6.6
08-09 09-10	80 64	1938 1925	207 262	372 520	.556 .504	0	1 0	.000	123 163	182 219	.676 .744	244 220	362 485	606 705	106 132	238 198	6 1	49 32	82 117	110 100	537 687	6.7 10.7
10-11	48	1576	211	402	.525	Ö	1	.000	139	188	.739	182	316	498	107	156	2	48	90	72	561	11.7
11-12	64	1945	249	490	.508	0	1	.000	154	206	.748	242	387	629	160	162	1	41	92	92	652	10.2
12-13	66	2426	303	630	.481	0	5	.000	178	237	.751	260	473	733	262	185	2	78	176	141	784	11.9
13-14 14-15	80 67	2820 2049	380 190	800 427	.475 .445	0	2	.000.	247 105	335 174	.737 .603	282 219	618 427	900 646	431 312	245 203	2	99 48	194 123	121 74	1007 485	12.6 7.2
15-16	29	635	51	133	.383	0	1	.000.	22	45	.489	87	168	255	110	77	0	18	52	29	124	4.3
TOT	572	16848	2030	4141	.490	Ō	14	.000	1265	1780	.711	1910	3477	5387	1704	1637	17	481	1015	803	5325	9.3
ANDR																						
YEAR 04-05	GP 01	MIN 1892	FGM 241	FGA 601	PCT. .401	3FG 25	3FGA 97	PCT. .258	FTM 170	FTA 222	PCT. .766	OFF. 69	DEF. 317	TOT. 386	AST. 122	PF 208	DQ. 3	STL. 37	TO 135	BLK 34	PTS 677	AVG. 8.4
05-06	81 82	2239	383	831	.461	93	238	.200	204	242	.843	89	411	500	117	252	3	40	120	54 52	677 1063	13.0
06-07	53	1406	273	584	.467	80	209	.383	123	145	.848	42	259	301	57	164	3	27	104	24	749	14.1
07-08	82	2021	379	877	.432	126	346	.364	196	243	.807	48	294	342	95	245	3	25	133	43	1080	13.2
08-09 TOT	53 351	1278 8837	186 1462	449 3342	.414 .437	79 403	209 1099	.378 .367	100 793	124 976	.806 .813	34 282	188 1469	222 1751	60 451	176 1045	4 16	26 155	73 565	16 169	551 4120	10.4 11.7
101	JJ1	0037							733	310	.013	202	1703	1131	731	1043	10	133	303	103	7120	11.7
DAVII			- 6-4 ,		- CAL	_	Y-S.L.															
YEAR 17-18	GP 70	MIN 1646	FGM 202	FGA 423	PCT. .478	3FG 18	3FGA 52	PCT. .346	FTM 133	FTA 203	PCT. .655	OFF. 89	DEF. 237	TOT. 326	AST. 104	PF 158	DQ. 1	STL. 59	TO 77	BLK 29	PTS 555	AVG. 7.9
										200	.000	UU	201	ULU	104	100	'	UU	"	20	UUU	7.0
CHAR											DOT	055	DFF	707	107	DF.	D0	071		DIII	DTO	41/0
YEAR 85-86	GP 77	MIN 1772	FGM 281	FGA 541	PCT. .519	3FG	3FGA 3	PCT. .000	FTM 178	FTA 269	PCT. .662	OFF. 255	DEF. 409	TOT. 664	AST. 133	PF 250	DQ . 9	STL. 68	TO 175	BLK 30	PTS 740	AVG. 9.6
86-87	82	2980	468	1052	.445	11	30	.367	245	357	.686	299	775	1074	296	315	4	85	299	36	1192	14.5
87-88	82	2816	375	776	.483	3	12	.250	261	359	.727	326	740	1066	248	272	2	68	241	28	1014	12.4
01-02	57	1382	97	263	.369	1	6	.167	21	28	.750	72	271	343	114	175	2	49	87	11	216	3.8
TOT	298	8950	1221	2632	.464	15	51	.294	705	1013	.696	952	2195	3147	791	1012	17	270	802	105	3162	10.6
MARI				,-					ETM	ETA	DOT	ULL	DEE	TOT	АОТ	DE	nn	ОТІ	TO	DIV	пте	AVC
MARI YEAR 82-83	GP 80	BERDI Min 1817	ING - FGM 251	6-8, 2 FGA 522	230 - PCT. .481	3FG 2	NESO 3FGA 12		FTM 194	FTA 248	PCT. .782	OFF. 108	DEF. 250	TOT. 358	AST. 131	PF 246	DQ.	STL. 50	TO 152	BLK 9	PTS 698	AVG. 8.7
YEAR 82-83	GP 80	MIN 1817	FGM 251	FGA 522	PCT. .481	3FG 2	3FGA 12	PCT.														
YEAR 82-83 Jawa	GP 80 AN 0	MIN 1817 O <i>LDH/</i>	FGM 251	FGA 522 7-0, 2	PCT. .481	3FG 2 SEAT	3FGA 12 TLE	PCT. .167	194	248	.782	108	250	358	131	246	3	50	152	9	698	8.7
YEAR 82-83	GP 80	MIN 1817	FGM 251	FGA 522	PCT. .481	3FG 2	3FGA 12	PCT.														
YEAR 82-83 JAWA YEAR 82-83 83-84	GP 80 AN O GP 16 64	MIN 1817 DLDHI MIN 171 870	FGM 251 251 707 - 2 FGM 31 110	FGA 522 7-0, 2 FGA 58 218	PCT. .481 20 - PCT. .534 .505	3FG 2 SEAT 3FG 0 0	3FGA 12 TLE 3FGA 0	PCT. .167 PCT.	194 FTM 12 39	248 FTA 22 66	.782 PCT. .545 .591	108 OFF. 18 75	250 DEF. 29 158	358 TOT. 47 233	131 AST. 5 33	246 PF 30 139	DQ. 1 2	50 STL. 5 15	152 TO 13 83	9 BLK 13 76	698 PTS 74 259	8.7 AVG. 4.6 4.0
YEAR 82-83 JAWA YEAR 82-83 83-84 84-85	GP 80 AN O GP 16 64 63	MIN 1817 DLDH/ MIN 171 870 993	FGM 251 7 /	FGA 522 7-0, 2 FGA 58 218 192	PCT. .481 20 - PCT. .534 .505 .464	3FG 2 SEAT 3FG 0 0	3FGA 12 TLE 3FGA 0 0	PCT167 PCT	194 FTM 12 39 34	248 FTA 22 66 50	.782 PCT. .545 .591 .680	108 OFF. 18 75 79	250 DEF. 29 158 157	358 TOT. 47 233 236	131 AST. 5 33 31	246 PF 30 139 166	DQ. 1 2 3	50 STL. 5 15 11	152 TO 13 83 58	9 BLK 13 76 127	PTS 74 259 212	8.7 AVG. 4.6 4.0 3.4
YEAR 82-83 JA WA YEAR 82-83 83-84 84-85 85-86	GP 80 GP 16 64 63 52	MIN 1817 DLDH/ MIN 171 870 993 1276	FGM 251 M - 2 FGM 31 110 89 167	FGA 522 7-0, 2 FGA 58 218 192 323	PCT. .481 220 PCT. .534 .505 .464 .517	3FG 2 SEAT 3FG 0 0	3FGA 12 TLE 3FGA 0 0 1 1	PCT167 PCT	194 FTM 12 39 34 53	248 FTA 22 66 50 91	.782 PCT. .545 .591 .680 .582	108 OFF. 18 75 79 112	250 DEF. 29 158 157 194	358 TOT. 47 233 236 306	131 AST. 5 33 31 37	246 PF 30 139 166 206	3 DQ. 1 2 3 6	50 STL. 5 15 11 28	152 TO 13 83 58 86	9 BLK 13 76 127 134	PTS 74 259 212 387	8.7 AVG. 4.6 4.0 3.4 7.4
YEAR 82-83 YEAR 82-83 83-84 84-85 85-86 TOT	GP 80 AN O GP 16 64 63 52 195	MIN 1817 DLDH/ MIN 171 870 993 1276 3310	FGM 251 FGM 31 110 89 167 397	FGA 522 7-0, 2 FGA 58 218 192 323 791	PCT. .481 2 20 - .534 .505 .464 .517 . 502	3FG 2 SEAT 3FG 0 0 0	3FGA 12 TLE 3FGA 0 0 1 1 2	PCT167 PCT	194 FTM 12 39 34	248 FTA 22 66 50	.782 PCT. .545 .591 .680	108 OFF. 18 75 79	250 DEF. 29 158 157	358 TOT. 47 233 236	131 AST. 5 33 31	246 PF 30 139 166	DQ. 1 2 3	50 STL. 5 15 11	152 TO 13 83 58	9 BLK 13 76 127 134	PTS 74 259 212	8.7 AVG. 4.6 4.0 3.4
YEAR 82-83 JA WA YEAR 82-83 83-84 84-85 85-86	GP 80 AN O GP 16 64 63 52 195	MIN 1817 DLDH/ MIN 171 870 993 1276 3310	FGM 251 FGM 31 110 89 167 397	FGA 522 7-0, 2 FGA 58 218 192 323 791	PCT. .481 2 20 - .534 .505 .464 .517 . 502	3FG 2 SEAT 3FG 0 0 0	3FGA 12 TLE 3FGA 0 0 1 1 2	PCT. .167 PCT. .000 .000	194 FTM 12 39 34 53	248 FTA 22 66 50 91	.782 PCT. .545 .591 .680 .582	108 OFF. 18 75 79 112	250 DEF. 29 158 157 194	358 TOT. 47 233 236 306	131 AST. 5 33 31 37	246 PF 30 139 166 206	3 DQ. 1 2 3 6	50 STL. 5 15 11 28	152 TO 13 83 58 86	9 BLK 13 76 127 134	PTS 74 259 212 387	8.7 AVG. 4.6 4.0 3.4 7.4
YEAR 82-83 JAWA YEAR 82-83 83-84 84-85 85-86 TOT	GP 80 GP 16 64 63 52 195	MIN 1817 DLDH/ MIN 171 870 993 1276 3310	FGM 251 FGM 31 110 89 167 397	FGA 522 FGA 58 218 192 323 791	PCT481 20000 PCT534 .505 .464 .517 .502	3FG 2 3FG 0 0 0	3FGA 12 TLE 3FGA 0 0 1 1 2	PCT. .167 PCT. .000 .000	FTM 12 39 34 53 138	FTA 22 66 50 91 229	.782 PCT. .545 .591 .680 .582	108 OFF. 18 75 79 112 284	250 DEF. 29 158 157 194 538	358 TOT. 47 233 236 306 822	131 AST. 5 33 31 37 106	246 PF 30 139 166 206 541	3 DQ. 1 2 3 6 12	50 STL. 5 15 11 28 59	152 TO 13 83 58 86 240	9 BLK 13 76 127 134 350	PTS 74 259 212 387 932	8.7 AVG. 4.6 4.0 3.4 7.4 4.8
YEAR 82-83 JAWA YEAR 82-83 83-84 84-85 85-86 TOT KEVII YEAR 01-02 JANN	GP 80 MAN G GP 16 64 63 52 195 V OLL GP 52	MIN 1817 DLDH/ MIN 171 870 993 1276 3310 LIE – U MIN 1146	FGM 251 IM - 2 FGM 31 110 89 167 397 6-2, 13 FGM 97	FGA 522 7-0, 2 FGA 58 218 192 323 791 95 - 0 FGA 253	PCT481 20 PCT534 .505 .464 .517 .502 CONN9CT383	3FG 2 SEAT 3FG 0 0 0 0 0 0 0 0 0 0 0 0 0 0 0 0 0 0 0	3FGA 12 TLE 3FGA 0 0 1 1 2 CUT 3FGA 2	PCT	FTM 12 39 34 53 138 FTM 109	248 FTA 22 66 50 91 229 FTA 130	PCT545 .591 .680 .582 .603 PCT838	108 OFF. 18 75 79 112 284 OFF. 18	250 DEF. 29 158 157 194 538 DEF. 110	358 TOT. 47 233 236 306 822 TOT. 128	131 AST. 5 33 31 37 106	246 PF 30 139 166 206 541	00. 1 2 3 6 122	50 STL. 5 15 11 28 59 STL. 36	TO 13 83 58 86 240 TO 80	9 BLK 13 76 127 134 350 BLK 1	PTS 74 259 212 387 932 PTS 304	8.7 AVG. 4.6 4.0 3.4 7.4 4.8 AVG. 5.8
YEAR 82-83 JAWA YEAR 82-83 83-84 84-85 85-86 TOT KEVII YEAR 01-02 JANN YEAR	GP 80 AN O GP 16 64 63 52 195 V OLL GP 52 ERO O GP	MIN 1817 DLDHJ MIN 171 870 993 1276 3310 LIE - L MIN 1146 MIN	FGM 251 AM - 2 FGM 31 110 89 167 397 FGM 97	FGA 522 FGA 58 218 192 323 791 FGA 253 FGA 58 791 FGA 253 FGA 791	PCT481 20534 .505 .464 .517 .502 CONN. PCT383 PCT702	3FG 2 SEAT 3FG 0 0 0 0 0 ECTION 1 RKAN 3FG	3FGA 12 TLE 3FGA 0 1 1 2 CUT 3FGA 2	PCT	FTM 12 39 34 53 138 FTM 109	248 FTA 22 66 50 91 229 FTA 130	.782 PCT545 .591 .680 .582 .603 PCT838	0FF. 18 75 79 112 284 OFF. 18	250 DEF. 29 158 157 194 538 DEF. 110	358 TOT. 47 233 236 306 822 TOT. 128	AST. 5 33 31 37 106 AST. 193	246 PF 30 139 166 206 541 PF 64	DQ. 1 2 3 6 6 12 DQ. 1	50 STL. 5 15 11 28 59 STL. 36	152 TO 13 83 58 86 240	9 BLK 13 76 127 134 350 BLK	PTS 74 259 212 387 932 PTS 304	8.7 AVG. 4.6 4.0 3.4 7.4 4.8 AVG. 5.8
YEAR 82-83 YEAR 82-83 83-84 84-85 85-86 TOT YEAR 01-02 JANN YEAR 03-04	GP 16 64 63 52 195 VOLL GP 52 ERO GP 13	MIN 1817 DLDH/ MIN 171 870 993 1276 3310 MIN 1146 PARG MIN 1345	FGM 31 110 89 167 397 FGM 97 FGM 66	FGA 522 FGA 58 218 192 323 791 FGA 253 FGA 154	PCT481 20534 .505 .464 .517 .502 CONNN PCT383 PCT429	3FG 2 SEAT 3FG 0 0 0 0 0 ECTION 1 RKAN 3FG 20	3FGA 12 7LE 3FGA 0 0 1 1 2 2 CUT 3FGA 2 (SAS 3FGA 53	PCT167 PCT000 .0000 PCT5000	FTM 12 39 34 53 138 FTM 109	248 FTA 22 66 50 91 229 FTA 130	.782 PCT545 .591 .680 .582 .603 PCT838	0FF. 18 75 79 112 284 0FF. 18	250 DEF. 29 158 157 194 538 DEF. 110	358 TOT. 47 233 236 306 822 TOT. 128	AST. 5 33 31 37 106 AST. 193	246 PF 30 139 166 206 541 PF 64	DQ. 1 2 3 6 12 DQ. 1	50 STL. 5 15 11 28 59 STL. 36	152 T0 13 83 58 86 240 T0 80	9 BLK 13 76 127 134 350 BLK 5	PTS 74 259 212 387 932 PTS 175	8.7 AVG. 4.6 4.0 3.4 7.4 4.8 AVG. 5.8
YEAR 82-83 JAWA YEAR 82-83 83-84 84-85 85-86 TOT YEAR 01-02 JANN YEAR 03-04 04-05	GP 16 64 63 52 195 VOLL GP 52 ERO 13 32	MIN 1817 DLDH/ MIN 171 870 993 1276 3310 MIN 1146 PARG MIN 1345 453	FGM 31 110 89 167 397 FGM 97 FGM 66 82	FGA 522 FGA 58 218 192 323 791 FGA 253 FGA 253 FGA 253	PCT481 20534 .505 .464 .517 .502 CONNN. PCT383 PCT429 .385	3FG 2 SEAT 3FG 0 0 0 0 ECTION 3FG 1 3FG 20 23	3FGA 12 TLE 3FGA 0 0 1 1 2 2 2 CUT 3FGA 2 2 SAS 3 66	PCT	FTM 109 FTM 23 17	FTA 22 66 50 91 229 FTA 130 FTA 27 23	.782 PCT545 .591 .680 .582 .603 PCT838 PCT852 .739	0FF. 18 75 79 112 284 0FF. 18	250 DEF. 29 158 157 194 538 DEF. 110	358 TOT. 47 233 236 306 822 TOT. 128	AST. 5 33 31 37 106 AST. 193 AST. 47 76	246 PF 30 139 166 206 541 PF 64	00. 1 2 3 6 12 000.	50 STL. 5 15 11 28 59 STL. 36	152 TO 13 83 58 86 240 TO 80 45	9 BLK 13 76 127 134 350 BLK 1	PTS 74 259 212 387 932 PTS 304	8.7 AVG. 4.6 4.0 3.4 7.4 4.8 AVG. 5.8 AVG. 13.5 6.4
YEAR 82-83 YEAR 82-83 83-84 84-85 85-86 TOT YEAR 01-02 JANN YEAR 03-04	GP 16 64 63 52 195 VOLL GP 52 ERO GP 13	MIN 1817 DLDH/ MIN 171 870 993 1276 3310 MIN 1146 PARG MIN 1345	FGM 31 110 89 167 397 FGM 97 FGM 66	FGA 522 FGA 58 218 192 323 791 FGA 253 FGA 154	PCT481 20534 .505 .464 .517 .502 CONNN PCT383 PCT429	3FG 2 SEAT 3FG 0 0 0 0 0 ECTION 1 RKAN 3FG 20	3FGA 12 7LE 3FGA 0 0 1 1 2 2 CUT 3FGA 2 (SAS 3FGA 53	PCT167 PCT000 .0000 PCT5000	FTM 12 39 34 53 138 FTM 109	248 FTA 22 66 50 91 229 FTA 130	.782 PCT545 .591 .680 .582 .603 PCT838	0FF. 18 75 79 112 284 0FF. 18	250 DEF. 29 158 157 194 538 DEF. 110	358 TOT. 47 233 236 306 822 TOT. 128	AST. 5 33 31 37 106 AST. 193	246 PF 30 139 166 206 541 PF 64	DQ. 1 2 3 6 12 DQ. 1	50 STL. 5 15 11 28 59 STL. 36	152 T0 13 83 58 86 240 T0 80	9 BLK 13 76 127 134 350 BLK 5	PTS 74 259 212 387 932 PTS 175	8.7 AVG. 4.6 4.0 3.4 7.4 4.8 AVG. 5.8
YEAR 82-83 JAWA YEAR 82-83 83-84 84-85 85-86 TOT KEVII YEAR 03-04 04-05 05-06 05-06 10-11	GP 80 AN GP 16 64 63 52 195 V OLL GP 52 ERO 1 3 32 57 63 0	MIN 1817 DLDH/ MIN 171 870 993 1276 3310 LIE - L MIN 1146 PARG MIN 3453 646 829	FGM 251 FGM 31 110 89 167 397 FGM 97 FGM 66 82 109 132	FGA 253 FGA 254 FGA 254 FGA 254 FGA 254 FGA 254 FGA 255 FGA 25	PCT481 20	3FG 2 SEAT 3FG 0 0 0 0 0 FECTION 3FG 1 SKANN 3FG 20 23 39 38	3FGA 12 TLE 3FGA 0 0 1 1 1 2 2 CUT 3FGA 2 2 SAS 3FGA 53 66 6 103 138 -	PCT	FTM 12 39 34 53 138 FTM 109 FTM 23 17 17 42 -	248 FTA 22 66 50 91 229 FTA 130 FTA 27 23 21 45 -	782 PCT545 .591 .680 .582 .603 PCT838 PCT838	OFF. 18 OFF. 18 OFF. 18 OFF.	250 DEF. 29 158 157 194 538 DEF. 110 DEF. 19 35 53 69	358 TOT. 47 233 236 306 822 TOT. 128 TOT. 27 47 61 78	AST. 5 33 31 37 106 AST. 193 AST. 47 76 94 89 -	246 PF 30 139 166 541 PF 64 PF 68	DQ. 1 2 3 6 12 DQ. 1 0 -	\$TL. 5 15 11 28 59 \$TL. 36 \$TL. 7 16 24 29 -	TO 13 83 58 86 240 TO 30 45 61 50 -	9 BLK 13 76 127 134 350 BLK 1	PTS 74 259 212 387 932 PTS 304 PTS 204 274 344 -	8.7 AVG. 4.6 4.0 3.4 4.8 AVG. 5.8 AVG. 13.5 6.4 4.8 5.5
YEAR 82-83 JAWA YEAR 82-83 JAWA YEAR 82-83 83-84 84-85 85-86 TOT KEVIII YEAR 01-02 JANN YEAR 04-05 05-06 09-10 10-11 TOT	GP 80 GP 16 64 63 52 195 VOLL GP 52 ERO 0 13 32 57 63 0 165	MIN 1817 PLDH/ MIN 171 870 993 1276 3310 LIE - U MIN 1146 PARG MIN 345 453 646 829 2273	FGM 251 AIM - 251 FGM 31 110 89 167 397 FGM 66 82 109 132 - 389	FGA 522 FGA 58 218 192 323 791 95 - L 253 FGA 253 154 213 292 381 - 1040	PCT. 481 PCT. 481 PCT. 534 .505 .464 .517 .502 PCT. 383 PCT. 429 .385 .373 .346 .374	3FG 2 SEAT 3FG 0 0 0 0 0 ECTION 3FG 20 23 38 39 38 - 120	3FGA 12 TLE 3FGA 0 0 1 1 2 2 CUT 3FGA 2 2 SAS 3FGA 53 66 103 138 138 - 360	PCT	FTM 109 FTM 23 17 17 17	FTA 22 66 50 91 229 FTA 27 23 21	PCT838 PCT848 PCT838	OFF. 18 75 79 112 284 OFF. 18 12 8	DEF. 190 DEF. 190 DEF. 110 DEF. 190 35 53	358 TOT. 47 233 236 306 822 TOT. 128	AST. 5 33 31 37 106 AST. 47 76 94	246 PF 30 139 166 206 541 PF 64 PF 38 53 57	00. 1 2 3 6 12 00. 1 00.	50 STL. 5 15 11 28 59 STL. 36	152 TO 13 83 58 86 240 TO 80 45 61	9 BLK 13 76 127 134 350 BLK 1	PTS 304 PTS 259 212 387 932 PTS 204 274	8.7 AVG. 4.6 4.0 3.4 7.4 4.8 AVG. 5.8 AVG. 13.5 6.4 4.8
YEAR 82-83 JAWA 82-83 S-84 82-83 83-84 84-85 85-86 707 KEVIII YEAR 01-02 JANN YEAR 03-04 05-06 09-10 11-11 707 ROBE	GP 80 GP 16 G4 G3 52 195 VOLL GP 52 ERO 0 GP 13 32 57 63 0 165	MIN 1817 DLDHJ MIN 171 870 993 1276 3310 MIN 1146 PARG MIN 345 453 646 829 2273 ARIS	FGM 251 AM - 251 FGM 31 1100 89 167 397 FGM 97 FGM 66 82 109 132 - 389 H - 7-	FGA 522 7-0, 2 FGA 58 218 218 2192 323 791 95 - 6 FGA 253 -1, 173 FGA 213 292 381 - 1040	PCT481 220 PCT534 .505 .464 .517 .502 CONNN. PCT383 PCT429 .385 .373 .346374 4 - CE	3FG 20 23 38 38 - 120	3FGA 12 TLE 3FGA 0 0 1 1 2 2 2 2 2 2 2 2 2 2 2 2 2 2 2 2	PCT500 PCT377 PCT377 377 378 348 348 349 275 333	FTM 12 39 34 53 138 FTM 109 FTM 23 17 17 42 - 99	248 FTA 22 66 50 91 229 FTA 130 FTA 27 23 21 45 - 116	PCT838 PCT838 PCT838 PCT838	OFF. 8 12 8 9 - 37	250 DEF. 29 158 157 194 538 DEF. 110 DEF. 19 35 53 69 - 176	TOT. 47 233 236 822 TOT. 128 TOT. 27 47 61 78 - 213	AST. 5 33 31 37 106 AST. 193 AST. 47 7 694 89 - 306	PF 64 PF 64 PF 64 PF 64 PF 64	DQ. 1 2 3 6 6 12 DQ. 1 1 0 - 3 3	\$TL. 5 15 11 28 59 \$TL. 7 16 24 29 - 76	152 10 13 83 58 86 240 10 80 45 61 50 - 186	9 BLK 13 76 127 134 350 BLK 1	PTS 74 259 212 387 932 PTS 304 PTS 474 444 997	AVG. 4.6 4.0 3.4 7.4 4.8 AVG. 13.5 6.4 4.8 5.5 6.0
YEAR 82-83 JAWA YEAR 82-83 JAWA YEAR 82-83 83-84 84-85 85-86 TOT KEVIII YEAR 01-02 JANN YEAR 04-05 05-06 09-10 10-11 TOT	GP 80 GP 16 64 63 52 195 VOLL GP 52 ERO 0 13 32 57 63 0 165	MIN 1817 PLDH/ MIN 171 870 993 1276 3310 LIE - U MIN 1146 PARG MIN 345 453 646 829 2273	FGM 251 AIM - 251 FGM 31 110 89 167 397 FGM 66 82 109 132 - 389	FGA 522 FGA 58 218 192 323 791 95 - L 253 FGA 253 154 213 292 381 - 1040	PCT. 481 PCT. 481 PCT. 534 .505 .464 .517 .502 PCT. 383 PCT. 429 .385 .373 .346 .374	3FG 2 SEAT 3FG 0 0 0 0 0 ECTION 3FG 20 23 38 39 38 - 120	3FGA 12 TLE 3FGA 0 0 1 1 2 2 CUT 3FGA 2 2 SAS 3FGA 53 66 103 138 138 - 360	PCT	FTM 12 39 34 53 138 FTM 109 FTM 23 17 17 42 -	248 FTA 22 66 50 91 229 FTA 130 FTA 27 23 21 45 -	782 PCT545 .591 .680 .582 .603 PCT838 PCT838	OFF. 18 OFF. 18 OFF. 18 OFF.	250 DEF. 29 158 157 194 538 DEF. 110 DEF. 19 35 53 69	358 TOT. 47 233 236 306 822 TOT. 128 TOT. 27 47 61 78	AST. 5 33 31 37 106 AST. 193 AST. 47 76 94 89 -	246 PF 30 139 166 541 PF 64 PF 68	DQ. 1 2 3 6 12 DQ. 1 0 -	\$TL. 5 15 11 28 59 \$TL. 36 \$TL. 7 16 24 29 -	TO 13 83 58 86 240 TO 30 45 61 50 -	9 BLK 13 76 127 134 350 BLK 1	PTS 74 259 212 387 932 PTS 304 PTS 204 274 344 -	8.7 AVG. 4.6 4.0 3.4 4.8 AVG. 5.8 AVG. 13.5 6.4 4.8 5.5
YEAR 82-83 JAWA YEAR 82-83 83-84 84-85 85-86 TOT KEVIII YEAR 01-02 JANN VEAR 03-04 04-05 05-06 05-01 10-11 TOT ROBE YEAR	GP 80 GP 16 64 63 52 195 VOLL GP 52 ERO 1 32 32 57 63 0 165 GP 43	MIN 1817 DLDHJ MIN 171 870 993 1276 3310 MIN 1146 PARG MIN 1453 646 829 2273 MIN 406	FGM 251 RM - 2 FGM 311 110 89 167 397 FGO - 6 FGM 97 FGO - 6 82 109 132 389 FGM 70	FGA 522 7-0, 2 FGA 218 192 323 791 95 - (FGA 253 -1, 177 FGA 213 292 381 -1040 1040	PCT481 220	3FG 0 0 0 0 0 0 0 0 0 0 0 0 0 0 0 0 0 0 0	3FGA 12 TLE 3FGA 0 0 1 1 2 2 CUT 3FGA 2 2 SAS 3FGA 66 103 138 - 360 WARY 3FGA	PCT500 PCT377 PCT377 377 378 348 348 349 275 333	FTM 12 39 34 53 138 FTM 109 FTM 23 17 42 - 99 FTM	FTA 229 FTA 130 FTA 27 27 27 21 45 - 116	PCT838 PCT838 PCT838 PCT838 PCT852 .933 .910 .933 .900 .933	OFF. 18 OFF. 18 OFF. 18 OFF. 18 OFF. 18	250 DEF. 29 158 157 194 538 DEF. 110 DEF. 176 DEF. 776	TOT. 47 233 306 822 TOT. 128 TOT. 27 47 61 78 - 213	AST. 5 33 31 37 106 AST. 193 AST. 47 7 694 89 - 306 AST.	PF 64 PF 64 PF 64 PF 64 PF FF 768 PF PF 768 PF PF 768 PF 768 PF 768 PF 768	DQ. 1 2 3 6 6 12 DQ. 1 0 - 3 3 DQ.	\$TL. 5 11 28 59 \$TL. 36 \$TL. 7 16 24 29 -76 \$TL.	TO 30 45 61 50 7TO 10 10 10 10 10 10 10 10 10 10 10 10 10	9 BLK 13 76 127 134 350 BLK 1 BLK 5 1 2 2 - 10	PTS 74 259 212 387 932 PTS 304 PTS 175 204 274 344 - 997	AVG. AVG. AVG. AVG. AVG. AVG.
YEAR 82-83 JAWA YEAR 82-83 83-944 94-85 85-86 TOT KEVII YEAR 04-02 JANN YEAR 03-04 04-05 09-10 10-11 TOT ROBE YEAR 96-97	GP 80 GP 16 64 63 52 195 VOLL GP 52 ERO 1 32 32 57 63 0 165 GP 43	MIN 1817 DLDHJ MIN 171 870 993 1276 3310 MIN 1146 PARG MIN 1453 646 829 2273 MIN 406	FGM 251 RM - 2 FGM 311 110 89 167 397 FGO - 6 FGM 97 FGO - 6 82 109 132 389 FGM 70	FGA 522 7-0, 2 FGA 218 192 323 791 95 - (FGA 253 -1, 177 FGA 213 292 381 -1040 1040	PCT481 220	3FG 0 0 0 0 0 0 0 0 0 0 0 0 0 0 0 0 0 0 0	3FGA 12 TLE 3FGA 0 0 1 1 2 2 CUT 3FGA 2 2 SAS 3FGA 66 103 138 - 360 WARY 3FGA	PCT	FTM 12 39 34 53 138 FTM 109 FTM 23 17 42 - 99 FTM	FTA 229 FTA 130 FTA 27 27 27 21 45 - 116	PCT838 PCT838 PCT838 PCT838 PCT852 .933 .910 .933 .900 .933	OFF. 18 OFF. 18 OFF. 18 OFF. 18 OFF. 18	250 DEF. 29 158 157 194 538 DEF. 110 DEF. 176 DEF. 776	TOT. 47 233 306 822 TOT. 128 TOT. 27 47 61 78 - 213	AST. 5 33 31 37 106 AST. 193 AST. 47 7 694 89 - 306 AST.	PF 64 PF 64 PF 64 PF 64 PF FF 768 PF PF 768 PF PF 768 PF 768 PF 768 PF 768	DQ. 1 2 3 6 6 12 DQ. 1 0 - 3 3 DQ.	\$11. 5 11 28 59 \$11. 7 16 24 29 - 76 \$11.	TO 30 45 61 50 7TO 10 10 10 10 10 10 10 10 10 10 10 10 10	9 BLK 13 76 127 134 350 BLK 1 BLK 5 1 2 2 - 10	PTS 74 259 212 387 932 PTS 304 PTS 175 204 274 344 - 997	AVG. AVG. AVG. AVG. AVG. AVG.

/EAR /5-76	GP 52	MIN 782	FGM 69	FGA 182	PCT. .379	3FG	3FGA	PCT.	FTM 26	FTA 44	PCT. .591	OFF. 73	DEF. 127	TOT. 200	AST. 71	PF 82	DQ.	STL. 13	TO	BLK 11	PTS 164	AVG. 3.2
		PAUL																				
/EAR 71-72	GP 7	MIN 60	FGM 8	FGA 28	PCT. .286	3FG -	3FGA	PCT.	FTM 7	FTA 9	PCT. .778	OFF.	DEF.	TOT. 15	AST. 4	PF 7	DQ. O	STL.	TO -	BLK -	PTS 23	AVG. 3.3
IOHN			,	<i>185</i> -		RE DA																
/EAR 35-86	GP 75	MIN 1570	FGM 153	FGA 328	PCT. .466	3FG 15	3FGA 51	PCT. .294	FTM 74	FTA 92	PCT. .804	OFF. 18	DEF. 76	TOT. 94	AST. 274	PF 172	DQ. 2	STL. 55	TO 63	BLK 2	PTS 395	AVG. 5.3
36-87	82	2689	386	793	.487	52	140	.371	106	131	.809	22	117	139	467	207	1	66	105	8	930	11.3
37-88	81	1888	287	582	.493	33	95	.347	33	45	.733	16	88	104	303	154	2	49	64	1	640	7.9
18-89 19-90	78 82	1738 2365	246 365	513 708	.480 .516	44 33	133 92	.331 .359	31 56	36 68	.861 .824	13 27	81 92	94 119	308 335	162 176	1	53 83	71 85	6 6	567 819	7.3 10.0
0-91	82	1971	317	578	.548	42	96	.438	34	41	.829	15	76	91	297	136	Ó	62	69	3	710	8.7
91-92	79	1946	257	487	.528	12	44	.273	29	37	.784	21	75	96	241	142	0	49	44	9	555	7.0
92-93	59	1030	105	233	.451	19	41	.463	17	20	.850	9	39	48	136	99	0	38	31	2	246	4.2
13-94 TOT	27 645	343 15540	30 2146	68 4290	.441 .500	9 259	22 714	.409 .363	381	2 472	.500 .807	3 144	17 661	20 805	33 2394	18 1266	0 7	7 462	538	3 9	70 4932	2.6 7.6
CAM	FRNN	PAYI	VF – A	i-3 1	R5 - I	WIIRR	AV S	TATF														
/EAR	GP	MIN	FGM	FGA	PCT.	3FG	3FGA	PCT.	FTM	FTA	PCT.	OFF.	DEF.	TOT.	AST.	PF	DQ.	STL.	TO	BLK	PTS	AVG
6-17 7 10	11 25	142 582	21 87	63 215	.333 .405	11 35	34 91	.324 .385	1 12	4 16	.250 .750	1 18	16	17 69	15 113	14	0	4 26	13 36	0 9	54 221	4.9 8.8
7-18 3-19	31	536	69	168	.400	16	59	.300 .271	22	25	.730	10	51 43	53	83	44 49	1	20	34	6	176	5.7
ТОТ	67	1260	177	446	.397	62	184	.337	35	45	.778	29	110	139	211	107	1	50	83	15	451	6.7
	PERI		,	240 -		DERB																
/EAR 38-89	GP 30	MIN 190	FGM 29	FGA 72	PCT. .403	3FG 0	3FGA O	PCT.	FTM 8	FTA 14	PCT. .571	OFF. 18	DEF. 27	TOT. 45	AST.	PF 38	DQ. O	STL.	TO 15	BLK 6	PTS 66	AVG. 2.2
9-90	77	884	111	268	.414	Ö	5	.000	72	104	.692	88	126	214	46	150	Ö	19	65	26	294	3.8
10-91	74	972	116	235	.494	0	3	.000	75	112	.670	122	214	336	47	147	1	23	75	57	307	4.1
11-92 12-93	77 72	1007 998	152 137	278 246	.547 .557	1 0	2	.500 .000	45 67	91 111	.495 .604	108 103	204 184	312 287	80 74	133 139	1 2	16 22	72 74	43 47	350 341	4.5 4.7
12-93 13-94	43	397	47	112	.420	0	1	.000	23	32	.719	40	86	126	34	61	0	8	42	11	117	2.7
94-95	78	1592	254	459	.553	0	1	.000	113	194	.582	211	311	522	90	220	3	26	116	56	621	8.0
99-00 TOT	67 518	1012 7052	59 905	168 1838	.351 .492	0 1	0 13	077.	50 453	105 763	.476 .594	88 778	174 1326	262 2104	65 447	126 1014	1 8	14 132	78 537	42 288	168 2264	2.5 4.4
	PETEI		- 6-5			EGON			100	700	1001		1020	2101	***	1011	·	102	00,		2201	
EAR	GP	MIN	FGM	, 203 FGA	PCT.	3FG	3FGA	PCT.	FTM	FTA	PCT.	OFF.	DEF.	TOT.	AST.	PF	DQ.	STL.	TO	BLK	PTS	AVG
68-69 69-70	38 31	299 231	44 33	109 90	.404 .367	-	-	-	19 26	27 39	.704 .667	-	-	41 26	25 23	39 22	0	-	-	-	107 92	2.8 3.0
10-70 10T	69	530	77	199	.387	-		-	45	66	.682	0	0	67	48	61	0	-	-	-	199	2.9
FRIC.	PIAT	KNWS	SKI –	6-7. <i>2</i>	215 - I	VFRR.	ASKA															
/EAR	<i>PIAT</i> GP	MIN	SKI - (FGA	215 - 1 PCT.	3FG	3FGA	PCT.	FTM	FTA	PCT.	OFF.	DEF.	TOT.	AST.	PF	DQ.	STL.	TO	BLK	PTS	AVG
EAR 14-05	GP 68	MIN 841	FGM 111	FGA 258	PCT. .430	3FG 57	3FGA 134	PCT. .425	45	56	.804	15	64	79	51	67	Ö	29	37	1	324	4.8
EAR 4-05 5-06	GP	MIN	FGM	FGA	PCT.	3FG	3FGA 134 33	PCT.														
EAR 4-05 5-06 OT	GP 68 29 97	MIN 841 228	FGM 111 24 135	FGA 258 61 319	PCT. .430 .393	3FG 57 9 66	3FGA 134 33 167	PCT. .425 .273 .395	45 2 47	56 5	.804 .400	15 4	64 19	79 23	51 13	67 20	Ö	29 6	37 11	1 1	324 59	4.8 2.0
EAR 14-05 15-06 16-07 18-07 18-07 18-07 18-07 18-08	GP 68 29 <i>97</i> TTIE P GP	MIN 841 228 1069 PIPPE MIN	FGM 111 24 <i>135</i> V - 6 - FGM	FGA 258 61 319 7, 22 FGA	PCT. .430 .393 .423 28 - C	3FG 57 9 66 ENTR 3FG	3FGA 134 33 167 AL AF 3FGA	PCT. .425 .273 .395 PKAN PCT.	45 2 47 /SAS FTM	56 5 <i>61</i>	.804 .400 .770 PCT.	15 4 19 OFF.	64 19 83 DEF.	79 23 102 TOT.	51 13 64 AST.	67 20 87 PF	0 0 0	29 6 35 STL.	37 11 48	1 1 2	324 59 383 PTS	4.8 2.0 3.9
EAR 14-05 15-06 FOT SCOT EAR 17-88	GP 68 29 <i>97</i>	MIN 841 228 1069	FGM 111 24 135 N - 6	FGA 258 61 319	PCT. .430 .393 .423	3FG 57 9 66 ENTR	3FGA 134 33 167 AL AF	PCT. .425 .273 .395	45 2 47 ISAS	56 5 61	.804 .400 .770	15 4 19	64 19 83	79 23 102	51 13 64	67 20 87	0	29 6 35	37 11 48	1 1 2	324 59 383	4.8 2.0 3.9
YEAR 14-05 15-06 YOT SCOT YEAR 17-88 18-89 19-90	GP 68 29 97 TIE P GP 79 73 82	MIN 841 228 1069 IPPE MIN 1650 2413 3148	FGM 111 24 135 N - 6- FGM 261 413 562	FGA 258 61 319 -7, 22 FGA 564 867 1150	PCT. .430 .393 .423 28 - C PCT. .463 .476 .489	3FG 57 9 66 ENTR 3FG 4 21 28	3FGA 134 33 167 AL AF 3FGA 23 77 112	PCT. .425 .273 .395 RKAN PCT. .174 .273 .250	45 2 47 /SAS FTM 99 201 199	56 5 61 FTA 172 301 295	.804 .400 .770 .770 .576 .668 .675	15 4 19 OFF. 115 138 150	64 19 83 DEF. 183 307 397	79 23 102 TOT. 298 445 547	51 13 64 AST. 169 256 444	67 20 87 PF 214 261 298	0 0 0 DQ. 3 8 6	29 6 35 STL. 91 139 211	37 11 48 TO 131 199 278	1 1 2 BLK 52 61 101	324 59 383 PTS 625 1048 1351	4.8 2.0 3.9 AVG 7.9 14.4 16.5
EAR 14-05 15-06 FOT SCOT EAR 17-88 18-89 19-90 10-91	GP 68 29 97 TIE P GP 79 73 82 82	MIN 841 228 1069 PIPPE MIN 1650 2413 3148 3014	FGM 111 24 135 N - 6- FGM 261 413 562 600	FGA 258 61 319 7, 22 FGA 564 867 1150 1153	PCT430 .393 .423 28 - C PCT463 .476 .489 .520	3FG 57 9 66 ENTR. 3FG 4 21 28 21	3FGA 134 33 167 AL AF 3FGA 23 77 112 68	PCT. .425 .273 .395 PKAN PCT. .174 .273 .250 .309	45 2 47 /SAS FTM 99 201 199 240	56 5 61 FTA 172 301 295 340	.804 .400 .770 .770 .576 .668 .675 .706	15 4 19 OFF. 115 138 150 163	64 19 83 DEF. 183 307 397 432	79 23 102 TOT. 298 445 547 595	51 13 64 AST. 169 256 444 511	67 20 87 PF 214 261 298 270	0 0 0 DQ. 3 8 6	29 6 35 STL. 91 139 211 193	37 11 48 TO 131 199 278 232	1 1 2 8LK 52 61 101 93	324 59 383 PTS 625 1048 1351 1461	4.8 2.0 3.9 AVG 7.9 14.4 16.5 17.8
EAR 4-05 5-06 507 EAR 7-88 8-89 9-90 0-91 1-92	GP 68 29 97 TIE P GP 79 73 82 82 82	MIN 841 228 1069 DIPPE MIN 1650 2413 3148 3014 3164	FGM 111 24 135 N - 6- FGM 261 413 562 600 687	FGA 258 61 319 7, 22 FGA 564 867 1150 1153 1359	PCT430 .393 .423 28 - C PCT463 .476 .489 .520 .506	3FG 57 9 66 ENTR. 3FG 4 21 28 21 16	3FGA 134 33 167 AL AF 3FGA 23 77 112 68 80	PCT. .425 .273 .395 PCT. .174 .273 .250 .309 .200	45 2 47 /SAS FTM 99 201 199 240 330	56 5 61 FTA 172 301 295 340 434	.804 .400 .770 .576 .668 .675 .706 .760	15 4 19 OFF. 115 138 150 163 185	0EF. 183 307 397 432 445	79 23 102 TOT. 298 445 547 595 630	51 13 64 AST. 169 256 444 511 572	67 20 87 PF 214 261 298 270 242	0 0 0 0 0 0 0 3 8 6 3 2	29 6 35 STL. 91 139 211 193 155	37 11 48 TO 131 199 278 232 253	1 1 2 8LK 52 61 101 93 93	324 59 383 PTS 625 1048 1351 1461 1720	4.8 2.0 3.9 7.9 14.4 16.5 17.8 21.0
EAR 4-05 5-06 70T EAR 7-88 8-89 9-90 0-91 1-92 2-93	GP 68 29 97 TIE P GP 79 73 82 82	MIN 841 228 1069 DIPPE MIN 1650 2413 3148 3014 3164 3123 2759	FGM 111 24 135 N - 6- FGM 261 413 562 600	FGA 258 61 319 7, 22 FGA 564 867 1150 1153	PCT430 .393 .423 28 - C PCT463 .476 .489 .520	3FG 57 9 66 ENTR. 3FG 4 21 28 21	3FGA 134 33 167 AL AF 3FGA 23 77 112 68	PCT. .425 .273 .395 PKAN PCT. .174 .273 .250 .309	45 2 47 /SAS FTM 99 201 199 240	56 5 61 FTA 172 301 295 340	.804 .400 .770 .770 .576 .668 .675 .706	15 4 19 OFF. 115 138 150 163	64 19 83 DEF. 183 307 397 432	79 23 102 TOT. 298 445 547 595	51 13 64 AST. 169 256 444 511	67 20 87 PF 214 261 298 270	0 0 0 DQ. 3 8 6	29 6 35 STL. 91 139 211 193	37 11 48 TO 131 199 278 232	1 1 2 8LK 52 61 101 93	324 59 383 PTS 625 1048 1351 1461	4.8 2.0 3.9 7.9 14.4 16.5 17.8 21.0 18.6
EAR 4-05 5-06 OT EAR 7-88 8-89 9-90 0-91 1-92 2-93 3-94 4-95	GP 68 29 97 71E P 79 73 82 82 82 81 72 79	MIN 841 228 1069 MIN 1650 2413 3148 3014 3164 3123 2759 3014	FGM 111 24 135 V - 6- FGM 261 413 562 600 687 628 627 634	FGA 258 61 319 FGA 564 867 1153 1359 1327 1278 1320	PCT430 .393 .423 28 - C PCT463 .476 .489 .520 .506 .473 .491 .480	3FG 57 9 66 ENTR. 3FG 4 21 28 21 16 22 63 109	3FGA 134 33 167 AL AF 3FGA 23 77 112 68 80 93 197 316	PCT. .425 .273 .395 EKAN PCT. .174 .273 .250 .309 .200 .237 .320 .345	45 2 47 SAS FTM 99 201 199 240 330 232 270 315	56 5 61 172 301 295 340 434 350 409 440	.804 .400 .770 .576 .668 .675 .760 .663 .660	15 4 19 0FF. 115 138 150 163 185 203 173 175	0 DEF. 183 307 397 432 445 418 456 464	79 23 102 TOT. 298 445 547 595 630 621 629 639	51 13 64 AST. 169 256 444 511 572 507 403 409	67 20 87 PF 214 261 298 270 242 219 227 238	0 0 0 3 8 6 3 2 3 1 4	29 6 35 STL. 91 139 211 193 155 173 211 232	37 11 48 TO 131 199 278 232 253 246 232 271	1 1 2 8LK 52 61 101 93 93 73 58 89	324 59 383 PTS 625 1048 1351 1461 1720 1510 1587 1692	4.8 2.0 3.9 7.9 14.4 16.5 17.8 21.0 22.0 21.4
EAR 14-05 15-06 OT EAR 17-88 18-89 19-90 10-91 11-92 12-93 13-94 14-95 15-96	GP 68 29 97 77 GP 79 73 82 82 82 81 72 79 77	MIN 841 228 1069 PIPPE MIN 1650 2413 3148 3014 3164 3123 2759 3014 2825	FGM 111 24 135 V - 6- FGM 261 413 562 600 687 628 627 634 563	FGA 258 61 319 -7, 22 FGA 564 867 1150 1153 1359 1327 1278 1320 1216	PCT430 .393 .423 28 - C) PCT463 .476 .489 .520 .506 .473 .491 .480 .463	3FG 57 9 66 ENTR. 3FG 4 21 28 21 16 22 63 109 150	3FGA 134 33 167 AL AF 3FGA 23 77 112 68 80 93 197 316 401	PCT425 .273 .395 PCT174 .273 .250 .309 .200 .237 .320 .345 .374	45 2 47 /SAS FTM 99 201 199 240 330 232 270 315 220	56 5 61 172 301 295 340 434 350 409 440 324	.804 .400 .770 .576 .668 .675 .760 .663 .660 .716	15 4 19 0FF. 115 138 150 163 185 203 173 175 152	0EF. 183 307 397 432 445 418 456 464 344	79 23 102 TOT. 298 445 547 595 630 621 629 639 496	51 13 64 AST. 169 256 444 511 572 507 403 409 452	PF 214 261 298 270 242 219 227 238 198	0 0 0 3 8 6 3 2 3 1 4	29 6 35 35 8TL. 91 139 211 193 155 173 211 232 133	37 11 48 10 131 199 278 232 253 246 232 271 207	1 1 2 8LK 52 61 101 93 93 73 58 89 57	324 59 383 PTS 625 1048 1351 1461 1720 1510 1587 1692 1496	4.8 2.0 3.9 7.9 14.4 16.5 17.8 21.0 18.6 22.0 21.4 19.4
YEAR 14-05 15-06 YOT SCOT YEAR 17-88 18-89 19-90	GP 68 29 97 71E P 79 73 82 82 82 81 72 79	MIN 841 228 1069 MIN 1650 2413 3148 3014 3164 3123 2759 3014	FGM 111 24 135 V - 6- FGM 261 413 562 600 687 628 627 634	FGA 258 61 319 FGA 564 867 1153 1359 1327 1278 1320	PCT430 .393 .423 28 - C PCT463 .476 .489 .520 .506 .473 .491 .480	3FG 57 9 66 ENTR. 3FG 4 21 28 21 16 22 63 109	3FGA 134 33 167 AL AF 3FGA 23 77 112 68 80 93 197 316	PCT. .425 .273 .395 EKAN PCT. .174 .273 .250 .309 .200 .237 .320 .345	45 2 47 SAS FTM 99 201 199 240 330 232 270 315	56 5 61 172 301 295 340 434 350 409 440	.804 .400 .770 .576 .668 .675 .760 .663 .660	15 4 19 0FF. 115 138 150 163 185 203 173 175	0 DEF. 183 307 397 432 445 418 456 464	79 23 102 TOT. 298 445 547 595 630 621 629 639	51 13 64 AST. 169 256 444 511 572 507 403 409	67 20 87 PF 214 261 298 270 242 219 227 238	0 0 0 3 8 6 3 2 3 1 4	29 6 35 STL. 91 139 211 193 155 173 211 232	37 11 48 TO 131 199 278 232 253 246 232 271	1 1 2 8LK 52 61 101 93 93 73 58 89	324 59 383 PTS 625 1048 1351 1461 1720 1510 1587 1692	4.8 2.0 3.9 AVG 7.9 14.4 16.5 17.8 21.0 18.6 22.0 21.4

5-75 1266 156 380 381 122 182 1870 173 288 381 99 134 4 28 28 434 5 5 778 78 986 197 285 486 178 287 687 589 282 787 289 282 4 81 30 52 778 387 287	CLIFF	· PUN	UEXI	EK - L	5-9. Z	33 -	LUNC	i BEA	LПЭ	IHIC													
1977 78 986 107 257 416 42 65 846 77 150 228 41 82 0 34 128 257 1978 48 534 37 85 435 78 287 687 228 521 747 218 282 2 4 81 30 52 778 3 1001 1977 2856 300 722 416 78 286 356 78 78 78 78 78 78 78 7	YEAR	GP	MIN	FGM	FGA	PCT.	3FG	3FGA	PCT.	FTM	FTA	PCT.	OFF.	DEF.	TOT.	AST.	PF	DQ.	STL.	TO	BLK	PTS	AVO
14	75-76	75		156			-	-	-				113					4	28	-	26		5.8
The color of the	76-77						-	-	-											-			3.3
UNINCY PONDEXTER -6-7, 220 - WASHINGTON EAR							-	-	-														2.0
SEAR OP MIN FOM FOM FOM FOM PCT SF6 SF6A PCT FTM FTA PCT OFF DEF TOT AST PF DQ STL TO BLX PTS AST AST BEN POQUETTE - 6-9, 235 - CENTRAL MICHIGAN	IUI	197	2856	300	/22	.416	-	-	-	1/8	267	.66/	226	521	/4/	218	282	4	81	30	52	//8	3.5
Separate		_						_															
SEAN POQUETTE - 6-9, 235 - CENTRAL MICHIGAN																							AV 0
TABLE SP NIN FOM FGA PCT. 3FG 3FGA PCT. FIM FTA PCT. 0FF. DEF. TOT. AST. PF DQ. STL TO BLK PTS A FG-87 2	1/-10	20	100	14	40	.200	J	22	.100	14	1/	.024	0	ıΰ	LI	ď	24	U	0	П	۷	40	۷.۱
						_																	
HOWARD PORTER 6-8, 220 - VILLANOVA TABLE OF MIN FISH FISH FISH PRI STED SPEA PCT. FIM FIA PCT. OFF. DEF. TOT. AST. PF DQ. STL. TO BLK PTS AS																							AV 2.
EAR OF MIN FOM 16A PCT. 376 376A PCT. FTM FTA PCT. 0FF. 0FF. 10T. AST. PF 00. STL TO BLK PTS AF 730 171 403 424 58 77 730 86 77 730 87 87 88 0 240 16 73 1229 298 558 450 92 115 800 86 199 586 72 256 7 233 - 39 694 7 237 736 87 730 123 238 585 278 442 733 221 783 86 199 586 72 256 7 233 - 39 694 7 233 6 6 199 586 72 256 7 23 - 39 694 7 233 6 6 199 586 7 7 233 - 39 694 7 2 236 7 3 29 6 1 2 23 - 39 6 10 2 23 6 1 2 23 - 39 6 10 2 23 6 1 2 23 - 39 6 10 2 23 6 1 2 23 - 39 6 10 2 23 6 1 2 23 - 39 6 10 2 23 6 1 2 23 - 39 6 10 2 23 6 1 2 23 - 39 6 10 2 23 6 1 2 23 - 39 6 10 2 23 6 1 2 23 - 39 6 10 2 23 6 1 2 23 - 39 6 10 2 23 6 1 2 23 - 39 6 10 2 23 6 1 2 23 - 39 6 10 2 23 6 1 2 23 - 39 6 10 2 23 6 1 2 23 - 39 6 10 2 23 6 1 2 23 - 39 6 10 2 23 6 1 2 23 - 39 6 10 2 23 6 1 2 23 6 1 2 23 6 1 2 23 6 1 2 23 6 1 2 23 6 1 2 23 6 1 2 23 6 1 2 23 6 1 2 23 6 1 2 23 6 1 2 23 6 1 2 23 6 1 2 23 6 1 2 23 6 1 2 2 2 2 2 2 2 2 2 2 2 2 2 2 2 2 2 2	JU"U/	LI	107	21	40	.020	U		.000	J	"	.010	10	14	24	,	20	U	J	4	IL	UI	۷.
1-72																							
273 43 407 98 277 452 22 29 759 186 16 52 1 288 607 183 2366 565 1278 442 173 221 783 86 199 586 72 286 1 23 - 39 1303 221 783 86 199 586 72 286 1 23 - 39 1303 221 783 86 199 586 72 286 1 23 - 39 1303 221 783 86 199 586 72 286 1 23 - 39 1303 221 783 86 199 586 72 286 1 23 - 39 1303 221 783 86 199 586 72 286 1 23 - 39 1303 221 783 86 199 586 72 286 1 23 - 39 1303 221 783 86 199 586 72 286 1 23 - 39 1303 221 783 86 199 586 72 286 1 23 - 39 1303 221 783 86 199 586 72 286 1 23 - 39 1303 221 783 86 199 586 72 286 1 23 - 39 1303 221 783 86 199 586 72 286 1 23 - 39 1303 221 783 86 199 586 72 286 1 23 - 39 1303 221 783 86 199 586 72 286 1 23 - 39 1303 221 783 86 199 586 72 286 1 23 - 39 1303 221 783 86 199 586 72 286 1 23 1 0 15 1 6 187 1 86 18							3FG	3FGA	PCT.					DEF.					STL.	TO	BLK		AV 6.1
3-74 73 1229 286 689 450 92 115 800 68 199 286 72 256 7 23 - 39 1383 300 1383 3200 565 1278 442 73 221 783 86 199 586 72 256 7 23 - 39 1383 300	72-73						_	-	-				-	-					-		-		5.
## OPTION PORTER JR 6-8, 198 - GEORGETOWN **R*** P*** P**	73-74						-	-	-	92					285					-		684	9.
## GP MIN F6M F6A PCT. \$F6 3F6A PCT. FTM FTA PCT. 0FF. DEF. TOT. AST. PF DQ. \$T1. TO BLK PTS AF SHE	TOT	183	2366	565	1278	.442	-	-	-	173	221	.783	86	199	586	72	256	1	23	-	39	1303	7.
8-19 15 482 97 201 483 39 80 489 29 32 906 14 89 83 40 29 0 18 25 9 282 167 17 18 18 492 18 18 27 18 18 27 18 18 27 18 18 27 18 18 27 18 18 27 18 18 27 18 18 27 18 18 28 18 18 28 28 18 18 18 28 28 18 18 18 28 28 18 18 18 28 28 18 18 18 28 28 18 18 18 28 28 18 18 18 28 28 28 28 28 28 28 28 28 28 28 28 28	OTTO	POR	TER JI	R 6	-8, 19	18 - G	EORE	ETOI	WN														
9-20	YR 10.10																						AV
0-21	19-20																						11.
Star GP MIN F6M F6A PCT 3F6 3F6A PCT FTM FTA PCT 0FF	20-21																						9.
FAR GP MIN F6M F6A PCT. 3F6 3F6A PCT. FTM FTA PCT. 0FF. 0FF. 10T. AST. PF DQ. STL TO BLK PTS AF C F D C C C C C C C C C C C C C C C C	TOT	54	1363	248	543	.457	101	237	.426	79	96	.823	55	214	269	115	97	0	45	61	19	676	12.
5-16 62 1102 186 436 427 16 52 308 48 66 .727 123 214 337 52 100 0 0 25 54 22 436 75 61-77 84 1000 183 375 488 32 96 333 39 59 681 75 221 286 35 94 0 16 37 11 437 67 75 75 75 75 75 75 75 75 75 75 75 75 75	BOBE	SY PO	RTIS	- 6-1 1	, 246	- AR	KANS	SAS															
8-17 6-4 10.00 183 375 489 32 96 333 39 59 8-61 75 221 286 35 94 0 16 37 11 437 E 8-18 73 1642 382 811 471 80 223 389 120 166 769 169 339 498 123 130 0 6 10 11 29 8 310 11 8-19 22 531 122 271 450 27 72 375 93 50 780 46 115 161 29 61 0 11 29 8 310 17 8-10 21 4276 819 1893 461 155 443 .350 246 331 .743 403 889 1292 239 385 0 102 223 64 2147 5 **DOMINIC PRESSLEY - 6-2, 175 - BOSTON COLLEGE*** **EAR GP MIN F6M F6A PCT. 3F6 3F6A PCT. FTM FTA PCT. 0FF. 0EF. TOT. AST. PF 00. STL TO BLK PTS AT 1992 15 67 10 22 455 0 2 0.00 6 8 .750 4 5 9 7 8 0 0 6 0 0 2 6 0 26 1 1 1 1 1 1 1 1 1 1 1 1 1 1 1 1 1 1	YEAR																						AV
7-18 73 1642 382 881 471 80 223 359 120 166 769 159 339 488 123 130 0 50 103 23 964 12 7-18 122 271 4276 819 1893 .461 155 443 .350 246 331 .743 403 889 1292 239 385 0 102 223 64 2147 5																							7.1
1949 22 531 122 271 450 27 72 375 39 50 780 46 115 161 29 61 0 11 29 8 310 1	17-18																						13.
TOMINIC PRESSLEY - 6-2, 175 - BOSTON COLLEGE TEAR GP MIN F6M F6A PCT. 3F6 3F6A PCT. FTM FTA PCT. 0FF. DEF. TOT. AST. PF DQ. STL. TO BLK PTS AT AST. 9 DQ. S	18-19																						14
FAR GP MIN FGM FGA PCT. 3FG 3FGA PCT. FTM FTA PCT. 0FF. DEF. TOT. AST. PF DQ. STL TO BLK PTS A PCT. AST. BS DS	TOT	221	4276	819	1893	.461	155	443	.350	246	331	.743	403	889	1292	239	385	0	102	223	64	2147	9.7
	DOMI	INICI	PRESS	SLEY -	- 6-2,	175 -	- BOS	TON	COLL	EGE													
TABLE Color Colo	YEAR											PCT.											AVI
THE REPUBLIES - G-3, 201 - ARIZONA KHALID REEVES - G-3, 201 - ARIZONA KHALID REEVES - G-3, 201 - ARIZONA KHALID REEVES - G-3, 256 - FLORIDA KHALID REEVES - G-11, 255 - IOWA KHALID REEVES - G-11, 255 - IOWA KHALID REEVES - G-9, 256 - FLORIDA KHALID REPUBLIS - G-9, 256 - FLORIDA KHALID REPUB	00-00	J	1/	'	U	.107	U	۷	.000	U	U	-	U	'	'	4	۷	U	U	U	U	۷	U.
MARK RANDALL - 6-9, 235 - KANSAS WARK RANDALL - 6-9, 256 - FLORIDA WARK RAND		IMIR	RANI)///r_	· 6-10	, 235																
THE REPUBLIES AND STATE OF THE REPUBLIES AND STA							are	OLUV				DOT	OLL	DEE					OTI	TO	DI I/	DTO	A1/
THE REPUBLIES AND STATE OF THE REPUBLIES AND STA	12-13	GP	MIN	FGM	FGA	PCT.																	
CLIFFORD RAY - 6-9, 235 - OKLAHOMA TEAR GP MIN F6M F6A PCT. 3F6 3F6A PCT. FTM FTA PCT. 0FF. DEF. TOT. AST. PF DQ. STL. TO BLK PTS A 2-73 73 2009 254 516 492 134 218 .615 869 254 296 5 625 6 3-74 80 2632 313 612 511 121 199 .608 285 692 977 246 281 5 58 - 173 747 5 OT 235 6513 789 1573 .502 372 606 .614 285 692 2643 771 809 15 58 - 173 1950 8 **KHALID REEVES - 6-3, 201 - ARIZONA** TEAR GP MIN F6M F6A PCT. 3F6 3F6A PCT. FTM FTA PCT. 0FF. DEF. TOT. AST. PF DQ. STL. TO BLK PTS A 14A-05 19 132 10 30 .333 0 0 0 - 1 4 250 13 25 38 1 35 0 3 9 7 21 **CHRIS RICHARD - 6-9, 256 - FLORIDA** TEAR GP MIN F6M F6A PCT. 3F6 3F6A PCT. FTM FTA PCT. 0FF. DEF. TOT. AST. PF DQ. STL. TO BLK PTS A 15CHRIS RICHARD - 6-9, 256 - FLORIDA** TEAR GP MIN F6M F6A PCT. 3F6 3F6A PCT. FTM FTA PCT. 0FF. DEF. TOT. AST. PF DQ. STL. TO BLK PTS A 15CHRIS RICHARD - 6-9, 256 - FLORIDA** TEAR GP MIN F6M F6A PCT. 3F6 3F6A PCT. FTM FTA PCT. 0FF. DEF. TOT. AST. PF DQ. STL. TO BLK PTS A 15CHRIS RICHARD - 6-9, 256 - FLORIDA**		GP 25	MIN 144	FGM 13	FGA 43	PCT. .302	5	27															
FEAR GP MIN F6M F6A PCT. 3F6 3F6A PCT. FTM FTA PCT. 0FF. DEF. TOT. AST. PF DQ. STL TO BLK PTS AT A ST. PF DQ. STL TO BLK PTS	MARI	GP 25 K <i>RAI</i>	MIN 144 VDALL	FGM 13 6-	FGA 43 9, 23	PCT. .302 5 - K /	5 INSA	27 S	.185	2	3	.667	10	18	28	8	29	Ö	8	7	4	33	1.3
1-72 82 1872 222 445 499 134 218 615 869 254 296 5 578 76 77 270 292 5 578 77 270 292 5 625 89 274 296 296 297 297 298 297 298 297 298 297 298 297 298 297 298 297 298 297 298 297 298 297 298 297 298 297 298 297 298 297 298 298 297 298 297 298 297 298 297 298 297 298 297 298 297 298 298 298 298 298 298 298 298 298 298	<i>Mari</i> Year	GP 25 K <i>RAI</i> GP	MIN 144 VDALL MIN	FGM 13 2 - 6-3 FGM	FGA 43 9, 23 FGA	PCT. .302 5 - K/ PCT.	5 1 <i>NSA</i> 3FG	27 S 3FGA	.185 PCT.	2 FTM	3 FTA	.667 PCT.	10 OFF.	18 DEF.	28 TOT.	AST.	29 PF	Ö DQ.	8 STL.	7 TO	4 BLK	33 PTS	AV
2-73 73 2009 254 516 492 117 189 619 797 271 232 5 625 63 634 80 2632 313 612 5511 121 199 608 285 692 977 246 281 5 58 - 173 747 5 707 235 6513 789 1573 .502 372 606 .614 285 692 2643 771 809 15 58 - 173 1950 8 KHALID REEVES - 6-3, 201 - ARIZONA EAR GP MIN F6M F6A PCT. 3F6 3F6A PCT. FTM FTA PCT. 0FF. DEF. TOT. AST. PF DQ. STL. TO BLK PTS AT 189-00 3 48 3 12 250 0 3 .000 5 5 1.000 2 2 2 4 13 8 0 2 6 0 11 3 14-05 19 132 10 30 .333 0 0 0 - 1 4 250 13 25 38 1 35 0 3 9 7 21 1 1 1 1 1 1 1 1 1 1 1 1 1 1 1 1 1	MARI Year 91-92	GP 25 K <i>RAI</i> GP 15	MIN 144 VDALL MIN 67	FGM 13 2 - 6-3 FGM 10	FGA 43 9, 23 FGA 22	PCT. .302 5 - K/ PCT. .455	5 1///S/A 3FG 0	27 S 3FGA 2	.185 PCT.	2 FTM	3 FTA	.667 PCT.	10 OFF.	18 DEF.	28 TOT.	AST.	29 PF	Ö DQ.	8 STL.	7 TO	4 BLK	33 PTS	AV
3-74 80 2632 313 612 .511 121 199 .608 285 692 977 246 281 5 58 - 173 747 58 **OT** 235 6513 789 1573 .502 372 606 .614 285 692 2643 771 809 15 58 - 173 1950 8 **KHALID REEVES - 6-3, 201 - ARIZONA** **EAR** GP MIN FGM FGA PCT. 3FG 3FGA PCT. FTM FTA PCT. 0FF. DEF. TOT. AST. PF DQ. STL TO BLK PTS AT STL PROPERTY OF TOTAL AST. PF DQ. STL TO BLK PTS AT STL PT DATAL AST. PF DQ. STL TO BLK PTS AT STL PT DATAL AST. PF DQ. STL TO BLK PTS AT STL PT DATAL AST. PF DQ. STL TO BLK PTS AT STL PT DATAL AST. PF DQ. STL TO BLK PTS AT STL PT DATAL AST. PF DQ. STL TO BLK PTS AT STL PT DATAL AST. PF DQ. STL TO BLK PTS AT STL PT DATAL AST. PF DQ. STL TO BLK PTS AT STL PT DATAL AST. PF DQ.	MARI Year 91-92 Cliff Year	GP 25 K RAI GP 15 FORD GP	MIN 144 VDALL MIN 67 RAY	FGM 13 2 - 6-5 FGM 10 - 6-9, FGM	FGA 43 9, 23 FGA 22 235 FGA	PCT. .302 5 - K/ PCT. .455 - OKL PCT.	INSA 3FG 0	27 S 3FGA 2	.185 PCT. .000	2 FTM 6	FTA 8	.667 PCT750	10 OFF. 4	18 DEF. 5	28 TOT. 9	AST. 7	29 PF 8	DQ. 0	8 STL. 0	7 TO 6	BLK 0	33 PTS 26 PTS	AV 1.
CHALID REEVES - 6-3, 201 - ARIZONA **CHAR GP MIN F6M F6M PCT. 3F6 3F6A PCT. FTM FTA PCT. 0FF. DEF. TOT. AST. PF DQ. STL TO BLK PTS AND	YEAR 91-92 CLIFF YEAR 71-72	GP 25 K RAI GP 15 FORD GP 82	MIN 144 VDALL MIN 67 RAY - MIN 1872	FGM 13 2 - 6-5 FGM 10 - 6-9, FGM 222	FGA 43 9, 23 FGA 22 235 FGA 445	PCT. .302 5 - K/ PCT. .455 - OKL PCT. .499	INSA 3FG 0	27 S 3FGA 2	.185 PCT. .000	FTM 6	3 FTA 8	.667 PCT750 PCT615	10 OFF. 4	18 DEF. 5	70T. 9	AST. 7 AST. 254	29 PF 8 PF 296	DQ. 0	8 STL. 0	7 TO 6	BLK 0	933 PTS 26 PTS 578	AV 1.:
EAR GP MIN FGM FGA PCT. 3FG 3FGA PCT. FTM FTA PCT. 0FF. DEF. TOT. AST. PF DQ. STL TO BLK PTS A 19-00 3 48 3 12 250 0 3 .000 5 5 1.000 2 2 4 13 8 0 2 6 0 11 3 12 12 12 12 12 12 12 12 12 12 12 12 12	MARI YEAR 91-92 CLIFF YEAR 71-72	GP 25 K RAI GP 15 FORD GP 82 73	MIN 144 VDALL MIN 67 RAY- MIN 1872 2009	FGM 13 2 - 6-3 FGM 10 - 6-9, FGM 222 254	FGA 43 9, 23 FGA 22 235 FGA 445 516	PCT. .302 5 - K/ PCT. .455 - OKL PCT. .499 .492	INSA 3FG 0	27 S 3FGA 2	.185 PCT. .000	FTM 6 134 117	FTA 8 218 189	.667 PCT750 PCT615 .619	0FF. 4	DEF	28 TOT. 9 TOT. 869 797	AST. 7 AST. 254 271	PF 296 232	DQ. 0	STL. 0	7 TO 6	### BLK 0	978 26 PTS 578 625	AV 1. AV 7.1 8.1
EAR GP MIN FGM FGA PCT. 3FG 3FGA PCT. FTM FTA PCT. 0FF. DEF. TOT. AST. PF DQ. STL TO BLK PTS A 19-00 3 48 3 12 250 0 3 .000 5 5 1.000 2 2 4 13 8 0 2 6 0 11 3 12 12 12 12 12 12 12 12 12 12 12 12 12	MARI YEAR 91-92 CLIFF YEAR 71-72 72-73 73-74	GP 25 K RAI GP 15 FORD GP 82 73 80	MIN 144 VDALL MIN 67 RAY - MIN 1872 2009 2632	FGM 13 2 - 6-3 FGM 10 - 6-9, FGM 222 254 313	FGA 43 FGA 22 235 FGA 445 516 612	PCT. .302 5 - K/ PCT. .455 - OKL PCT. .499 .492 .511	INSA 3FG 0	27 S 3FGA 2	.185 PCT. .000	FTM 6 134 117 121	FTA 8 FTA 218 189 199	.667 PCT750 PCT615 .619 .608	0FF. 4 0FF. 285	DEF. 5 DEF	28 TOT. 9 TOT. 869 797 977	AST. 7 AST. 254 271 246	PF 8 296 232 281	DQ. 0 5 5 5 5	8 STL. 0 STL. 58	7 TO 6	BLK 0 BLK - 173	978 26 PTS 578 625 747	AV 7.1 8.1 9.1 9.1
19-00 3 48 3 12 250 0 3 .000 5 5 1.000 2 2 4 13 8 0 2 6 0 11 3 14ared Reiner - G-11, 255 - Iowa 15ar GP Min FGM FGA PCT. 3FG 3FGA PCT. FTM FTA PCT. OFF. DEF. Tot. AST. PF DQ. Stl. to blk PTS A 14-05 19 132 10 30 .333 0 0 - 1 4 250 13 25 38 1 35 0 3 9 7 21 15ar GP Min FGM FGA PCT. 3FG 3FGA PCT. FTM FTA PCT. OFF. DEF. TOT. AST. PF DQ. STL. TO blk PTS A	MARI YEAR 91-92 CLIFF YEAR 71-72 72-73 73-74 TOT	GP 25 K RAI GP 15 FORD GP 82 73 80 235	MIN 144 VDALL MIN 67 RAY - MIN 1872 2009 2632 6513	FGM 13 13 12 - 6-3 FGM 10 - 6-9, FGM 222 254 313 789	FGA 43 FGA 22 235 FGA 445 516 612 1573	PCT. .302 5 - K/A PCT. .455 - OK/L PCT. .499 .492 .511 .502	5 3FG 0 AHO 3FG -	27 S 3FGA 2 MA 3FGA - -	.185 PCT. .000	FTM 6 134 117 121	FTA 8 FTA 218 189 199	.667 PCT750 PCT615 .619 .608	0FF. 4 0FF. 285	DEF. 5 DEF	28 TOT. 9 TOT. 869 797 977	AST. 7 AST. 254 271 246	PF 8 296 232 281	DQ. 0 5 5 5 5	8 STL. 0 STL. 58	7 TO 6	BLK 0 BLK - 173	978 26 PTS 578 625 747	AV 7.1 8.1 9.1 9.1
EAR GP MIN FGM FGA PCT. 3FG 3FGA PCT. FTM FTA PCT. OFF. DEF. TOT. AST. PF DQ. STL TO BLK PTS A 4-U5 19 132 10 30 .333 0 0 - 1 4 250 13 25 38 1 35 0 3 9 7 21 CHRIS RICHARD - 6-9, 256 - FLORIDA EAR GP MIN FGM FGA PCT. 3FG 3FGA PCT. FTM FTA PCT. OFF. DEF. TOT. AST. PF DQ. STL TO BLK PTS A	MARI YEAR 91-92 CLIFF YEAR 71-72 72-73 73-74 TOT	GP 25 K RAI GP 15 FORD GP 82 73 80 235	MIN 144 NDALL MIN 67 RAY- MIN 1872 2009 2632 6513 EEVES	FGM 13 13 13 10 10 10 6-9, FGM 222 254 313 789	FGA 43 FGA 22 235 FGA 445 516 612 1573 8, 201	PCT302 5 - K/ PCT455 - OKL PCT499 .492 .511 .502	3FG 0 3FG 3FG 3FG 	27 S 3FGA 2 MA 3FGA - - -	.185 PCT. .000	FTM 6 FTM 134 117 121 372	FTA 8 218 189 199 606	.667 PCT750 PCT615 .619 .608 .614	OFF. 4 OFF. 285 285	DEF. 5 DEF. 692 692	70T. 9 70T. 869 797 977 2643	AST. 7 AST. 254 271 246 771	PF 296 232 281 809	DQ. 0 5 5 5	STL. 0 STL. 58	7 TO 6	BLK 0 BLK - - 173 173	978 26 978 578 625 747 1950	AV. 1
EAR GP MIN FGM FGA PCT. 3FG 3FGA PCT. FTM FTA PCT. OFF. DEF. TOT. AST. PF DQ. STL TO BLK PTS A 4-U5 19 132 10 30 .333 0 0 - 1 4 250 13 25 38 1 35 0 3 9 7 21 CHRIS RICHARD - 6-9, 256 - FLORIDA EAR GP MIN FGM FGA PCT. 3FG 3FGA PCT. FTM FTA PCT. OFF. DEF. TOT. AST. PF DQ. STL TO BLK PTS A	MARI YEAR 91-92 CLIFF YEAR 71-72 72-73 73-74 TOT KHAL YEAR	GP 25 K RAI GP 15 GP 82 73 80 235 LID RI GP	MIN 144 VDALL MIN 67 RAY- MIN 1872 2009 2632 6513 EEVES MIN	FGM 13 L - 6-3 FGM 10 - 6-9, FGM 222 254 313 789 - 6-3 FGM	FGA 43 P, 23 FGA 22 235 FGA 445 516 612 1573 FGA 764	PCT302 5 - K/ PCT455 - OKL PCT499 .492 .511 .502 - AR	5 3FG 0 3FG - - 1ZON 3FG	27 S 3FGA 2 MA 3FGA - - - - - - - - - - - - -	.185 PCT000 PCT	FTM 6 134 117 121 372	### 3 FTA 8 8 199 606 FTA FTA FTA FTA 199 606 FTA FTA 199 606 60	.667 PCT750 PCT615 .619 .608 .614 PCT.	0FF. 4 0FF. 285 285	DEF. 5 DEF. 692 692 DEF.	70T. 9 TOT. 869 797 977 2643	AST. 7 AST. 254 271 246 771	PF 296 232 281 809	DQ. 5 5 5 15 DQ.	STL. 0 STL. 58 58	7 TO 6 TO TO TO	BLK	978 26 978 578 625 747 1950	AV 1. AV
C HRIS RICHARD – 6-9, 256 – Florida Ear op min fom foa pct. 3f6 3f6a pct. ftm fta pct. Off. Def. tot. Ast. Pf Dq. stl to blk pts a'	MARI YEAR 91-92 CLIFF YEAR 71-72 72-73 73-74 707 KHAL YEAR 99-00	GP 25 K RAI GP 15 FORD GP 82 73 80 235 LID RI GP 3	MIN 144 WDALL MIN 67 RAY- MIN 1872 2009 2632 6513 EEVES MIN 48	FGM 13 L - 6-9, FGM 10 222 254 313 789 FGM 3	FGA 43 PGA 22 PGA 22 PGA 445 PGA 445 PGA 612 PGA 612 PGA 12	PCT302 5 - KA PCT455 - OKL PCT499 .492 .511 .502 1 - AR PCT250	5 3F6 0 3F6 3F6 	27 S 3FGA 2 MA 3FGA - - - - - - - - - - - - -	.185 PCT000 PCT	FTM 6 134 117 121 372	### 3 FTA 8 8 199 606 FTA FTA FTA FTA 199 606 FTA FTA 199 606 60	.667 PCT750 PCT615 .619 .608 .614 PCT.	0FF. 4 0FF. 285 285	DEF. 5 DEF. 692 692 DEF.	70T. 9 TOT. 869 797 977 2643	AST. 7 AST. 254 271 246 771	PF 296 232 281 809	DQ. 5 5 5 15 DQ.	STL. 0 STL. 58 58	7 TO 6 TO TO TO	BLK	978 26 978 578 625 747 1950	AV 1. 7. 8. 9.
EAR GP MIN FGM FGA PCT. 3FG 3FGA PCT. FTM FTA PCT. OFF. DEF. TOT. AST. PF DQ. STL. TO BLK PTS A	MARI YEAR 91-92 CLIFF YEAR 71-72 72-73 73-74 TOT KHAL YEAR 99-00 JAREI	GP 25 K RAI GP 15 GP 82 73 80 235 LID RI GP 3	MIN 144 WDALL MIN 67 RAY - MIN 1872 2009 2632 6513 MIN 48 UNER - MIN MIN 48	FGM 13 L - 6-1 FGM 10 222 254 313 789 FGM 3	FGA 43 FGA 22 235 FGA 445 516 612 1573 FGA 12 2555 FGA	PCT302 5 - KA PCT455 - OKL PCT499 .492 .511 .502 PCT250 - IOM PCT	5 NNSA 3F6 0 AHO 3F6 0 IZON 3F6 0 IXON 3F6	27 3FGA 2 MA 3FGA - - - 3FGA 3	PCT	FTM 6 8 134 117 121 372 FTM 5	### 3 FTA 8 199 606 FTA 5 FTA 5 FTA 199 FTA 5 FTA	.667 PCT750 PCT615 .619 .608 .614 PCT. 1.000	0FF. 4 0FF. 285 285 285 0FF. 2	DEF. 5 DEF. 692 692 DEF. 2	28 TOT. 9 TOT. 869 797 977 22643 TOT. 4	AST. 7 AST. 254 271 246 771 AST. 13	PF 88 PF 296 232 281 809 PF 8	DQ. 0 DQ. 5 5 5 15 DQ. 0	STL. 2	7 TO 6 TO 6	BLK 0 BLK 173 173 BLK 0	933 PTS 26 PTS 578 625 747 1950 PTS 11	AV. 1
	MARI YEAR 91-92 CLIFF YEAR 11-72 12-73 13-74 1707 KHAL YEAR 99-00	GP 25 K RAI GP 15 GP 82 73 80 235 LID RI GP 3	MIN 144 WDALL MIN 67 RAY - MIN 1872 2009 2632 6513 MIN 48 UNER - MIN MIN 48	FGM 13 L - 6-1 FGM 10 222 254 313 789 FGM 3	FGA 43 FGA 22 235 FGA 445 516 612 1573 FGA 12 2555 FGA	PCT302 5 - KA PCT455 - OKL PCT499 .492 .511 .502 PCT250 - IOM PCT	5 NNSA 3F6 0 AHO 3F6 0 IZON 3F6 0 IXON 3F6	27 3FGA 2 MA 3FGA - - - 3FGA 3	PCT	FTM 6 8 134 117 121 372 FTM 5	### 3 FTA 8 199 606 FTA 5 FTA 5 FTA 199 FTA 5 FTA	.667 PCT750 PCT615 .619 .608 .614 PCT. 1.000	0FF. 4 0FF. 285 285 285 0FF. 2	DEF. 5 DEF. 692 692 DEF. 2	28 TOT. 9 TOT. 869 797 977 22643 TOT. 4	AST. 7 AST. 254 271 246 771 AST. 13	PF 88 PF 296 232 281 809 PF 8	DQ. 0 DQ. 5 5 5 15 DQ. 0	STL. 2	7 TO 6 TO 6	BLK 0 BLK 173 173 BLK 0	933 PTS 26 PTS 578 625 747 1950 PTS 11	AV. 1
ו אין טער אין	MARI (EAR 91-92 CLIFF (EAR 11-72 12-73 13-74 100 100 100 100 100 100 100 10	GP 25 K RAIN GP 15 FORD GP 82 73 80 235 LID RI GP 3 CP 19	MIN 144 WDALL MIN 67 RAY - MIN 1872 2009 2632 6513 EEEVES MIN 48 UNER - MIN 132	FGM 10 10 10 10 10 10 10 10 10 10 10 10 10	FGA 43 P, 235 FGA 22 235 FGA 445 516 612 1573 FGA 30 FGA 30	PCT302 5 - KJ PCT455 - OKL PCT499 .492 .511 .502 1 - ARR PCT250 - IOM PCT333 6 - FL	5 3F6 0 3F6	27 S 3FGA 2 MA 3FGA 3FGA 3 3FGA 0	PCT	FTM 6 134 117 121 372 FTM 5	FTA 5 FTA 4	.667 PCT750 PCT615 .619 .608 .614 PCT. 1.000	0FF. 285 285 0FF. 2	DEF. 5 DEF. 5 692 692 DEF. 2	28 TOT. 9 TOT. 869 797 977 22643 TOT. 4	AST. 7 AST. 2544 271 246 771 13 AST. 1	PF 8 8 PF 8 8 PF 8 8	DQ. 5 5 5 5 15 DQ. 0	STL. 0 STL. 2 STL. 2	7 TO 6 TO 6	BLK 0 BLK 0 BLK 7	933 PTS 26 PTS 578 625 747 1950 PTS 11	AV 1. AV 7. 8. 9. AV 3.
	MARI (EAR 191-92 CLIFF (EAR 11-72 12-73 13-74 1707 (EAR 19-00 (EAR 104-05 (CHRIS) (EAR	GP 25 K RAJ GP 15 FORD GP 82 73 80 235 GP 3 FORD GP 3 FORD GP 3 FORD GP 19	MIN 144 WDALL MIN 67 RAY - MIN 1872 2009 2632 6513 MIN 48 MIN 132 CHARD MIN MIN 132	FGM 13 L - 6-9, FGM 10 - 6-9, FGM 313 789 - 6-11, FGM 10	FGA 43 9, 235 FGA 22 235 FGA 445 516 612 1573 FGA 12 255 FGA 30 9, 256 FGA 7	PCT302 5 - KJ PCT455 - OKL PCT499 .499 .511 .502 1 - ARR PCT250 - IOM PCT333 6 - FL PCT.	5 3F6 0 3F6 3F6 0 1ZON 3F6 0 0 0 0 0 0 0 0 0 0 0 0 0 0 0 0 0 0 0	27 S 3FGA 2 MA 3FGA 3FGA 3 3FGA 0 DA 3FGA 3FGA	PCT	FTM 6 6 FTM 1344 117 121 372 FTM 5 FTM 1	FTA 4 FTA 4	.667 PCT750 PCT615 .619 .608 .614 PCT. 1.000	0FF. 285 285 0FF. 13	DEF. 5 DEF. 2 DEF. 2 DEF. 2 DEF. 2 DEF. 25	28 TOT. 9 TOT. 869 797 977 22643 TOT. 4 TOT. 38	AST. 1 AST. 1 AST. 1	PF 8 8 PF 8 8 PF 8 9 PF 8 PF 9 9 9 9 9 9 9 9 9 9 9 9 9 9 9 9 9 9	DQ. 5 5 5 15 DQ. 0	STL. 2 STL. 2 STL. 2	7 TO 6 TO 6 TO 9	## BLK 173 173 173 BLK 7 BLK 7	933 PTS 26 PTS 578 625 747 1950 PTS 11 PTS 21	AV 1. AV 7. 8. 9. AV 3.

EAR	GP	CHARL MIN	FGM	FGA	PCT.	3FG	3FGA		FTM	FTA	PCT.	OFF.	DEF.	TOT.	AST.	PF	DO.	STL.	TO	BLK	PTS	AVE
: AK 1-02	6 P	63	10 10	23	.435	316 4	arua 8	.500	6 6	FIA 9	.667	Urr. 2	ист. 5	101. 7	A01.	PT	DŲ. O	OIL.	3	DLK.	30	3.8
'U'L	U	UU	10	20	.400	4	U	.000	U	J	.007	۷	U	,	'	U	U	U	J	U	JU	J.L
NTH	IONY	ROBL	RSOI	V - 6-	2, 19	5 - FL	ORID	IA														
AR	GP	MIN	FGM	FGA	PCT.	3FG	3FGA	PCT.	FTM	FTA	PCT.	OFF.	DEF.	TOT.	AST.	PF	DQ.	STL.	TO	BLK	PTS	AVE
3-09	6	23	5	17	.294	2	10	.200	0	0	-	2	5	7	1	0	0	0	1	0	12	2.0
וחח	F RNI	BINSO	N - A	-9.2	10 - C	FNT	RAI N	KI AI	номи	1												
AR	GP	MIN	FGM	FGA	PCT.	3FG	3FGA			FTA	PCT.	OFF.	DEF.	TOT.	AST.	PF	DQ.	STL.	TO	BLK	PTS	AVE
1-02	29	653	112	247	.453	2	5	.400	36	48	.750	24	54	78	37	35	0	23	36	11	262	9.0
2-03	64	1355	155	315	.492	3	14	.214	51	63	.810	76	124	200	66	120	2	62	52	13	364	5.7
3-04 0T	51 144	1024 3032	157 424	326 888	.482 .478	1 6	5 24	.200 .250	28 115	43 154	.651 .747	27 127	77 255	104 382	58 161	57 212	1 3	33 118	45 133	10 34	343 969	6.7 6.7
					`_												·			•		-
		BINS			90 - 1/ PCT.	<i>yyon</i> 3FG		PCT.	FTM	FTA	DOT	OFF.	DEF.	TOT.	AST.	PF	DO.	ОТІ	TO	BLK	PTS	AVO
EAR 7-68	GP 73	MIN 2030	FGM 441	FGA 1000	.411	drb	3FGA	PGI.	FTM 285	FTA 344	PCT. .828	Uff.	UEF.	268	ASI. 214	180	иц. 1	STL.	10	RFK	1167	16.0
18-69	18	550	124	293	.423	- 1		- 1	95	114	.833		- :	69	57	52	i				343	19.1
OT	91	2580	565	1293	.437	-	-	-	380	458	.830	0	0	337	271	232	2	-	-	-	<i>1510</i>	16.6
nev	IF D	חווופ	OII		210	WEW		AC II	rene													
<i>aun</i> Ear	IE KU GP	<i>IBINS</i> Min	FGM	FGA	210 - 1 PCT.	IVE VA 3FG	3FGA			FTA	PCT.	OFF.	DEF.	TOT.	AST.	PF	DO.	STL.	TO	BLK	PTS	AVO
1-82	3	29	3	9	.333	0	0	-	4		1.000	3	0	3	0	1	0	0	1	0	10	3.3
	· non	uuco		0 10	0 111	neu.	шет															
<i>iaie</i> Ear	GP	INSO Min	FGM	'9, 18 Fga	PCT.	ASHI 3FG	3FGA		FTM	FTA	PCT.	OFF.	DEF.	TOT.	AST.	PF	DQ.	STL.	TO	BLK	PTS	AVO
EAN 2-13	82	2086	399	921	.433	141	348	.405	135	169	.799	urr. 29	155	184	358	207	DŲ.	85	144	10	1074	13.
							0.10	1100	100	100	00		100		000	207	Ü	00			107 1	101
		iERS ·					OFOA	пот	FTM	FTA	DOT	OFF	DEE	TOT	AOT	DE	DO.	OTI	70	DLI	DTO	AM
EAR 6-67	GP 81	MIN 3063	FGM 538	FGA 1377	PCT. .391	3FG	3FGA	PCT.	FTM 383	FTA 475	PCT. .806	OFF.	DEF.	TOT. 346	AST. 908	PF 243	DQ.	STL.	TO	BLK	PTS 1459	AVE 18.0
7-68	4	129	16	54	.296	_		_	9	11	.818	_	-	14	28	11	Ö	_	_	_	41	10.3
TOT	85	3192	554	1431	.387	-	-	-	392	486	.807	-	-	360	936	254	1	-	-	-	1500	17.6
TFNA	IIS R	ODMA	IN - A	-8 2	20 - 9	ROUT	HFAS	TFRI	V NKI	ДНП	MA S	TAT	F									
EAR	GP	MIN	FGM	FGA	PCT.	3FG	3FGA		FTM	FTA	PCT.	OFF.	DEF.	TOT.	AST.	PF	DQ.	STL.	TO	BLK	PTS	AVE
5-96	64	2088	146	304	.480	3	27	.111	56	106	.528	356	596	952	160	196	1	36	138	27	351	5.5
16-97	55	1947	128	286	.448	5	19	.263	50	88	.568	320	563	883	170	172	1	32	111	19	311	5.7
17-98 10T	80 199	2856 6891	155 429	360 950	.431 .452	4 12	23 69	.174 .174	61 167	111 305	.550 .548	421 1097	780 1939	1201 3036	230 560	238 606	2 4	47 115	147 396	18 64	375 1037	4.7 5.2
UI	199	0831	429	930	.432	12	09	.1/4	107	303	.348	1097	1939	3030	200	000	4	113	390	04	1037	3.2
		NDO .			KEN																	
EAR 3-17	GP 69	MIN 1843	FGM 229	FGA 561	PCT. .408	3FG 50	3FGA 133	PCT. .376	FTM 30	FTA 50	PCT. .600	OFF. 73	DEF. 282	TOT. 355	AST. 461	PF 144	DQ. O	STL. 99	TO 169	BLK 11	PTS 538	AVE 7.8
								1070	00	00	1000	,,,	202	000	101		Ü	00	100		000	,,,
<i>iekh</i> Ear	<i>IICK I</i> GP	ROSE Min	<i>- 6-3</i> , FGM	, <i>190</i> Fga	- MEI PCT.	MPHI 3FG	S 3FGA	PCT.	FTM	FTA	PCT.	OFF.	DEF.	TOT.	AST.	PF	nn	STL.	TO	BLK	PTS	AVE
EAK 8-09	6 P 81	3000	FGIVI 574	1208	.475	316	316A 72	.222	197	250	.788	UFF. 96	221	317	ASI. 512	125	DQ.	81L. 66	202	18	1361	16.8
19-10	78	2871	672	1373	.489	16	60	.267	259	338	.766	65	228	293	469	96	i	57	217	27	1619	20.8
D-11	81	3026	711	1597	.445	128	385	.332	476	555	.858	81	249	330	623	136	2	85	278	51	2026	25.0
1-12	39	1375	302	695	.435	54	173	.312	194	239	.812	26	105	131	307	52	0	35	119	28	852	21.8
	10	311	58	164	.354	16	47	.340	27	32	.844	9	23	32	43	15	0	5	34	1	159	15.9
	51	1530	338	835	.405	76	271	.280	152	187	.813	35	126	161	251	63	0	36	161	16	904	17.7
1-15		2097 14210	447 3102	1048 6920	.427 .448	44 350	150 1158	.293 .302	142 1447	179 1780	.793 .813	46 358	179 1131	225 1489	311 2516	84 571	1 5	44 328	175 1186	14 155	1080 8001	16.4 19.7
1-15 5-16	66 406	17610	3102				1130	.302	,,,,,,	., 00	.013	330	1131	LUUJ	2310	311	J	320	1100	133	J001	13.1
1-15 5-16 107	406			17 8	<i>IICHII</i>	GAN																
1-15 5-16 OT ALEI	406 V RO S	SE - 6				0=0			FTM	FTA	PCT.	OFF.	DEF.	TOT.	AST.	PF	DQ.	STL.	TO	BLK	PTS	AVE
4-15 5-16 <i>'OT</i> ' <i>ALEI</i> 'EAR	406 N RO S GP	SE - 6 Min	FGM	FGA	PCT.	3FG 37	3FGA 100					1/1	110	19/	158	103	- 1	33	db			
4-15 5-16 OT (ALE) EAR 1-02	406 N ROS GP 30	SE - 6 Min 1216	FGM 276	FGA 587	PCT. .470	37	100	.370	125	149	.839	14 68	110 283	124 351	158 395	103 271	1	33 72	96 285	16	714	23.8
4-15 5-16 OT ALE EAR 1-02 2-03	406 N RO S GP	SE - 6 Min	FGM 276 642	FGA	PCT. .470 .406	37 133		.370 .370	125 399	149 467	.839 .854	14 68 7	283	124 351 64	395	271	1 2 0	72	285		714 1816	
3-14 4-15 5-16 FOT IALE IEAR 01-02 02-03 03-04 FOT	406 N ROS GP 30 82	SE - 6 MIN 1216 3351	FGM 276	FGA 587 1583	PCT. .470	37	100 359	.370	125	149	.839	68		351			2			16 23	714	2

migi	IAEL I	RUFFI	IN - 6	-8, 2	48 - 1	TULSI	4															
YEAR	GP	MIN	FGM	FGA	PCT.	3FG	3FGA	PCT.	FTM	FTA	PCT.	OFF.	DEF.	TOT.	AST.	PF	DQ.	STL.	TO	BLK	PTS	AVG
99-00	71	975	58	138	.420	0	0	-	43	88	.489	117	133	250	44	170	1	26	59	26	159	2.2
00-01 TOT	45 116	879 1854	40 98	90 228	.444 .430	0 0	0 0	-	39 82	77 165	.506 .497	101 218	161 294	262 512	39 83	131 301	2 3	30 56	46 105	38 64	119 278	2.6 2.4
101	110	1034	30	220	.430	U	U	-	02	103	.431	210	234	JIZ	03	301	J	30	103	04	210	2.4
					5 - B					FTA	DOT	OFF	DEE	TOT	AOT	DE	DO.	OTI	TO	DI I/	DTO	AVO
YEAR 70-71	GP 10	MIN 60	FGM 15	FGA 35	PCT. .429	3FG	JIGA	PCT.	FIIWI 4	FIA 8	PCT. .500	OFF.	DEF.	TOT. 16	AST. 2	PF 10	DQ. O	STL.	TO	BLK	PTS 34	AVG 3.4
/U-/I	IU	DU	ΙÜ	ου	.423	-	-		4	0	.UUU	-	-	10	۷	IU	U	-	-	-	04	0.4
			L - 6		20 - N																	
YEAR	GP	MIN	FGM	FGA	PCT.		3FGA	PCT.	FTM	FTA	PCT.	OFF.	DEF.	TOT.	AST.	PF	DQ.	STL.	TO	BLK	PTS	AVG
77-78	36	789	133	304	.438	-	-	-	49	57	.860	31	52	83	61	63	1	19	35	4	315	8.8
FRAN	K RU	SSEL	L - 6-	3, 18	0 - D	ETRO	IT ME	RCY														
YEAR	GP	MIN	FGM	FGA	PCT.	3FG	3FGA	PCT.			PCT.	OFF.	DEF.	TOT.	AST.	PF	DQ.	STL.	TO	BLK	PTS	AVG
72-73	23	131	29	77	.377	-	-	-	16	18	.889	-	-	17	15	12	0	-	-	-	74	3.2
IOHN	SALI	LEY -	6-11,	255 ·	- GEO	RGIA	TECH	1														
YEAR	GP	MIN	FGM	FGA	PCT.	3FG	3FGA	PCT.	FTM	FTA	PCT.	OFF.	DEF.	TOT.	AST.	PF	DQ.	STL.	TO	BLK	PTS	AVG
95-96	17	191	12	35	.343	0	0	-	12	20	.600	20	23	43	15	38	0	8	16	15	36	2.1
IOHN	SALI	MONS	S - 6-	6. <i>20</i>	7 - M	IAMI	(FL)															
YEAR	GP	MIN	FGM	FGA	PCT.	3FG	<u> </u>	PCT.	FTM	FTA	PCT.	OFF.	DEF.	TOT.	AST.	PF	DQ.	STL.	TO	BLK	PTS	AVG
08-09	26	979	165	349	.473	49	118	.415	97	115	.843	16	96	112	53	60	0	25	43	15	476	18.3
09-10	51	1695	230	548	.420	73	192	.380	116	147	.789	18	156	174	125	101	0	65	70	22	649	12.7
TOT	//	2674	395	897	.440	122	310	.394	213	262	.813	34	252	286	178	161	0	90	113	37	1125	14.6
BRAN	IDON	SAM	PSON	-6-	5, 18 4	1-L0	UISIA	INA S	TAT	E												
YR	GP	MIN	FGM	FGA	PCT.	3FG		PCT.			PCT.	OFF.	DEF.	TOT.	AST.	PF 10	DQ.	STL.	TO	BLK	PTS	AVG
18-19	14	214	28	60	.467	11	29	.379	4	6	.667	3	13	16	10	19	0	8	12	3	71	5.1
JAKA	RR SI	<i>AMPS</i>	ON -	6-9,	215 -	ST. J	OHN'	S (N))													
YR	GP	MIN	FGM	FGA	PCT.	3FG		PCT.			PCT.		DEF.	TOT.	AST.	PF	DQ.	STL.	TO	BLK	PTS	AVG
18-19	4	127	29	54	.537	5	14	.357	17	21	.810	5	27	32	4	8	0	4	4	3	80	20.0
IEFF S	SANT	IFRS -	- 6-8	240	- GFI	nrgij	I SOL	THF	2N													
YEAR	GP	MIN	FGM	FGA	PCT.			PCT.		FTA	PCT.	OFF.	DEF.	TOT.	AST.	PF	DQ.	STL.	TO	BLK	PTS	AVG
89-90	31	182	13	40	.325	0	0	-	2	4	.500	17	22	39	9	27	Ö	4	15	4	28	0.9
TOMA	10 0/	ITNRI	INCK	V - 6.	.7 21	n – Fí	RAR	CEI N	NA/	7 <i>F</i> ('U DEI	D										
YEAR	GP	MIN	FGM	FGA	PCT.			PCT.	FTM	FTA	PCT.	OFF.	DEF.	TOT.	AST.	PF	DO.	STL.	TO	BLK	PTS	AVG
19-20	65	1878	237	551	.430	64	199	.322	106	121	.876	76	178	254	354	135	1	80	130	7	644	9.
20-21	58	1307	169	329	.514	42	118	.356	67	79	.848	30	112	142	271	89	1	40	96	14	447	7.7
TOT	123	3185	406	880	.461	106	317	.334	173	200	.865	106	290	396	625	224	2	120	226	21	1091	8.9
BRIAI	N SCI	ALABI	RINE	- 6-9	. 235	- SO	UTHE	RN C	ALIF	NRN	1.11											
YEAR											IA .											
	GP	MIN	FGM	FGA	PCT.	3FG		PCT.	FTM	FTA	PCT.	OFF.	DEF.	TOT.	AST.	PF	DQ.	STL.	TO	BLK	PTS	AVG
	18	88	10	19	.526	0	5	.000	FTM ()	FTA ()	PCT.	1	7	8	6	18	0	3	5	4	20	1.1
11-12	18 28	88 122	10 14	19 30	.526 .467	0	5 7	.000 .143	FTM 0 3	FTA 0 6	PCT. .500	1 8	7 13	8 21	6 15	18 9	0	3 5	5	4 6	20 32	AVG. 1.1 1.1
11-12	18	88	10	19	.526	0	5 7	.000	FTM ()	FTA ()	PCT.	1	7	8	6	18	0	3	5	4	20	1.1 1.1
11-12 TOT DAVE	18 28 46 SCH	88 122 210 ELLH	10 14 24 ASE -	19 30 49 6-3 ,	.526 .467 .490	0 1 1 - PU R	5 7 12 RDUE	.000 .143 .083	FTM 0 3 3	FTA 0 6	PCT. - .500 .500	1 8 9	7 13 20	8 21 29	6 15 21	18 9 27	0 0 0	3 5 8	5 9 14	4 6 10	20 32 52	1.1 1.1 1.1
11-12 <i>Tot</i> <i>Dave</i> Year	18 28 46 SCH GP	88 122 210 ELLH MIN	10 14 24 ASE - FGM	19 30 49 6-3, FGA	.526 .467 .490 205 PCT.	0 1 <i>1</i>	5 7 12	.000 .143	FTM 0 3 3 3	FTA 0 6 6	PCT. .500 .500 PCT.	1 8	7 13	8 21 29 Tot.	6 15 21 AST.	18 9 27	0 0 0	3 5	5	4 6	20 32 52 PTS	1.1 1.1 1.1
11-12 TOT Dave Year 66-67	18 28 46 SCH GP 31	88 122 210 ELLH MIN 212	10 14 24 ASE - FGM 40	19 30 49 6-3, FGA	.526 .467 .490 205 PCT. .360	0 1 1 - PUR 3FG	5 7 12 RDUE	.000 .143 .083	FTM 0 3 3 3	FTA 0 6 6 6 FTA 22	PCT. .500 .500 .500 PCT. .636	1 8 9	7 13 20	8 21 29 TOT. 29	6 15 21 AST. 23	18 9 27 PF 27	0 0 0	3 5 8	5 9 14	4 6 10	20 32 52 PTS 94	1.1 1.1 1.1 AVG. 3.0
11-12 TOT DAVE YEAR 66-67 67-68	18 28 46 SCH GP	88 122 210 ELLH MIN	10 14 24 ASE - FGM	19 30 49 6-3, FGA	.526 .467 .490 205 PCT.	0 1 1 - PU R	5 7 12 RDUE	.000 .143 .083	FTM 0 3 3 3	FTA 0 6 6	PCT. .500 .500 PCT.	1 8 9	7 13 20	8 21 29 Tot.	6 15 21 AST.	18 9 27	0 0 0	3 5 8	5 9 14	4 6 10	20 32 52 PTS	1.1 1.1 1.1
10-11 11-12 TOT DAVE YEAR 66-67 67-68 TOT	18 28 46 SCH GP 31 42 73	88 122 210 ELLH MIN 212 301 513	10 14 24 ASE – FGM 40 47 87	19 30 49 6-3, FGA 111 138 249	.526 .467 .490 205 PCT. .360 .341 .349	0 1 1 - PUR 3FG	5 7 12 RDUE 3FGA -	.000 .143 .083 PCT.	FTM 0 3 3 3 4 14 20 34	FTA 0 6 6 6 FTA 22 38	PCT. .500 .500 .500 PCT. .636 .526	1 8 9	7 13 20	8 21 29 TOT. 29 47	6 15 21 AST. 23 37	18 9 27 PF 27 43	0 0 0	3 5 8	5 9 14	4 6 10	20 32 52 PTS 94 114	1.1 1.1 1.1 AVG. 3.0 2.7
11-12 TOT DAVE YEAR 66-67 67-68 TOT	18 28 46 SCH GP 31 42 73	88 122 210 ELLH MIN 212 301 513	10 14 24 ASE - FGM 40 47 87 HER -	19 30 49 6-3, FGA 111 138 249	.526 .467 .490 205 PCT. .360 .341 .349	0 1 1 3FG	STOUE STEAM	.000 .143 .083 PCT. - - TECH	FTM 0 3 3 3 FTM 14 20 34	FTA 0 6 6 6 FTA 22 38 60	PCT. .500 .500 .500 PCT. .636 .526 .567	0FF.	7 13 20 DEF. -	8 21 29 TOT. 29 47 76	6 15 21 AST. 23 37 60	18 9 27 PF 27 43 70	0 0 0 0 0 0 0	3 5 8 STL.	5 9 14 TO	4 6 10 BLK	20 32 52 PTS 94 114 208	1.1 1.1 1.1 1.1 AVG. 3.0 2.7 2.8
11-12 TOT DAVE YEAR 66-67 67-68 TOT	18 28 46 SCH GP 31 42 73	88 122 210 ELLH MIN 212 301 513	10 14 24 ASE – FGM 40 47 87	19 30 49 6-3, FGA 111 138 249	.526 .467 .490 205 PCT. .360 .341 .349	0 1 1 - PUR 3FG	STOUE STEAM	.000 .143 .083 PCT.	FTM 0 3 3 3 FTM 14 20 34	FTA 0 6 6 6 FTA 22 38 60	PCT. .500 .500 .500 PCT. .636 .526	0FF.	7 13 20	8 21 29 TOT. 29 47	6 15 21 AST. 23 37	18 9 27 PF 27 43	0 0 0	3 5 8	5 9 14	4 6 10	20 32 52 PTS 94 114	1.1 1.1 1.1 AVG. 3.0 2.7
11-12 DAVE YEAR 66-67 67-68 TOT LUKE YEAR 05-06	18 28 46 6 SCH 31 42 73 SCH 6P 20	88 122 210 ELLHA MIN 212 301 513 ENSC MIN 149	10 14 24 ASE - FGM 40 47 87 HER - FGM 16	19 30 49 6-3, FGA 111 138 249 7-1, FGA 26	.526 .467 .490 PCT. .360 .341 .349 PCT. .615	0 1 1 3F6 	5 7 12 RDUE 3FGA - - - - - RGIA 0	.000 .143 .083 PCT.	FTM 0 3 3 3 3 FTM 14 20 34 FTM	FTA 0 6 6 6 FTA 22 38 60 FTA	PCT. .500 .500 PCT. .636 .526 .567	0FF. -	7 13 20 DEF.	8 21 29 TOT. 29 47 76	6 15 21 AST. 23 37 60	18 9 27 PF 27 43 70	0 0 0 0 0 0	3 5 8 STL.	5 9 14 TO	4 6 10 BLK	20 32 52 PTS 94 114 208	1.1 1.1 1.1 1.1 AVG 3.0 2.7 2.8
11-12 DAVE YEAR 66-67 67-68 TOT LUKE YEAR 05-06	18 28 46 46 SCH GP 31 42 73 SCH GP 20	88 122 210 ELLH MIN 212 301 513 ENSC MIN 149	10 14 24 ASE - FGM 40 47 87 HER - FGM 16	19 30 49 6-3, FGA 111 138 249 7-1, FGA 26	.526 .467 .490 205 PCT. .360 .341 .349 PCT. .615	0 1 1 3FG 	5 7 12 RDUE 3FGA RGIA 3FGA 0	.000 .143 .083 PCT. - - - TECH PCT.	FTM 0 3 3 3 3 FTM 14 20 34 FTM 4	FTA 22 38 60 FTA 13	PCT	0FF. - - - 8	7 13 20 DEF. - - - - 21	8 21 29 TOT. 29 47 76 TOT. 29	AST. 23 37 60 AST. 7	18 9 27 PF 27 43 70	0 0 0 0 0 0	STL 1	5 9 14 TO TO 5	8LK BLK 3	20 32 52 PTS 94 114 208 PTS 36	1.1 1.1 1.1 1.1 AVG 3.0 2.7 2.8
11-12 707 DAVE YEAR 66-67 67-68 707 LUKE YEAR 05-06 THAB YEAR	18 28 46 46 GP 31 42 73 GP 20 SE	88 122 210 ELLH MIN 212 301 513 ENSC MIN 149	10 14 24 ASE - FGM 40 47 87 HER - FGM 16 SHA -	19 30 49 6-3, FGA 111 138 249 FGA 26 6-7, FGA	.526 .467 .490 205 · PCT. .360 .341 .349 265 - PCT. .615 215 - PCT.	0 1 1 1 1 1 1 1 1 1 1 1 1 1 1 1 1 1 1 1	5 7 12 RDUE 3FGA - - - - - - - - - - - - - - - - - - -	.000 .143 .083 PCT	FTM 0 3 3 3 3 FTM 14 20 34 FTM 4	FTA 22 38 60 FTA 13	PCT500 .500 .500 .500 .526 .526 .567 .508	0FF. 8	7 13 20 DEF - - DEF. 21	8 21 29 TOT. 29 47 76 TOT. 29	AST. 7	18 9 27 PF 27 43 70 PF 21	0 0 0 0 0 0 0	STL. 1	5 9 14 TO 5	8LK 3	20 32 52 PTS 94 114 208 PTS 36	1.1 1.1 1.1 1.1 AVG 3.0 2.7 2.8 AVG
11-12 707 DAVE YEAR 66-67 67-68 707 LUKE YEAR 05-06 THAB YEAR 06-07	18 28 46 46 SCH GP 31 42 73 SCH GP 20	88 122 210 ELLHA MIN 212 301 513 ENSC MIN 149 FOLO MIN 868	10 14 24 ASE - FGM 40 47 87 FGM 16 SSHA - FGM 109	19 30 49 6-3, FGA 111 138 249 26 6-7, FGA 256	.526 .467 .490 205 - PCT. .349 265 - PCT. .615 215 - PCT. .426	0 1 1 1 1 1 1 1 1 1 1 1 1 1 1 1 1 1 1 1	5 7 12 RDUE 3FGA RGIA 3FGA 0	.000 .143 .083 PCT	FTM 14 20 34 FTM 4	FTA 22 38 60 FTA 45	PCT	OFF. 8	7 13 20 DEF. - - - DEF. 21	8 21 29 TOT. 29 47 76 TOT. 29	AST. 7 AST. 60	18 9 27 PF 27 43 70 PF 21	0 0 0 0 0 0	3 5 8 STL STL. 1	5 9 14 TO 5 TO 60	8LK BLK 3	20 32 52 PTS 94 114 208 PTS 36	1.1 1.1 1.1 1.1 AVG 3.0 2.7 2.8
11-12 Dave Year 66-67 67-68 Tot Luke Year	18 28 46 46 6P 31 42 73 6SCH1 6P 20 5E 6P 71	88 122 210 ELLH MIN 212 301 513 ENSC MIN 149	10 14 24 ASE - FGM 40 47 87 HER - FGM 16 SHA -	19 30 49 6-3, FGA 111 138 249 FGA 26 6-7, FGA	.526 .467 .490 205 · PCT. .360 .341 .349 265 - PCT. .615 215 - PCT.	0 1 1 1 1 1 1 1 1 1 1 1 1 1 1 1 1 1 1 1	5 7 12 8 7 12 8 8 8 8 8 8 8 8 8 8 8 8 8 8 8 8 8 8	.000 .143 .083 PCT	FTM 0 3 3 3 3 FTM 14 20 34 FTM 4	FTA 22 38 60 FTA 13	PCT500 .500 .500 .500 .526 .526 .567 .508	0FF. 8	7 13 20 DEF - - DEF. 21	8 21 29 TOT. 29 47 76 TOT. 29	AST. 7	18 9 27 PF 27 43 70 PF 21	0 0 0 0 0 0 0 0	STL. 1	5 9 14 TO 5	## BLK 3	20 32 52 PTS 94 114 208 PTS 36	1.1 1.1 1.1 1.1 AVG. 3.0 2.7 2.8 AVG. 3.6

STATE STAT																								
Section Sect	WAYI	VE SE	LDEN	I JR	· 6-5,	<i>230</i> ⁻	-KAN	ISAS																
Company Comp	R																							AVG
EAR SP MIN FOM FOM FOM FOM SP MIN FOM	3-19	43	984	131	322	.40/	35	III	.315	45	63	./14	21	IIb	136	/3	83	U	23	56	ьб	1	342	8.0
8-89 89 01 751 276 606 455 2 10 200 126 173 278 155 218 373 102 184 1 144 84 84 86 877 583 88 201 201 205 786 787 1 7 148 124 157 90 101 410 250 186 187 78 188 88 201 201 201 405 405 405 18 10 1732 231 476 465 3 6 500 86 101 851 85 142 227 89 176 2 35 72 80 551 85 88 80 1732 231 476 465 3 6 500 86 101 851 85 142 227 89 176 2 35 72 80 551 85 88 80 1732 231 476 465 3 6 500 86 101 851 850 442 227 89 176 2 36 57 2 80 551 85 85 850 342 544 3 173 247 203 2008 8.3 ***TYPE SHEPPARD - 6-6, 215 - MARYLAND*** ***TYPE SHEPPARD - 6-6, 215 - MARYLAND*** ***TYPE SHEPPARD - 6-7, 215 - MARYLAND*** ***TYPE SHEPPARD - 6-7, 215 - MARYLAND*** ***TYPE SHEPPARD - 6-7, 215 - MARYLAND*** ***TYPE SHEPPARD - 6-8, 215 - MARYLAND*** ***TYPE SHEPPARD - 6-8, 215 - MARYLAND*** ***TYPE SHEPPARD - 6-8, 215 - MARYLAND*** ***TYPE SHEPPARD - 6-1, 216 186 180 22 454 3.7 56 88 107 64 131 43 72 0 14 46 3 275 44 10 10 10 10 10 10 10 10 10 10 10 10 10	RAD	SEL.	LERS	- 7-0	. 220	- WI	SCON	SIN:	OHIO	STA	TE													
RABB 80 107 22 2012 308 714 457 1 7 143 124 157 790 107 143 250 141 174 0 34 91 68 777 95 80 87 878 98 88 80 1732 221 475 435 3 6 500 86 101 58 6 142 227 98 97 78 2 5 72 89 551 89 87 87 2 89 551 89 87 87 2 89 551 89 87 87 2 89 551 89 87 87 2 89 551 89 87 87 2 89 551 89 87 87 2 89 551 89 87 87 2 89 551 89 87 87 2 89 551 89 87 87 2 89 551 89 87 87 8 89 87 8 89 87 8 89 87 8 89 8 8 8 8	EAR	GP	MIN	FGM	FGA							PCT.	OFF.	DEF.	TOT.	AST.	PF	DQ.	STL.	TO	TO	BLK	PTS	AVG
8-89 80 0 1732 231 476 465 3 6 500 86 101 851 85 142 227 98 176 2 55 72 88 551 85 85 85 85 85 85 85 85 85 85 85 85 85	36-87																							8.5
STEVE SHEPPARD - 6-6, 215 - MARYLAND																								
EAR OF MIN FOM FOA PCT. 3FG 3FGA PCT. FTM FTA PCT. 0FF. 0EF. TOT. AST. PF 00. STL. TO BUK PTS AVE 1973 6 4 898 10 22 23 24 51 A71 12 19 832 16 12 28 15 16 12 0 14 46 3 275 48 1974 8 6 90 143 373 A57 49 73 A53 88 16 12 28 15 16 16 2 18 10	10-03 10T																							8.3
EAR OF MIN FOM FOA PCT. 3FG 3FGA PCT. FTM FTA PCT. 0FF. 0EF. TOT. AST. PF 00. STL. TO BUK PTS AVE 1973 6 4 898 10 22 23 24 51 A71 12 19 832 16 12 28 15 16 12 0 14 46 3 275 48 1974 8 6 90 143 373 A57 49 73 A53 88 16 12 28 15 16 16 2 18 10	e TE II	Е СИІ	CDD/I	DN _	e_e :)1E _	MADI	/I A NI	n															
1738 24 588 119 282 454										FTM	FTA	PCT.	OFF.	DEF.	TOT.	AST.	PF	DO.	STL.	TO	TO	BLK	PTS	AVG
Cornike Shengelia	7-78						-	-	-	37		.661	67		131	43	72	0	14					4.3
CEDRIC SIMMONS -6-9, 230 - NORTH CAROLINA STATE EAR OF MIN F6M F6A PCI. 3F6 3F6A PCI. FTM F1A PCI. OFF. DEF. TOT. AST. PF DQ. STL TO BLK PTS AVE EAR OF MIN F6M F6A PCI. 3F6 3F6A PCI. FTM F1A PCI. OFF. DEF. TOT. AST. PF DQ. STL TO BLK PTS AVE PAUL SHIRLEY - 6-10, 230 - NOWA STATE EAR OF MIN F6M F6A PCI. 3F6 3F6A PCI. FTM F1A PCI. OFF. DEF. TOT. AST. PF DQ. STL TO BLK PTS AVE PAUL SHIRLEY - 6-10, 230 - NOWA STATE EAR OF MIN F6M F6A PCI. 3F6 3F6A PCI. FTM F1A PCI. OFF. DEF. TOT. AST. PF DQ. STL TO BLK PTS AVE PAUL SHIRLEY - 6-10, 230 - NOWTH CAROLINA STATE EAR OF MIN F6M F6A PCI. 3F6 3F6A PCI. FTM F1A PCI. OFF. DEF. TOT. AST. PF DQ. STL TO BLK PTS AVE PAUL SHIRLEY - 6-10, 230 - NOWTENEDRO EAR OF MIN F6M F6A PCI. 3F6 3F6A PCI. FTM F1A PCI. OFF. DEF. TOT. AST. PF DQ. STL TO BLK PTS AVE PAUL SHIRLEY - 6-10, 230 - NOWTENEDRO ANARKO SIMONOVIC - 6-11, 220 - MONTENEGRO EAR OF MIN F6M F6A PCI. 3F6 3F6A PCI. FTM F1A PCI. OFF. DEF. TOT. AST. PF DQ. STL TO BLK PTS AVE PAUL SHIP MIN F6M F6A PCI. 3F6 3F6A PCI. FTM F1A PCI. OFF. DEF. TOT. AST. PF DQ. STL TO BLK PTS AVE PAUL SHIP MIN F6M F6A PCI. 3F6 3F6A PCI. FTM F1A PCI. OFF. DEF. TOT. AST. PF DQ. STL TO BLK PTS AVE PAUL SHIP MIN F6M F6A PCI. 3F6 3F6A PCI. FTM F1A PCI. OFF. DEF. TOT. AST. PF DQ. STL TO BLK PTS AVE PAUL SHIP MIN F6M F6A PCI. 3F6 3F6A PCI. FTM F1A PCI. OFF. DEF. TOT. AST. PF DQ. STL TO BLK PTS AVE PAUL SHIP MIN F6M F6A PCI. 3F6 3F6A PCI. FTM F1A PCI. OFF. DEF. TOT. AST. PF DQ. STL TO BLK PTS AVE PAUL SHIP MIN F6M F6A PCI. 3F6 3F6A PCI. FTM F1A PCI. OFF. DEF. TOT. AST. PF DQ. STL TO BLK PTS AVE PAUL SHIP MIN F6M F6A PCI. 3F6 3F6A PCI. FTM F1A PCI. OFF. DEF. TOT. AST. PF DQ. STL TO BLK PTS AVE PAUL SHIP MIN F6M F6A PCI. 3F6 3F6A PCI. FTM F1A PCI. OFF. DEF. TOT. AST. PF DQ. STL TO BLK PTS AVE PAUL SHIP MIN F6M F6A PCI. 3F6 3F6A PCI. FTM F1A PCI. OFF. DEF. TOT. AST. PF DQ. STL TO BLK PTS AVE PAUL SHIP MIN F6M F6A PCI. 3F6 3F6A PCI. FTM F1A PCI. OFF. DEF. TOT. AST. PF DQ. STL TO BLK PTS AVE PAUL SHIP MIN F6M F6A PCI. 3F6 3F6A PCI. FTM F1A PCI.	8-79 27						-	-	-															
EAR OF MIN FOM FOA PCT. 3FG 3FGA PCT. FTM FTA PCT. 0FF. DEF. TOT. AST. PF DQ. STL. TO BLK PTS AVE AND SHIRLEY - 6-10, 230 - 10WA STATE EAR OF MIN FOM FOA PCT. 3FG 3FGA PCT. FTM FTA PCT. 0FF. DEF. TOT. AST. PF DQ. STL. TO BLK PTS AVE AND SHIRLEY - 6-10, 230 - 10WA STATE EAR OF MIN FOM FOA PCT. 3FG 3FGA PCT. FTM FTA PCT. 0FF. DEF. TOT. AST. PF DQ. STL. TO BLK PTS AVE AND SHIRLEY - 6-10, 230 - 10WA STATE EAR OF MIN FOM FOA PCT. 3FG 3FGA PCT. FTM FTA PCT. 0FF. DEF. TOT. AST. PF DQ. STL. TO BLK PTS AVE AND SHIRLEY - 6-10, 230 - 10WA STATE EAR OF MIN FOA PCT. 3FG 3FGA PCT. FTM FTA PCT. 0FF. DEF. TOT. AST. PF DQ. STL. TO BLK PTS AVE AND SHIRLEY - 6-10, 230 - 10WA STATE EAR OF MIN FOA PCT. 3FG 3FGA PCT. FTM FTA PCT. 0FF. DEF. TOT. AST. PF DQ. STL. TO BLK PTS AVE AND SHIRLEY - 6-10, 220 - MONTENEGRO EAR OF MIN FOA PCT. 3FG 3FGA PCT. FTM FTA PCT. 0FF. DEF. TOT. AST. PF DQ. STL. TO BLK PTS AVE AND SHOWLOVIC - 6-11, 220 - MONTENEGRO EAR OF MIN FOA PCT. 3FG 3FGA PCT. FTM FTA PCT. 0FF. DEF. TOT. AST. PF DQ. STL. TO BLK PTS AVE AND SHOWLOVIC - 6-11, 220 - MONTENEGRO EAR OF MIN FOA PCT. 3FG 3FGA PCT. FTM FTA PCT. 0FF. DEF. TOT. AST. PF DQ. STL. TO BLK PTS AVE AND SHOWLOVIC - 6-11, 220 - MONTENEGRO EAR OF MIN FOA PCT. 3FG 3FGA PCT. FTM FTA PCT. 0FF. DEF. TOT. AST. PF DQ. STL. TO BLK PTS AVE AND SHOWLOVIC - 6-11, 220 - MONTENEGRO EAR OF MIN FOA PCT. 3FG 3FGA PCT. FTM FTA PCT. 0FF. DEF. TOT. AST. PF DQ. STL. TO BLK PTS AVE AND SHOWLOVIC - 6-11, 220 - MONTENEGRO EAR OF MIN FOA PCT. 3FG 3FGA PCT. FTM FTA PCT. 0FF. DEF. TOT. AST. PF DQ. STL. TO BLK PTS AVE AND SHOWLOVIC - 6-11, 220 - MONTENEGRO EAR OF MIN FOA PCT. 3FG 3FGA PCT. FTM FTA PCT. 0FF. DEF. TOT. AST. PF DQ. STL. TO BLK PTS AVE AND SHOWLOVIC - 6-11, 220 - MONTENEGRO EAR OF MIN FOA PCT. 3FG 3FGA PCT. FTM FTA PCT. 0FF. DEF. TOT. AST. PF DQ. STL. TO BLK PTS AVE AND SHOWLOW	UI	86	901	143	313	.45/	-	-	-	49	/5	.053	83	/6	159	58	88	U	19	6/	6/	3	335	3.9
PARTICLE SHIPT LEV - 6-10, 230 - 10WA STATE CARR OP MIN FOM FGA PCT. 3FG 3FGA PCT. FTM FTA PCT. 0FF. DEF. TOT. AST. PF DQ. STL. TO BLK PTS AVE CEDRIC SHIMONS - 6-9, 235 - NORTH CAROLINA STATE CERR OP MIN FOM FGA PCT. 3FG 3FGA PCT. FTM FTA PCT. 0FF. DEF. TOT. AST. PF DQ. STL. TO BLK PTS AVE CEDRIC SHIMONS - 6-9, 235 - NORTH CAROLINA STATE CERR OP MIN FOM FGA PCT. 3FG 3FGA PCT. FTM FTA PCT. 0FF. DEF. TOT. AST. PF DQ. STL. TO BLK PTS AVE CARR OP MIN FOM FGA PCT. 3FG 3FGA PCT. FTM FTA PCT. 0FF. DEF. TOT. AST. PF DQ. STL. TO BLK PTS AVE CERR OP MIN FOM FGA PCT. 3FG 3FGA PCT. FTM FTA PCT. 0FF. DEF. TOT. AST. PF DQ. STL. TO BLK PTS AVE CERR OP MIN FGM FGA PCT. 3FG 3FGA PCT. FTM FTA PCT. 0FF. DEF. TOT. AST. PF DQ. STL. TO BLK PTS AVE CERR OP MIN FGM FGA PCT. 3FG 3FGA PCT. FTM FTA PCT. 0FF. DEF. TOT. AST. PF DQ. STL. TO BLK PTS AVE CERR OP MIN FGM FGA PCT. 3FG 3FGA PCT. FTM FTA PCT. 0FF. DEF. TOT. AST. PF DQ. STL. TO BLK PTS AVE CERR OP MIN FGM FGA PCT. 3FG 3FGA PCT. FTM FTA PCT. 0FF. DEF. TOT. AST. PF DQ. STL. TO BLK PTS AVE CERR OP MIN FGM FGA PCT. 3FG 3FGA PCT. FTM FTA PCT. 0FF. DEF. TOT. AST. PF DQ. STL. TO BLK PTS AVE CERR OP MIN FGM FGA PCT. 3FG 3FGA PCT. FTM FTA PCT. 0FF. DEF. TOT. AST. PF DQ. STL. TO BLK PTS AVE CHAPTER OF MIN FGM FGA PCT. 3FG 3FGA PCT. FTM FTA PCT. 0FF. DEF. TOT. AST. PF DQ. STL. TO BLK PTS AVE CHAPTER OF MIN FGM FGA PCT. 3FG 3FGA PCT. FTM FTA PCT. 0FF. DEF. TOT. AST. PF DQ. STL. TO BLK PTS AVE CHAPTER OF MIN FGM FGA PCT. 3FG 3FGA PCT. FTM FTA PCT. 0FF. DEF. TOT. AST. PF DQ. STL. TO BLK PTS AVE CHAPTER OF MIN FGM FGA PCT. 3FG 3FGA PCT. STM STA PCT. 0FF. DEF. TOT. AST. PF DQ. STL. TO BLK PTS AVE CHAPTER OF MIN FGM FGA PCT. 3FG 3FGA PCT. FTM FTA PCT. 0FF. DEF. TOT. AST. PF DQ. STL. TO BLK PTS AVE CHAPTER OF MIN FGM FGA PCT. 3FG 3FGA PCT. FTM FTA PCT. 0FF. DEF. TOT. AST. PF DQ. STL. TO BLK PTS AVE CHAPTER OF MIN FGM FGA PCT. 3FG 3FGA PCT. FTM FTA PCT. 0FF. DEF. TOT. AST. PF DQ. STL. TO BLK PTS AVE CHAPTER OF MIN FGM FGA PCT. 3FG 3FGA PCT. FTM FTA PCT. 0FF. DEF. TOT. AST. PF DQ													055	DFF	TOT	107	DF.	DO.	071		TO	DI I/	DTO	****
EAR GP MIN FGM FGA PCI. 3FG 3FGA PCI. FTM FTA PCI. 0FF. 0FF. 10T. AST. PF 0Q. STL. TO BLK PTS AVE	eak 3-14								PGI.			PGI.												AVG 0.4
EAR OF MIN FGM FGA PCT. 3FG 3FGA PCT. FTM FTA PCT. 0FF. DEF. TOT. AST. PF DQ. STL. TO BLK PTS AVE EEDRIC SIMMONS -6-9, 235 - NORTH CAROLINA STATE EAR OF MIN FGM FGA PCT. 3FG 3FGA PCT. FTM FTA PCT. 0FF. DEF. TOT. AST. PF DQ. STL. TO BLK PTS AVE AUGUST 19 2 8 250 0 0 0 0 0 0 0 0 0 0 0 0 0 0 0 0 0 0		cuu	ni EV	C 1	0 22	0 10	wa c	TAT E																
## Company Com									PCT	FTM	FΤΔ	PCT	NFF	NFF	TOT	AST	PF	nn	STI	TN	TN	RIK	PTS	ΔVG
EAR OF MIN FGM FGM PCI. 3FG 3FGA PCI. FTM FTA PCI. 0FF. DEF. TOT. AST. PF DQ. STL TO BLK PTS AVE	3-04																							
EAR OF MIN FGM FGM PCI. 3FG 3FGA PCI. FTM FTA PCI. 0FF. DEF. TOT. AST. PF DQ. STL TO BLK PTS AVE	rENR	ır çı	MMA	MC -	G-Q 2	725 -	NNR1	TH CA	RNI I	ил с	TATI													
B-99													OFF.	DEF.	TOT.	AST.	PF	DQ.	STL.	TO	TO	BLK	PTS	AVG
MARKO SIMONOVIC - 6-11, 220 - MONTENEGRO									-															
MARKO SIMONOVIC - 6-11, 220 - MONTENEGRO BAR GP MIN F6M F6A PCT. 3F6 3F6A PCT. FTM F1A PCT. 0FF. DEF. TOT. AST. PF DQ. STL TO BLK PTS AVE. P22 9 35 4 15 267 1 5 200 8 11 .727 5 5 10 0 6 0 1 2 1 17 19 DICKEY SIMPKINS - 6-9, 255 - PROVIDENCE BAR GP MIN F6M F6A PCT. 3F6 3F6A PCT. FTM F1A PCT. 0FF. DEF. TOT. AST. PF DQ. STL TO BLK PTS AVE. P455 59 586 78 184 424 0 0 - 50 72 .894 60 91 .151 37 72 0 10 45 7 206 35 6-96 60 .865 77 160 .481 1 1.1000 61 .97 .829 .66 90 .156 .38 78 0 .9 .56 8 .216 .38 .99 .97 .42 .99 .99 .99 .99 .99 .99 .99 .99 .99 .9									-															
EAR GP MIN FGM FGA PCT. 3FG 3FGA PCT. FTM FTA PCT. 0FF. DEF. TOT. AST. PF DQ. STL. TO BLK PTS AVE PCZ 9 3.5 4 15 267 1 5 200 8 11 .727 5 5 10 0 6 0 1 1 2 1 17 19 19 19 10 10 10 1 1 1 1 1 1 1 1 1 1 1	UI	13	ou	13	23	.440	U	U	•	0	10	.3/3	J	10	13	2	,	U	,	2	2	4	32	1./
			_		_					_														
Color Colo																								
EAR GP MIN FGM FGA PCT. 3FG 3FGA PCT. FTM FTA PCT. 0FF. 0FF. 10F. 3TT. AST. PF 0Q. STL TO BLK PTS AVE 495 59 596 78 184 424 0 0 - 50 72 694 60 91 151 37 72 0 10 45 7 206 35 5-96 60 685 77 160 481 1 1 1,000 61 97 629 66 90 156 38 78 0 9 56 8 216 36 697 48 395 31 93 333 1 4 250 28 40 700 36 56 92 31 44 0 5 5 35 5 91 19 79 89 21 237 26 41 634 0 1 000 156 242 645 110 229 339 65 128 1 36 72 13 456 93 10 90 10 10 10 10 10 10 10 10 10 10 10 10 10	nici	rv ei	III DIZ	ınc	c o	255	nno	WIDE	uer															
4-95 59 586 78 184 4.24 0 0 0 - 50 72 694 60 91 151 37 72 0 10 45 7 206 35 5-86 60 885 77 160 481 1 1 1000 61 97 629 66 90 156 38 78 0 9 56 8 216 38 78 0 9 56 8 216 38 78 95 31 93 .333 .333 1 4 250 28 40 .700 36 56 92 31 44 0 5 5 35 5 91 18 7-98 21 237 26 41 634 0 1 .000 26 44 .591 8 23 31 17 35 0 4 13 3 78 31 8-99 50 1448 150 324 .463 0 1 .000 166 242 645 110 229 339 65 128 1 36 72 13 456 91 9-90 69 1651 111 274 .405 0 1 .000 65 120 .542 124 248 372 100 277 4 22 128 22 287 42 07 307 5002 473 1076 .440 2 8 .250 386 615 .628 404 737 1141 288 574 5 86 349 58 1334 4.3 128 127 127 127 127 127 127 127 127 127 127										FTM	FTA	PCT	ULL	DEE	TOT	AST	DE	nn	STI	TN	TN	RIK	PTS	۸VG
6-97 48 395 31 93 333 31 1 4 250 28 40 700 36 56 92 31 44 0 5 5 35 5 91 18 18 7-98 21 237 26 41 634 0 1 0.000 26 44 591 8 23 31 17 35 0 4 13 3 78 31 68 99 50 1448 150 324 463 0 1 0.000 166 242 645 110 229 339 65 128 1 36 72 13 465 99 9-00 69 1651 111 274 405 0 1 0.000 65 120 542 124 248 372 100 217 4 22 128 22 287 42 207 307 5002 473 1076 440 2 8 250 386 615 628 404 737 1141 288 574 5 86 349 58 1334 4.3 **EFRY \$LOAN - 6-5*, 195 - EVANSVILLE*** **EAR** GP** MIN** FGM** FGA** PCT.* 3FG** 3FGA** PCT.* FTM** FTA** PCT.* OFF.* DEF.* TOT.* AST.* PF** DQ.* STL.* TO** BUK** PTS** AVE** 6-67 80 2942 525 1214 422 340 427 796 - 726 170 293 7 1027 133 8-69 77 2454 389 959 385 289 386 749 - 569 276 313 6 1027 133 8-69 78 2939 488 1170 417 3333 447 745 - 619 276 313 6 1027 133 8-69 78 2939 488 1170 417 3333 447 745 - 619 276 313 6 1029 138 8-970 53 1822 310 737 421 278 389 715 701 281 289 5 1462 183 8-72 8 3035 535 1206 444 278 389 715 701 281 289 5 1462 183 8-72 8 3035 535 1206 444 278 389 715 701 281 289 5 1462 183 8-72 8 3035 535 1206 444 258 389 1660 691 211 309 8 1328 182 273 69 2412 301 733 411 94 133 707 475 151 235 5 1328 182 273 69 2412 301 733 411 194 273 711 150 406 560 449 273 31 83 - 10 1018 132 274 575 86 2479 8 3996 9357 427 194 273 711 150 406 560 449 273 31 83 - 10 1018 132 55-76 22 617 84 210 400 555 78 705 40 76 116 22 77 1 27 - 5 223 101 07 696 24798 3996 9357 427 2241 3100 723 367 643 5385 1815 2524 54 381 - 32 10233 147 70 650 1446 225 843 466 0 1 0.00 109 135 807 108 157 265 47 113 0 255 49 31 559 112 554 54 381 53 569 112 554 54 381 53 569 112 554 54 381 53 569 112 554 54 381 53 569 112 554 54 381 53 569 112 554 54 381 53 569 112 554 54 381 53 569 112 554 54 381 53 569 112 554 54 381 53 569 112 554 54 381 53 569 112 554 54 381 53 569 112 554 54 381 53 569 112 554 54 54 381 53 569 112 554 54 54 381 53 569 112 554 54 54 381 53 569 112 554 54 54 381 53 569 112 55	94-95								-															3.5
7-98 21 237 26 41 634 0 1 .000 26 44 591 18 23 31 17 35 0 4 13 3 78 31 8-99 50 1448 150 324 463 0 1 .000 156 242 645 110 229 339 65 128 1 36 72 13 456 91 400 65 151 11 274 405 0 1 .000 65 120 542 124 248 372 100 21 4 22 128 22 287 42 07 307 5002 473 1076 440 2 8 .250 386 615 .628 404 737 1141 288 574 5 86 349 58 1334 4.3 EFRY SLOAN - 6-5, 195 - EVANSVILLE	95-96																							
8-99 50 1448 150 324 463 0 1 0.00 156 242 645 110 229 339 65 128 1 36 72 13 456 91 9-00 69 1651 111 274 405 0 1 0.00 65 120 542 124 248 372 100 217 4 22 128 22 287 42 07 307 5002 473 1076 440 2 8 250 386 615 .628 404 737 1141 288 574 5 86 349 58 1334 4.3 EFRY SLOAN - 6-5, 195 - EVANSVILLE EAR 6P MIN F6M F6A PCT. 3F6 3F6A PCT. FTM FTA PCT. 0FF. DEF. TOT. AST. PF DQ. STL. TO BLK PTS AVE	96-97																							
9-00 69 1651 111 274 405 0 1 0.00 65 120 542 124 248 372 100 217 4 22 128 22 287 42 207 307 5002 473 1076 440 2 8 250 386 615 .628 404 737 1141 288 574 5 86 349 58 1334 4.3 EFRY SLOAN - 6-5, 195 - EVANSVILLE																								
Columbia																								
EAR GP MIN FGM FGA PCT. 3FG 3FGA PCT. FTM FTA PCT. 0FF. DEF. TOT. AST. PF DQ. STL. TO BLK PTS AVE 6-67 80 2942 525 1214 4322 340 427 796 726 170 293 77 1390 174- 7-68 77 2454 369 959 3856 326 386 749 591 229 291 11 1027 133 8-69 78 2939 488 1170 417 333 447 745 619 276 313 6 1809 188 9-70 53 1822 310 737 421 207 318 651 372 165 179 3 1809 188 9-70 53 1822 310 737 421 207 318 651 372 165 179 3 1809 188 9-70 180 3140 592 1342 441 278 389 715 701 281 289 5 1462 183 8-71 280 3035 535 1206 444 258 389 1660 - 691 211 309 8 1828 182 2-73 69 2412 301 733 411 194 273 711 150 406 564 149 273 31 83 - 10 1018 182 8-74 77 2860 412 921 447 194 273 711 150 406 564 149 273 31 83 - 10 1018 182 8-75 8 2577 380 865 439 193 258 748 177 361 538 161 265 5 171 17 17 18 12 12 12 12 12 12 12 12 12 12 12 12 12	TOT																							
EAR GP MIN FGM FGA PCT. 3FG 3FGA PCT. FTM FTA PCT. 0FF. DEF. TOT. AST. PF DQ. STL. TO BLK PTS AVE 6-67 80 2842 525 1214 4322 340 427 796 726 170 283 7 1330 174 7-68 77 2454 369 959 3865 289 386 749 591 229 291 11 1027 133 8-69 78 2899 488 1170 417 333 447 745 619 276 313 6 1619 189 9-70 53 1822 310 737 421 278 389 715 372 165 179 3 1309 188 9-70 53 1822 310 737 421 278 389 715 701 281 289 5 1462 183 7-72 82 3035 535 1206 444 278 389 715 701 281 289 5 1462 183 7-72 82 3035 535 1206 444 258 389 715 701 281 289 5 1328 162 2-73 69 2412 301 733 411 194 133 7.07 475 151 235 5 1368 162 2-73 69 2412 301 733 411 194 273 711 150 406 569 149 273 3 183 - 10 1018 182 7-75 78 2577 380 865 439 193 258 748 177 361 538 161 265 5 171 17 17 18 12 12 12 12 12 12 12 12 12 12 12 12 12	FRR	y si n	IAN -	6-5.	195 -	FVAI	vsvii	IF																
7-68 77 2454 369 959 385 289 386 749 591 229 291 11 1027 13.3 8-69 78 2939 488 1170 417 333 447 745 - 619 276 313 6 1039 18.6 9-70 53 1822 310 737 421 207 318 .651 - 372 165.9 9-71 80 3140 592 1342 .441 278 399 .715 - 701 281 289 5 1462 18.3 9-72 82 3035 535 1206 .444 288 391 .660 - 691 211 309 8 1328 16.2 9-73 69 2412 301 733 .411 94 133 .707 - 475 15.1 235 5 1692 101 303 .411 94 133 .707 - 475 15.1 235 5 5896 101 304 101 301 301 301 301 301 301 301 301 301	EAR	GP	MIN	FGM	FGA	PCT.			PCT.				OFF.	DEF.					STL.	TO	TO	BLK		
8-69 78 2939 488 1170 .417 333 447 .745 619 276 313 6 1309 18.8 9-70 53 1822 310 737 .421 207 318 .651 - 372 165 179 3 827 15.6 9-70 71 80 3120 592 1342 .441 278 389 .715 - 701 281 289 5 1482 18.3 1-72 82 3035 535 1206 .444 258 391 .660 691 211 309 8 1328 16.2 2-73 69 2412 301 733 .411 94 133 .707475 151 235 5 896 10.1 3-74 77 2860 412 921 .447 194 273 .711 150 406 556 149 273 3 183 - 10 1018 13.2 4-75 78 2577 380 865 .439 193 258 .748 177 361 538 161 255 5 171 .7 17 953 122 5-76 22 617 84 210 .400 55 78 .705 40 76 116 22 77 1 27 - 5 223 10.1 0T 896 24798 3996 9357 .427 2241 3100 .723 367 843 5385 1815 2524 54 381 - 32 10233 14.7 **OESMITH - 6-10, 225 - MARYLAND** **EAR GP MIN FGM FGA PCT. 3FG 3FGA PCT. FTM FTA PCT. 0FF. DEF. TOT. AST. PF DQ. STL. TO BUK PTS AVE **SAM SMITH - 6-4, 200 - NEVADA-LAS VEGAS** **EAR GP MIN FGM FGA PCT. 3FG 3FGA PCT. FTM FTA PCT. 0FF. DEF. TOT. AST. PF DQ. STL. TO BUK PTS AVE **SAM SMITH - 6-4, 200 - NEVADA-LAS VEGAS** **EAR GP MIN FGM FGA PCT. 3FG 3FGA PCT. FTM FTA PCT. 0FF. DEF. TOT. AST. PF DQ. STL. TO BUK PTS AVE **SAM SMITH - 6-4, 200 - NEVADA-LAS VEGAS** **EAR GP MIN FGM FGA PCT. 3FG 3FGA PCT. FTM FTA PCT. 0FF. DEF. TOT. AST. PF DQ. STL. TO BUK PTS AVE **SAM SMITH - 6-4, 200 - NEVADA-LAS VEGAS** **EAR GP MIN FGM FGA PCT. 3FG 3FGA PCT. FTM FTA PCT. 0FF. DEF. TOT. AST. PF DQ. STL. TO BUK PTS AVE **AM SMITH - 6-4, 200 - NEVADA-LAS VEGAS** **EAR GP MIN FGM FGA PCT. 3FG 3FGA PCT. FTM FTA PCT. 0FF. DEF. TOT. AST. PF DQ. STL. TO BUK PTS AVE **AM SMITH - 6-4, 200 - NEVADA-LAS VEGAS** **EAR GP MIN FGM FGA PCT. 3FG 3FGA PCT. FTM FTA PCT. 0FF. DEF. TOT. AST. PF DQ. STL. TO BUK PTS AVE **AM SMITH - 6-4, 200 - NEVADA-LAS VEGAS** **EAR GP MIN FGM FGA PCT. 3FG 3FGA PCT. FTM FTA PCT. 0FF. DEF. TOT. AST. PF DQ. STL. TO BUK PTS AVE **AM SMITH - 6-4, 200 - NEVADA-LAS VEGAS** **EAR GP MIN FGM FGA PCT. 3FG 3FGA PCT. FTM FTA PCT. 0FF. DEF. TOT. AST. PF DQ. STL. TO BUK PTS AVE **AM SMITH - 6-4, 200 - NEVADA							-	-	-				-	-					-	-	-	-		
9-70 53 1822 310 737 421 207 318 .651 372 165 179 3 827 15.6 10-71 80 3140 592 1342 441 278 389 .715 - 701 281 289 5 1462 18.3 10-72 80 3140 592 1342 441 288 389 .715 - 701 281 289 5 1462 18.3 10-73 69 2412 301 733 411 286 391 .660 - 691 211 309 8 586 10.3 10-74 77 2860 412 921 .447 194 273 .711 150 406 556 149 273 3 183 - 10 1018 13.2 10-75 78 2577 380 865 .439 193 258 .748 177 361 538 161 265 5 171 - 17 953 12.2 10-76 22 617 84 210 .400 55 78 .705 40 76 116 22 77 1 27 - 5 223 10.1 10-76 696 24798 3996 9357 .427 2241 3100 .723 367 843 5385 1815 2524 54 381 - 32 10233 14.7 10-76 896 24798 3996 9357 .427 2241 3100 .723 367 843 5385 1815 2524 54 381 - 32 10233 14.7 10-76 896 24798 3996 9357 .427 2241 3100 .723 367 843 5385 1815 2524 54 381 - 32 10233 14.7 10-76 896 24798 3996 9357 .427 2241 3100 .723 367 843 5385 1815 2524 54 381 - 32 10233 14.7 10-76 896 24798 3996 9357 .427 2241 3100 .723 367 843 5385 1815 2524 54 381 - 32 10233 14.7 10-76 896 24798 3996 9357 .427 2241 3100 .723 367 843 5385 1815 2524 54 381 - 32 10233 14.7 10-76 896 24798 3996 9357 .427 2241 3100 .723 367 843 5385 1815 2524 54 381 - 32 10233 14.7 10-76 896 24798 3996 9357 .427 2241 3100 .723 367 843 5385 1815 2524 54 381 - 32 10233 14.7 10-778 897 897 897 897 897 897 897 897 897							-	-	-				-	-					-	-	-	-		
0-71 80 3140 592 1342 441 278 389 715 701 281 289 5 1462 18.3 1-72 82 3035 535 1206 444 258 391 660 - 691 211 309 8 1328 18.2 1-73 69 2412 301 733 411 94 133 707 475 151 235 5 696 101 1-3-74 77 2860 412 921 447 194 273 711 150 406 556 149 273 3 183 - 10 1018 132 1-5-76 22 617 84 210 400 55 78 705 40 76 116 22 77 1 27 - 5 223 101 1-70 696 24798 3996 3357 .427 2241 3100 .723 367 843 5385 1815 2524 54 381 - 32 10233 14.3 1-32 10233 14.3 1-32 10233 14.3 1-32 10233 14.3 1-32 10233 14.3 1-32 10233 14.3 1-32 1023																				_	_			
1-72 82 3035 535 1206 .444 258 391 .660 691 211 309 8 1328 162 2-73 69 2412 301 733 .411 94 133 .707475 161 235 5 696 101 3-74 77 2860 412 921 .447 94 133 .707475 161 235 5 696 101 3-74 77 2860 412 921 .447 194 273 .711 150 406 556 149 273 3 183 - 10 1018 132 4-75 78 2577 380 865 .439 193 258 .748 177 361 538 161 265 5 171 - 17 953 122 5-76 22 617 84 210 .400 55 78 .705 40 76 116 22 77 1 27 - 5 223 10.1 0T 696 24798 3996 3357 .427 2241 3100 .723 367 843 5385 1815 2524 54 381 - 32 10233 14.7 OE SMITH - 6-10, 225 - MARYLAND EAR GP MIN FGM FGA PCT. 3FG 3FGA PCT. FTM FTA PCT. 0FF. DEF. TOT. AST. PF DQ. STL TO BLK PTS AVE 7-08 50 1146 225 433 .466 0 1 0.00 109 135 .807 108 157 265 47 113 0 25 49 31 559 112 SAM SMITH - 6-4, 200 - NEVADA-LAS VEGAS EAR GP MIN FGM FGA PCT. 3FG 3FGA PCT. FTM FTA PCT. 0FF. DEF. TOT. AST. PF DQ. STL TO BLK PTS AVE SAM SMITH - 6-4, 200 - NEVADA-LAS VEGAS EAR GP MIN FGM FGA PCT. 3FG 3FGA PCT. FTM FTA PCT. 0FF. DEF. TOT. AST. PF DQ. STL TO BLK PTS AVE SAM SMITH - 6-4, 200 - NEVADA-LAS VEGAS	0-71						-		-				-	-					-	-	-	-		
3-74 77 2860 412 921 447 194 273 .711 150 406 556 149 273 3 183 - 10 1018 13.2 4-75 78 2577 380 865 439 193 258 .748 177 361 538 161 265 5 171 - 17 953 12.2 5-76 22 617 84 210 400 5 55 78 .705 40 76 116 22 77 1 27 - 5 223 10.1 07 696 24798 3996 9357 .427 2241 3100 .723 367 843 5385 1815 2524 54 381 - 32 10233 14.7 **OE SMITH - G-10, 225 - MARYLAND** **EAR GP MIN FGM FGA PCT. 3FG 3FGA PCT. FTM FTA PCT. 0FF. DEF. TOT. AST. PF DQ. STL. TO BLK PTS AVE 7-08 50 1146 225 483 .466 0 1 0.00 109 135 .807 108 157 265 47 113 0 25 49 31 559 11.2 **SAM SMITH - G-4, 200 - NEVADA-LAS VEGAS** EAR GP MIN FGM FGA PCT. 3FG 3FGA PCT. FTM FTA PCT. 0FF. DEF. TOT. AST. PF DQ. STL. TO BLK PTS AVE **SAM SMITH - G-4, 200 - NEVADA-LAS VEGAS** EAR GP MIN FGM FGA PCT. 3FG 3FGA PCT. FTM FTA PCT. 0FF. DEF. TOT. AST. PF DQ. STL. TO BLK PTS AVE **SAM SMITH - G-4, 200 - NEVADA-LAS VEGAS** EAR GP MIN FGM FGA PCT. 3FG 3FGA PCT. FTM FTA PCT. 0FF. DEF. TOT. AST. PF DQ. STL. TO BLK PTS AVE	1-72	82	3035	535	1206	.444	-	-	-	258	391	.660	-	-	691	211	309	8	-	-	-	-	1328	16.2
4-75 78 2577 380 865 439 193 258 748 177 361 538 161 265 5 171 - 17 953 12.2 6-76 22 617 84 210 400 55 78 705 40 76 116 22 77 1 27 - 5 223 10.1 0T 696 24798 3996 3357 .427 2241 3100 .723 367 843 5385 1815 2524 54 381 - 32 10233 14.7 OE SMITH - 6-10, 225 - MARYLAND EAR 6P MIN FGM FGA PCT. 3FG 3FGA PCT. FTM FTA PCT. 0FF. DEF. TOT. AST. PF DQ. STL TO BLK PTS AVE 7-708 50 1146 225 483 .466 0 1 0.00 109 135 .807 108 157 265 47 113 0 25 49 31 559 11.2 SAM SMITH - 6-4, 200 - NEVADA-LAS VEGAS EAR 6P MIN FGM FGA PCT. 3FG 3FGA PCT. FTM FTA PCT. 0FF. DEF. TOT. AST. PF DQ. STL TO BLK PTS AVE	2-73						-	-	-				-	-					-	-	-	-		
5-76 22 617 84 210 400 55 78 .705 40 76 116 22 77 1 27 - 5 223 10.1 OT 696 24798 3996 9357 .427 2241 3100 .723 367 843 5385 1815 2524 54 381 - 32 10233 14.7 OE SMITH - G-10, 225 - MARYLAND EAR GP MIN FGM FGA PCT. 3FG 3FGA PCT. FTM FTA PCT. 0FF. DEF. TOT. AST. PF DQ. STL. TO BUK PTS AVE 7-7-08 50 1146 225 483 .466 0 1 0.00 109 135 .807 108 157 265 47 113 0 25 49 31 559 11.2 SAM SMITH - G-4, 200 - NEVADA-LAS VEGAS EAR GP MIN FGM FGA PCT. 3FG 3FGA PCT. FTM FTA PCT. 0FF. DEF. TOT. AST. PF DQ. STL. TO BUK PTS AVE							-	-	-											-				
OF SMITH - G-10, 225 - MARYLAND FOR SMI									-											-	-			
EAR GP MIN FGM FGA PCT. 3FG 3FGA PCT. FTM FTA PCT. 0FF. 0FF. TOT. AST. PF DQ. STL TO BLK PTS AVE 7-08 50 1146 225 483 486 0 1 0.00 109 135 8.07 108 157 285 47 113 0 25 49 31 559 112 SAM SMITH - 6-4, 200 - NEVADA-LAS VEGAS EAR GP MIN FGM FGA PCT. 3FG 3FGA PCT. FTM FTA PCT. 0FF. DEF. TOT. AST. PF DQ. STL TO BLK PTS AVE	ОТ						-	-	-									54		-	-			
EAR GP MIN FGM FGA PCT. 3FG 3FGA PCT. FTM FTA PCT. 0FF. 0FF. TOT. AST. PF DQ. STL TO BLK PTS AVE 7-08 50 1146 225 483 486 0 1 0.00 109 135 8.07 108 157 285 47 113 0 25 49 31 559 112 SAM SMITH - 6-4, 200 - NEVADA-LAS VEGAS EAR GP MIN FGM FGA PCT. 3FG 3FGA PCT. FTM FTA PCT. 0FF. DEF. TOT. AST. PF DQ. STL TO BLK PTS AVE	OF S	MITH	I - 6-	10. 2	25 - II	MARY	LANN																	
SAM SMITH – 6-4, 200 – NEVADA-LAS VEGAS Ear op min fom foa pct. 3fg 3fga pct. ftm fta pct. off. def. tot. ast. pf dq. stl. to blk pts ave	EAR	GP	MIN	FGM	FGA	PCT.	3FG	3FGA																
EAR GP MIN FGM FGA PCT. 3FG 3FGA PCT. FTM FTA PCT. OFF. DEF. TOT. AST. PF DQ. STL. TO BLK PTS AVG	7-08	50	1146	225	483	.466	0	1	.000	109	135	.807	108	157	265	47	113	0	25	49	49	31	559	11.2
	SAM.	<u>SMIT</u>	H - 6	-4, 2	<u>00</u> - I	VEVA	DA-LA	IS VE	GAS															
טיט-עט אדע אר																								
	ฮ-ชป	δU	496	9/	230	.422	ď	ქე	.८८५	b/	อฮ	.טטט	22	đΖ	04	42	04	U	Ζ۵	చేచ	อฮ	I	209	8.6

/EAR	GP	MIN	FGM	FGA	MISS PCT.	3FG	3FGA	PCT.	FTM	FTA	PCT.	OFF.	DEF.	TOT.	AST.	PF	DO.	STL.	TO	BLK	PTS	AVG
B-77	2	11	0	1	.000	-	-	-	0	0	-	0	0	0	[]	1	()	0	0	0	0	0.0
IIKE	SMR	EK - I	7-0. 2	250 -	CANI.	SIUS																
AR	GP	MIN	FGM	FGA	PCT.	3FG	3FGA	PCT.	FTM	FTA	PCT.	OFF.	DEF.	TOT.	AST.	PF	DQ.	STL.	TO	BLK	PTS	AV
5-86	38	408	46	122	.377	0	2	.000	16	29	.552	46	64	110	19	95	0	6	29	23	108	2.
					VEW I																	
EAR	GP	MIN	FGM	FGA	PCT.	3FG	3FGA		FTM	FTA	PCT.	OFF.	DEF.	TOT.	AST.	PF	DQ.	STL.	TO	BLK	PTS	AV
3-14 4-15	77 72	1231 1412	129 159	336 371	.384 .429	57 73	178 197	.320 .371	31 44	41 55	.756 .800	19 31	105 145	124 176	68 62	84 86	0	29 32	44 48	15 11	346 435	4. 6.
4-10 5-16	64	1301	126	339	.372	56	155	.361	30	33	.909	19	180	199	63	100	0	16	52	17	338	5.
OT		3944	414	1046	.396	186	530	.351	105	129	.814	69	430	499	193	270	0	77	144	43	1119	5.
RICK	Y SOL	BERS	- 6-3	, 200	- NE	VADA	-LAS	VEG	4S													
EAR	GP	MIN	FGM	FGA	PCT.	3FG	3FGA		FTM	FTA	PCT.	OFF.	DEF.	TOT.	AST.	PF	DQ.	STL.	TO	BLK	PTS	AV
9-80	82	2673	470	1002	.469	21 17	68	.309	200 231	239	.837	75	167	242	426	294	4	136	282 206	17 17	1161	14.
10-81 11-82	71 80	1803 1938	355 363	769 801	.462 .453	17	66 76	.258 .250	231 195	247 254	.935 .768	46 37	98 105	144 142	284 301	225 238	3 6	98 73	217	18	958 940	13. 11.
'07	<i>233</i>	<i>6414</i>	1188	<i>2572</i>	.462	57	210	.271	<i>626</i>	740	.846	<i>158</i>	<i>370</i>	528	<i>1011</i>	757	13	<i>307</i>	<i>705</i>	52	<i>3059</i>	13.
ARI	us si	ONGA	ILA -	6-8,	240 -	WAK	(E FO	REST														
EAR 5-06	GP 62	MIN 1329	FGM 236	FGA 491	PCT. .481	3FG 2	3FGA 5	PCT. .400	FTM 94	FTA 115	PCT. .817	OFF. 76	DEF. 170	TOT. 246	AST. 88	PF 157	DQ.	STL. 35	TO 85	BLK 16	PTS 568	AV 9
RORY	/ SPA	RROV	V - 6-	2, 17	5 - VII	LLĀN	OVĀ															
EAR	GP	MIN	FGM	FGA	PCT.	3FG	3FGA	PCT.	FTM	FTA	PCT.	OFF.	DEF.	TOT.	AST.	PF	DQ.	STL.	TO	BLK	PTS	A۷
17-88 11-92	55 4	992 18	112	274 8	.409 .125	2	12 2	.167 .500	24 0	33 0	.727	14 O	56 1	70 1	162 4	72 2	1 0	37 0	52 2	3 0	250 3	4. 0.
1732 10 T	59	<i>1010</i>	113	282	.401	3	14	.214	24	33	.727	14	57	71	166	74	1	37	54	<i>3</i>	253	4.
RAI	G SPI	TZER	<i>- 7-0</i>	, 225	- TU	LANE																
EAR	GP	MIN	FGM	FGA	PCT.	3FG	3FGA	PCT.	FTM	FTA	PCT.	OFF.	DEF.	TOT.	AST.	PF	DQ.	STL.	TO	BLK	PTS	AV
7-68	10	44	8	21	.381	-	-	-	2	3	.667	-	-	24	0	4	0	-	-	-	18	1.5
. <i>arr</i> 'ear	Y SP GP	<i>rigg</i> : Min		,	0 - HL		RD															
			ECM	ECA	DOT	OLU	OEC V	DOT	ETM	ETA	DOT	ULL	DEE	TOT	ACT	nc	nn	OTI	TO	DIV	пте	AW
	9	39	FGM 8	FGA 20	PCT. .400	3FG ()	3FGA O	PCT.	FTM 5	FTA 7	PCT. .714	OFF. 2	DEF. 7	TOT. 9	AST.	PF 3	DQ. O	STL.	TO 2	BLK 2	PTS 21	
12-83	9	39	8	20	.400	0	0	-														
2-83 OHN	9	39	8	20		0	0 1A ST	-	5	7												2.
2-83 <u>Ohn</u> Ear	9 STAI	39 RKS -	8 6-5 ,	20 185 -	.400 OKL	i I <i>HON</i>	0 1A ST	ATE	5	7	.714	2	7	9	3	3	Ö	1	2	2	21	2.
32-83 Iohn Year 39-00 Keiti	STAI GP 4	39 RKS - MIN 82 RRR -	6-5, FGM 11	20 185 - FGA 34	.400 OKLA PCT. .324	IHOM 3FG 3	O IA ST 3FGA 10 GH	ATE PCT. .300	5 FTM 5	7 FTA 5	.714 PCT. 1.000	0 FF. 0	7 DEF. 10	9 TOT. 10	AST. 11	9 PF	DQ.	STL. 7	TO 7	2 BLK 0	21 PTS 37	AV 2. AV 7.
2-83 OHN EAR 9-00 (EIT) EAR	9 STAI GP 4 H STA GP	39 RKS - MIN 82 IRR - MIN	6-5, FGM 11 6-7, 1	20 185 - FGA 34 195 - 1 196	.400 OKLA PCT324 PITTS PCT.	O I <i>HON</i> 3FG 3	0 1/A ST 3FGA 10	ATE PCT. .300	FTM 5	7 FTA 5	.714 PCT. 1.000	2 OFF. 0	7 DEF. 10 DEF.	9 TOT. 10 TOT.	AST. 11	9 PF	0 DQ. 0	\$TL. 7	7 TO 7	BLK O	21 PTS 37	AV 7.
2-83 OHN EAR 9-00 (EIT) EAR 6-77	9 STAI GP 4 H STA GP 17	39 RKS - MIN 82 IRR - MIN 65	6-5, FGM 11 6-7, 1 FGM 6	20 185 - FGA 34 195 - 1 FGA 24	.400 OKLA PCT324 PITTS PCT250	IHOM 3FG 3 BUR 3FG	O IA ST. 3FGA 10 GH 3FGA	PCT.	5 FTM 5	7 FTA 5	.714 PCT. 1.000	0 FF. 0	7 DEF. 10	9 TOT. 10	AST. 11	9 PF	DQ.	STL. 7	TO 7	2 BLK 0	21 PTS 37	AV 7.
12-83 10 HN 16 AR 19-00 16 AR 16-77	9 STAI GP 17 T STE	39 RKS - MIN 82 IRR - 65	6-5, FGM 11 6-7, 1 FGM 6	20 185 - FGA 34 195 - FGA 24 6-7, 2	.400 OKLA PCT324 PITTS PCT250	IHON 3FG 3 3EBUR 3FG -	O AA ST. 3FGA 10 GH 3FGA	PCT.	FTM 5 FTM 2	7 FTA 5 FTA 2	.714 PCT. 1.000 PCT. 1.000	2 OFF. 0 OFF. 6	7 DEF. 10 DEF. 4	9 TOT. 10 TOT. 10	AST. 6	9 PF 11	DQ. 0	STL. 7 STL. 1	7 TO 0	2 BLK 0 BLK 0	PTS 37 PTS 14	AV 7.
2-83 OHN EAR 9-00 (EIT) EAR 6-77 MAT EAR	9 STAI GP 4 H STA GP 17	39 RKS - MIN 82 IRR - MIN 65	6-5, FGM 11 6-7, 1 FGM 6	20 185 - FGA 34 195 - 1 FGA 24	.400 OKLA PCT324 PITTS PCT250	IHOM 3FG 3 BUR 3FG	0 1A ST. 3FGA 10 3FGA 1GAN 3FGA	PCT.	FTM 5 FTM 2	7 FTA 5 FTA 2	.714 PCT. 1.000	2 OFF. 0	7 DEF. 10 DEF.	9 TOT. 10 TOT.	AST. 11	9 PF	0 DQ. 0	\$TL. 7	7 TO 7	BLK O	21 PTS 37	AV 7.
2-83 OHN EAR 19-00 EAR 6-77 EAR 16-97	9 STAI GP 4 STA GP 17 STE GP 2	39 RKS - MIN 82 MIN 65 MIN 12	6-5, FGM 11 6-7, 1 FGM 6 GA - 6 FGM 1	20 185 - FGA 34 195 - FGA 24 6-7, 2 FGA 4	.400 OKLA PCT324 PITTS PCT250 OO - I	O AHOM 3FG 3FG 3FG 	0 1A ST. 3FGA 10 3FGA 1GAN 3FGA	PCT. STA	FTM 2 FTM 2	FTA 5	.714 PCT. 1.000 PCT. 1.000	2 OFF. 0 OFF. 6	7 DEF. 10 DEF. 4	9 TOT. 10 TOT. 10 TOT.	AST. 11 AST. 6	9 PF 11 PF	DQ. 0	STL. 7	7 TO 0	BLK 0	PTS 37 PTS 14	AV 7.
2-83 OHN EAR 19-00 EAR 6-77 EAR 16-97	9 STAI GP 4 STA GP 17 STE GP 2	39 RKS - MIN 82 MIN 65 MIN 12	6-5, FGM 11 6-7, 1 FGM 6 GA - 6 FGM 1	20 185 - FGA 34 195 - FGA 24 6-7, 2 FGA 4	.400 PCT324 PITTS PCT250 PCT250	O AHOM 3FG 3FG 3FG 	0 1A ST. 3FGA 10 3FGA 1GAN 3FGA	PCT. STA	FTM 2 FTM 2	7 FTA 5 FTA 2	.714 PCT. 1.000 PCT. 1.000	2 OFF. 0 OFF. 6	7 DEF. 10 DEF. 4	9 TOT. 10 TOT. 10 TOT.	AST. 11 AST. 6	9 PF 11 PF	DQ. 0	STL. 7	7 TO 0	BLK 0	PTS 37 PTS 14	2. AV 7.
2-83 OHN EAR 9-00 (EIT) EAR 6-77 MAT) EAR 6-97 MAX	9 STAI GP	39 RKS - MIN 82 IRR - MIN 65 IGENE MIN 12	6-5, FGM 11 6-7, 1 FGM 6 GA - 6 FGM 1	20 185 - FGA 34 195 - 1 FGA 24 6-7, 20 FGA 4	.400 PCT324 PITTS PCT250 PCT250 PCT250	AHOM 3FG 3FG 3FG - WICH 0	0 1/A ST. 3FGA 10 3FGA 3FGA 2	PCT	FTM 5 FTM 2 TE FTM 1	FTA 2	.714 PCT. 1.000 PCT. 1.000	2	7 DEF. 10 DEF. 4	9 TOT. 10 TOT. 3	AST. 6 AST. 2	9 PF 11 1	DQ. 0	STL. 7 STL. 1	2 TO 7 TO 0 2	2 BLK 0 BLK 1	PTS 37 PTS 14 PTS 3	AV 7.
12-83 10	9 STAI GP 2 STRU GP 2	39 RKS - MIN 82 RRR - MIN 65 IGENUMAN 12 SS - 6 MIN 6 SWEEE	8 6-5, FGM 11 6-7, 11 6-7, 1 FGM 6 FGM 1 1 7-5, 21 FGM 2	20 185 - FGA 34 195 - FGA 24 15 - D FGA 3	.400 OKLA PCT324 PITTS PCT250 OO - I250 PCT667	3F6 3F6 3F6 3F6 0 1 - GE	O IA ST. 3FGA 10 GH 3FGA 2 3FGA 1	PCT000	FTM 2 FTM 1 FTM 1	FTA 2	PCT. 1.000 PCT. 1.000 PCT. 1.000	2 OFF. 0 OFF. 0	7 DEF. 10 DEF. 3 DEF. 0	9 TOT. 10 TOT. 3 TOT. 1	AST. 11 AST. 2 AST. 0	9 PF 11 PF 1	DQ. 0	\$TL. 1 \$TL. 0	7 TO 0 TO 2	2 BLK 0 BLK 1 BLK 0	PTS 37 PTS 37 PTS 5	AV 7. AV 1.
12-83 10	9 STAI GP 17 STEU GP 2 STRU GP 2 GP	39 MIN 82 MIN 65 MIN 65 MIN 12 MIN 12 MIN 6 MIN 6 MIN 6 MIN 6 MIN 6	8 6-5, FGM 11 6-7, 11 6-7, 1 FGM 6 FGM 1 1 7-5, 21 FGM 2	20 185 - FGA 34 FGA 24 FGA 4 155 - D FGA 3 FGA 7	.400 PCT324 PCT250 PCT250 PCT250 PCT250 PCT667 PCT67	0 3HON 3F6 3F6 0 MICH 3F6 0 1 - GE 3F6	O STA	PCT000	FTM 2 FTM 1 FTM 1	FTA 2 FTA 1	PCT. 1.000 PCT. 1.000 PCT. 1.000 PCT. 1.000	2 OFF. 0 OFF. 1	7 DEF. 10 DEF. 3 DEF. 0	9 TOT. 10 TOT. 3 TOT. 1	AST. 2 AST. 0	9 PF 11 PF 1	DQ. 0 DQ. 0 DQ. 0	\$TL. 7 \$TIL. 1 \$TIL. 0	7 TO 0 TO 2 TO 0	BLK 0 BLK 1 BLK 0	PTS 37 PTS 37 PTS 5	AV 7. AV 2.
2-83 OHN EAR 9-00 (EIT) EAR 6-77 EAR 6-97 MAX EAR 3-20 MICH EAR 5-06	9	39 RKS - MIN 82 RRR - MIN 65 GENU MIN 12 S - 6 MIN 6 SWEE MIN 1222	8 6-5, FGM 11 6-7, 11 FGM 6 FGM 1 1 FGM 2 FGM 2 FM 2 FM 2 FM 2 FM 200	20 185 - FGA 34 FGA 24 FGA 4 FGA 3 FGA 4 FGA 3 FGA 4 FGA FGA 4 FGA FGA 4 FGA FGA FGA FGA FGA FGA FGA FGA FGA FG	.400 OKLA PCT324 PITTS PCT250 OO - I. 250 EPAU PCT667 PCT450	1000	0 MA ST. 3FGA 10 3FGA 2 3FGA 2 3FGA 1 3FGA 0	PCT000	FTM 2 FTM 1 FTM 133	FTA 2 FTA 2 FTA 2	PCT. 1.000 PCT. 1.000 PCT. 1.000 PCT. 1.000	2 OFF. 0 OFF. 1 OFF. 118	7 DEF. 10 DEF. 3 DEF. 232	9 TOT. 10 TOT. 3 TOT. 1 TOT. 350	AST. 2 AST. 0 AST. 59	9 PF 11 PF 209	DQ. 0 DQ. 0 DQ. 4	\$TL. 7 \$TL. 1 \$TL. 0 \$TL. 1	7 TO 0 TO 2 TO 95	BLK 0 BLK 0 BLK 0 BLK 0	PTS 37 PTS 37 PTS 5	AV 7. AV 2.
2-83 OHN EAR 9-00 (EIT) EAR 6-77 MAT EAR 6-97 MAX MAX MAX	9 STAI GP 17 STEU GP 2 STRU GP 2 GP	39 MIN 82 MIN 65 MIN 65 MIN 12 MIN 12 MIN 6 MIN 6 MIN 6 MIN 6 MIN 6	8 6-5, FGM 11 6-7, 11 6-7, 1 FGM 6 FGM 1 1 7-5, 21 FGM 2	20 185 - FGA 34 FGA 24 FGA 4 155 - D FGA 3 FGA 7	.400 PCT324 PCT250 PCT250 PCT250 PCT250 PCT667 PCT67	0 3HON 3F6 3F6 0 MICH 3F6 0 1 - GE 3F6	O STA	PCT000	FTM 2 FTM 1 FTM 1	FTA 2 FTA 1	PCT. 1.000 PCT. 1.000 PCT. 1.000 PCT. 1.000	2 OFF. 0 OFF. 1	7 DEF. 10 DEF. 3 DEF. 0	9 TOT. 10 TOT. 3 TOT. 1	AST. 2 AST. 0	9 PF 11 PF 1	DQ. 0 DQ. 0 DQ. 0	\$TL. 7 \$TIL. 1 \$TIL. 0	7 TO 0 TO 2 TO 0	BLK 0 BLK 1 BLK 0	PTS 37 PTS 37 PTS 5	AV 7.
2-83 OHN EAR 9-00 (EIT) EAR 6-77 MATT EAR 6-97 MAX: EAR 5-06 6-07 OT	9 I STAI GP 4 H STA GP 17 T STE GP 2 STRU GP 2 IABL S GP 66 48 114	39 RKS - MIN 82 RRR - MIN 65 GENU I2 S - 66 MIN 12 22 385 1607	8 6-5, FGM 11 6-7, 1 FGM 6 FGM 2 7 FGM 2 7 FGM 2 200 58 258	20 185 - FGA 34 95 - FGA 24 FGA 4 155 - D FGA 3 7 - 6-8 FGA 444 134 578	.400 OKLA- PCT324 PITTS PCT250 OO - 1. PCT250 PCT667 PCT450 .433 .446	3F6 0 SF6 0 SF6 0 O O O O	0 1A ST. 3FGA 10 3FGA 2 3FGA 2 3FGA 0 0 0	PCT	FTM 2 FTM 1 FTM 1 FTM 1 FTM 33 37 170	FTA 2 FTA 1 FTA 204 66	PCT. 1.000 PCT. 1.000 PCT. 1.000 PCT. 500 PCT. 652 .561	2 OFF. 0 OFF. 0 OFF. 1 OFF. 1 0 OFF. 45	7 DEF. 10 DEF. 3 DEF. 232 75	9 TOT. 10 TOT. 3 TOT. 1 TOT. 350 120	AST. 11 AST. 6 AST. 2 AST. 0	PF 11 PF 209 79	DQ. 0 DQ. 0 DQ. 4 0	STL. 1 STL. 1 STL. 1 STL. 1 STL. 1 STL. 9 9	7 TO 0 TO 0 TO 95 42	BLK 0 BLK 0 BLK 0 BLK 0	PTS 37 PTS 3 PTS 5 PTS 5 PTS 5 14	AV 7.
2-83 OHN EAR 9-00 (EIT) EAR 6-77 MATT EAR 6-97 MAX: EAR 5-06 6-07 OT	9 I STAI GP 4 H STA GP 17 T STE GP 2 STRU GP 2 IABL S GP 66 48 114	39 RKS - MIN 82 RRR - MIN 65 GENU I2 S - 66 MIN 12 22 385 1607	8 6-5, FGM 11 6-7, 1 FGM 6 FGM 2 7 FGM 2 7 FGM 2 200 58 258	20 185 - FGA 34 95 - FGA 24 FGA 4 155 - D FGA 3 7 - 6-8 FGA 444 134 578	.400 OKLA PCT324 PITTS PCT250 OO - I. 250 EPAU PCT667 PCT450 .433	3F6 0 SF6 0 SF6 0 O O O O	0 1A ST. 3FGA 10 3FGA 2 3FGA 2 3FGA 0 0 0	PCT	FTM 5 FTM 2 FTM 1 FTM 1 FTM 1 FTM 133 37 170	FTA 2 FTA 1 FTA 204 66	PCT. 1.000 PCT. 1.000 PCT. 1.000 PCT. 500 PCT. 652 .561	2 OFF. 0 OFF. 0 OFF. 1 OFF. 1 0 OFF. 45	7 DEF. 10 DEF. 3 DEF. 232 75	9 TOT. 10 TOT. 3 TOT. 1 TOT. 350 120	AST. 11 AST. 6 AST. 2 AST. 0	PF 11 PF 209 79	DQ. 0 DQ. 0 DQ. 4 0	STL. 1 STL. 1 STL. 1 STL. 1 STL. 1 STL. 9 9	7 TO 0 TO 0 TO 95 42	BLK 0 BLK 0 BLK 0 BLK 0	PTS 37 PTS 3 PTS 5 PTS 5 PTS 5 14	AV 7. AV 1.

Heat 19 242 16 66 242 2 10 200 11 16 6888 1 18 19 28 25 25 26 275 28 28 28 28 28 28 28 2	0 9 35 7 99 0 2 17 4 45 0 11 52 11 144
AR GP MIN FGM FGA PCT. 3FG 3FGA PCT. FTM FTA PCT. 0FF. 0EF. TOT. AST. PF DI 79 82 2755 5.57 1119 A83 28 105 287 500 597 A83 143 186 329 515 282 281 81 82 2820 543 1097 A95 18 89 200 445 550 809 124 163 287 426 258 81 82 2820 543 1097 A95 18 99 201 A45 550 809 124 163 287 426 258 81 82 2826 6 749 1567 A78 21 99 231 434 542 801 191 209 300 484 281 191 81 81 81 81 81 81 81 81 81 81 81 81 81 8	
178	
Heat	
1-81 82 2820 543 1097 495 18 90 200 445 550 809 124 183 287 425 258 4-82 82 2838 560 1194 489 25 100 250 363 449 308 115 197 312 476 248 4-83 82 2838 560 174 1567 478 21 91 231 434 542 801 91 209 300 484 281 4-84 31 601 92 237 388 3 15 200 84 108 778 21 25 46 142 78 170 441 4897 3047 6386 477 95 401 237 2090 2593 806 586 916 1502 2472 1392 78 441 4897 3047 6386 477 95 401 237 2090 2593 806 586 916 1502 2472 1392 78 441 4897 3047 6386 477 95 401 237 2090 2593 806 586 916 1502 2472 1392 78 441 4897 3047 6386 477 95 401 237 2090 2593 806 586 916 1502 2472 1392 78 441 4897 3047 6386 477 95 401 237 2090 2593 806 586 916 1502 2472 1392 78 441 4897 3047 6386 477 95 401 237 2090 2593 806 586 916 1502 2472 1392 78 441 4897 3047 6386 477 95 401 237 2090 2593 806 586 916 1502 2472 1392 78 441 4897 3047 6386 477 95 401 237 237 2390 2593 806 586 916 1502 2472 1392 78 441 4487	2 93 303 10 1330 1 4 114 348 20 1660 2
2-83 82 2866 749 1587 478 21 99 231 434 542 801 91 209 300 484 281 13-94 31 601 92 237 388 3 15 200 84 108 778 21 2 56 46 142 78 2 1 7 441 14837 3047 6386 477 95 401 237 2090 2593 806 586 916 1502 2472 1392 8 1 4 14837 3047 6386 477 95 401 237 2090 2593 806 586 916 1502 2472 1392 8 1 4 14837 3047 6386 477 95 401 237 2090 2593 806 586 916 1502 2472 1392 8 1 4 1 1 1 1 1 1 1 1 1 1 1 1 1 1 1 1 1	1 122 259 20 1549 1
33	1 87 277 16 1508 1 6 143 321 17 1953 2
### AMES THOMAS - 6-8, 245 - TEXAS ### FIRST THOMAS - 6-9, 230 - TEXAS CHRISTIAN ### FIRST THOMAS - 6-9, 230 - TEXAS CHRISTIAN ### FIRST THOMAS - 6-9, 230 - TEXAS CHRISTIAN ### FIRST THOMAS - 6-9, 230 - TEXAS CHRISTIAN ### FIRST THOMAS - 6-9, 225 - PEPPERDINE; SAN DIEGO STATE ### FIRST THOMAS - 6-9, 225 - PEPPERDINE; SAN DIEGO STATE ### FIRST THOMAS - 6-9, 225 - PEPPERDINE; SAN DIEGO STATE ### FIRST THOMAS - 6-3, 190 - IOWA STATE ### FIRST THOMAS - 6-3, 190 - IOWA STATE ### FIRST THOMAS - 6-3, 190 - IOWA STATE ### FIRST THOMAS - 6-10, 240 - VILLANOVA ### FIRST THOMAS - 6-10, 24	0 143 321 17 1903 2 2 21 59 3 271
CARR GP MIN F6M F6A PCT. SFG 3FGA PCT. FTM FTA PCT. OFF. DEF. TOT. AST. PF DISTRIBUTE THOMAS — 6-9, 230 — TEXAS CHRISTIAN CARR GP MIN F6M F6A PCT. 3FG 3FGA PCT. FTM FTA PCT. OFF. DEF. TOT. AST. PF DISTRIBUTED THOMAS — 6-9, 225 — PEPPERDINE; SAN DIEGO STATE CARR GP MIN F6M F6A PCT. 3FG 3FGA PCT. FTM FTA PCT. OFF. DEF. TOT. AST. PF DISTRIBUTED THOMAS — 6-9, 225 — PEPPERDINE; SAN DIEGO STATE CARR GP MIN F6M F6A PCT. 3FG 3FGA PCT. FTM FTA PCT. OFF. DEF. TOT. AST. PF DISTRIBUTED THOMAS — 6-3, 190 — IOWA STATE CARR GP MIN F6M F6A PCT. 3FG 3FGA PCT. FTM FTA PCT. OFF. DEF. TOT. AST. PF DISTRIBUTED THOMAS — 6-3, 190 — IOWA STATE CARR GP MIN F6M F6A PCT. 3FG 3FGA PCT. FTM FTA PCT. OFF. DEF. TOT. AST. PF DISTRIBUTED THOMAS — 6-10, 240 — VILLANOVA CARR GP MIN F6M F6A PCT. 3FG 3FGA PCT. FTM FTA PCT. OFF. DEF. TOT. AST. PF DISTRIBUTED THOMAS — 6-10, 240 — VILLANOVA CARR GP MIN F6M F6A PCT. 3FG 3FGA PCT. FTM FTA PCT. OFF. DEF. TOT. AST. PF DISTRIBUTED THOMAS — 6-10, 240 — VILLANOVA CARR GP MIN F6M F6A PCT. 3FG 3FGA PCT. FTM FTA PCT. OFF. DEF. TOT. AST. PF DISTRIBUTED THOMAS — 6-3, 150 — 300 — 300 — 0	
Company Comp	
CURT THOMAS - 6-9, 230 - TEXAS CHRISTIAN EAR GP MIN FGM FGA PCI. 3FG 3FGA PCI. FIM FTA PCI. 0FF. DEF. TOT. AST. PF DI 1-11 52 1778 95 188 5.11 1 1 1000 20 32 .625 75 226 301 60 164 3 MALCOLM THOMAS - 6-9, 225 - PEPPERDINE; SAN DIEGO STATE EAR GP MIN FGM FGA PCI. 3FG 3FGA PCI. FIM FTA PCI. 0FF. DEF. TOT. AST. PF DI 1-13 7 36 5 9 .556 0 0 0 - 2 4 .500 5 6 11 2 7 7 MATT THOMAS - 6-3, 190 - IOWA STATE EAR GP MIN FGM FGA PCI. 3FG 3FGA PCI. FIM FTA PCI. 0FF. DEF. TOT. AST. PF DI 1-12 40 459 55 134 .410 35 91 .385 16 20 .800 3 47 50 20 18 10 IM THOMAS - 6-10, 240 - VILLANOVA EAR GP MIN FGM FGA PCI. 3FG 3FGA PCI. FIM FTA PCI. 0FF. DEF. TOT. AST. PF DI 1-13 2 2 2 86 42 106 .396 20 49 .408 14 20 .700 8 34 42 12 27 10 1-14 2 1 2 86 42 106 .396 20 49 .408 14 20 .700 8 38 46 14 28 10 1-14 2 1 2 86 134 282 .475 0 2 00 106 175 .506 89 180 289 40 182 174 180 180 180 180 180 180 180 180 180 180	q. stl. to blk pts / o o o o 6
EAR GP MIN FGM FGA PCT. 3FG 3FGA PCT. FTM FTA PCT. 0FF. DEF. TOT. AST. PF DI 11 52 1178 95 186 511 1 1 1000 20 32 825 75 226 301 60 164 3 ***ALCOLM THOMAS - G-9, 225 - PEPPERDINE; SAN DIEGO STATE** 13 7 36 5 9 556 0 0 0 - 2 4 500 5 6 11 2 7 1 ***ATT THOMAS - G-3, 190 - IOWA STATE** 14 6	
Color Colo	Q. STL. TO BLK PTS /
EAR GP MIN FGM FGA PCT. 3FG 3FGA PCT. FTM FTA PCT. 0FF. DEF. TOT. AST. PF DI 1:33 7 36 5 9 556 0 0 0 - 2 4 500 5 6 11 2 7 7 **MATT THOMAS - 6-3, 190 - IOWA STATE** EAR GP MIN FGM FGA PCT. 3FG 3FGA PCT. FTM FTA PCT. 0FF. DEF. TOT. AST. PF DI 1:22 40 459 55 134 410 35 91 385 16 20 800 3 47 50 20 18 1 1:31 THOMAS - 6-10, 240 - VILLANOVA EAR GP MIN FGM FGA PCT. 3FG 3FGA PCT. FTM FTA PCT. 0FF. DEF. TOT. AST. PF DI 1:32 5 4 36 90 400 19 43 442 14 20 700 8 34 42 12 27 700 1:34 5 4 36 90 400 19 43 442 14 20 700 8 38 46 14 28 42 1:35 7 7 21 286 42 106 .396 20 49 .408 14 20 .700 8 38 46 14 28 42 1:37 YYVUS THOMAS - 6-9, 215 - LOUISIANA STATE EAR GP MIN FGM FGA PCT. 3FG 3FGA PCT. FTM FTA PCT. 0FF. DEF. TOT. AST. PF DI 1:39 18 25 4 38 90 803 451 3 9 .333 28 304 7.38 148 360 362 90 170 1:39 19 19 25 475 90 8 38 451 3 9 .333 28 304 7.38 148 360 362 90 170 1:39 10 29 678 99 205 .483 0 1 .300 58 90 .644 42 141 183 33 64 180 1:30 17 25 4 5179 727 1610 .452 4 18 .222 531 743 .715 381 821 1202 240 616 62 1:31 EEDALE THREATT - 6-2, 185 - WEST VIRGINIA TECH EAR GP MIN FGM FGA PCT. 3FG 3FGA PCT. FTM FTA PCT. 0FF. DEF. TOT. AST. PF DI 1:31 17 185 17 186 187 187 187 187 187 187 187 187 187 187	3 32 42 42 211
MATT THOMAS	
EAR GP MIN FGM FGA PCT. 3FG 3FGA PCT. FTM FTA PCT. 0FF. DEF. TOT. AST. PF DI TIM THOMAS - G-10, 240 - VILLANOVA LAR GP MIN FGM FGA PCT. 3FG 3FGA PCT. FTM FTA PCT. 0FF. DEF. TOT. AST. PF DI TIM THOMAS - G-10, 240 - VILLANOVA LAR GP MIN FGM FGA PCT. 3FG 3FGA PCT. FTM FTA PCT. 0FF. DEF. TOT. AST. PF DI S-06 3 32 6 16 3.75 1 6 1.67 0 0 - 0 4 4 2 2 1 1 S-07 21 286 42 106 3.96 20 49 40.8 14 20 .700 8 3.4 42 12 27 1 OT 21 286 42 106 3.96 20 49 40.8 14 20 .700 8 3.8 46 14 28 12 TYPUS THOMAS - G-9, 215 - LOUISIANA STATE EAR GP MIN FGM FGA PCT. 3FG 3FGA PCT. FTM FTA PCT. 0FF. DEF. TOT. AST. PF DI S-07 72 966 134 282 4.75 0 2 0.000 106 175 6.06 89 180 269 40 162 1 S-08 74 1330 186 440 423 1 6 1.67 129 174 .741 102 240 342 90 170 189 199 295 483 0 1 0.000 168 90 6.44 42 141 183 33 64 189 199 295 483 0 1 0.000 168 90 6.44 42 141 183 33 64 189 199 29 197 483 0 1 0.000 168 90 6.44 42 141 183 33 64 189 199 29 197 483 0 1 0.000 168 90 6.44 42 141 183 33 64 189 199 29 197 483 0 1 0.000 168 90 6.44 42 141 183 33 64 189 199 199 199 199 205 483 0 1 0.000 168 90 6.44 42 141 183 33 64 189 199 199 199 199 199 199 199 199 199	q. stl. to blk pts / O 2 2 1 12
EAR GP MIN FGM FGA PCT. 3FG 3FGA PCT. FTM FTA PCT. 0FF. DEF. TOT. AST. PF DI TIM THOMAS - G-10, 240 - VILLANOVA LAR GP MIN FGM FGA PCT. 3FG 3FGA PCT. FTM FTA PCT. 0FF. DEF. TOT. AST. PF DI TIM THOMAS - G-10, 240 - VILLANOVA LAR GP MIN FGM FGA PCT. 3FG 3FGA PCT. FTM FTA PCT. 0FF. DEF. TOT. AST. PF DI S-06 3 32 6 16 3.75 1 6 1.67 0 0 - 0 4 4 2 2 1 1 S-07 21 286 42 106 3.96 20 49 40.8 14 20 .700 8 3.4 42 12 27 1 OT 21 286 42 106 3.96 20 49 40.8 14 20 .700 8 3.8 46 14 28 12 TYPUS THOMAS - G-9, 215 - LOUISIANA STATE EAR GP MIN FGM FGA PCT. 3FG 3FGA PCT. FTM FTA PCT. 0FF. DEF. TOT. AST. PF DI S-07 72 966 134 282 4.75 0 2 0.000 106 175 6.06 89 180 269 40 162 1 S-08 74 1330 186 440 423 1 6 1.67 129 174 .741 102 240 342 90 170 189 199 295 483 0 1 0.000 168 90 6.44 42 141 183 33 64 189 199 295 483 0 1 0.000 168 90 6.44 42 141 183 33 64 189 199 29 197 483 0 1 0.000 168 90 6.44 42 141 183 33 64 189 199 29 197 483 0 1 0.000 168 90 6.44 42 141 183 33 64 189 199 29 197 483 0 1 0.000 168 90 6.44 42 141 183 33 64 189 199 199 199 199 205 483 0 1 0.000 168 90 6.44 42 141 183 33 64 189 199 199 199 199 199 199 199 199 199	
EAR GP MIN FGM FGA PCT. 3FG 3FGA PCT. FTM FTA PCT. 0FF. DEF. TOT. AST. PF DI GET. TOT. AST. P	Q. STL. TO BLK PTS /
EAR GP MIN F6M F6A PCT. 3FG 3F6A PCT. FTM FTA PCT. 0FF. DEF. TOT. AST. PF DT 1.0FG 3 3.2 6 16 3.75 1 6 .167 0 0 - 0 4 4 2 1 1 1 1 1 1 1 1 1 1 1 1 1 1 1 1 1	0 8 8 3 161
5-06 3 3 32 6 16 3.75 1 6 1.67 0 0 - 0 4 4 2 1 1 6 9-07 21 286 42 106 .396 20 49 .408 14 20 .700 8 3.4 42 12 27 1 1 1 1 1 1 1 1 1 1 1 1 1 1 1 1	
8-09 18 254 36 90 400 19 43 442 14 20 700 8 34 42 12 27 107 21 286 42 106 396 20 49 408 14 20 700 8 38 46 14 28 42 12 27 14 28 42 12 27 14 28 42 12 27 14 28 42 12 27 14 28 42 12 27 14 28 42 21 28 42 106 396 20 49 408 14 20 700 8 38 46 14 28 48 48 48 48 48 48 4	Q. STL. TO BLK PTS / O O 1 1 13
Type Thomas Tho	0 6 10 0 105
6-07 72 966 134 282 475 0 2 0.00 105 175 6.06 89 180 269 40 162 17-168 74 1330 186 440 423 1 6 167 129 174 741 102 240 342 90 170 190 190 197 19 175 308 683 451 3 9 333 238 304 783 148 360 508 77 220 19-10 29 678 99 205 483 0 1 0.00 58 90 644 42 141 183 33 64 17-12 15 15 15 15 15 15 15 15 15 15 15 15 15	0 6 11 1 118
6-07 72 986 134 282 475 0 2 0.00 105 175 6.06 89 180 269 40 162 17-08 74 1330 186 440 423 1 6 167 129 174 741 102 240 342 90 170 190 190 190 190 190 190 190 190 190 19	
7-08 74 1330 186 440 423 1 6 1.67 129 174 7.41 102 240 342 90 170 18-09 79 2175 308 683 451 3 9 .333 238 304 7.83 148 360 508 77 220 19-01 29 678 99 205 .483 0 1 .000 58 90 .644 42 141 183 33 364 27 107 254 5179 727 1610 .452 4 18 .222 531 743 .715 381 821 1202 240 616 64 18 .222 531 743 .715 381 821 1202 240 616 64 18 .222 531 743 .715 381 821 1202 240 616 64 18 .222 25 31 743 .222 25 31 743 .715 381 821 1202 240 616 64 18 .222 25 31 743 .222 25 31 743 .715 381 821 1202 240 616 740 142 120 120 120 120 120 120 120 120 120 12	
8-09 79 2175 308 683 451 3 9 .333 238 304 7.83 148 360 508 77 220 19-10 29 678 99 205 483 0 1 .000 58 90 .644 42 141 183 33 64 20 17 254 5179 727 1610 .452 4 18 .222 531 743 .715 381 821 1202 240 616 **RISTAN THOMPSON - 6-9, 254 - TEXAS** **LEAR GP MIN FEM FEA PCT. SFG 3FGA PCT. FTM FTA PCT. OFF. DEF. TOT. AST. PF DI PCT. 23 376 52 92 .565 0 2 .000 26 48 .542 41 68 109 14 39 16 **EEDALE THREATT - 6-2, 185 - WEST VIRGINIA TECH** **EAR GP MIN FEM FEA PCT. SFG 3FGA PCT. FTM FTA PCT. OFF. DEF. TOT. AST. PF DI PCT. SFG. 3FGA PCT. FTM FTA PCT. OFF. DEF. TOT. AST. PF DI PCT. SFG. 3FGA PCT. SFG.	0 48 77 72 502
OT 254 5179 727 1610 .452 4 18 .222 531 743 .715 381 821 1202 240 616 **TRISTAN THOMPSON - 6-9, 254 - TEXAS** EAR GP MIN FEM FEA PCT. 3FG 3FGA PCT. FTM FTA PCT. 0FF. DEF. TOT. AST. PF DI 1-22 23 376 52 92 .565 0 2 .000 26 48 .542 41 68 109 14 39 16 **SEDALE THREATT - 6-2, 185 - WEST VIRGINIA TECH** EAR GP MIN FGM FGA PCT. 3FG 3FGA PCT. FTM FTA PCT. 0FF. DEF. TOT. AST. PF DI 6-87 40 778 131 273 .480 0 16 .000 53 66 .803 8 43 51 177 88 18 7-88 45 701 132 263 .502 2 20 .100 32 41 .780 12 43 .55 107 71 10 OT 85 1479 263 536 .491 2 36 .056 85 107 .794 20 86 106 284 159 14 **ATE THURMOND - 6-11, 230 - BOWLING GREEN STATE** EAR GP MIN FGM FGA PCT. 3FG 3FGA PCT. FTM FTA PCT. 0FF. DEF. TOT. AST. PF DI 4.75 80 2756 250 686 .364 132 224 .589 259 645 904 328 271 16 5-76 13 260 20 45 .444 8 8 18 .444 14 57 71 26 15 10 OT 93 3016 270 731 .369 140 242 .579 273 702 975 354 286 107	0 91 129 151 857 1
TRISTAN THOMPSON - 6-9, 254 - TEXAS FIRST AN THOMPSON - 6-10, 230 - BOWLING GREEN STATE FIRST AN THOMPSON - 6-10, 230 - BOWLING GREEN STATE FIRST AN THOMPSON - 6-10, 230 - BOWLING GREEN STATE FIRST AN THOMPSON - 6-10, 230 - BOWLING GREEN STATE FIRST AN THOMPSON - 6-10, 230 - BOWLING GREEN STATE FIRST AN THOMPSON - 6-10, 230 - BOWLING GREEN STATE FIRST AN THOMPSON - 6-10, 230 - BOWLING GREEN STATE FIRST AN THOMPSON - 6-10, 230 - BOWLING GREEN STATE FIRST AN THOMPSON - 6-10, 230 - BOWLING GREEN STATE FIRST AN THOMPSON - 6-10, 230 - BOWLING GREEN STATE FIRST AN THOMPSON - 6-10, 230 - BOWLING GREEN STATE FIRST AN THOMPSON - 6-10, 230 - BOWLING GREEN STATE FIRST AN THOMPSON - 6-10, 230 - BOWLING GREEN STATE FIRST AN THOMPSON - 6-10, 230 - BOWLING GREEN STATE FIRST AN THOMPSON - 6-10, 230 - BOWLING GREEN STATE FIRST AN THOMPSON - 6-10, 242 - 589 - 259 - 645 - 904 - 328 - 271 - 140 - 242 - 579 - 273 - 702 - 975 - 354 - 286 - 100 - 140 - 242 - 579 - 273 - 702 - 975 - 354 - 286 - 100 - 242 - 579 - 273 - 702 - 975 - 354 - 286 - 100 - 242 - 579 - 273 - 702 - 975 - 354 - 286 - 100 - 242 - 579 - 273 - 702 - 975 - 354 - 286 - 100 - 242 - 579 - 273 - 702 - 975 - 354 - 286 - 100 - 242 - 579 - 273 - 702 - 975 - 354 - 286 - 100 - 242 - 579 - 273 - 702 - 975 - 354 - 286 - 100 - 242 - 579 - 273 - 702 - 975 - 354 - 286 - 100 - 242 - 579 - 273 - 702 - 975 - 354 - 286 - 100 - 242 - 57	2 40 52 48 256 4 225 352 347 1989
EAR GP MIN FGM FGA PCT. 3FG 3FGA PCT. FTM FTA PCT. 0FF. DEF. TOT. AST. PF DI	7 223 332 347 1303
	O. STL. TO BLK PTS /
EAR GP MIN FGM FGA PCT. 3FG 3FGA PCT. FTM FTA PCT. 0FF. DEF. TOT. AST. PF DI 6-87 40 778 131 273 480 0 16 0.00 53 66 8.03 8 43 51 177 88 1 7-88 45 701 132 263 502 2 20 1.00 32 41 7.80 12 43 55 107 71 1 0T 85 1479 263 536 .491 2 36 .056 85 107 .794 20 86 106 284 159 1 IATE THURMOND - 6-11, 230 - BOWLING GREEN STATE EAR GP MIN FGM FGA PCT. 3FG 3FGA PCT. FTM FTA PCT. 0FF. DEF. TOT. AST. PF DI 4-75 80 2756 250 686 364 132 224 589 259 645 904 328 271 1 5-76 13 260 20 45 .444 8 18 .444 14 57 71 26 15 10 0T 93 3016 270 731 .369 140 242 .579 273 702 975 354 286 6	0 12 12 7 130
6-87 40 778 131 273 480 0 16 0.00 53 66 .803 8 43 51 177 88 17.88 45 701 132 283 5.02 2 20 1.00 32 41 7.80 12 43 55 107 71 10 10 10 10 10 10 10 10 10 10 10 10 10	
7-88	
OT 85 1479 263 536 .491 2 36 .056 85 107 .794 20 86 106 284 159 00 14 15 14 15 15 16 16 16 16 16 16 16 16 16 16 16 16 16	
EAR GP MIN FGM FGA PCT. 3FG 3FGA PCT. FTM FTA PCT. OFF. DEF. TOT. AST. PF DI 1-75 80 2756 250 686 384 132 224 589 259 645 904 328 271 6 5-76 13 260 20 45 .444 8 18 .444 14 57 71 26 15 1 0T 93 3016 270 731 .369 140 242 .579 273 702 975 354 286	0 69 86 12 613
EAR GP MIN FGM FGA PCT. 3FG 3FGA PCT. FTM FTA PCT. 0FF. DEF. TOT. AST. PF DI 4-75 80 2756 250 686 .364 132 224 .589 259 645 904 328 271 6 5-76 13 260 20 45 .444 8 18 .444 14 57 71 26 15 1 0T 93 3016 270 731 .369 140 242 .579 273 702 975 354 286	
5-76 13 260 20 45 .444 - · - · 8 18 .444 14 57 71 26 15 1 0 77 93 3016 270 731 .369 - · · 140 242 .579 273 702 975 354 286 1	
07 93 3016 270 731 .369 140 242 .579 273 702 975 354 286 1	
	6 50 - 207 680
IL TUCKER - 6-8, 190 - OKLAHOMA BAPTIST	
EAR GP MIN FGM FGA PCT. 3FG 3FGA PCT. FTM FTA PCT. OFF. DEF. TOT. AST. PF DI	
RENT TUCKER - 6-5, 195 - MINNESOTA	u. sil. iu blk pis i O 231
ear gp min fgm fga pct. 3fg 3fga pct. Ftm fta pct. Off. Def. tot. Ast. Pf di 2-93 69 909 143 295 .485 52 131 .397 18 22 .818 16 55 71 82 65 I	0 231

ALL-TIME ROSTER WITH STATISTICS

VA GP 57 77 77 36 62 32 4 AN GP 69 80 80 80 80 80 80 70 76 82 78	MIN 1 LENT MIN 977 2095 488 1036 4595 LIER MIN 2140 2882 2863 2590 3026	FGM 0 TINE - FGM 102 301 97 155 655 FGM 306 474 427	FGA 0 6-6, FGA 288 721 237 416 1662	PCT. 444 267 .426 PCT. 354 .417 .409 .373 .394	3FG 0 - MIC 3FG 73 143 46 80 342	3FGA 208 370 137 242 957	.125 .125 PCT. N ST PCT. .351 .386 .336 .331	FTM 23 1 24 FTM 0 FTM 14 38 6	FTA 31 2 33 FTA 0 FTA 18 51	PCT742 .500 .727 PCT778 .778	OFF. 0FF. 0FF.	DEF. 0 DEF. 140	TOT. 115 10 125 TOT. 0	AST. 102 9 111 AST. 0	PF 0	DQ. 1 0 1 0 0 0 0 0 0 0 0	STL. 30 8 38 STL. 0	TO 31 10 41 TO 0	BLK 0 4 BLK 0	PTS 248 17 265 PTS 0	AVO 3.6 3.6 AVO 5.
87 ILIS GP 1 VA 1 86 87 86 82 78 80 80 80 70 82 78	1034 6 - 5- MIN 1 1 MIN 977 2095 488 1036 4595 MIN 2140 2882 2863 2590 3026	10, 10 FGM 0 102 301 97 155 655 FGM 306 474 427	282 FGA 0 FGA 288 721 237 416 1662 22, 175 FGA 671	### A26 CENTU PCT. .354 .417 .409 .373 .394 FCT.	7 3F6 0 - MIC 3F6 73 143 46 80 342	3FGA 0 2H/GA 3FGA 208 370 137 242 957	PCT. N ST. PCT. .351 .386 .336 .331	FTM 0 ATE FTM 14 38	73 FTA 0 FTA 18	PCT	0FF. 0	DEF. 0	125 TOT. 0	AST. O	PF 0	DQ. 0	STL. 0 STL.	TO 0	BLK O	PTS 0 PTS 291	AV (
VA GP 57 77 77 36 62 32 4 AN GP 69 80 80 80 80 80 80 70 76 82 78	MIN 1 LENT MIN 977 2095 488 1036 4595 LIER MIN 2140 2882 2863 2590 3026	10, 10 FGM 0 TINE - FGM 102 301 97 155 655 FGM 306 474 427	FGA 0 - FGA 288 721 237 416 1662 2, 175 FGA 671	PCT354 .417 .409 .373 .394 7 - ST. PCT.	3FG 0 - MIC 3FG 73 143 46 80 342	3FGA 0 2HIGA 3FGA 208 370 137 242 957	PCT. N ST. PCT. .351 .386 .336 .331	FTM 0 4 <i>TE</i> FTM 14 38	FTA 0	PCT	OFF.	DEF.	TOT.	AST.	PF 0	DQ. 0	STL. O	TO 0	BLK O	PTS 0	AV O.
GP 1 1 1 1 1 1 1 1 1 1 1 1 1 1 1 1 1 1 1	MIN 1 LENT MIN 977 2095 488 1036 4595 LIER MIN 2140 2882 2863 2590 3026	FGM 0 TINE - FGM 102 301 97 155 655 FGM 306 474 427	FGA 0 6-6, FGA 288 721 237 416 1662 76A 671	PCT 214 - PCT354 .417 .409 .373 .394 5 - ST. PCT.	3FG 0 - MIC 3FG 73 143 46 80 342	0 HIGA 3FGA 208 370 137 242 957	PCT351 .386 .336	0 ATE FTM 14 38	FTA 18	PCT. .778	O OFF.	DEF.	0 TOT.	O AST.	0	0	STL.	TO	0 BLK	PTS 291	O.
1	1 LENT MIN 977 2095 488 1036 4595 LLEE MIN 2140 2882 2863 3026	7/NE - FGM 102 301 97 155 655 R - 6-2 FGM 306 474 427	0 6-6, FGA 288 721 237 416 1662 2, 175 FGA 671	214 - PCT354 .417 .409 .373 .394 5 - ST	0 3F6 73 143 46 80 342	0 HIGA 3FGA 208 370 137 242 957	PCT351 .386 .336	0 ATE FTM 14 38	FTA 18	PCT. .778	O OFF.	DEF.	0 TOT.	O AST.	0	0	STL.	TO	0 BLK	PTS 291	O.
VA 6P 57 77 36 62 32 4 VAN 69 80 80 80 80 82 78	LEN7 MIN 977 2095 488 1036 4595 LLIER MIN 2140 2882 2863 2590 3026	FGM 102 301 97 155 655 FGM 306 474 427	6-6, FGA 288 721 237 416 1662 2, 175 FGA 671	PCT. .354 .417 .409 .373 .394 5 - ST. PCT.	3F6 73 143 46 80 342	######################################	PCT. .351 .386 .336 .331	ATE FTM 14 38	FTA 18	PCT. .778	OFF.	DEF.	TOT.	AST.			STL.	TO	BLK	PTS 291	AV
GP 57 77 78 36 62 /AN /AN GP 69 80 70 76 82 78	MIN 977 2095 488 1036 4595 LIER MIN 2140 2882 2863 2590 3026	FGM 102 301 97 155 655 F-6-2 FGM 306 474 427	FGA 288 721 237 416 1662 2, 175 FGA 671	PCT. .354 .417 .409 .373 .394 5 - ST. PCT.	3FG 73 143 46 80 342	3FGA 208 370 137 242 957	PCT. .351 .386 .336 .331	FTM 14 38	18	.778					PF	DQ.				291	
GP 57 77 78 36 62 /AN /AN GP 69 80 70 76 82 78	MIN 977 2095 488 1036 4595 LIER MIN 2140 2882 2863 2590 3026	FGM 102 301 97 155 655 F-6-2 FGM 306 474 427	FGA 288 721 237 416 1662 2, 175 FGA 671	PCT. .354 .417 .409 .373 .394 5 - ST. PCT.	3FG 73 143 46 80 342	3FGA 208 370 137 242 957	PCT. .351 .386 .336 .331	FTM 14 38	18	.778					PF	DQ.				291	
77 36 62 32 4 4 7 8 8 8 9 8 9 8 9 7 9 8 8 9 8 9 8 9 8 9	2095 488 1036 4595 MIN 2140 2882 2863 2590 3026	301 97 155 655 7 6-2 FGM 306 474 427	721 237 416 1662 2, 175 FGA 671	.417 .409 .373 .394 7 - \$7 PCT.	143 46 80 342 • FRA	370 137 242 957	.386 .336 .331	38			- 11	1//	151				ባበ	49	7		5
36 62 32 4 4 1 AN 69 69 80 70 76 82 78	488 1036 4595 LIER MIN 2140 2882 2863 2590 3026	97 155 655 7 - 6-2 FGM 306 474 427	237 416 1662 2, 175 FGA 671	.409 .373 .394 5 - ST PCT.	46 80 342 . FRA	137 242 957	.336 .331		ונ		48	345	151 393	63 244	86	0	30	99	11	783	10.
62 /AN GP 69 80 70 76 82 78	1036 4595 MIN 2140 2882 2863 2590 3026	155 655 R - 6-2 FGM 306 474 427	416 1662 2, 175 FGA 671	.373 .394 5 - ST PCT.	80 342 FRA	242 957	.331		8	.745 .750	40 9	65	74	43	185 51	1 0	65 26	26	6	246	6.
/AN GP 69 80 70 76 82 78	LIER MIN 2140 2882 2863 2590 3026	FGM 306 474 427	2, 175 FGA 671	5 - ST . PCT.	. FRA		257	16	17	.941	24	173	197	105	70	Ö	30	42	7	406	6.
GP 69 80 80 70 76 82 78	MIN 2140 2882 2863 2590 3026	FGM 306 474 427	FGA 671	PCT.		MOIO	.357	74	94	.787	92	723	815	455	392	1	151	216	31	1726	7.
GP 69 80 80 70 76 82 78	MIN 2140 2882 2863 2590 3026	FGM 306 474 427	FGA 671	PCT.		พนไร้	(PA)														
80 80 70 76 82 78	2882 2863 2590 3026	474 427			3FG		PCT.	FTM	FTA	PCT.	OFF.	DEF.	TOT.	AST.	PF	DQ.	STL.	TO	BLK	PTS	AV
80 70 76 82 78	2863 2590 3026	427		.456	-	-	-	220	278	.791	-	-	299	491	207	4	-	-	-	832	12
70 76 82 78	2590 3026		1054	.445 .406	-		-	166 288	211 370	.787 .778	114	263	438 377	567 548	269 282	5 4	162	-	7	1114 1142	13. 14.
82 78		407	970	.420	-	-	-	236	298	.792	86	242	328	403	246	5	139	-	14	1050	15.
78	סחחכי	361	987	.366	-	-	-	235	319	.737	138	272	410	500	298	9	150	-	26	957	12.
	3097	300	729	.412	-	-	-	238	306	.778	108	262	370	636	268	3	129	-	16	838	10.
55 l	2524 1 9122	200 2475	477 5949	.419 .416	-	-	-	172 1555	229 2011	.751 .773	86 532	198 1237	284 2506	531 3676	279 1849	9 39	144 724	200 200	5 68	572 6505	7. 12.
.,,,,				20	MICC	iceir															
									FΤΔ	PCT	NFF	NFF	TOT	ΔST	PF	nn	STI	TN	RIK	PTS	AV
1	2	0	0	-	0	0	-	0	0	-	0	0	0	0	1	0	0	0	0	0	0.
,,,,,	enn.		0.00		runi	ше															
							PCT	FTM	FΤΔ	PCT	NFF	DFF	TOT	ΔST	PF	nn	STI	TN	RIK	PTS	AV
3	6	1	1	1.000	0	0	-	2	4	.500	0	1	1	0	1	0	0	0	0	4	1.3
VCF	NT -	6-2	185 -	· MICI	HIGA	N STA	ITF														
GP	MIN	FGM	FGA	PCT.	3FG			FTM	FTA	PCT.	OFF.	DEF.	TOT.	AST.	PF	DQ.	STL.	TO	BLK	PTS	AV
29	953	138	309	.447	3	8	.375	99	107	.925	18	85	103	244	82	0	34	84	12	378	13.
		274					.118														9.
99 2	2050	412	8/5	.4/1	5	25	.200	205	236	.869	52	241	293	5/9	206	U	8/	226	22	1034	10.
																-					AV 6.
21	อขข	Ü/	100	.410	10	OU	.ouu	10	21	.401	οü	เบฮ	144	21	20	U	ıo	10	0	140	0.
							PGI.														AV 1.
						Ü		Ü	• • •	1071			٠.	·	00	Ü	٠		Ü	00	
			,			OLUV	DOT	FTM	FTA	DOT	OFF	DEE	TOT	AOT	DE	no.	ОТІ	TO	DI I/	DTO	A1/
																- 7					AV 21.
73	2418	546	1154	.473	104	331	.314	92	121	.760	142	662	804	236	181	2	70	136	71	1288	17.
99 3		776	1642	.473	163	483	.337	132	167	.790	201	903	1104	338	239	2	93	179	91	1847	18.
E W	ADE	- 6-4	, 220) - MA	IRQU	ETTE															
GP	MIN	FGM	FGA	PCT.	3FG	3FGA						DEF.	TOT.			DQ.	STL.	TO	BLK	PTS	AV
60	1792	414	955	.434	45	145	.310	223	281	.794	63	207	270	228	112	0	86	138	41	1096	18.
LLE	WAI	<u>TERS</u>	- 6-i	11, <u>2</u> 2	5 - 0	HIO S	TATE														
GP	MIN	FGM	FGA	PCT.								DEF.	TOT.			DQ.	STL.	TO 10	BLK	PTS	AV
																					1.1 0.1
																					1.
	VAI GP 1 VAU GP 3 VCE GP 229 70 0NI GP 21 0 SK GP 21 60 F W GP 26 73 79 99 16 16 16 16 17 18 19 19 19 19 19 19 19 19 19 19	VARNAL PP MIN 2 VAUGHN PP MIN 3 6 PP MIN 3 99 2656 PP MIN 3 8 8 8 8 8 8 8 8 8	VARNADO	SP MIN F6M F6A C C C C C C C C C	VARNADO	VARNADO	VARNADO		VARNADO		VARNADO	VARNIADO	Name Fight Fight	VARNADO	VARNADO - 6-9, 230 - MISSISSIPPI STATE	Name Fight Fight	VARNADO	VARNADO - 6-9, 230 - MISSISSIPPI STATE	VARNADO	Variable Color C	SP MIN FGM FGA PCT SFG SFGA PCT FTM FTA PCT OFF OFF

/EAR 78-79	GP 2	MIN 8	FGM	FGA 1	PCT. .000	3FG	3FGA	PCT.	FTM ()	FTA O	PCT.	OFF.	DEF.	TOT. 0	AST.	PF 2	DQ. O	STL.	TO 2	BLK 0	PTS ()	AVG 0.0
HET	WAL	KER -	- 6-7.	215 -	- BRA	DLEY																
EAR	GP	MIN	FGM	FGA	PCT.	3FG	3FGA	PCT.	FTM	FTA	PCT.	OFF.	DEF.	TOT.	AST.	PF	DQ.	STL.	TO	BLK	PTS	AVG
9-70	78	2726	596	1249	.477	-	-	-	483	568	.850	-	-	604	192	203	1	-	-	-	1675	21.5
0-71	81	2927	650	1398	.465	-	-	-	480	559	.859	-	-	588	179	187	2	-	-	-	1780	22.0
1-72 2-73	78 79	2588 2455	619 597	1225 1248	.505 .478	-	-		481 376	568 452	.847 .832			473 395	178 179	171 166	0 1		-		1719 1570	22.0 19.9
3-74	82	2661	572	1178	.486	-	-		439	502	.875	131	275	406	200	201	1	68	-	4	1583	19.3
4-75	76	2452	524	1076	.487	-	-	-	413	480	.860	114	318	432	169	181	0	49	-	6	1461	19.2
TOT	474	15809	3558	7374	.483	-	-	-	2672	3129	.854	245	593	2898	1097	1109	5	117	-	10	9788	20.6
DARI		WALK	(ER -	6-4, i	180 -	ARKA	INSAS	S														
EAR	GP	MIN	FGM	FGA	PCT.		3FGA	PCT.			PCT.	OFF.	DEF.		AST.	PF	DQ.	STL.	TO	BLK	PTS	AVG
2-93	28	367	31	77	.403	0	0	-	10	20	.500	18	21	39	44	51	0	23	12	2	72	2.6
BEN I	WALL	ACE -	6-9,	<i>240</i>	- VIR	GINIA	UNIC	ON														
'EAR	GP	MIN	FGM	FGA	PCT.	3FG	3FGA	PCT.	FTM	FTA	PCT.	OFF.	DEF.	TOT.	AST.	PF	DQ.	STL.	TO	BLK	PTS	AVG
06-07	77	2696	192	424	.453	1	5	.200	109	267	.408	303	518	821	186	153	0	111	101	156	494	6.4
17-08 TOT	50 127	1627 4323	101 293	271 695	.373 .422	0 <i>1</i>	4 9	.000 .111	53 162	125 392	.424 .413	175 478	266 784	441 1262	92 278	86 239	0 0	69 180	49 150	80 236	255 749	5.1 5.9
																	·					0.0
YEAR	GP	MIN	6-4, FGM	FGA	<i>Bos-</i> Pct.	3FG	JULLE 3FGA		FTM	FTA	PCT.	OFF.	DEF.	TOT.	AST.	PF	DQ.	STL.	TO	BLK	PTS	AVG
6-67	76	1042	117	307	.381	-	-	-	87	138	.630	-	-	179	130	169	2	-	-	-	321	4.2
чакі	M W	1RRIG	'K - A	-9 2	19 - S	VRAC	IISF															
EAR	GP	MIN	FGM	FGA	PCT.	3FG	3FGA	PCT.	FTM	FTA	PCT.	OFF.	DEF.	TOT.	AST.	PF	DQ.	STL.	TO	BLK	PTS	AVE
9-10	28	533	83	172	.483	0	1	.000	77	102	.755	40	62	102	17	43	0	7	23	8	243	8.7
им и	VASH	INGT	ON - 1	6-7. 2	2 15 - I	/ILLA	NOVA	1														
/EAR	GP	MIN	FGM	FGA	PCT.	3FG	3FGA	PCT.	FTM	FTA	PCT.	OFF.	DEF.	TOT.	AST.	PF	DQ.	STL.	TO	BLK	PTS	AVG
66-67	77	1475	252	604	.417	-	-	-	88	159	.553	-	-	468	56	181	1	-	-	-	592	7.7
37-68	82	2525	418	915	.457	-	-	-	187	274	.682	-	-	825	113	233	1	-	-	-	1023	12.5
88-69 TOT	80 239	2705 6705	440 1110	1023 2542	.430 .437		-	-	241 516	356 789	.677 .654	-	-	847 2140	104 273	226 640	0 2	-	-	-	1121 2736	14.0 11.4
rıı	<i>VAT</i> C	ON _	G-2 1	75 -	TENN	ECCE.																
/EAR	GP	MIN	FGM	FGA	PCT.	3FG	3FGA	PCT.	FTM	FTA	PCT.	OFF.	DEF.	TOT.	AST.	PF	DO.	STL.	TO	BLK	PTS	AVG
0-11	82	1091	146	394	.371	44	112	.393	69	93	.742	16	78	94	186	82	0	55	73	11	405	4.9
1-12	49	1159	161	437	.368	68	173	.393	84	104	.808	21	84	105	200	103	Ö	45	97	8	474	9.7
TOT	131	2250	307	831	.369	112	285	.393	153	197	.777	37	162	199	386	185	0	100	170	19	879	6.7
VICK	WEA	THER	SPOC	N - 6	-7, 19	15 - II	LLINO	IS														
EAR 7-78	GP 41	MIN 611	FGM 86	FGA 194	PCT. .443	3FG	3FGA	PCT.	FTM 37	FTA 42	PCT. .881	OFF. 57	DEF. 68	TOT. 125	AST. 32	PF 74	DQ. O	STL. 19	TO 49	BLK 10	PTS 209	AVG 5.1
						*****			0,		1001	0,	00	120	02		Ü	10	10		200	0
EAR	WEI3 GP	<u>3 - 0</u> . MIN	5, 10 FGM	FGA	ENN S PCT.	3FG	3FGA	PCT.	FTM	FTA	PCT.	OFF.	DEF.	TOT.	AST.	PF	DQ.	STL.	TO	BLK	PTS	AVG
38-69	62	1236	153	385	.397	-	-	-	101	126	.802	-	-	135	172	150	0	-		-	407	6.6
39-70	82	2544	365	855	.427	-	-	-	213	253	.842	-	-	227	474	206	0	-	-	-	943	11.5
0-71	82	2237	278	659	.422	-	-	-	226	269	.840	-	-	189	387	216	1	-	-	-	782	9.5
1-72 2-73	82 82	2450 2086	358 279	832 655	.430 .426	-	-	-	212 159	254 189	.835 .841	-	-	170 148	377 295	212 151	1	-	-	-	928 717	11.3 8.7
3-74	79	1708	263	564	.466		-	-	142	170	.835	32	71	103	303	156	Ó	104		12	668	8.5
TOT		12261			.429	-	-	-	1053			32	71		2008		3	104	-		4445	9.5
BILL	WEN	NING	TON -	7-0,	270 -	ST. J	OHN'	'S (N	Y)													
/EAR	GP	MIN	FGM	FGA	PCT.	3FG	3FGA	PCT.	FTM	FTA	PCT.	OFF.	DEF.		AST.	PF	DQ.	STL.	TO	BLK	PTS	AVE
93-94	76	1371	235	482	.488	0		.000	72	88	.818	117	236	353	70	214	4	43	75	29	542	7.1
94-95 95-06	73 71	956 1065	156 160	317	.492 .493	0		.000 1 000	51 27	V3 63	.810 nag	64 58	126 116	190 17/	40 46	198 171	5 1	22 21	39 27	17 16	363 376	5.0
95-96 96-97	71 61	1065 783	169 118	343 237	.493 .498	1 0		1.000 .000	37 44	43 53	.860 .830	58 46	116 83	174 129	46 41	171 132	1	21 10	37 31	16 11	376 280	5.3 4.6
97-98	48	467	75	172	.436	0	Ó	.000	17	21	.810	32	48	80	19	77	1	4	16	5	167	3.5
98-99	38	451	62	178	.348	1		1.000	18	22	.818	20	59	79	18	79	1	13	17	12	143	3.8
0-88 OT		5093		1729	.471	2		.200	239		.824	337	668	1005	234	871	13	113	215	90	1871	5.


ALL-TIME ROSTER WITH STATISTICS

EAR	GP	LEY -	FGM	FGA		3FG		DCT	ETIM	ETA	דיום	OFF.	DEF.	TOT.	AST.	PF	DQ.	CT!	Τſ	BLK	PTS	AVG
1-70	72	1407	270	648	.417	314	SPUA -	<i>PG1.</i>		219	.662	urr.	UEF.	455	68	184	1	STL.	TO .	BLN -	685	9.5
NNI.	S WH	ATLE	Y - 6-	3, 18	0 - Al	LABA	MA															
EAR	GP	MIN	FGM	FGA	PCT.			PCT.	FTM		PCT.	OFF.	DEF.	TOT.	AST.	PF	DQ.	STL.	TO	BLK	PTS	AVG
3-84	80	2159	261	556	.469	0		.000	146	200	.730	63	134	197	662	223	4	119	268	17	668	8.4
1-85 ot	70 150	1385 3544	140 401	313 869	.447 .461	1 1	9	.111 .091	68 214	86	.791 .748	34 97	67 201	101 298	381	141 364	1 5	66 185	144 412	10 27	349 1017	5.0 6.8
									214	200	./40	3/	201	230	1043	304	J	103	412	21	1017	0.0
OBY Ear	WHI GP	TE - E	i-5, 1. FGM	95 - 1 Fga	VORT. PCT.			IA PCT.	FTM	FTA	PCT.	OFF.	DEF.	TOT.	AST.	PF	DQ.	STL.	TO	BLK	PTS	AVG
EAN 3-20	65	1674	312	792	.394	133	376	.354	102	129	.791	28	202	230	HS1. 175	117	ли. 1	49	109	6 6	859	13.2
0-21	69	2156	375	902	.416	163	454	.359	128	142	.901	28	256	284	328	179	Ö	38	156	15	1041	15.1
ОТ	134	3830	687	1694	.406	296	830	.357	230	271	.849	56	458	514	503	296	1	87	265	21	1900	14.2
ONY	WHI	TE - E	i-2, 17	70 - 1	ENNE	SSEL																
EAR	GP .	MIN	FGM	FGA		3FG		PCT.			PCT.		DEF.	TOT.	AST.	PF	DQ.	STL.	TO	BLK	PTS	AVG
7-88	2	2	0	0	-	0	0	-	0	0	-	0	0	0	0	0	0	0	0	0	0	0.0
		WIG						_					255		***		-	07/		B	070	****
'EAR 13-84	GP 82	MIN 2123	FGM 399	FGA 890	<i>PCT.</i> .448	3FG		PCT. .241			PC1. .742	OFF. 138	DEF. 190	TOT. 328	AST. 187	PF 278	DQ. 8	STL. 106	70 139	BLK	PTS 1018	AVG 12.4
J-04	02	2123	อชช	090	.440	1	28	.241	213	201	.142	100	190	328	107	2/0	Ö	IUD	138	11	IUIÖ	12.4
		URN -									00-	055	0.55	TO-	407	05		OT.	TC	DI.	DTO	81/2
'EAR 7-68	GP 3	MIN 26	FGM 5	FGA 9	<i>PCT.</i> .556	3FG	3FGA	PCT.		FTA 4	РСТ. .250	OFF.	DEF.	тот. 10	AST. 2	PF 4	DQ. O	STL.	TO	BLK	PTS	AVG 3.7
38-69	4	14	3	8	.375	-	-		1	4	.250		-	3	1	1	0	-		-	7	1.8
10-08 10T	7	40	8 8	17	.3/0	-	-	-	2	8	.250	-		13	3	5	0				18	2.6
									-	٠	1200				٠	٠	·					2.10
SUBE Ear	SY WI GP	LKER MIN	SUN - FGM	- 6-6, FGA	195 PCT.			PCT.	ETM	ETA	PCT.	OFF	DEF.	TOT.	AST.	PF	DQ.	STL.	TO	BLK	PTS	AVG
0-81		2238	330	715	.462	1		.100	137		.840	86	196	282	272	170	0	102	175	23	798	10.0
AME	S WI	LKES	- 6-7	. 200	- UC	LA																
EAR	GP	MIN	FGM	FGA	PCT.			PCT.	FTM		PCT.	OFF.	DEF.	TOT.	AST.	PF	DQ.	STL.	TO	BLK	PTS	AVG
0-81	48	540	85	184	.462	0		.000	29	42	.690	36	60	96	30	86	0	25	34	12	199	4.1
1-82 TOT	57 105	862 1402	128 213	266 450	.481 .473	0 0		.000 .000	58 87	80 122	.725 .713	62 98	97 157	159 255	64 94	112 198	0 0	30 55	62 96	18 30	314 513	5.5 4.9
UI.	103	1402	213	730	.7/3	U		.000	01	ILL	.113	30	131	233	37	130	U	33	30	30	313	7.3
			_										ARIZO		407	05	20	OTI	T0	D1.1/	070	****
EAR 6-97	GP 9	MIN 138	FGM 26	FGA 63	.413	3FG	<i>31-ыА</i> ()	PUI.	<i>FIM</i>	FIA	РСТ. .733	UFF. 14	DEF. 19	33	AST. 12	PF 20	DQ. O	STL. 3	TO	BLK 5	PTS 63	AVG 7.0
U-0 <i>1</i>	J	100	20	UJ	.410	U	U	-	"	IU	./ 00	14	IÜ	JJ	IZ	20	U	J	"	U	UU	7.0
		LLIAN									207		255		***		-	071			070	****
/EAR 12-93	GP 35	MIN 242	FGM 31	FGA 85	.365	3FG		<i>PCT.</i> .333	18	22	PCT. .818	OFF. 19	DEF. 12	TOT. 31	AST. 23	PF 24	DQ.	STL. 4	TO	BLK 2	PTS 81	AVG 2.3
12-00	JU	242	JI	UU	.000		J	.UUU	10	22	.010	10	IL	JI	20	24	U	4	"	۷	UI	۷.۵
	IK WI GP	LLIAI						DOT	FT.14		007	055	0.55	TO T	407	05	20	OTI	T0	D1.1/	070	****
		MIN 71	FGM 3	FGA 20	.150	3FG		PCT. .000	rim -	ria	PUI.	OFF. 2	DEF. 4	тот. 6	AST.	PF 9	DQ.	STL. 2	TO	BLK 3	PTS	AVG 0.7
EAR												_		-		_	-	_	_	_	_	
YEAR 14-05	9		- 16-7																			
YEAR 14-05 IAY V	 9 VILLI	AMS .			PCT.	3FG		PCT.			PCT.		DEF.	TOT.	AST.	PF	DQ.	STL.	TO	BLK	PTS	AVG
YEAR 14-05 1 Ay YEAR	9 VILLI GP	MIN	FGM	FGA	000		202	.322	103	161	.640	27	168	195	350	179	1	86	171	17	714	9.5
EAR 4-05 Ay V EAR	 9 VILLI			FGA 685	.399	65																
'EAR 14-05 'Ay N 'EAR 12-03	9 VILLI GP 75	MIN	FGM 273	685				OWN														
YEAR 14-05 1 AY W YEAR 12-03 1 ERO YEAR	YILLIA GP 75 ME W GP	MIN 1961 VILLIA MIN	FGM 273 MS - FGM	685 6-9, FGA	230 - PCT.	- GEO 3FG	RGE1 3FGA	PCT.	FTM		<i>PCT.</i>		DEF.			PF	DQ.	STL.	TO	BLK		AVG
EAR 4-05 AY N EAR 2-03 ERO EAR 3-04	9 VILLI GP 75 ME W GP 53	MIN 1961 //LLIA MIN 1230	FGM 273 MS - FGM 130	685 6-9, FGA 279	230 - PCT. .466	GEO 3FG	RGE1 3FGA	PCT. .000	FTM 85	FTA 126	РСТ. .675	OFF. 142	DEF. 205	TOT. 347	AST. 61	PF 104	DQ. O	STL. 71	70 51	BLK 5	PTS 345	
YEAR 14-05 1AY W YEAR 12-03 1ERO YEAR 13-04	YILLI GP 75 ME W GP 53	MIN 1961 TILLIA MIN 1230	FGM 273 MS - FGM 130	685 6-9, FGA 279 - 6-7,	230 - PCT. .466	- GEO 3FG 0	RGE1 3FGA 7 RIDA	<i>PCT.</i> .000 <i>STA</i> 1	<i>FTM</i> 85 E	126	.675	142	205	347	61	104	0	71	51	5	345	6.5
VEAR 04-05 VEAR 02-03 VEAR 03-04 PATR VEAR	9 VILLI GP 75 ME W GP 53 PICK I	MIN 1961 TILLIA MIN 1230 VILLIA MIN	FGM 273 MS - FGM 130 FGM	685 6-9, FGA 279 - 6-7, FGA	230 · PCT466	- GEO 3FG 0 - FLO	RGE1 3FGA 7 RIDA 3FGA	PCT. .000 STA1 PCT.	FTM 85 TE FTM	126 <i>FTA</i>	.675 <i>PCT.</i>	142 OFF.	205 DEF.	347 TOT.	61 AST.	104 PF	DQ.	71 STL.	51 70	5 <i>BLK</i>	345 <i>PTS</i>	6.5
VEAR 14-05 1AY V VEAR 12-03 1ERO VEAR 13-04 PATR VEAR 20-21	9 VILLII GP 75 ME W 6P 53 PICK I GP 71	MIN 1961 (ILLIA MIN 1230 (VILLIA MIN 1983	FGM 273 MS - FGM 130 AMS - FGM 255	685 6-9, FGA 279 - 6-7, FGA 528	230 · PCT466 215 · PCT483	- GEO 3FG 0 - FLO 3FG 54	RGE1 3FGA 7 RIDA 3FGA 138	PCT. .000 STA1 PCT. .391	FTM 85 FTM 91	126 FTA 125	.675 PCT. .728	142 OFF. 66	205 DEF. 261	347 707. 327	61 AST. 99	104 PF 126	DQ. 0	71 STL. 64	51 70 98	5 BLK 46	345 PTS 655	6.5 AV6 9.2
VEAR 04-05 1/A Y V VEAR 02-03 1/ERO VEAR 03-04	9 VILLII GP 75 ME W GP 53 PICK I GP 71 17	MIN 1961 TILLIA MIN 1230 VILLIA MIN	FGM 273 MS - FGM 130 FGM	685 6-9, FGA 279 - 6-7, FGA	230 · PCT466	- GEO 3FG 0 - FLO	RGE1 3FGA 7 RIDA 3FGA 138 29	PCT. .000 STA1 PCT.	FTM 85 TE FTM 91 30	126 <i>FTA</i>	.675 PCT. .728 .732	142 OFF.	205 DEF.	347 TOT.	61 AST.	104 PF	DQ.	71 STL.	51 70	5 <i>BLK</i>	345 <i>PTS</i>	AVG 6.5 AVG 9.2 9.0 9.2

ALL-TIME ROSTER WITH STATISTICS

1482 68 680 83 712 483 0 3 0.00 48 74 643 90 157 247 50 122 0 13 35 36 242 53 3944 38 683 116 285 483 1 5 200 60 88 512 68 112 18 33 112 1 18 55 73 66 422 53 3949 38 683 114 238 483 1 5 200 60 88 512 68 112 18 33 112 1 18 55 73 66 422 53 3940 38 683 114 238 483 1 5 200 60 88 512 68 112 18 33 112 1 18 55 73 66 422 28 73 DEDRIC WILLOUGHBY - G-3, 185 - NEW ORLEANS; 10WA STATE EAR	'EAR	GP	MIN	FGM	FGA	<mark>?30 -</mark> PCT.	3FG		PCT.	FTM	FTA	PCT.	OFF.	DEF.	TOT.	AST.	PF	DQ.	STL.	TO	BLK	PTS	AVG.
2-83 J. 1 1989 186	90-91	51	337	53	104	.510	1	2	.500	20	28	.714	42	56	98	16	51	Ö	12	23	13	127	2.5
3.934 8 638 114 236 483 1	91-92	63	690	83	172	.483	0	3	.000	48	74	.649	90	157	247	50	122	0	13	35	36	214	3.4
## PATT 223 3034 416 868 479 2 17 118 218 326 669 378 608 977 173 515 4 96 175 15 10 52 4.7	92-93							,															
Color Colo																							
EAR OF MIN FOM FGA PCT. 3FG 3FGA PCT. FTM FTA PCT. 0FF. DEF. 10T. AST. PF DQ. STL TO BLK PTS AVE. PS DQ. BY DATE OF DEF. DEF. DEF. TOT. AST. PF DQ. STL TO BLK PTS AVE. PS DQ. BY DATE OF DEF. DEF. DEF. TOT. AST. PF DQ. STL TO BLK PTS AVE. PS DQ. BY DATE OF DEF. DEF. DEF. DEF. DEF. DEF. DEF. DEF	UI	223	3034	416	868	.4/9	2	1/	.118	218	326	.669	369	608	9//	1/3	515	4	96	1/5	136	1052	4./
9-00 25 508 61 179 341 29 98 296 39 51 765 11 40 51 66 32 0 23 37 2 190 7.8 \$\begin{align*} Piles by the polyment of th	DEDR	RIC W	ILLOU	IGHB	Y - 6-	3, 18	5 - N	EW OI	RLEA	NS; l	OWA	STA	TE										
Color Colo	YEAR																						AVG.
EAR 6P MIN FGM F6A PCT. 3F6 3F6A PCT. FTM FTA PCT. 0FF. DEF. 10T. AST. PF DQ. STL. 70 BLK PTS AVE. 17 BLK PTS AVE. 18 BLA VES B. 733 BB 34 S2 36 54 1 22 - 1 276 58 58 576 58 58 656 197 489 AU3 43 58 97 741 32 62 94 51 22 - 1 276 58 58 570 10 66 1281 312 714 .437 89 116 .767 50 96 146 88 150 2 47 - 3 713 6.7 EEDRGE WILSON - 6-8, 230 - CINCINNATI EAR 6P MIN F6M F6A PCT. 3F6 3F6A PCT. FTM FTA PCT. 0FF. DEF. 10T. AST. PF DQ. STL. 70 BLK PTS AVE. 18 BLA VES BB 2 2 2 2 2 2 2 2 2 2 2 2 2 2 2 2 2 2	39-00	25	508	61	179	.341	29	98	.296	39	51	.765	11	40	51	66	32	0	23	37	2	190	7.6
## A-75	BOB I	WILS	ON -	6-3, 1	75 - I	WICHI	TA S	TATE															
Second S	YEAR						3FG	3FGA	PCT.											TO			
Color Colo	74-75						-	-	-											-			
REORGE WILSON - 6-8, 230 - CINCINNATI REAR GP MIN FGM FGA PCT. 3FG 3FGA PCT. FTM FTA PCT. 0FF. DEF. TOT. AST. PF DQ. STL TO BLK PTS AVG. B-89 2 2 0 0 - 0 0 0 0 0 0 0 0 0 0 0 0 0 0 0	75-76						-	-	-											-			
EAR 6P MIN F6M F6A PCT. 3F6 3F6A PCT. FTM FTA PCT. 0FF. DEF. TOT. AST. PF DQ. STL TO BLK PTS AVG. 6-67 43 448 77 193 399 45 70 843 163 15 73 0 199 46 DAVID WOOD - 6-9, 230 - NEVADA-RENO EAR 6P MIN F6M F6A PCT. 3F6 3F6A PCT. FTM FTA PCT. 0FF. DEF. TOT. AST. PF DQ. STL TO BLK PTS AVG. 6-89 2 2 0 0 0 - 0 0 0 - 0 0 0 0 0 0 0 0 0 0	IUI	IUG	1281	312	/14	.43/	-	•	-	89	IIb	./6/	50	96	146	88	150	Z	4/	-	J	/13	b./
8-67 43 448 77 193 399 45 70 643 163 15 73 0 199 4.6 **DAVID WOOD - 6-9, 230 - NEVADA-RENO*** **EAR					-,																		
Color Colo	YEAR GG G7						3FG	3FGA	PCT.				OFF.	DEF.					STL.	TO	BLK		
EAR GP MIN FEM FGA PCT. 3FG 3FGA PCT. FTM FTA PCT. 0FF. DEF. TOT. AST. PF DQ. STL TO BLK PTS AVG. 8-89 2 2 0 0 0 - 0 0 0 - 0 0 0 0 0 0 0 0 0 0	u0-0/	43	440	11	เชฮ	.088	-	-	-	40	/U	.040	-	•	103	10	/3	U	-	-	-	ເປປ	4.0
8-89 2 2 0 0 0 - 0 0 0 - 0 0 0 - 0 0 0 0 0 0				,-		NEVA																	
REAR 6P MIN F6N F6A PCT. 3F6 3F6A PCT. FTN FTA PCT. 0FF. DEF. TOT. AST. PF DQ. STL. TO BLK PTS AVG. 548 G. 394 G.	YEAR					PCT.			PCT.			PCT.											
EAR GP MIN FGN FGA PCT. 3FG 3FGA PCT. FTN FTA PCT. 0FF. DEF. TOT. AST. PF DQ. STL TO BLK PTS AVG. 1-82 TO 1-82	88-89	2	Z	U	U	-	U	U	-	U	U	-	U	U	U	U	U	U	U	U	U	U	U.U
1-82	ORLA	NDO	WOO	LRIDG	iE - 6	-9, 21	15 - N	IOTRE	E DAI	WE													
2-83 57 1627 361 622 580 0 3 0.00 217 340 638 122 176 298 97 177 1 38 157 44 399 165 3-944 75 2544 570 1086 525 1 2 500 303 424 715 130 239 389 136 253 6 71 188 60 1444 193 165 70 126 70 126 554 0 5 0.00 409 521 785 158 277 435 135 185 0 58 71 83 167 22 95-86 70 2248 540 1090 495 4 23 174 384 462 788 150 200 350 213 186 2 49 174 47 1448 20.7 0T 354 10423 2352 4417 .532 5 36 .139 1437 1953 .736 642 1037 1679 662 953 10 239 804 213 6146 17.4 134 10.9 10.9 10.9 10.9 10.9 10.9 10.9 10.9	YEAR																						
3-94 75 2544 570 1086 525 1 2 500 303 424 715 130 239 389 136 253 6 71 188 60 1444 19.3 4-95 77 2816 679 1225 554 0 5 5.000 409 521 785 186 277 435 135 185 0 58 178 38 1767 22.9 566 70 2248 540 1090 495 4 23 714 364 482 788 150 200 350 213 186 2 49 174 47 1448 20.7 57 354 10423 2352 4417 .532 5 36 .139 1437 1953 .736 642 1037 1679 662 953 10 239 804 213 6146 17.4 SAM WORTHEN - 6-5, 195 - MARQUETTE EAR GP MIN FGM FGA PCI. 3FG 3FGA PCI. FIN FTA PCI. 0FF. DEF. 101. ASI. PF DQ. STL. 70 BLK PTS AVG. 6-91 64 945 95 192 495 0 4 000 45 60 .750 22 93 115 115 115 0 57 91 6 235 3.7 PERRY YOUNG - 6-5, 210 - VIRGINIA TECH EAR GP MIN FGM FGA PCI. 3FG 3FGA PCI. FIN FTA PCI. 0FF. DEF. 101. ASI. PF DQ. STL. 70 BLK PTS AVG. 6-97 5 20 2 4 .500 0 0 - 1 1 0 3 0 1 1 0 5 10 THADDEUS YOUNG - 6-8, 235 - GEORGIA TECH EAR GP MIN FGM FGA PCI. 3FG 3FGA PCI. FIN FTA PCI. 0FF. DEF. 101. ASI. PF DQ. STL. 70 BLK PTS AVG. 6-97 5 20 2 4 .500 0 0 - 1 1 0 3 0 1 1 0 5 10 THADDEUS YOUNG - 6-8, 235 - GEORGIA TECH EAR GP MIN FGM FGA PCI. 3FG 3FGA PCI. FIN FTA PCI. 0FF. DEF. 101. ASI. PF DQ. STL. 70 BLK PTS AVG. 6-97 132 3243 639 639 .506 91 267 .341 113 8628 169 255 423 291 152 1 74 137 40 823 121 PAUL ZIPSER - 6-8, 226 - GERMANY EAR GP MIN FGM FGA PCI. 3FG 3FGA PCI. FIN FTA PCI. 0FF. DEF. 101. ASI. PF DQ. STL. 70 BLK PTS AVG. 6-97 132 3243 639 639 .506 91 267 .341 113 185 .611 262 476 738 408 286 2 166 239 63 1482 11.2 PAUL ZIPSER - 6-8, 226 - GERMANY EAR GP MIN FGM FGA PCI. 3FG 3FGA PCI. FIN FTA PCI. 0FF. DEF. 101. ASI. PF DQ. STL. 70 BLK PTS AVG. 6-97 15 10 10 10 10 10 10 10 10 10 10 10 10 10	81-82																						
4-85 77 2816 679 1225 5.54 0 0 5 0.00 409 521 7.85 158 277 435 135 185 0 58 178 38 1767 22.9 5-86 70 2248 540 1090 445 4 23 .774 364 462 7.88 150 200 350 213 186 2 49 174 47 1448 20.7 0T 354 10423 2352 4417 .532 5 36 .139 1437 1953 .736 642 1037 1679 662 953 10 239 804 213 6146 17.4 SAM WORTHEN - 6-5, 195 - MARQUETTE EAR GP MIN FGM FGA PCT. 3F6 3F6A PCT. FTM FTA PCT. 0FF. DEF. T0T. AST. PF DQ. STL. T0 BLK PTS AVG. 6-87 5 20 2 4 500 0 0 0 0 - 1 2 500 0 1 1 1 0 3 0 1 1 1 0 5 10 THADDEUS YOUNG - 6-8, 235 - GEORGIA TECH EAR GP MIN FGM FGA PCT. 3F6 3F6A PCT. FTM FTA PCT. 0FF. DEF. T0T. AST. PF DQ. STL. T0 BLK PTS AVG. 6-87 5 20 2 4 500 0 0 0 0 - 1 2 500 0 1 1 1 0 3 0 1 1 1 0 2 3 0 1 1 1 0 5 10 THADDEUS YOUNG - 6-8, 235 - GEORGIA TECH EAR GP MIN FGM FGA PCT. 3F6 3F6A PCT. FTM FTA PCT. 0FF. DEF. T0T. AST. PF DQ. STL. T0 BLK PTS AVG. 6-87 5 20 2 4 500 0 0 0 0 0 0 0 0 0 0 0 0 0 0 0 0 0							-	-															
5-86 70 2248 540 1090 .495 4 23 .174 364 462 .788 150 200 350 213 186 2 49 174 47 1448 20.7 354 10423 2352 4417 .532 5 36 .139 1437 1953 .736 642 1037 1679 662 953 10 239 804 213 6146 17.4 SAM WORTHEN - 6-5, 195 - MARQUETTE EAR								_															
07 354 10423 2352 4417 .532 5 36 .139 1437 1953 .736 642 1037 1679 662 953 10 239 804 213 6146 17.4 SAM WORTHEN - 6-5, 195 - MARQUETTE	85-86																	-					
EAR GP MIN FGM FGA PCT. 3FG 3FGA PCT. FTM FTA PCT. 0FF. DEF. TOT. AST. PF DQ. STL TO BLK PTS AVG. 0-81 64 945 95 192 495 0 4 4.000 45 60 750 22 93 115 115 115 115 10 57 91 6 235 3.7 PERRY YOUNG - 6-5, 210 - VIRGINIA TECH EAR GP MIN FGM FGA PCT. 3FG 3FGA PCT. FTM FTA PCT. 0FF. DEF. TOT. AST. PF DQ. STL TO BLK PTS AVG. 0-81 1 1 0 5 1.0 THADDEUS YOUNG - 6-8, 235 - GEORGIA TECH EAR GP MIN FGM FGA PCT. 3FG 3FGA PCT. FTM FTA PCT. 0FF. DEF. TOT. AST. PF DQ. STL TO BLK PTS AVG. 0-92 0 64 1591 269 607 448 73 222 356 42 72 583 94 221 315 117 134 1 92 102 23 659 10.3 121 132 3243 639 639 .506 91 267 .341 113 185 .611 262 476 738 408 286 2 166 239 63 1482 11.2 PAUL ZIPSER - 6-8, 226 - GERMANY EAR GP MIN FGM FGA PCT. 3FG 3FGA PCT. FTM FTA PCT. 0FF. DEF. TOT. AST. PF DQ. STL TO BLK PTS AVG. 0-92 0 10 10 125 38 408 286 2 166 239 63 1482 11.2 PAUL ZIPSER - 6-8, 226 - GERMANY EAR GP MIN FGM FGA PCT. 3FG 3FGA PCT. FTM FTA PCT. 0FF. DEF. TOT. AST. PF DQ. STL TO BLK PTS AVG. 0-92 0 10 10 125 38 10 10 10 125 38 10 10 10 125 38 10 10 10 125 38 10 10 10 125 38 10 10 10 125 38 10 10 10 125 38 10 10 10 125 38 10 10 10 125 38 10 10 10 125 38 10 10 10 125 38 10 10 10 125 38 10 10 10 125 38 10 10 10 10 10 10 10 10 10 10 10 10 10	TOT																						
EAR GP MIN FGM FGA PCT. 3FG 3FGA PCT. FTM FTA PCT. 0FF. DEF. TOT. AST. PF DQ. STL TO BLK PTS AVG. 0-81 64 945 95 192 495 0 4 4.000 45 60 750 22 93 115 115 115 115 10 57 91 6 235 3.7 PERRY YOUNG - 6-5, 210 - VIRGINIA TECH EAR GP MIN FGM FGA PCT. 3FG 3FGA PCT. FTM FTA PCT. 0FF. DEF. TOT. AST. PF DQ. STL TO BLK PTS AVG. 0-81 1 1 0 5 1.0 THADDEUS YOUNG - 6-8, 235 - GEORGIA TECH EAR GP MIN FGM FGA PCT. 3FG 3FGA PCT. FTM FTA PCT. 0FF. DEF. TOT. AST. PF DQ. STL TO BLK PTS AVG. 0-92 0 64 1591 269 607 448 73 222 356 42 72 583 94 221 315 117 134 1 92 102 23 659 10.3 121 132 3243 639 639 .506 91 267 .341 113 185 .611 262 476 738 408 286 2 166 239 63 1482 11.2 PAUL ZIPSER - 6-8, 226 - GERMANY EAR GP MIN FGM FGA PCT. 3FG 3FGA PCT. FTM FTA PCT. 0FF. DEF. TOT. AST. PF DQ. STL TO BLK PTS AVG. 0-92 0 10 10 125 38 408 286 2 166 239 63 1482 11.2 PAUL ZIPSER - 6-8, 226 - GERMANY EAR GP MIN FGM FGA PCT. 3FG 3FGA PCT. FTM FTA PCT. 0FF. DEF. TOT. AST. PF DQ. STL TO BLK PTS AVG. 0-92 0 10 10 125 38 10 10 10 125 38 10 10 10 125 38 10 10 10 125 38 10 10 10 125 38 10 10 10 125 38 10 10 10 125 38 10 10 10 125 38 10 10 10 125 38 10 10 10 125 38 10 10 10 125 38 10 10 10 125 38 10 10 10 125 38 10 10 10 10 10 10 10 10 10 10 10 10 10	SAM	WNR	THFN	- 6-5	. 195	- MA	RNIIA	TTF															
PERRY YOUNG - 6-5, 210 - VIRGINIA TECH EAR GP MIN FGM FGA PCT. 3FG 3FGA PCT. FTM FTA PCT. 0FF. DEF. TOT. AST. PF DQ. STL. TO BLK PTS AVG. FAMILY FOR FGA PCT. 3FG 3FGA PCT. FTM FTA PCT. 0FF. DEF. TOT. AST. PF DQ. STL. TO BLK PTS AVG. FAMILY FOR FGA PCT. 3FG 3FGA PCT. FTM FTA PCT. 0FF. DEF. TOT. AST. PF DQ. STL. TO BLK PTS AVG. FAMILY FOR FGA PCT. 3FG 3FGA PCT. FTM FTA PCT. 0FF. DEF. TOT. AST. PF DQ. STL. TO BLK PTS AVG. FAMILY FOR FGA PCT. 3FG 3FGA PCT. FTM FTA PCT. 0FF. DEF. TOT. AST. PF DQ. STL. TO BLK PTS AVG. FAMILY FOR FGA PCT. 3FG 3FGA PCT. FTM FTA PCT. 0FF. DEF. TOT. AST. PF DQ. STL. TO BLK PTS AVG. FAMILY FOR FGA PCT. 3FG 3FGA PCT. FTM FTA PCT. 0FF. DEF. TOT. AST. PF DQ. STL. TO BLK PTS AVG. FAMILY FOR FGA PCT. 3FG 3FGA PCT. FTM FTA PCT. 0FF. DEF. TOT. AST. PF DQ. STL. TO BLK PTS AVG. FAMILY FOR FGA PCT. 3FG 3FGA PCT. FTM FTA PCT. 0FF. DEF. TOT. AST. PF DQ. STL. TO BLK PTS AVG. FAMILY FOR FGA PCT. 3FG 3FGA PCT. FTM FTA PCT. 0FF. DEF. TOT. AST. PF DQ. STL. TO BLK PTS AVG. FAMILY FOR FGA PCT. 3FG 3FGA PCT. FTM FTA PCT. 0FF. DEF. TOT. AST. PF DQ. STL. TO BLK PTS AVG. FAMILY FOR FGA PCT. 3FG 3FGA PCT. FTM FTA PCT. 0FF. DEF. TOT. AST. PF DQ. STL. TO BLK PTS AVG. FAMILY FOR FGA PCT. 3FG 3FGA PCT. FTM FTA PCT. 0FF. DEF. TOT. AST. PF DQ. STL. TO BLK PTS AVG. FAMILY FOR FGA PCT. 3FG 3FGA PCT. FTM FTA PCT. 0FF. DEF. TOT. AST. PF DQ. STL. TO BLK PTS AVG. FAMILY FOR FGA PCT. 3FG 3FGA PCT. FTM FTA PCT. 0FF. DEF. TOT. AST. PF DQ. STL. TO BLK PTS AVG. FAMILY FOR FGA PCT. 3FG 3FGA PCT. FTM FTA PCT. 0FF. DEF. TOT. AST. PF DQ. STL. TO BLK PTS AVG. FAMILY FOR FGA PCT. 3FG 3FGA PCT. 5FTM FTA PCT. 0FF. DEF. TOT. AST. PF DQ. STL. TO BLK PTS AVG. FAMILY FOR FGA PCT. 3FG 3FGA PCT. 5FTM FTA PCT. 0FF. DEF. TOT. AST. PF DQ. STL. TO BLK PTS AVG. FAMILY FOR FGA PCT. 3FG 3FGA PCT. 5FTM FTA PCT. 0FF. DEF. TOT. AST. PF DQ. STL. TO BLK PTS AVG. FAMILY FOR FGA PCT. 3FG 3FGA PCT. 5FTM FTA PCT. 0FF. DEF. TOT. AST. PF DQ. STL. TO BLK PTS AVG. FAMILY FOR FGA PCT. 3FG 3FGA PCT. 5FTM FTA PCT. 0FF. DEF.	YEAR	GP	MIN	FGM	FGA	PCT.	3FG	3FGA															
EAR GP MIN FGM FGA PCT. 3FG 3FGA PCT. FTM FTA PCT. 0FF. DEF. TOT. AST. PF DQ. STL. TO BLK PTS AVG. 6-87 5 20 2 4 5.00 0 0 - 1 2 5.00 0 1 1 1 0 3 0 1 1 0 5 1.0 THADDEUS YOUNG - 6-8, 235 - GEORGIA TECH EAR GP MIN FGM FGA PCT. 3FG 3FGA PCT. FTM FTA PCT. 0FF. DEF. TOT. AST. PF DQ. STL. TO BLK PTS AVG. 9-20 64 1591 269 607 448 73 222 356 42 72 563 94 221 315 117 134 1 92 102 23 659 10.3 10-21 68 1652 370 662 559 12 45 267 71 113 628 168 255 423 291 152 1 74 137 40 823 12.1 OT 132 3243 639 639 .506 91 267 .341 113 185 .611 262 476 738 408 286 2 166 239 63 1482 11.2 PAUL ZIPSER - 6-8, 226 - GERMANY EAR GP MIN FGM FGA PCT. 3FG 3FGA PCT. FTM FTA PCT. 0FF. DEF. TOT. AST. PF DQ. STL. TO BLK PTS AVG. 9-10 11 11 11 11 11 11 11 11 11 11 11 11 1	80-81	64	945	95	192	.495	0	4	.000	45	60	.750	22	93	115	115	115	0	57	91	6	235	3.7
6-87 5 20 2 4 5.00 0 0 0 - 1 2 5.00 0 1 1 0 3 0 1 1 0 5 10 **THADDEUS YOUNG - 6-8, 235 - GEORGIA TECH** **EAR GP MIN FGM FGA PCT. 3FG 3FGA PCT. FTM FTA PCT. 0FF. DEF. TOT. AST. PF DQ. STL. TO BLK PTS AVG. 0-20 68 1652 370 662 5.59 12 45 267 71 113 1628 168 255 423 291 152 1 74 137 40 823 121 **OT 132 3243 639 639 .506 91 267 .341 113 185 .611 262 476 738 408 286 2 166 239 63 1482 11.2 **PAUL ZIPSER - 6-8, 226 - GERMANY** **EAR GP MIN FGM FGA PCT. 3FG 3FGA PCT. FTM FTA PCT. 0FF. DEF. TOT. AST. PF DQ. STL. TO BLK PTS AVG. 0-20 11.2 **PAUL ZIPSER - 6-8, 226 - GERMANY** **EAR GP MIN FGM FGA PCT. 3FG 3FGA PCT. FTM FTA PCT. 0FF. DEF. TOT. AST. PF DQ. STL. TO BLK PTS AVG. 0-20 11.2 **AUL ZIPSER - 6-8, 226 - GERMANY** **EAR GP MIN FGM FGA PCT. 3FG 3FGA PCT. FTM FTA PCT. 0FF. DEF. TOT. AST. PF DQ. STL. TO BLK PTS AVG. 0-20 11.2 **AUL ZIPSER - 6-8, 226 - GERMANY** **EAR GP MIN FGM FGA PCT. 3FG 3FGA PCT. FTM FTA PCT. 0FF. DEF. TOT. AST. PF DQ. STL. TO BLK PTS AVG. 0-20 11.2 **AUL ZIPSER - 6-8, 226 - GERMANY** **EAR GP MIN FGM FGA PCT. 3FG 3FGA PCT. FTM FTA PCT. 0FF. DEF. TOT. AST. PF DQ. STL. TO BLK PTS AVG. 0-20 11.2 **AUL ZIPSER - 6-8, 226 - GERMANY** **EAR GP MIN FGM FGA PCT. 3FG 3FGA PCT. FTM FTA PCT. 0FF. DEF. TOT. AST. PF DQ. STL. TO BLK PTS AVG. 0-20 11.2 **EAR GP MIN FGM FGA PCT. 3FG 3FGA PCT. FTM FTA PCT. 0FF. DEF. TOT. AST. PF DQ. STL. TO BLK PTS AVG. 0-20 11.2 **EAR GP MIN FGM FGA PCT. 3FG 3FGA PCT. FTM FTA PCT. 0FF. DEF. TOT. AST. PF DQ. STL. TO BLK PTS AVG. 0-20 11.2 **EAR GP MIN FGM FGA PCT. 3FG 3FGA PCT. FTM FTA PCT. 0FF. DEF. TOT. AST. PF DQ. STL. TO BLK PTS AVG. 0-20 11.2 **EAR GP MIN FGM FGA PCT. 3FG 3FGA PCT. FTM FTA PCT. 0FF. DEF. TOT. AST. PF DQ. STL. TO BLK PTS AVG. 0-20 11.2 **EAR GP MIN FGM FGA PCT. 3FG 3FGA PCT. FTM FTA PCT. 0FF. DEF. TOT. AST. PF DQ. STL. TO BLK PTS AVG. 0-20 11.2 **EAR GP MIN FGM FGA PCT. 3FG 3FGA PCT. FTM FTA PCT. 0FF. DEF. TOT. AST. PF DQ. STL. TO BLK PTS AVG. 0-20 11.2 **EAR GP MIN FGM FGA PCT. 3FG 3FGA PCT. FTM FTA PCT. 0FF. DEF. TOT. AST. PF DQ. STL. T	PERR	Y YO	UNG -	- 6-5,	<i>210</i> -	- VIRG	INIA	TECH	1														
THADDEUS YOUNG - 6-8, 235 - GEORGIA TECH EAR GP MIN FGM FGA PCT. 3F6 3F6A PCT. FTM FTA PCT. 0FF. 0EF. TOT. AST. PF DQ. STL TO BLK PTS AVG. 1-20 68 1052 370 682 559 12 45 267 71 113 628 168 255 423 291 152 1 74 137 40 823 121 0T 132 3243 639 .506 91 267 .341 113 185 .611 262 476 738 408 286 2 166 239 63 1482 11.2 PAUL ZIPSER - 6-8, 226 - GERMANY EAR GP MIN FGM FGA PCT. 3F6 3F6A PCT. FTM FTA PCT. 0FF. DEF. TOT. AST. PF DQ. STL TO BLK PTS AVG. 3-14 14 14 15 15 16 14 15 16 14 15 16 16 240 5.5 16 18 18 18 18 18 18 18 18 18 18 18 18 18	YEAR								PCT.	FTM				DEF.	TOT.				STL.	TO			
EAR GP MIN FGN FGA PCT. 3FG 3FGA PCT. FTN FTA PCT. 0FF. DEF. TOT. AST. PF DQ. STL TO BLK PTS AVG. 3-20 64 1591 269 607 448 73 222 356 42 72 563 94 221 315 117 134 1 92 102 23 659 10.3 0-21 68 1652 370 662 559 12 45 267 71 113 628 168 255 423 291 152 1 74 137 40 823 12.1 OT 132 3243 639 639 .506 91 267 .341 113 185 .611 262 476 738 408 286 2 166 239 63 1482 11.2 PAUL ZIPSER - 6-8, 226 - GERMANY EAR GP MIN FGN FGA PCT. 3FG 3FGA PCT. FTN FTA PCT. 0FF. DEF. TOT. AST. PF DQ. STL TO BLK PTS AVG. 3-17 44 843 88 221 398 33 99 333 31 40 .775 15 110 125 36 78 0 15 40 16 240 5.5 1-18 54 823 81 234 346 37 110 336 19 25 .760 13 118 131 46 86 0 20 43 15 218 4.0	86-87	5	20	2	4	.500	0	0	-	1	2	.500	0	1	1	0	3	0	1	1	0	5	1.0
EAR GP MIN FGN FGA PCT. 3FG 3FGA PCT. FTN FTA PCT. 0FF. DEF. TOT. AST. PF DQ. STL TO BLK PTS AVG. 3-20 64 1591 269 607 448 73 222 356 42 72 563 94 221 315 117 134 1 92 102 23 659 10.3 0-21 68 1652 370 662 559 12 45 267 71 113 628 168 255 423 291 152 1 74 137 40 823 12.1 OT 132 3243 639 639 .506 91 267 .341 113 185 .611 262 476 738 408 286 2 166 239 63 1482 11.2 PAUL ZIPSER - 6-8, 226 - GERMANY EAR GP MIN FGN FGA PCT. 3FG 3FGA PCT. FTN FTA PCT. 0FF. DEF. TOT. AST. PF DQ. STL TO BLK PTS AVG. 3-17 44 843 88 221 398 33 99 333 31 40 .775 15 110 125 36 78 0 15 40 16 240 5.5 1-18 54 823 81 234 346 37 110 336 19 25 .760 13 118 131 46 86 0 20 43 15 218 4.0	THAD	DEUS	s you	ING -	6-8. ž	235 -	GEO	RGIA	TECH	1													
0-21 68 1652 370 662 .559 12 45 267 71 113 .628 168 255 423 291 152 1 74 137 40 823 12.1 OT 132 3243 639 639 .506 91 267 .341 113 185 .611 262 476 738 408 286 2 166 239 63 1482 11.2 PAUL ZIPSER - 6-8, 226 - GERMANY EAR	YEAR	GP	MIN	FGM	FGA	PCT.	3FG	3FGA	PCT.	FTM								-					
0T 132 3243 639 639 .506 91 267 .341 113 185 .611 262 476 738 408 286 2 166 239 63 1482 11.2 PAUL ZIPSER - 6-8, 226 - GERMANY FIRST F	19-20																						
PAUL ZIPSER - 6-8, 226 - GERMANY GERMANY FTM FTA PCT. OFF. DEF. TOT. AST. PF DQ. STL. TO BLK PTS AVG. 3-17 44 843 88 221 .398 33 99 .333 31 40 .775 15 110 125 .36 78 0 15 40 16 .240 .55 3-18 54 823 81 234 .346 37 110 .336 19 25 .760 13 118 131 .46 86 0 20 43 15 .218 4.0	20-21 TOT																						
EAR GP MIN FGN FGA PCT. 3FG 3FGA PCT. FTN FTA PCT. OFF. DEF. TOT. AST. PF DQ. STL TO BLK PTS AVG. 3-17 44 843 88 221 .398 33 99 .333 31 40 .775 15 110 125 36 78 0 15 40 16 240 5.5 4-18 54 823 81 234 .346 37 110 .336 19 25 .760 13 118 131 46 86 0 20 43 15 218 4.0									.341	IIJ	103	.011	202	4/0	730	400	200	2	100	233	UJ	1402	11.2
3-17 44 843 88 221 .398 33 99 .333 31 40 .775 15 110 125 36 78 0 15 40 16 240 5.5 1-18 54 823 81 234 .346 37 110 .336 19 25 .760 13 118 131 46 86 0 20 43 15 218 4.0									DOT	FT 2-	FT#	007	OFF	nrr	707	407	nr.	ne	er.	TC	ייות	DTO	AUC
⁷ -18 54 823 81 234 .346 37 110 .336 19 25 .760 13 118 131 46 86 0 20 43 15 218 4.0																							
		UM	ULU		LUM																		

CONTENTS







RAN

DODGE

In Business For Over 50 Years!

4747 South Pulaski Rd. • Chicago, IL 60632

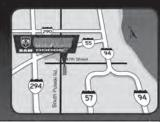
312-620-9795

SERVICE HOURS:

Mon.-Fri. 7:30am to 6:00pm Sat. 8:00am to 4:00pm


SALES HOURS:

Mon.-Fri. 9:00am to 9:00 pm Sat 9:00am to 7:00pm



Visit Us 24/7 Online @: www.midwaydodge.com







NANCY REINSDORF PRESIDENT OF CHICAGO BULLS CHARITIES

Nancy Reinsdorf was named President of Chicago Bulls Charities in April 2012. A Chicago native, she has been actively involved with numerous area nonprofits for more than 20 years. Nancy serves as a Bulls community liaison working closely with charitable organizations, corporate partners, and the Bulls family to identify ways for the team to make a positive impact on the lives of those in need. Under Nancy's leadership, the Chicago Bulls were recognized in 2015 as the inaugural recipient of the ESPN Sports Humanitarian Team of the Year Award. Nancy serves on the University of Chicago Crime Lab Investor's Council which strives to understand and reduce crime and violence in the City of Chicago through government agencies and non-profit organizations. She is a graduate of Roosevelt University. Nancy, and her husband, Michael, have three children and reside in Chicago.



Each season, the Chicago Bulls distribute financial grants through Chicago Bulls Charities to nonprofit organizations that align with the team's commitment to community violence prevention through our four focus areas – Education, Community Investment, Health and Wellness and Opportunity Access. Grants are made through Chicago Bulls Charities and the Chicago Bulls Community Assist Fund, a Robert R. McCormick Foundation Fund, During the 2021-22 season, we supported underserved communities across Chicago through financial donations from our annual grants and fundraising programs.

Chicago Bulls Charities prides itself on enhancing community initiatives across the Chicagoland area with in-kind donations to uplift community events. Whether its providing sporting equipment to a youth program in need, a DJ for a school event or a player appearance to celebrate the achievements of our community leaders, Chicago Bulls Charities is here to strengthen the good work happening throughout the city.

The ability to do this work would not be possible without the generous contributions from our corporate partners, individuals and fundraising initiatives that fund the team's annual grant program. Our engagement in this work is always enhanced by our passionate players who are eager to join us in our efforts to create a better Chicago for all.



CHICAGO BULLS IN THE COMMUNITY

The Chicago Bulls have a strong history of giving back to the community by investing our time, resources, and finances into organizations whose work contributes to community violence prevention through education, community investment, health and wellness, and opportunity access for underserved youth. Chicago Bulls Charities, our team charity, along with the team's Community Relations Department and entire basketball family work to address community needs and give back in the city we are all lucky to call home.

We are committed to uplifting underserved communities across Chicago and using our platform to amplify the civic leaders and initiatives that address our city's most critical issues. Our work is enhanced by the generous contributions of our corporate partners, season ticket holders, fans and fundraising programs. From our executives to our players and everyone in between, the Bulls are dedicated to working toward a more equitable and just Chicago.

FOR MORE INFORMATION, PLEASE VISIT BULLS.COM/COMMUNITY

COMMUNITY PARTNERS & INITIATIVES

During the 2021-22 season, the Bulls supported over 100 nonprofit organizations throughout the Chicagoland area. Thank you to our community partners for their hard work and dedication to social justice.

- * After School All Stars
- * After School Matters
- * Alt Space
- * AMPT: Advancing Nonprofits
- * Amundsen High School
- * Reyond the Rall
- * Big Brothers Big Sisters of Metropolitan
- * Big Shoulders Fund
- * Rlack Kids Predict
- ★ Black Village Foundation
- * Roxville
- * Boys and Girls Clubs of Chicago
- * Braven Chicago
- * Breakthrough
- * Bright Star Community Outreach
- * Broadway Youth Center
- Bronzeville Classical Elementary School
- * Bronzeville Community Garden
- Brown Elementary School
- * Burst Into Books
- ★ Center for Healing and Justice Through Sport
- * Center on Halsted
- CHAMPS Male Mentoring
- Chicago Bulls College Prep
- * Chicago CRED
- * Chicago Hoopbus
- Chicago Park District
- * Chicago Run
- * Chicago Westside Sports
- * CICS Wrightwood Elementary School
- ★ Civic Leadership Foundation
- ★ Clemente Community Academy High School
- * Coffee Hip Hop and Mental Health
- * Collaboraction Theater
- ★ Communities Partnering 4 Peace (CP4P)
- ★ Deneen Elementary
- * Dovetail Project
- * Feather Fist
- * Firehouse Community Art Center
- Forward Momentum Dance
- ★ Galileo Scholastic Academy of Math & Science

- ★ Garfield Park Rite to Wellness Collaborative
- Girl Forward
- Girls Opportunity Alliance
- * Good Kids Mad City
- Grav Matter Experience
- ★ Greater Chicago Food Depository
- * Growsumthin
- Gvrls in the Hood Foundation
- * Haines Flementary School
- * Havt Elementary School
- ★ Herrendorf Family Foundation
- **★** Honest Game
- ★ Hnnk Prnmise
- Humble Design
- Invictus Theator Co.
- I Am A Gentlemen
- * iMentor
- * Infinity High School
- * Kelly High School
- Kenwood High School
- **★** Kids Rank
- * KT's Kids
- La Rabida Children's Hospital
- ★ Laureus Sport for Good Foundation
- LaVillita Basketball
- ★ Lawndale Christian Health Center
- ★ Lawrence Hall
- LEARN Charter School
- * Lindhlom High School
- * Lurie Children's Hospital
- * MAAFA Redemption Project
- ★ Male Mogule Initiative
- Maroon Village
- * Melody Elementary School
- ★ Mercy Home for Boys and Girls
- Mindfulness Leader
- * Mobile Makers Chicago
- * Morgan Park High School
- Mural Movement
- * My Block My Hood My City
- * My Brother's Keeper

- * My Photosynthesis Shop
- ★ New Community Outreach
- Nnah's Arc Enundation
- ★ Notes for Notes
- Anneration Raskethall
- * Pacific Garden Missinn
- ⋆ Pep Rally Takeover
- * Pilsen Food Pantry
- * Praxis Chicago
- ★ Proiect One Ten
- ★ Project Syncere
- * Rush Education and Career Hub
- ★ Save Money Save Life
- ★ Semicolon Bookstore & Gallery
- * Shower Un
- * Solorio High School
- South Shore International High School
- ★ Southside Occupational High School
- * St. Nicholas Cathedral School
- **★** Story Theatre
- Strides for Peace
- Surge Fellowship Chicago
- Swish Oueer Baskethall Club
- * Syneray Foods
- * Territory
- ★ The Academy Group
- ★ The Crib (Night Ministry)
- The Freedom School
- * The Healing Chi
- ★ The Ohama Foundation
- * The Simnle Good
- * The Story Theatre
- Urban Prep Englewood
- **★** Urhan Pren Bronzeville
- ★ Walter Payton High School ★ Whitney M. Young Magnet High School
- * XS Tennis Foundation
- **★** Y.O.U.
- Youth Guidance
- * YWCA

Thank you to our corporate partners for their continued support!



















































parkhub



ORUSH

Uber





XEXXI









CHICAGO BULLS IN THE COMMUNITY









ABOUT NBA CARES

NBA Cares is the league's global social responsibility program that builds on the NBA's mission of addressing important social issues. NBA Cares programs and participants have provided more than **6.2 million hours** of hands-on service and created more than **2,042 places** where kids and families can live, learn or play in communities around the world. Internationally, NBA Cares has created more than **375 places** where kids and families can live, learn or play in 40 countries and territories. NBA Cares works with nationally and internationally recognized youth-serving programs that support education, youth and family development, and health-related causes, including: Boys & Girls Clubs of America, Vera Institute of Justice, Thurgood Marshall College Fund, UNICEF, Special Dlympics. The Jed Foundation. Share Our Strength and GISEN.



CONTENTS



Want to Get Ahead?

Relax. Napleton Fleet Group can handle all of your company's vehicle needs—anywhere in the country. Whether you need to lease or purchase, we have the products, services, and people to get you back on the road in style.

Call us today or visit us at www.napleton.com P.O. Box 5226 Oak Brook, IL 60522-5226 Phone: 630.530.0250 • Fax: 630.530.0562



SCHAUMBURG TOYOTA



Mercedes-Benz of St. Charles

SPRINTER of St. Charles



www.ResnickAutoGroup.com



Proud Supporter of the Chicago Bulls.



Fletcher Jones Chicago









Fletcher Jones Mercedes-Benz 1520 W. North Avenue Chicago, IL 60642

Fletcher Jones Honda 1100 North Clark Street Chicago, IL 60610

Fletcher Jones Audi 1111 North Clark St. Chicago, IL 60610

Fletcher Jones Volkswagen 1111 N Clark St Chicago, IL 60610

888-713-2885 | FJChicago.com

2022-23

SHIBILIE



OCTOBER 2022



DECEMBER 2022



FEBRUARY 2023



APRIL 2023



NOVEMBER 2022

s	м	T	w	т	F	s
		BKN 1 6:30	CHA ² 6:30	3	BOS 4 6:30 ESPN	5
TOR 6 5:00	TOR 7	8	NOP 9	10	11	12
DEN 13 7:00	14	15	NOP 16 7:00	17	ORL 18 7:00	19
20	BOS 21	22	MIL 23 7:00	24	OKC ²⁵	26
27	UTA ²⁸	29	PHX ³⁰ 9:00			

JANUARY 2023

8 9E						
S	М		w			S
	1 CLE 2	3	BKN 4	5	PHI 6 6:30	UTA 7
	BOS 9	10	WAS 11	12	OKC 13	14
GSW ¹	16	17	18	DET 19 2:00	20	21
2	ATL 23	IND 24 6:00	25	CHA ²⁶ 6:30 TNT	27	ORL 28 6:00
2	9 30	LAC 31				

MARCH 2023

s	м	-	w	.		s
	ij.		DET 1	2	PHX 3	4
IND 5	6	7	DEN 8	9	10	HOU ¹¹
12	13	14	SAC 15	16	MIN 17 7:00	MIA 18 7:00
19	PHI 20 6:00	21	PHI 22 7:00	23	POR ²⁴ 9:00	25
LAL 26 2:30	LAC 27 9:30	28	LAL 29 7:00	30	CHA 31 6:00	

HOME

AWAY

PARIS

Unless otherwise noted, all games can be seen on



